# **African Anaphora Project**

Anaphora in the African Languages

# A Sketch Grammar of the Bafut Language

Pius Tamanji

# The language and its people

The Bafut language is spoken mainly in the Bafut kingdom in Mezam Division of the North West province of the Republic of Cameroon. Bafut covers an area of 425 square kilometers and has a population of approximately 85,000 people. The about 85,000 inhabitants live in the 38 villages and quarters that make up the kingdom. However the total number of native speakers of the Bafut language scattered in other parts of the country (and the world) is estimated at about 100,000 people. The Bafut people are historically of Tikar origin. Tikar here is to be taken as an ethnonym and not as a linguistically distinct group. The movements of the Bafut people to the present site in the Grassfields region of Cameroon can be traced back to the 18th century wave of migration when the Tikar People, driven away by wars and harsh weather conditions, started moving southwards from the areas of Banyo and Tibati. The group that now forms Bafut first stopped at Ndop in Mezam Division and then moved again to the present site.

The Bafut people refer to themselves and their language as Biffi. The name *Bafut* is an administrative appellation and I will continue to use it in this book in order to be consistent with political, administrative, religious and language-related documents existing on the language and the people. The Bafut language has two regional and two social dialects. The regional dialects are (a) a peripheral dialect spoken in the hilly villages situated at the periphery of the kingdom such as Bawum, Mambu'u, Mankaa, Mbebelli and Mankwi; (b) a central dialect spoken in the more central part of the kingdom by villages in the immediate vicinity of the king's palace generally referred to as múmòlá'à. The differences between these two dialects are most prominent at the level of pronunciation but much less so at the lexical and structural levels. The few differences I could identify are presented in Tables I and II below.

Sound alternation	Central dialect	Peripheral dialect	Gloss
by/bw	fibjè	fibwè	'fish'
m/ŋ	∫ùmô	∫wùŋô	'pull/draw/drag'
∫/s	à∫wîìmbàŋ	àswîìmbàŋ	'cone (of palm nuts)'
1/r	njələ	njərə	'thief'
t/tw	tû	twû	'pay (vt)'
zj/z	zjàndâ	jàndô	'roof'
z/3	zĭ	3ľ	'come'
ŋ/n	múŋwí	múnwí	'knife'

Table I. Phonological differences between the central and peripheral dialects

Table II. Lexical differences between the central and peripheral dialects

Central dialect	Peripheral dialect	Gloss
ndzi'i	múndzù	Groundnuts (Peanuts)

It should be pointed out that these differences are gradually spreading into the two dialectal regions such that one could find a speaker from one region using the two forms interchangeably.

The social dialects attested in Bafut are (a) a court dialect spoken mostly by the royal family or anyone associated (by social position or otherwise) with the royal family. (b) a mainstream/common/popular dialect spoken by non-members of the royal family. Understandably, the mainstream dialect comprises the two regional dialects along with their phonetic/lexical differences. At the phonetic level, the court dialect is very similar to the central regional dialect in respect of segmental units but as far as rhythm is concerned, the court dialect is delivered/rendered at a much more slower pace than any of the regional dialects. There is also a noticeable difference between the court dialect and the mainstream dialect with regard to vocabulary and at times structure. Because the court dialect is by its nature exclusive, it is hard for non-members of the royal family (such as the present author) to have access to data. Table III illustrates some of the common lexical items of the court dialect that have (inadvertently) reached the general public. These lexical items are used to refer to objects and actions associated with the king of the Bafuts.

Table III: Lexical differences between the court and mainstream dialects

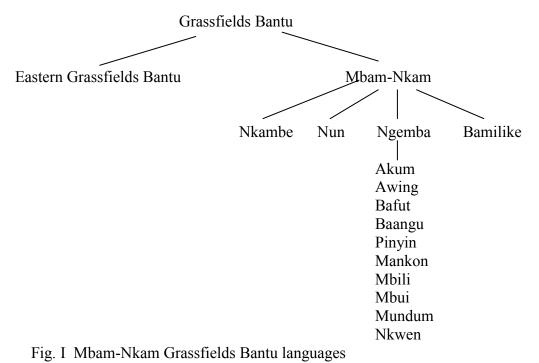
Court dialect	Mainstream dialect	Gloss
ànô	hdôŋ	'drinking horn/cup'
ntsá'â	mìkòrì	'feet'
àkóò	àt∫úgì	'staple dish of the Bafuts'
mù'û	d3î	'eat'
t∫û	yàâ	'speak/announce'
bwê	kwô	'die'

In addition to these dialects of Bafut, there is another speech form used by princes, princesses and probably the king of Bafut. While the royal dialect is used by members of the royal family and anyone associated to it by social rank for instance, this speech form is used exclusively by the princes and princesses. The verses of the Bafut ethnic (village Anthem) (Appendix A) are probably from this speech form. It is hard to associate this speech form to the Bafut language since the two bear virtually no similarities (except prosody).

Other languages spoken in the Bafut kingdom are (ordered according to numerical strength): Pidgin English, English, Hausa, French. Isolated ethnic groups speaking other Cameroonian languages are also represented in the Kingdom.

# Linguistic classification

Bafut falls under the Niger-Kordofanian phylum which is one of the four major language phyla in Africa. It is a Grassfields Bantu language belonging to the Benue-Congo family of the Niger-Kordofanian Phylum. Within the Benue-Congo family, Bafut belongs to the Ngemba group of Eastern Grassfields Bantu languages. Welmers (1971) includes Bafut under the more general groups Niger-Congo and Benue. Jacquot and Richardson (1956) classify Bafut under the Nkom group. Voorhoeve (1971) in his classification of Mbam-Nkam languages classifies Bafut under the Ngemba group. Stallcup (1977) divides Bantu languages of the Grassfields zone into two groups: Western Grassfields and Mbam-Nkam. In this classification, Bafut falls under the mbam-Nkam group. Fig. I below illustrates the division of Grassfields Bantu languages into Eastern Grassfields and Mbam-Nkam.



(Voorhoeve 1971)

A generally accepted classification of the Benue-Congo languages is that of Williamson (1971). In her subclassification of the Benue-Congo languages Williamson classifies Bafut under the Ngemba group which includes five language types:

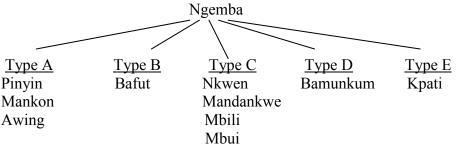


Fig II: Ngemba languages

For the present study, the classification made available by the Grassfields Bantu Working Group (GBWG) which is the most recent and very revealing will be adopted. The GBWG gives the following four divisions of the languages considered Bantu languages spoken in the Grassfields zone of the Republic of Cameroon:

- i. Western Grassfields (Bamilike, Northeast, Ngemba, Nun)
- ii. Menchum
- iii. Momo
- iv. Ring

In the above divisions, Bafut is placed under the Ngemba subgroup of Western Grassfields languages. The languages listed below make up the main Bantu languages of the Ngemba subgroup:

Awing, Akum, Bafut, Bambili, Bambui, Mandankwe, Mankon, Mundum, Nkwen, Pinyin.

In a further subclassification of the Ngemba languages, Leroy (1977) proposes the following additions to the list:

Ala'tining, Babaji, Mbatu, Mundum I, Mundum II, Njong, Shomba, Songwa.

#### Previous linguistic research

The first Linguistic work on Bafut was carried out in 1854 by Koelle. In *Polyglotta Africana*, Koelle presents a comparative vocabulary of nearly 300 words and phrases in more than 100 distinct African languages. Bafut figures as one of the languages in Koelle's list. The words contained in Koelle's inventory of the Bafut vocabulary are different from words of mainstream Bafut and because of this difference, Crozier, for instance, speculates that Koelle must have worked on the court dialect. It is also possible that Koelle's work was based on an earlier form of Bafut or the special speech form used among princes and princesses.

In his phonetic study of West African languages, Ladefoged (1964) presents a brief discussion of Bafut consonants and vowels. On the basis of his study, Bafut has 8 vowel phonemes and 13 consonant phonemes. In his discussion of phonological contrasts, Ladefoged claims that there are several consonant clusters with  $\underline{w}$  as the second element. Mfonyam (1989) however interprets what Ladefoged calls consonant clusters as consonant modification.

In a brief study of Western Grassfields Bantu languages, Chilver and Kaberry (1974) include a considerable word list of Bafut. This list is comprised of nouns, verbs in the imperative form, personal pronouns, phrases with demonstrative pronouns and some kinship terms. An attempt is made in this study to mark tone but they acknowledge that their marking of tone is incomplete.

Crozier has done quite a lot of work on the Bafut language. He produced a reading and writing primer in 1980a, a study of Bafut phonology in 1980b and compiled an extensive word list (Bafut-English, English-Bafut) in 1980c. With Annett in 1978, he edited stories written in the Bafut language. Mfonyam has continued what Crosier started. He has produced a large number of reading and writing primers on the language. He is also credited for translating the New Testament into the Bafut language with the help of the Bafut language committee. At moment of going to press, Mfonyam is also working on a Bafut-English dictionary.

Several other linguists, among them Eastlack (1968), Dunstan (1971) and Leroy (1977a) have made reference to Bafut in their study of Bantu noun classes. The study of Bafut noun classes in these works is however preliminary in nature meant to serve for comparative purposes.

There are 8 major linguistic works on Bafut which give one a more or less clear picture of the grammar of the language. These works however focus on specific areas of the language and most of them are couched in formal theories of linguistics and so seek to justify these theories rather than provide a clear insight into the grammar of the language.

The first of these major works is Ambe's (1989) PhD thesis presented at Georgetown University. In it, Ambe focuses on constituents and the internal structure of various phrasal categories in the language. He attempts to classify nouns and verbs into various classes and discusses the properties of other word categories such as adjectives, determiners, etc.

Mfonyam (1989) devotes his doctoral dissertation to tone. He sets out in this dissertation to determine the most appropriate way of representing tone in the orthography of Bafut and related Grassfields Bantu languages. Before reaching this goal, he describes, in great detail, the surface tonal patterns in various grammatical categories and constructions in Bafut and related Grassfields Bantu languages.

Neba (1989 and 2006) devotes his MA and PhD theses to the study of Bafut tone using formal models of linguistic analysis including optimality theory. Both theses examine the

question of the underlying representation of tones as well as their surface realizations and related processes. In all, eleven allotones are attested in the language and processes such as the simultaneous lowering and raising of contiguous tones, downstep, downdrift, high tone spreading, etc. account for different surface realizations.

In the area of morphology, Bila's (1987) MA thesis is prominent. In this work, Bila demonstrates the centrality of the Bafut verb in linguistic expressions. In particular, he discusses formal (inflectional) and derivational suffixes which occur with verb stems and how these suffixes influence/determine verb valency.

With regard to Syntax, works by Tamanji (1991), Tanda (1993), Chumbow and Tamanji (1994) and Tamanji (1999) are worth noting. Tamanji (1991), based on Chomsky's Government and Binding theory, provides a description of the syntax of the Bafut noun phrase arguing that variant surface word orders result from the application of the GB Move-Alpha operation. Also based on generative syntactic views, Tanda (1994) investigates the structure of coordinate constructions in Bafut and establishes a relation between coordination and verb serialization in Bafut. His work proposes a unique parser which handles a wide range of coordinate constructions and serial verb constructions. Chumbow and Tamanji (1994) describe sentential negation in Bafut identifying the different morphemes that mark negation and showing how they interact with tense and other constituents of the Sentence. In his 1999 Ph.D. dissertation, Tamanji describes the internal structure of the DP (determiner phrase) in Bafut and Romance languages. He describes various DP types in the language and proposes that in addition to the familiar Spec-Head configuration required for checking Phi-features in clauses, we need a Head-Head configuration to check agreement in Bafut and Romance DPs.

As one can see from this overview of linguistic works on Bafut, much has been done on the language using formal models of linguistics. However, these works focus on specific aspects of the language such as the tone system, noun morphology, the verb group, the noun phrase, etc. Apart from Ambe's PhD thesis which attempts a description of many aspects of the grammar, no work has so far focused solely on a description of the entire grammar of the language. In the present volume therefore, I intend to fill this gap by attempting a comprehensive description of the grammar of the Bafut language. As much as possible, I will stay clear of any formal model of linguistic analysis and only provide a very simple straightforward description of the facts as they appear to me. I intend to make the description as simple as possible in order to make the book accessible to all categories of language practitioners who are interested in the Bafut language and in related Grassfields Bantu languages.

# Presentation of data

The data for this study is transcribed using the symbols of the International Phonetics Alphabet (IPA). I have decided not to use the letters of the Bafut alphabet in order to facilitate exploitation of the data by especially phonologists since the letters of an alphabet often "hide" some crucial phonological details. Each example, especially one that is longer than a single word, is presented in four lines as shown below.

bìfò bjá kì (ì'í tsò'ò dʒá n(ì'ì bi-á bì-fò b-ì kì ſì'î ì- tsà'à dz-á N-ſì'î 2-SM wash 2-chief 2-the P2 8-the N-wash 8-dresses "The chiefs washed the dresses thoroughly".

The first line shows the utterance as it is said/pronounced in normal speech. The second line is a morpheme-by-morpheme representation of the utterance. The morphemes are separated using a

hyphen. The null prefix is generally not marked on nouns except when this is necessary to understand an issue at hand. The third line is the morpheme-by-morpheme translation. Digits in this line represent noun class and related concord. In the example above, *chiefs* is a class 2 noun. In the morpheme-by-morpheme translation, the class prefix is indicated by the digit 2. The same digit on the following definite article and subject marker (SM) shows that this definite article and the subject marker agree in noun class with the preceding noun. The fourth and last line represents my attempt at giving an English translation of the utterance.

In the stories from which data for this study were collected, animals are personified. As such, we find instances in the data in which an animal name is spelt in upper case in the middle of a sentence and/or written without an accompanying definite article as one would do with ordinary names of humans.

#### Acknowledgements

In writing this book, I have benefited from a large number of scholars and institutions. First I thank the Alexander von Humboldt foundation for sponsoring my first research stay at the Institute of African Studies, University of Cologne. I was fortunate to have Professor Erhard Voeltz as my academic host in Cologne. The amount of time and quality of thought that Professor Voeltz put into this work is far beyond what any scholar could expect from an academic host within the Humboldt programme. May he find here an expression of my most sincere gratitude. Gratitude also goes to the Institute of African Studies at the University of Cologne and the Asian African Institute, University of Hamburg, for providing me a working space and access to books. Thanks to Professors Bend Heine, Gerrit Dimendaal, Mathias Brenzinger, Helma Pasch, Gross, Mohamed and others at Cologne for commenting on various sections of this book. I also like to thank, in a special way, Professor Roland Kiessling whom I met for the first time in Cologne and who eventually served as my second academic host at the University of Hamburg. Professor Kiessling went beyond the call of duty and offered to read and comment extensively on the entire book. I owe him a great deal. May my colleagues in the University of Yaounde I also find here an expression of profound gratitude for accepting to teach my courses while I was away in Cologne and subsequently in Hamburg. I am thinking here especially of Professors Edmond Biloa, Beban Sammy Chumbow, Ngessimo Mutaka, Gabriel Mba, Etienne Sadembouo, Bitjaa Kody, Ndongo Semengue Anne Marie Boum, Gratiana Ndamsah, Cledor Nseme, etc. I am also grateful to my home university (The University of Yaounde I) for logistical support.

# Chapter 1 The sound system

# Introduction

The Bafut sound system comprises 21 consonant, 9 vowel and 2 tone phonemes. Section 2 presents an inventory, evidence for phonemic contrasts, distribution and interpretation of consonants. Section 3 presents the inventory, contrasts, distribution and interpretation of vowels. Section 4 handles tones while section 5 gives an overview of the syllable structure leaving out details which will be filled out in the relevant sections of subsequent chapters.

# 1. Consonants

The consonant sounds of Bafut are presented in the chart below. In this chart, the names at the top denote the point of articulation while those at the side denote manner of articulation. In each "box" consonants at the top are voiceless while those at the bottom are voiced. The symbols used are those of the IPA.

$\square$	Place		Labials	Alveolars	Post	Palatals	Velars	Glottals
	Art. :	$\Rightarrow$			Alveolars			
Manr		_						
OfA	rt.↓							
	Oral			t t <sup>w</sup>			k	?
			b	d			g	
	Nasal		m	n		n	ŋ	
Stops	Syllabic Na	sals	'n	'n			Ŋ	
St		VL		nt			ŋk	
	Prenasals							
		VD	mb	nd			ŋg	
	•	VL	f	S	ſ			
Frica	tives							
		VD		Z	3		Y	
		VL		ts	t∫		kx	
Affri	cates							
		VD		dz	dʒ			
		VL		nts	nt∫			
Prena	asalised				, v			
Affri	cates	VD		ndz	ndʒ			
Later	als	VD		1				
Trills	6	VD		r				
Glide	es	VD	W			j		

#### Table : Phonemic Consonant Chart

The phonetic sounds presented in the table above will be used in transcribing the data for the present study. In the transcription, the glottal stop [?] will be represented by the apostrophe ['], e.g. [m5?6] will be transcribed as [m5'6].

Following are examples showing contrast between the 21 consonant phonemes attested in the language. In the pairs of contrast, an attempt is made to represent front, central and back vowels as well as the two major word classes; nouns and verbs. The presentation begins with sounds whose status as phonemes is easy to establish. Then sounds whose phonemic status is not immediately clear are presented with reasons for treating them as phonemes or otherwise.

1.1. Phonemic contrasts

1.<u>t&d</u>

/t/ is a voiceless alveolar stop while /d/ is the voiced counterpart. The two sounds contrast in the following words:

à-tà'à	'snail'		n-tòò	'village head'	à-tì	'tree/stick'
à-dà'à	'energy/strength	ı'	n-dòò	'misfortune/ ill luck'	à-dì	'bad faith/wickedness'
dàŋsô	'cross	over	tờ'ô	'support (with pole)!'	n-tá'â	'hill/mountain'
	(gutter)!'					
tàŋsớ	'resist pain!'		dò'ô	'push (violently!'	n-dá'â	'type of bird'

# 2. <u>s, ts, dz & j</u>

/s/ is a voiceless alveolar fricative, /dz/ is a voiced alveolar affricate, /ts/ a voiceless alveolar affricate and /j/ a voiced palatal approximant. The phonemic status of these sounds is demonstrated in the following examples:

sé'é	<pre>'gather from the ground!' 'cut (object, e.g. stick)!' 'feed!' 'sweep!'</pre>	ù-sòò	'farm'
tsé'é		'n-tsò	'war'
dzé'é		'n-dzò	'prayer/curse'
yè'ê		à-yóò	'thing/object'
sə́'ə̂ tsə́'ə̂ dzə̀'ə̂ yə̀'ə̂	'scoop!' 'be sharp (e.g. knife)/be wild' 'belch!' 'cry !'	ì-sò'ò ì-tsò'ò ì-dzò'ò	'ladles' 'type of fruit' 'catarrh'
sòŋâ	<pre>'pull ou!t' 'corpulate!' 'quarrel!'</pre>	'n-sù	'friend'
tsóŋâ		'n-tsù	'mouth'
yòŋâ		'n-dzù	'large peanuts'

# 3. <u>d & 1</u>

/l/ is a voiced alveolar lateral. /l/ contrasts with the voiced alveolar stop /d/ in the following words:

dò'ô	'push violently!'	à-dà'à	'energy/strength/power'
lò'ô	'curse !'	à-là'à	'wound/sore'
dè'ê	'push lightly!'	lòŋô	'put bait on trap!'
lè'ê	'prepare food with great care!'	dòŋô	'put handle on hoe/knife!'

#### 4. <u>k & g</u>

/k/ is a voiceless velar stop while /g/ is the voiced counterpart. Both sounds contrast in the words below.

à-kò 'bush' ỳ-kùù 'tail' ỳ-kèè 'age group' kàŋô 'choose'
à-gò 'stupid ỳ-gùù 'skin' ỳ-gèè 'grass/weed' gàŋô 'grip'
person'

# 5. <u>g & y</u>

/y/ is a voiced velar fricative. It contrasts with /g/ in the following words:

gàŋô	ʻgrip'	à-gâŋ	'group of thieves/wild animals'
yàŋô	'tie roughly'	à-yâŋ	'bundle'
nì-gò	'chest'	gáâ	'coerce'
nì-yò	'pit for making palm oil'	γáâ	'tour/roam about'

#### 6. <u>m, n & ŋ</u>

These three sounds are nasals. /m/ is bilabial, /n/ is alveolar and /n/ is velar.

mù'û	'put into mouth!'	mà'â	'throw!'	máà	'grandmother'
nù'û	'add oil to food!'	nà'â	'despise!'	nàà	'animal'
ŋú'û	'swell!'	ŋá'â	'open!'	ŋáâ	'acquire by chance!'

#### 7.<u>b, m, w & f</u>

These are labial sounds. /b/ is a voiced bilabial stop, /m/ a nasal, /w/ a voiced labialvelar approximant and /f/ is a voiceless labio-dental fricative. These four sounds contrast in the following groups of words:

bà'â	'push aside/away!'	bí'î	'spark!'
mà'â	'throw down!'	mì'î	'shake to remove water!'
wà'â	'scare away with loud noise!'	wì'î	'wriggle!'
fà'â	'work!'	fĩ'î	'remove!'
bè'ê	'scratch lightly!'	bú'û	'beat with a club!'

mé'ê	'bleat (sheep/goat)!'	mù'û	'put into mouth!'
wé'ê	'put on clothes!'	wú'û	'short (become)!'
fè'ê	'go out!'	fù'û	'harvest!'
fé'ê	'hire/get initiated'	fú'û	'become white'

# 8. <u>∫ & 3</u>

 $\int$  is a voiceless postalveolar fricative while  $\frac{1}{3}$  is the voiced counterpart. Both sounds contrast in minimal/near minimal pairs as illustrated in the examples that follow.

3ľ	'come!'	∫ĭ	'today'
3wì'î	'ready to move (termites)!'	∫wì'î	'pour huge quantities on ground !'
<u></u> 3wítâ	'kill!'	∫wìtâ	'pour little quantities on ground!'
à-3wì	'breathe/soul'	à-∫wì'ì	'vapour'

#### 9. <u>ts & t∫</u>

/ts/ is a voiceless alveolar affricate while /t is a voiceless postalveolar affricate. /t contrasts with /ts/ in the following minimal and near minimal pairs:

tsítô	'shut down!'	tsí'ì	'only'	tsî	'sit down/stay!'
t∫ítâ	'catch up with!'	t∫í'î	'meet someone!'	t∫ĭ	'play huge drum!'

#### 10. <u>dz & d</u>3

The voiced postalveolar affricate  $/d_3/$ , seems to be a contextual variant of the voiced alveolar affricate <u>dz</u>. However they both occur in similar positions in a word and are followed by the same vowels as in:

'n-dzàà 'axe'	n-dzim 'back'	dzìnô 'kick violently!'
n-dzà 'soup'	d <sub>3</sub> î 'eat!'	dʒí'ínô 'sneeze!'

This distribution, as well as the contrast in the meanings of the first and last pair of words suggest that dz and dz are separate phonemes.

1.2. The Status of other consonant sounds.

A number of consonant sounds in Bafut pose problems in determining their phonemic status. I will examine these sounds and advance reasons for treating them in this study as phonemes or allophones.

a. <u>1 and r</u>

The alveolar trill  $\underline{\mathbf{r}}$  has a very restricted distribution in Bafut. It occurs intervocalically before the central vowels  $\underline{\mathbf{o}}$  and  $\underline{\mathbf{i}}$  and only when these vowels are short. I will treat  $\underline{\mathbf{r}}$  as an allophone of  $\underline{\mathbf{l}}$  because of its distribution and behavior in loan words. The lateral  $\underline{\mathbf{l}}$ , but not the trill  $\underline{\mathbf{r}}$ , occurs in

word initial position and is followed by all Bafut vowels. This is illustrated in the following words.

(11)	láâ	'cook!'	làâ	'keep!'	155	'look for!'
	lè'ê	'cook with care!'	líŋô	'lick!'	línsô	'mark!'
	lú'ú	'spoon'	lóô	'bite!'	lélé	'ululating sound'

On the other hand,  $\underline{\mathbf{r}}$  occurs exclusively in intervocalic position and is followed by a restricted number of vowels;  $\underline{\mathbf{o}}$  and  $\underline{\mathbf{i}}$  only.

(12)	à-kòrì	'foot'
	mì-wúrì	'oil'
	à-mbòrè	'vegetable'
	káárô	'fold/twist!'

Also, with some speakers, the [r] in these words is realized as [l].

In a majority of loan words containing  $\underline{r}$  the tendency is to substitute  $\underline{r}$  for  $\underline{l}$ . This is illustrated below.

(13)	landrover	$\rightarrow$	lánlóbà
	trousers	$\rightarrow$	tòlósà
	driver	$\rightarrow$	dòlóbà
	rubber	$\rightarrow$	lóbà
	rent	$\rightarrow$	léntì

Few words containing  $\underline{r}$  are however still attested in the speech of a few educated speakers of Bafut.

(14) rédyò 'radio' trên 'train'

These, I think, are words that are not yet fully integrated into the sound system of the language.

The alveolar trill r and the lateral  $\underline{l}$  occur in free variation in some contexts. It is worth noting that this variation is attested exclusively in word medial position and very often in the speech of speakers who interact frequently with speakers from other dialectal regions. Otherwise, where speakers of the peripheral dialect use  $\underline{r}$ , those of the central dialect use  $\underline{l}$ .

e.g. <u>Central Dialect</u>	Peripheral Dialect	
à-kòlì	à-kòrà	'foot'
n-jələ	h-jərə	'thief'
jóólâ	jóórâ	'dry up in patches'
nờ'ờlô	nò'òrô	'press randomly'

Based on the restricted distribution of <u>r</u> and its behavior in loan words, I decide to treat it as an allophone of /l/.

#### b. <u>The Glottal Stop</u>

The glottal stop in Bafut has a very limited distribution. It occurs exclusively in syllable final position and, in this position, it is often followed by an echo vowel. At first sight, this limited distribution seems to suggest that the glottal stop is a contextual variant of some other sound. However, in some otherwise similar words, the presence versus absence of the glottal stop affects the meanings of the words. Consider the examples below:

(15)	à-bùù à-bù'ù	'ridge' 'slave'	kóô kó'ô	<pre>'clean!' 'climb!'</pre>
	à-bàà à-bà'à	ʻbag' ʻdoor'	bóô bó'ô	<pre>'hunt!' 'shout out/cry out loud!'</pre>
	à-bèè à-bè'è	'outside/daylight' 'shoulder'	lòô lò'ô	'keep!' 'be slippery'

These pairs of words differ from each other only in the presence versus absence of the glottal stop and this difference signals a change in the meaning of the words. Despite the limited distribution of the glottal stop, it will be treated as a separate phoneme based on its role in distinguishing meaning in the words above.

#### c. <u>The Alveolar Fricative z</u>

In the data collected for the present study,  $\underline{z}$  occurs in a very small number of words in the speech forms of some aged speakers of the central dialect. In such words,  $\underline{z}$  is in free variation with z and j. The few words in which this variation is attested are presented in (16).

(16)	3ľ	$\sim$	zĭ	$\sim$	jĭ	'come'
	3î	$\sim$	ZÎ	$\sim$	jî	'know'
		$\sim$	zè'ê	$\sim$	jè'ê	'sweep'

Interestingly, present generation speakers of Bafut (including speakers who are over 60 years old) find the use of the sound  $\underline{z}$  in the first two words in (16) rather odd preferring to use the voiced postalveolar affricate  $\underline{z}$  in its place. In the third word, the only pronunciation accepted is that with  $\underline{j}$ . This seems to indicate that  $\underline{z}$  is gradually phasing out of the sound system of Bafut. More evidence supporting this claim comes from the behaviour of  $\underline{z}$  in borrowed words. In borrowed words like these below,  $\underline{z}$  is realized as  $\underline{j}$ .

(17)	ziŋk		jîŋ	'zinc'	
	zimbabwe	>	jìmbábwè	'Zimbabwe'	

Based on these observations, it does not make sense to treat  $\underline{z}$  as a separate phoneme in Bafut.

Before we conclude this section on consonants, it is worth noting that all the consonant sounds presented above occur in syllable-initial position. However, only the nasal consonants

occur at syllable final position. We return to this in section 5 where we examine the syllable structure of the language.

# 2. Vowels

Bafut has a total of 13 short vowels and 11 corresponding long ones. The phonetic chart below contains only the short vowels.

Table : Phonemic Vowel Chart						
Tongue	Front	Center	Back	Back		
$\bigvee Position \Rightarrow$	Unrounded	Unrounded	Unrounded	Rounded		
Tongue						
Height ↓						
High	i	i	u	u		
	I			U		
Mid-High	e	з ә		0		
Mid-Low	ε			Э		
Low		а				

# 2.1. Phonemic Contrasts

The vowels in the pairs [i, 1], [u, v] and [a, 3] constitute a point of controversy in the grammar of Bafut (see Ambe 1989, Mfonyam 1989, Niba 2007 for further discussion). In each of these pairs, the first member is tense while the second is lax. The lax vowel is often shorter, lower and slightly more centralized than the corresponding tense vowel. Also, there appears to be a general tendency for the lax vowels to occur in low tone syllables. In the pair  $[[\mathfrak{d}, \mathfrak{d}], I]$  have used  $[\mathfrak{d}]$  for lack of an appropriate symbol. It should be pronounced as the tensed counterpart of the schwa [ə] sound.

# 18. Front Vowels

The four front vowels in Bafut are i/i high, i/i high, e/i mid high and e/i mid low. The tongue position for /i/ is slightly lower than that for cardinal vowel 1 with lips decidedly spread. For the lax counterpart /I/, the tongue position is decidedly lower and more centralized. For /e/ and / $\epsilon$ /, the lips are spread and the tongue is midway between the roof and the floor of the mouth. The four front vowels contrast in the following words:

/i/		/I/	/e/		$ \epsilon $	
'n-∫î	'face'		'n-∫ê	'earth/soil/ground'		
fíî	'become black'				féê	'slap!'
fí'î	'remove!				fé'ê	'organise a feast!'

bì'î 'sprout' bì'î 'carry!'

The Bafut high front vowel is not as high as the English counterpart. It is generally realized at a level lower than that of ordinary high vowels but higher than the level at which mid high vowels are realized. There is very little contrast between the mid high vowel /e/ and other front vowels. The absence of this contrast, coupled with the fact that /e/ is attested in a very small number of words, suggests the possibility that either the mid high /e/ is gradually dying out of use or it is merging with mid low / $\epsilon$ / into a single phonological unit.

#### 19. Central Vowels

Of the four central vowels in Bafut, /i/ is high, /a/ and /a/ are mid while /a/ is low. All four are pronounced with the lips in a neutral position. High /i/ and mid /a/ are very similar in pronunciation the only difference being that the tongue is closer to the roof of the mouth in /i/ than in /a/. Three of the Bafut central vowels contrast in the following set of words:

/i/		/ə/		<b>/</b> 3/		/a/	
fí à-t <del>íi</del> 'n-dìi ṁ-bìi tìi	<pre>'it (cl.19)' 'half' 'witch' 'stem/trunk' 'get strong/well!'</pre>	n-dəə	'where' 'calabash' 'penis' 'chalk' 'stand/walk!'			fâ à-táâ 'n-dàà ṁ-báá táâ	'give' 'deep hole' 'trap' 'embankment' 'line up!'
		jáâ	'sing'	j <b>3</b>	'see!'		

The fourth central vowel [3] is very rare in the language. From the data collected for this study, it appears only three times: in the verb  $[j\hat{s}]$  'see' the person name  $[\grave{a}]\hat{s}]$  and the question tag marker  $[j\hat{s}]$ . An appropriate minimal pair of words contrasting this vowel and some other mid vowel in the language could not be found. However, a contrast such as in  $j\hat{s}$  'see' and  $j\hat{s}\hat{s}$  'sing' suggests its phonemic status.

#### 20. Back Vowels

The four back vowels are /u/ high tense, /u/ high lax, /o/ mid high, and /ɔ/ mid low. The tongue position for /u/ is somewhat lower than that for cardinal vowel 8 but the lips are fully rounded. For the lax counterpart /u/, the tongue position is even lower and more centralized. /o/ and /ɔ/ are also produced with fully rounded lips which are slightly protruding. The tongue is mid way between the floor and the roof of the mouth. The distinctive property of these four vowels is illustrated in the following contrasts:

/u/		/ʊ/		/0/		/ɔ/	
lúù nwú bwû	<pre>'become full' 'honey' 'transform!'</pre>	nû	'body'	lóò nó bóô	'bite!' 'snake' 'hunt!'	lóô ì-nòò bóô	'beg!' 'crowd' 'build!'

à-búù	'side bone'	à-bùù	'ridge'	à-bòò	'weevil'	à-bòò	'clay'
yúù	'buy!'			jòô	'peel !'	yóś	'huge basket'
n-dùù	'cocoyam	n-dùù	'hammer'	n-dóò	'husband'	n-dòò	'curse/illluck'
	seedlings'						

The high back unrounded vowel  $[\mathbf{u}]$  occurs in a very small number of words in the language. Some of the words in which this sound is attested are  $/\hat{\mathbf{u}}$  'jump',  $d\hat{\mathbf{u}}\hat{\mathbf{r}}'\hat{\mathbf{u}}$  'show',  $\hat{n}d\hat{\mathbf{u}}'\hat{\mathbf{u}}\hat{\mathbf{r}}\hat{\mathbf{t}}$ 'advice',  $\hat{n}b\hat{\mathbf{u}}$  'sin' and  $\hat{n}d\hat{\mathbf{u}}\hat{\mathbf{r}}\hat{\mathbf{u}}$  'commandment/will'. This vowel is another source of controversy in the grammar of Bafut. It does not feature in earlier studies such as Mfonyam (1989), Ambe (1989), Tamanji (1986, 1999), etc. In the earlier works, the words in which this sound is attested are transcribed with the high central unrounded vowel [i]. Because of its contrastive distribution with closely related vowels such as u, u and o, I treat it as a separate phoneme in the language.

# 2.2. Vowel Length

Vowel length in Bafut, as in many Bantu languages, is contrastive. This is illustrated below.

(21)	'tree/stick' 'waist'	à-bà à-bàà	ʻbirth mark' ʻbag'	à-bô à-bóò	'hand' 'hunt'
	'blemish' 'case/outside'		'fishing' 'tongue/blood'		'wood ash' 'rib bone'

#### 2.3. Distribution of Vowels

All the vowels of Bafut can occur in syllable or word final position. There is however a restriction as to which vowel can occur in affixes. Only nouns and related modifying constituents in Bafut have prefixes. In these prefixes, only the vowels  $\underline{a}$  and  $\underline{i}$  can occur. In suffixes on the other hand, occurrence is restricted to  $\underline{i}$  and  $\underline{o}$ . Long vowels are restricted to occurring in word-final position. Except in derived environments, and in very rare instances, a long vowel never occurs in word medial position.

# 3. Tones

In this section, I sketch out the tone system of Bafut limiting the discussion to an inventory of phonemic tones in the language. Tonal processes in Bafut are numerous; probably an indication that diachronically, the language has lost many segments (TBUs) whose tones now manifest as floating tones. However, a detailed study of these tonal processes is way beyond the scope of this book. In the following section, I will briefly comment on only those tone processes that have a direct bearing on the discussion in subsequent chapters. For a more detailed discussion of tonal processes in Bafut, see Mfonyam (1989) and Neba (1998), (2004), (2006), (2007).

Bafut has two level (register) phonemic tones: H (high), and L (low). The data in (22) illustrates the phonemic contrasts between the two level tones.

(22)	Н		L	
	báá	'measure of oil'	bàà	'type of tree'
	káá	'crab'	à-kàà	'oath'
	bú'ú	'baboon'	à-bù'ù	'slave'
	nwí	'cutlass'	nwì	'God'
	tś'ś	'tin/cup'	tò'ó	'support, hurt someone's eye'

In a language with a two way tone contrast the following 3 tone patterns are generally possible on disyllabic roots:

(23)	a.	HH
	b.	HL
	c.	LL

These patterns occur on disyllabic noun roots in Bafut as illustrated in (24).

(24) a. títá 'pepper'
b. mánì 'step sister'
c. ŋ-gô'ô 'stone'

A LH pattern, which is another very plausible combination in a two-way tone contrast is not very evident in Bafut because of a general lowering process which lowers a H tone immediately after a L. Thus, in a possible LH pattern, the H would be realized at a level lower than that for ordinary high tones. This general lowering shows up in nouns with a high tone root and a low tone prefix. For instance, if a low tone prefix is affixed to the high tone roots in column I below the root high tone is lowered as in column II. I indicate lowering using the down arrow  $\downarrow$ . It is hard to say with certainty whether the high tone is lowered to mid or simply down stepped although my judgments lean more towards down stepping.

(25)	Ι	II	
	ø-títá	bì-↓títá	'pepper(s)'
	ø-lú'ú	bì-↓lú'ú	'spoon(s)'
	ø-láŋá	bì-↓láŋá	'horse(s)'
	ø-fórí	bì-↓fórí	'rat(s)'
	ø-tś'ś	bì-↓tó'ó	'tin(s)'

In a very small number of words, the low tone on the noun prefix raises to a level close to mid when the noun stem bears a high tone. Compare the minimal pairs below in which the mid tone represents this raising.

(26)	a.	à-là'à	'wound/sore'	c.	nì-bò'ò	'pumpkin'
	b.	ā-lá'á	'village/country'	d.	nī-bó'ó	'fear'

This data is however insufficient to make a generalization about the existence of a tone assimilation process in which a high tone raises preceding L tones.

A good number of words bear contour tones (falling and rising) in the language. I treat these contour tones as sequences of level tones for two principal reasons: (a) The number of contour tones is very limited and they have a restricted distribution, (b) Where a tone copying rule applies to a contour tone, it copies only the final element of the contour and not both (see Mfonyam 1989:82 for an illustration of this copying process).

A very large number of other interesting tonal phenomena are attested in the grammar of the Bafut language. I however prefer to discuss these in the relevant sections where the associated morphological/syntactic facts are discussed. See for instance boundary tone association and H tone lowering in §3.1 where I treat the syllable structure of nouns, Tone docking in §6.3.1 where I treat the associative construction and H tone spreading in chapter 7 which discusses the verb group.

# 4. Syllable Structure

Bafut has open and close syllables attested in nouns, verbs and affixes. The basic syllable types are:

(27)	a.	CV		fâ 'give!'	bì- 'noun prefix'
		CVC	síŋ	0	1
			'bird'		
		V	à		
			'he/she/it'		
		Ν	mbà		ỳ-kòŋź
			'meat'		'nominalizer-like/love!'

We observe from these examples that the syllable structure consists of an obligatory syllable peak or nucleus V (vowel)/N (syllabic nasal) and an optional marginal consonant element which serves as either Onset or Coda. All the consonant phonemes presented in section 2.1.1. can appear in onset position. The coda position, on the other hand, is restricted to nasal consonants only. The nasal consonant which serves as an affix shares the same place of articulation features as the following consonant as illustrated below:

a.	m-fð	'chief'
b.	n-tòŋ	'neck'
c.	n-dâ	'house'
d.	ŋ-kâm	'a million'
e.	ŋ̀-gùù	'skin'
	b. c. d.	<ul> <li>b. ǹ-tòŋ</li> <li>c. ǹ-dâ</li> <li>d. ŋ̀-kâm</li> </ul>

The onset consonant can be labialized, palatalized or both labialized and palatalized. In such cases, the structure of the syllable is still (C)V(C) since labialization and palatalization are treated here as instances of consonant modification (and not as a second instance of a consonant in a CC cluster). The structure of the words in the examples below is as indicated.

(29)	a.	nwí	$C^{w}V$
		'machette'	
	b.	bjâ	$C^{y}V$
		'pear'	
	c.	gwjè	$C^{wj}V$
		'court jester'	

Another reason why these words are not treated as having a CCV/CCCV structure is that consonant clusters are not attested elsewhere in the language. Wherever a sequence of two or more consonants is found, the second/third is always a glide.

# Conclusion

A lot more remains to be said about the sound system and syllable structure of the Bafut language. In fact, the discussion in this chapter should be considered simply as an "eye opener" to the complexity of the sound system of the language. Much still needs to be done, for instance, to determine the number and quality of Bafut vowels. I leave this rather prohibitive task to the phonologists. Also, I mentioned pre-nasalization earlier on in the chapter when presenting the sound inventory but this was not discussed anywhere else in the chapter. This is another area of the grammar of the language that needs a careful investigation. Finally, as I have just mentioned above, many tone processes remain undescribed. The same is true of a few segmental processes like vowel coalescence, central vowel raising, final nasal deletion, etc. The discussion of these processes, in my opinion, will be easier to understand if treated in the relevant sections of the work where the associated morphological/syntactic phenomena are discussed. So we just note that these phenomena exist but post-pone discussion of them until later.

# Chapter 2 Noun classes and structure

# Introduction

Four studies have been carried out on the structure of the noun in Bafut by Eastlack (1968), Dunstan (1971), Leroy (1979) and Mfonyam (1989). The first three studies are of a preliminary nature meant to serve for comparative purposes either within the larger framework of the Mbam-Nkam group or the Ngemba group of languages. Mfonyam's work is the only one that focuses on the noun class system of Bafut alone without an eye to comparison. Although Mfonyam's work is quite detailed, it was carried out against the background of the search for an appropriate tone marking system in Bafut orthography. These works have served as a basis for our description of the noun in Bafut. We have also drawn upon other works especially Ayuninjam (1998) which has proved very useful to our study because the noun class system of Mbili is in many ways similar to that of Bafut.

The present chapter describes the structure of the Bafut noun with attention focused primarily on the internal constituency of the noun. The first section briefly describes the syllable and tone patterns of the Bafut noun. Section 2 presents the classification of nouns into different morphological classes and suggests ways of handling some irregular nouns. Section 3 examines the gender system while section 4 presents the concord system.

#### 1. Syllable structure and tone patterns of nouns

The stems of most Bafut nouns are either monosyllabic or bisyllabic. A few nouns have trisyllabic stems and a very small number, especially borrowed and derived nouns, have four syllables. Five syllables are attested only in compound nouns (see chapter 4). The prefix of the noun always bears a low tone in citation form. In presenting examples in this section and in the rest of the chapter, the prefix of the noun is separated from the stem by a hyphen (-).

#### 1.1 Monosyllabic noun stems

Monosyllabic noun stems bear either a low or a high tone in citation form. These basic tones are often affected, in various ways, by phonetic factors such as intonation, stress and neighbouring tones. Following are some examples of monosyllabic noun stems and their basic tones.

(1)	a.	m-bà	'meat'	h.	ø-síŋ	'bird'
	b.	à-sìm	'type of dance'	i.	ø-nwí	'cutlass'
	c.	ì-kò	'belt'	j.	ø-nó	'snake'
	d.	nì-kòŋ	'spear'	k.	m-û	'child'
	e.	fì-kùù	'small bed'	1.	m-bî	'goat'
	f.	ŋ-ù	'person'	m.	à-tû	'head'
	g.	ø-lù	'tree rat'	n.	à-bô	'hand'

The group of nouns in h-n is very interesting. While the nouns in k-n are realized with a falling contour tone on the stem, the tone on the stems of the nouns in h-j remains level high. Considering just the nouns in k-n, it seems reasonable to conclude that the low segment of the contour tone is a boundary low tone. This is borne out by the fact that when a noun modifier, e.g. a definite article, is added to these nouns, the low boundary tone is then realized on the modifier.

e.g. mú wâ 'the child' à-tú jâ 'the head' m-bí jâ 'the goat'

There is however a problem with this analysis. Why is the boundary tone not also realized on the nouns in h-j? It seems plausible to assume, following Leroy (1979) that the nouns in h-j have a floating H tone while those in k-n have a floating L tone. It is the floating L that occasions the falling contour tone on 'child' for instance and not boundary intonation facts.

These two sets of stems (i.e. h - j on the one hand and k - n on the other hand) also manifest another difference with respect to neighbouring tones. Specifically, when a prefix (which usually bears a low tone) is attached to the stem, the H segment of the contour in the stems in (k - n) is lowered while the H in the examples in (h - j) remains level high. It is rather difficult to say for certain whether the high in the relevant cases is lowered to mid or is simply a down stepped high. See Neba (2006 and 2008) for further discussion on these interesting tone phenomena.

#### 1.2. Bisyllabic noun stems

Bisyllabic noun stems have various tone patterns. These are: HH, L-LL, L-HL, L-LĤL.

(2) a.	ø-fórí	'mouse'	m.	nì-bò'ò	'pumpkin'
b.	ø-láŋá	'horse'	n.	bì-bàtì	'wine calabashes'
c.	ø-tś'ś	'tin'	0.	mì-lù'ù	'wine'
d.	ø-lú'ú	'spoon'	p.	à-mègè	'dew'
e.	ø-títá	'pepper'	q.	à-wùgì	'wall (of house)'
f.	ø-ŋíŋíŋ	'tiny fly'	r.	à-kwúsì	'lid/cover'
g.	bì-fórí	'mice'	s.	nì-yáyà	'praying mantis'
h.	bì-láŋá	'horses'	t	ì-bítì	'questions'
i.	bì-tó'ó	'tins'	u.	à-kwè'ê	'cough'
j.	bì-lú'ú	'spoons'	v.	à-kàrô	'English (language)'
k.	bì-títá	'peppers'	W.	à-bàrô	'madness/mad person'
1.	bì-ŋíŋíŋ	'tiny flies'	X.	à-ŋìrô	'aubergine (garden egg)'

The HH pattern is found exclusively on the prefixless noun stems of class 1a. The HH pattern in these stems remains level high. When these stems take the low tone plural prefix, they pattern into two groups depending on how they react to the preceding L tone on the plural prefix. The H tone on both syllables of the nouns in (2a-d) is stepped (lowered). In the nouns in (2e-f) on the other hand, only the H on the first syllable is stepped (lowered). The H on the second syllable remains level H. It is difficult to say whether the H tones in these cases are lowered to level of a M tone or to a level between M and H. For this reason, I have not indicated the lowering in the surface forms.

A low tone prefix also affects (steps) the first H in the L-HL pattern. The L-LHL pattern in (2t-x) is not very common and the few examples of nouns with this pattern are found in class 7. The H segment of the contour in this pattern is also realized as a stepped H.

# 1.3 Trisyllabic noun stems

Three-syllable noun stems are very few in Bafut. The tone patterns on these nouns include L-LLL (3a - 3c), (L)-HHH (3d - 3e), L-HHL (3f - 3h), and L-HLL (3i - 3k).

(3)	c.	m̀-bə̀gɨtɨ m̀-fə̀'ə̀nɨ ǹ-sàŋə̀bèè ø-kɔ́'ɔ́sɨ	'insult' 'blind person' 'court yard' 'type of yam'	i. j. k.	'n-súkà'à ṁ-bíndzərɨ à-γá'àtɨ	'friend' 'sheep' 'armpit'
	f. g.	ì-kíkó'ó bì-básíkò à-bóríkì ø-tákúmbàŋ	'dumb persons' 'bicycles' 'laziness' 'type of juju'			

Preceding low tones generally step a following high tone. In the L-HHH, and L-HHL patterns, the stepping effect extends onto the second H tone of the stem.

1.4 Quadrisyllabic nouns

The few quadrisyllabic nouns in Bafut belong in class 1a. It must be underscored here that these noun stems are complex and like the trisyllabic stems are derived from several morphemes. The tone patterns found on these nouns are: HHHL, HHLL, HHHH, and LHLL.

(4)	a.	ø-bá'ámíyàà	'millipede'	
	b.	ø-náŋóbírì	'spring (water)'	
	c.	ø-tábá'áŋàm	'butterfly'	
	d.	ø-kwímáŋkð'ð	'tortoise'	
	e.	ø-bú'útátí	'woodpecker'	
	f.	ø-kùmtájì'ì	'a species of	•
			bananas'	
	g.	ø-tsíítákðrì	'wall cricket'	
	h.	ø-nágínáyóó	'chameleon'	

When the class 2 plural prefix is attached to these nouns, the stepping effect proceeds as discussed above; that is, the first two high tones following the low on the prefix are stepped.

# 2. Noun classes

The noun can be defined simply as a word which denotes the name of a person or of a thing; concrete or abstract. It is a substantive generally composed of two formatives: a stem and an affix. In Bafut, as already mentioned in the previous section, the noun is composed of a stem and a prefix. Suffixes are generally not attested. The noun is the governing element in the nominal group as the form of the noun prefix influences the form of concord markers on pronouns, determiners, adjectives, etc. when these other parts of speech are concatenated with the noun. Bafut nouns are divided into "classes" and "class genders" according to the form of their prefixes and the concord pattern that the nouns trigger on related words. The same stem can appear with a different prefix depending on whether it is used in the singular or plural. Although this Bantu-

like "class" and "class gender" system exists in Bafut, no case can be made out of relating these prefixes to those of true Bantu. Following is a table of the noun class prefixes in Bafut compared with those of the proto Bantu system reconstructed in Meeusen (1980).

	Singular pre	efixes	Plural prefixes			
Class	Proto-Bantu	Bafut Prefix	Class	Bafut Prefix		
$N^0$ .	Pref		$N^0$ .	prefix		
1	mu-	N-, ø-	2	ba-	bì-	
3	mu-	ì-, N				
5	di-	nì-	6	ma-	mì-	
7	ki-	à-	8	bi-	ì-	
9	N-	N-	10	N-	N-	
19	fi-	fi-				

Table I: Bafut and Proto-Bantu noun class prefixes

Although a formal relationship can be established (with much effort) between some proto-Bantu and Bafut noun class prefixes, there is very little else of any convincing nature that can be said about the relatedness of Bafut to Proto-Bantu noun classes.

The noun stem in Bafut is generally morphologically constant being subject to only phonological changes (especially tonal). On the other hand, prefixes may be interchanged to express number or to indicate the gender to which the noun belongs. Here are some examples where prefixes are interchanged to indicate number and gender.

(5)	Change in number				Change of gender			
	m-fð	"chief"	bì-fð	"chiefs"	ì-kùù	'bed'	fi-kùù	'small bed'
	à-bàà	"bag"	ì-bàà	"bags"	ì-kùm	'name'	ŋ-kùm	'noble'
	nì-bà	"wing"	mì-bà	"wings"	nì-kà'à	'leg'	fì-kà'à	'clog'

Bafut nouns pattern into 10 morphological classes (6 singular and 4 plural) according to the form of their prefixes and of the concordial agreement. The class and gender systems are the only clear features of proto Bantu that are attested in the Bafut noun morphology. Classes 1, 3, 5, 7, 9, and 19 are singular classes while classes 2, 6, 8, and 10 are plural classes. The classification of nouns into these different classes is based on (a) identity in nominal prefixes, (b) singular-plural pairing, and, most important, (c) identity in the system of concords. The numbering system is that proposed by Bleek (1862) and Meinhof (1899). I present the different classes below along with their salient characteristics.

2.1 Noun class 1 / ø-, N/

Class 1 nouns are subdivided into two subclasses based on the prefixes of the nouns. The nouns in all two subclasses, however form their plural in the same class (class 2) and employ the same concord elements in larger nominal constructions. Semantically, class 1 nouns refer to animate entities, and primarily to the subcategory human: their kinship roles, and their occupations or professions. Borrowed words also belong in this class. The two subclasses identified are:

A. Noun class 1a / ø- /

The nouns in this subclass have a zero prefix. Loan words into the language belong in this class. A few animal names are also found in this class. Examples of nouns in this sub-class are:

(6)	a.	ø-lú'ú	'spoon'	k.	ø-filáwà	'flower'
1	b.	ø-kàrì	'ring (finger)'	1.	ø-mítù	'motor car'
	c.	ø-síŋ	'bird'	m.	ø-báà	'bar'
	d.	ø-sðrì	'witch'	n.	ø-tábèrð	'table'
	e.	ø-fórí	'rat'	0.	ø-bśśdà	'powder'
	f.	ø-káá	'crab'	p.	ø-bíŋgísì	'hinge (door)'
	g.	ø-máŋgòrì	'mango'	r.	ø-lôgì	'lock'
]	h.	ø-lám∫ì	'orange'	S.	ø-rédjò	'radio'
	i.	ø-bjâ	'pear'	t.	ø-mánì	'step sister'
	j.	ø-mánt∫è	'pineapple'	u.	ø-nôŋsì	'mother-in-law'

#### B. Noun class 1b / N-/

Class 1b nouns have a homorganic nasal prefix. Examples of nouns in this sub-class are:

(7)	a.	m-fð	'chief'
	b.	n-dímô	'friend/close relation'
	c.	n-dóò	'husband'
	d.	n-dìi	'witch'
	e.	n-jərə	'thief'
	f.	ŋ-kùm	'noble'
	g.	m-fə'əni	'blind person'
	h.	m-bwìŋkì	'lame person'
	i.	n-súkà'à	'friend'
	j.	m-û	'child'
	k.	m-àŋgjè	'woman'
	1.	ŋ-ù	'person'

The last three nouns in the examples in (7) 'child', 'woman' and 'person' are irregular forms in the sense that they constitute the few instances in Bafut where a noun stem does not begin with a consonant. The stems of these forms may be regarded as the product of a kind of elision between an earlier prefix and the stem. As we will see immediately below, plural formation also exhibits the same irregularity.

Another irregular noun that should belong in this class is the word for 'wife'  $\underline{\eta} \underline{g} w \hat{\epsilon}$ . This noun is never used without a modifier such as possessive or determiner. Also, it has no plural form; rather, the plural form -  $b \underline{\lambda} \eta g \hat{j} \hat{\epsilon}$  'women' is used where 'wives' is intended.

#### 2.2. Noun class 2 / bì- /

Noun class 2 is the plural class for class 1 nouns. Nouns in this class take the prefix <u>bi-</u>. When prefixed to a stem that begins with a vowel, the vowel and tone of the prefix are dropped and the prefix consonant then fuses with the noun stem. Examples of class 2 nouns are:

(8)	a. b. c.	bì-lú'ú bì-kàrì bì-síŋ	'spoons' 'rings (finger)' 'birds'	k. 1. m.	bì-fò bì-límá bì-lóò	'chiefs' 'friends' 'husbands'
	d.	bì-sòrì	'witches'	n.	bì-lìì	'witches'
	e.	bì-fórí	'rats'	0.	bì-jàrâ	'thieves'
	f.	bì-káá	'crabs'	p.	bì-kùm	'nobles'
	g.	bì-máŋgòrì	'mangoes'	r.	bì-bwìnkì	'lame persons'
	h.	bì-lâm∫ì	'oranges'	s.	bì-fà'ànì	'women'
	i.	bì-bjâ	'pears'	t.	bì-tsə́'ə̂	'bodyguards'
	j.	bì-mânt∫ờ	'pineapples'	u.	bì-nôŋsì	'female-in-laws'

In forming the plural of the irregular nouns noted in class 1b above in which the nasal prefix is preceded by the vowel  $\underline{a}$  the vowel is maintained: ansán/bansán '(cob(s) of) corn/maize', andana/bandana 'sweet potato(es)' and ankaaaa andana anda

The plural forms of the irregular nouns noted above in class 1b are as follows:  $m\hat{u}/b\hat{j}\hat{j}$ 'child/children',  $m\hat{a}ngj\hat{e}/b\hat{a}ngj\hat{e}$  'woman/women/wives',  $n\hat{u}/b\hat{j}$  'person/people'. Across a wide range of Grassfields bantu languages, these same nouns exhibit similar irregularities. See also Atindogbe (2007) for Coastal Bantu languages.

Proper names form their plural in this class. The plural of proper names is used in one of two ways; either (a) as a regular plural indicating more than one person of the particular name, or (b) to indicate the person and the people who are with him/her, those under his/her charge.

e.g. nìbà'à "A Bafut name commonly spelt as Niba/Neba in English Orthography" bì-nìbà'à "All persons called Niba" bì-nìbà'à "Niba and his people"

#### 2.3. Noun class 3

Class 3 nouns are subdivided into subclass 3a and 3b. The two subclasses have different prefixes but the nouns in both classes behave alike with regard to plural formation and agreement marking. Nouns from both subclasses form their plural in class 6. The prefix for class 3a nouns is  $\frac{1}{2}$  while that of class 3b is <u>N</u>.

#### *A. Noun class 3a / <u>}-</u> /*

(9)	b. c. d. e. f. g. h. i. j. k. 1.	<ul> <li>ì-lhî</li> <li>ì-lòŋ</li> <li>ì-bìì</li> <li>ì-tìì</li> <li>ì-kòò</li> <li>ì-kùù</li> <li>ì-kùm</li> <li>ì-kò'ô</li> </ul>	<pre>'mushroom' 'ant' 'shoot of raffia palm' 'trunk (of a person' 'inner strength' 'song' 'bed' 'name'</pre>
	111.	1-KÅI	Canc

B. Noun class 3b / N- /

(10)	) a.	m̀-bàŋ	'kernel/palm nut'
	b.	m-báà	'cliff'
	c.	n-tfi	'heart'
	d.	n-tòŋ	'neck'
	e.	ỳ-gàŋ	'root'
	f.	<u></u> ì-gári	'gun'
	g.	ŋ-gòò	'porcupine'
	h.	n-tsù	'mouth'
	i.	n-dəə	'penis'
	j.	ŋ-gàà	'gutter'
	k.	n-sòò	'farm'
	1.	<u></u> 'n-kùù	'tail'
	m.	<u></u> ŋ-kxì	'water/stream'
	n.	n-dəŋ	'metal ring/telephone'
	0.	<u></u> ŋ-kìrì	'rope'
		n-dígi	

Class 3b and class 1b nouns have some characteristics in common. For instance, they have the same homorganic nasal prefix and they take identical concord elements in many contexts. On the surface, such similarities might suggest that we are dealing with one and the same class. There is however reason to maintain the two as separate classes. First, whereas class 1b nouns form their plural in class 2, class 3b nouns form theirs either in class 6 or class 10. Secondly, the identity in the concord elements that both classes take is only apparent. On the surface it looks like the possessive pronoun for both classes is the same. Compare the possessive for the class 1b nouns in (11A) below to that of the class 3b nouns in (11B).

(11)			А		1	3
		Nour	<u>n class1b</u>		Noun c	class 3b
	m-fð	γ-à	'my chief'	n-tsû	γ-â	'my mouth'
	n-dîm	γ-à	'my friend'	n-tíî	γ-â	'my heart'
	n-dóò	γ-à	'my husband'	ỳ-gàâŋ	γ-â	'my root'

Though the possessive pronoun in both (11A) and (11B) is segmentally identical, there is a significant difference in the tones. Whereas the class 1b possessive bears a L tone, that of class 3b bears a  $\widehat{HL}$  tone.

Another significant difference between the two classes is attested in the morpheme that marks agreement between a noun from any of the two classes and a modifying adjective and quantifier 'every'. This agreement morpheme is prefixed to the modifier as illustrated below.

(12)		I	A	В				
		Noun o	class1b		Noun class 3b			
	m-fð	jìn-sígìnì	'a nice chief'	n-tsù	jî-sígínì	'a nice mouth'		
	n-dím	jìŋ-kə'ətì	'a small friend'	n-tíí	jì-kə'əti	'a small heart'		
	n-dóó	jìm-bh <del>î</del>	'a bad husband'	m-bàŋ	jî-bh <del>î</del>	'a bad kernel'		
(13)			A		В			
()		Noun	class1b	Noun class 3b				
	m-fð	n-tsìm	'every chief'	n-tsŭ	ø-tsìm	'every mouth'		
	n-dîm	n-tsìm	'every friend'	n-tíí	ø-tsim	'every heart'		
	n-dóò	n-tsìm	'every husband'	m̀-bǎŋ	ø-tsìm	'every kernel'		

On the one hand, whereas the adjective prefix for class 1b nouns contains a final homorganic nasal consonant, that of class 3b nouns does not. On the other hand, the quantifier 'every' takes a homorganic nasal prefix when used with class 1b nouns but takes a null morpheme when used with class 3b nouns.

A last difference between class 1b and class 3b nouns concerns the formation of plurals. While the nasal prefix of class 1b nouns always alternates with the plural prefix of class 2 ( $\hat{m}$ -f $\hat{b}$ /b $\hat{t}$ -f $\hat{b}$  'chief(s)') the nasal prefix of class 3b nouns which form their plural in class 6 is inseparable from the stem such that the plural prefix is pre-prefixed to the nasal ( $\hat{n}$ -ts $\hat{u}/m\hat{i}$ -n-ts $\hat{u}$  'mouth(s)').

The fact that nasal (singular) prefix is maintained in the plural form of class 3b nouns raises the ultimate question of whether we should not assign a ø- (null) prefix to this class and treat the nasal as part of the stem. This question also applies to other classes like 9 and 10 which have a nasal prefix. For the purpose of consistency with the Proto-Bantu system and with the description of related Grassfields Bantu languages (Hyman (1980), Welmers (1973)), Ayuninjam (1995) I will maintain the homorganic nasal as the prefix for these classes and simply refer to them as inseparable prefixes which are probably undergoing reanalysis as part of the stem in Bafut and in a wide range of Grassfields Bantu languages.

2.4. Noun class  $5 / n\hat{H} - /$ 

Class 5 contains quite a good number of the nouns in Bafut. Most body parts and abstract nouns belong in this class. This class also contains many names of objects which normally exist in pairs such as "arm", "leg", "twins", etc. Some examples of nouns in this class are given below.

(14) a. b. c.	nì-lí'î nì-lwî nì-tù'ù	'eye' 'nose' 'hip'	k. l. m.	nì-dórî nì-yà'à nì-yàà	'play/joy' 'cry' 'speech/language/noise'
d.	nì ta u nì-sòŋ	'tooth'	n.	nì-bò'ò	'pumpkin'
e.	nì-kà'à	'leg'	0.	nì-bàŋ	'flute'
f.	nì-yà'à	ʻjaw'	p.	nì-mfá'â	'twin'
g.	nì-sá'â	'buttock'	q.	nì-dòò	'goitre (a disease)'
h.	nì-tòŋ	'navel'	r.	nì-yố'ô	'marriage'
i.	nì-làŋ	'love charm'	s.	nì-kàŋ	'barn/sky'
j.	nì-bó'ô	'fear'	t.	nì-wjè	'laughter'

2.5. Noun class 6 /  $m\hat{i}$ - /

Noun class 6, as in many other Bantu languages, has merged Proto-Benue Congo classes 6 and 6a as the membership of this class in Bafut is heterogenous, partly consisting of plurals mainly of class 5 and also of mass nouns. This class also contains the plurals of some class 3, 9 and 19 nouns. Although the majority of mass nouns are contained in this class, others are also found in class 1, some in class 7 and some in class 9. The prefix for class 6 is  $\underline{m}$ . Following are examples of class 6 nouns.

(15)	a.	mì-kòrì	'feet'	k.	mì-wàŋ	'porridge'
	b.	mì-lwî	'nostrils'	1.	mì-lù'ù	'palm wine'
	c.	mì-tù'ù	'hips'	m.	mì-yàà	'languages'
	d.	mì-sòŋ	'teeth'	n.	mì-bò'ò	'pumpkins'
	e.	mì-kà'à	'legs'	0.	mì-bàŋ	'flutes'
	f.	mì-yà'à	ʻjaws'	p.	mì-mfá'â	'twins'
	g.	mì-sá'â	'buttocks'	q.	mì-yɔ́'ɔ̂	'marriages'
	h.	mì-tòŋ	'navels'	r.	mì-bè	'liver'
	i.	mì-wúrî	'oil'	S.	mì-kàŋ	'barns'
	j.	mì-kàà	'gun powder'	t.	mì-ŋgòò	'plantains'
	k.	mì-lìŋnì	'sorrow/pity/sadness'			

At times, in front of some oral consonants such as  $\underline{b}$  and  $\underline{k}$ , the prefix loses its vowel and the nasal homorganises with the stem oral consonant. In some cases, the root-initial consonant is deleted along with the prefix vowel making it difficult to separate the prefix from the stem. This is illustrated below.

(16)	a.	/mì-bíî/	$\rightarrow$	[ m̀-bíî]	'breasts'
	b.	/mì-kwéê/	$\rightarrow$	[ ŋ-kwéê ]	'arms'
	c.	/mì-lí'î/	$\rightarrow$	[ m-í'î ]	'eyes'

This process is not general (compare the examples in (16) to those in (15a, e, j, n, o, r, and s). Given that this change does not apply in all contexts in this class, it would not be very plausible

to attribute it to a synchronic phonological process. I rather suggest that some nouns such as those in (16) are undergoing a major revision which, with time, might end in a change in the morphological class.

#### 2.6. Noun class 7 / à- /

The prefix for noun class 7 is  $\underline{a}$  which seems to have been adopted from the Proto-Bantu class 12 prefix <u>ka</u> with a subsequent loss of the initial consonant. The concord system however does not resemble either that of Proto-Bantu class 7 or class 12. Class 7 contains the largest number of nouns in Bafut. Some body parts and household utensils fall within this class. It is also composed of nouns designating material objects, instruments and vegetation. The class also contains abstract nouns designating a state, e.g. 'idleness', 'nothingness', etc. A substantial number of nouns in this class form their plural in class 8.

(17) a.	à-bà'à	'door'	k.	à-bóríkì	'laziness'
b.	à-lờŋ	'chair'	1.	à-dàŋèdàŋè	'nothingness'
c.	à-bè'è	'shoulder'	m.	à-lèèntì	'stupidity'
d.	à-kòrì	'foot'	n.	à-bàrì	'a fool '
e.	à-tû	'head'	0.	à-bàrô	'madness, mad person'
f.	à-kâŋ	'pan'	p.	à-tsá'â	'rudeness, disrespect'
g.	à-sô	'hoe'	r.	à-là'à	'wound'
h.	à-kôŋ	'umbrella'	S.	à-lá'â	'village/country'
i.	à-bô	'hand'	t.	à-bù'ù	'slave'
j.	à-dòò	'groin'	u.	à-lò'ò	'curse'

# 2.7. Noun class 8 /i-/

Class 8 seems to have merged Proto-Bantu classes 8 and 13. The merger resulted in the retention (and subsequent modification) of the Proto-Bantu class 13 prefix  $\underline{i}$  and the class 8 concord system. Bafut Class 8 is the plural class for class 7 nouns. The prefix for this class is  $\underline{i}$ - which is, coincidentally, identical in form to the prefix of class 3a. The two, however, differ in function: whereas the  $\underline{i}$ - of class 3a marks the singular form, that of class 8 marks the plural. In addition to this, both differ with respect to the agreement morpheme they trigger in larger nominal constructions. The following are examples of class 8 nouns.

(18)	a. ì-bà'à b. ì-lòŋ	'doors' 'chairs'	k. 1.	ì-bàà ì-tớô	'bags' 'calabashes'
	c. ì-bè'è	'shoulders'	m.	ì-lèèntì	'stupid persons'
	d. ì-bùù	'ridges'	n.	ì-bàrì	'fools'
	e. ì-tû	'heads'	0.	ì-bàrô	'mad persons'
	f. ì-kâŋ	'pans'	p.	ì-tà'à	'snails'
	g. ì-sô	'hoes'	r.	ì-là'à	'wounds'
	h. ì-kôŋ	'umbrellas'	S.	ì-lá'â	'villages/countries'
	i. ì-bâŋ	'cliffs'	t.	ì-bù'ù	'slaves'
	j. <b>ì-d</b> òò	'groins'	u.	ì-lò'ò	'curses'

2.8. Noun class 9 / N- /

Class 9 contains mostly animal names. This class has the same homorganic nasal prefix as classes 1b and 3b. The three classes however differ in plural formation and in the agreement patterns they provoke in larger nominal constructions. The following are examples of class 9 nouns.

(19)	a.	m-bû	'dog'	g.	'n-dzà	'soup'
	b.	m-bî	'goat/sheep'	h.	'n-∫ê	'soil/ground/earth'
	c.	'n-kàà	'monkey'		n-dâ	'house'
	d.	m̀-bà	'meat'	j.	n-dzôŋ	'thorn'
	e.	ŋ-gwû	'chicken'	k.	n-àà	'animal'
	f.	n-dzàà	'axe'	1.	n-ô	'snake'

#### 2.9. Noun class 10 / N- /

Class 10 is the plural class for nouns in class 9. Some nouns in classes 3, 7 and 19 also form their plural in this class. Class 10 has the same prefix as classes 9, 1b and 3b but it is treated as a separate class first because it is a plural class and second because it takes a set of concord elements different from those of any of the other classes. The examples below are class 10 nouns.

(20) a.	m-bû	'dogs'	g.	n-dá'á	'swallow birds'
b.	m-bî	'goats/sheep'	h.	n-sààkèè	'frogs'
c.	ŋ-kàà	'monkeys'	i.	n-dâ	'houses'
d.	m̀-bàŋ	'nuts/kernels'	j.	n-dzôŋ	'thorns'
e.	<u></u> ŋ-gwû	'chickens/fowls'	k.	n-àà	'animals'
f.	n-dzàà	'axes'	1.	n-ô	'snakes'

As we observe from these examples, the prefixes of class 10 nouns are identical to class 9 nouns. The singular/plural distinction is signaled only by the concord elements, raised intonation on the noun stem and at times by context of use.

As we mentioned earlier in this chapter (see section 2.3) although the prefix of class 9 nouns does not change in the plural form, we have decided to maintain the nasal consonant as the prefix of classes 9 and 10 for the sake of consistency with the Proto-Bantu system and with the description of related Grassfields Bantu languages (Hyman (1980), Welmers (1973)), Ayuninjam (1995) I will maintain the homorganic nasal as the prefix for these classes and simply refer to them as inseparable prefixes which are probably undergoing reanalysis as part of the stem in Bafut and in a wide range of Grassfields Bantu languages.

#### 2.10 Noun class 19 / fi- /

Most nouns that refer to diminutives and long objects belong in this class. The majority of nouns form their plural in class 6. Others form theirs in class 10. The prefix of this class is  $\underline{fi}$ -

(21) a. fi-ndzóô	'toad'	g.	fi-kùù	'small bed'
------------------	--------	----	--------	-------------

b. fi-bwè	'fish'	h.	fi-ndzòŋ	'star'
c. fi-táô	'small calabash'	i.	fì-nsâŋ	'broom'
d. fi-ŋgwâŋ	'salt'	j.	fi-ŋkóbî	'statue'
e. fi-ntà	'fruit'	k.	fì-tàà	'dry seeds'
f. fi-ná'á	'type of fruit'	1.	fi-kwíî	'firewood'

The stems of some nouns in this class have an initial homorganic nasal consonant (see for example (a), (d), (f) and (g)). This feature is also attested in some nouns scattered in other classes. For example:

(22)	a.	nì-ŋgòò	'plantain'	(class 5)
	b.	nì-mfá'â	'twins'	(class 5)
	c.	mì-ntíî	'hearts'	(class 6)
	d.	mì-ŋgàŋ	'roots'	(class 6)
	e.	mì-mfá'â	'twins'	(class 6)

The homorganic nasal consonant, as we have observed, is a regular prefix for classes 1b, 3b, 9 and 10 nouns. Its occurrence as stem initial consonant in this group of nouns in classes 19, 6 and 5 is quite an exception. My guess is that this nasal consonant is an old prefix which has undergone a metanalysis and has, in effect, become part of the stem in the examples in  $(121-22)^1$ .

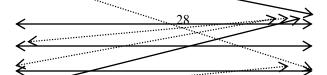
# 3. Gender system

The noun classes presented above can be paired with respect to a singular-plural opposition. The 10 classes constitute 6 singular and 4 plural classes which in turn are paired into 6 major genders, 5 minor genders and a couple of single class genders. The table below illustrates the pairing of the noun classes into genders.

N.cl.	Pref.	CC	N.cl.	Pref.	CC
a)	Ø-	γ`-	2	bì-	b´-
b)	N-	γ`-	4	01	U

# Table II: Gender System

<sup>1</sup> Mutaka (2003) proposes an alternative analysis for similar cases in Ewondo where he considers the nasal element as the primary prefix. What i call the regular prefix (i.e. fi, n, and m), he treats as pre-prefixes.



a)	Ì-	γ´-			
3 b)	N-	γ´-			
5	nì-	n´-	6	mì-	m´-
7	à-	j´-	8	Ì-	dz´-
9	N-	j`-	10	N-	dz´-
19	fì-	f´-			

In the table, the noun classes, noun prefixes and concord consonants are indicated. Following each concord consonant is a floating tone associated with the class. The concord consonants and the related floating tones will be treated in greater detail in the next section. Full lines in the table indicate major genders while broken lines indicate minor genders. The following paired genders therefore exist in Bafut:

Major genders: 1/2, 3/6, 5/6, 7/8, 9/10, 19/6. Minor genders: 3b/10, 7/6, 7/10, 9/6, 19/10

The semantic contents of the classes and genders vary a lot making it difficult to give a general semantic characterization of any particular class or gender. However, considering related studies (Hyman ed. (1981), Leroy (1977b) and Ayuninjam (1998)), the following general semantic relationships can be posited for the different classes/genders in Bafut:

1b/2
1a/2
9/10, 1/2, 7/8
3/6, 7/8, 9/10
7
6
5/6, 7/8
9
7/8
19/6
1/2, 9, 19/6

Following are examples of nouns in the different genders.

#### 3.1. Major genders

(i) Gender 1/2 (humans, animals, borrowed words)

(23)	a.	m-fə/bi-fə	'chief(s)'	j.	ø-fórí/bì-fórí	'rat(s)'
	b.	n-dim/bi-lim	'friend(s)'	k.	ø-síŋ/bì-síŋ	'bird(s)'
	c.	n-dóo/bi-lóo	'husband(s)'	1.	ø-káá/bì-káá	'crab(s)'
	d.	n-dii/bi-lii	'witch(es)'	m.	ø-láŋá/bì-láŋá	'horse(s)'
	e.	n-yərə̂/bi-yərə̂	'thief/thieves'	n.	ø-filáwà/bi-filáwà	'flower(s)'
	f.	ŋ-kùm/bì-kùm	'ambassador(s)'	0.	ø-tábèrì/bì-tábèrì	'table(s)'
	g.	m-û/b-óò	'child(ren)'	p.	ø-bíŋgísì/bì-bíŋgísì	'hinge(s)

					(door)'
h.	m-àŋgjè/b-àŋgjè	'woman/women'	r.	ø-lógì/bì-lógì	'lock(s)'
i.	ŋ-ù/b-à	'person(s)'	s.	ø-máŋgòrì/bì-máŋgòrì	'mango(es)'

# (ii) Gender 3/6 (Insects, assorted words)

(24) a.	ì-fà'à/mì-fà'à	'job(s)'	k.	ì-kòò/mì-kòò	"song(s)"
b.	ì-sá'â/mì-sá'â	'case(s) (law court)'	I.	ì-kùù/mì-kùù	"bed(s)"
c.	ì-bò'ò/mì-bò'ò	'mushroom(s)'	m	ì-kùm/mì-kùm	"name(s)"
d.	ì-lhî/mì-lhî	'ant(s)'	n.	ì-túgì/mì-túgì	"night(s)"
e.	ì-lòŋ/mì-lòŋ	<pre>'shoot(s) of palm(s)'</pre>	0.	ì-kɔ̃'ɔ̃/mì-kɔ̃'ɔ̂	'ladder(s)'
f.	m̀-báâ/mì-mbáâ	'cliff(s)'	p.	'n-tsù∕mì-ntsù	"mouth(s)"
g.	'n-tíî∕mì-ntíî	'heart(s)'	q.	n-sòo/mì-nsòò	'farm(s)'
h.	n-tòŋ/mì-ntòŋ	'neck(s)'	r.	n-to/mi-nto	'bud/young shoot(s)'
i.	ỳ-gárî∕mì-ŋgárî	'gun(s)'	s.	ŋ-kùù/mì-ŋkùù	"tail(s)"
j.	'n-gàŋ/mì-ŋgàŋ	"root(s)"	t.	ŋ-kìrì/mì-ŋkìrì	"rope(s)"

# (iii) Gender 5/6 (body parts and assorted nouns)

(25) a.	nì-kwéê/ŋ-kwéê	'arm(s)'	k.	nì-dórì/mì-dórì	'play(s)'
b.	nì-lwî/mì-lwî	'nose(s)'	1.	nì-yà'à/mì-yà'à	'cry'
c.	nì-tù'ù/mì-tù'ù	'hip(s)'	m	nì-ghàà/mì-ghàà	<pre>`speeche(s)/language(s</pre>
					)'
d.	nì-sòŋ/mì-sòŋ	'tooth/teeth'	n.	nì-bò'ò/mì-bò'ò	'pumpkin(s)'
e.	nì-kà'à/mì-kà'à	'leg(s)'	0.	nì-bàŋ/mì-bàŋ	'flute(s)'
f.	nì-tòŋ/mì-tòŋ	'navel(s)'	p.	nì-fùrì/mì-fùrì	'feather(s)'
g.	nì-gò/mì-gò	'chest(s)'	q.	nì-kòŋ/mì-kòŋ	'spear(s)'
h.	nì-bà/mì-bà	'wing(s)'	r.	nì-kìŋ/mì-kìŋ	'pipe(s)(tobacco)'
i.	nì-sá'â/mì-sá'â	'buttock(s)'	s.	nì-wèè/mì-wèè	'pebble(s)/ice block'
j.	nì-yà'à/mì-yà'à	ʻjaw(s)'	t.	nì-kúù/mì-kúù	'bean(s)'

# (iv) Gender 7/8 (body parts, household utensils, birds, insects, vegetation, etc.)

(26)	a.	à-dòò/ì-dòò	'groin(s)'	k.	à-kǐkúŋ/ì-kǐkúŋ	'owl(s)'
	b.	à-tìì/ì-tìì	'waist(s)'	1.	à-ntswáŋ>/ì-ntswáŋ>	'dirt-eating bird(s)'
	c.	à-bè'è/ì-bè'è	'shoulder(s)'	m.	à-lǐlóó/ì-lǐlóó	'bat(s)'
	d.	à-tôŋnì/ì-tôŋnì	'ear(s)'	n.	à-ntsín>/ì-ntsín>	'cricket(s)'
	e.	à-tû/ì-tû	'head(s)'	0.	à-mbénwû/ì-mbénwû	'honey bee(s)'
	f.	à-kâŋ/ì-kâŋ	'pan(s)'	p.	à-bòò/ì-bòò	'weevil(s)'
	g.	à-sô/ì-sô	'hoe(s)'	q.	à-fù/ì-fù	'leaf/medicine(s)'
	h.	à-kôŋ/ì-kôŋ	'umbrella(s)'	r.	à-tì/ì-tì	'tree(s)/stick(s)'
	i.	à-táô/ì-táô	'calabash(es)'	S.	à-yú'û/ì-dzú'û	'yam(s)'
	j.	à-bàà/ì-bàà	'bag(s)'	t.	à-sìsòŋ/ì-sìsòŋ	'elephant grass'

(v) Gender 9/10 (Animals, birds, assorted nouns)

d.	ỳ-kàà∕ỳ-kàà ṁ-bìn∕ṁ-bìn	'dog(s)' 'goat/sheep(s)' 'monkey(s)' 'penis' 'antelope(s)'	k. l. m. n.	n-àà/n-àà n-∫ê/n-∫ê n-dâ/n-dâ n-ô/n-ô à dân/à dân	<pre>'animal(s)' 'soil/ground/earth' 'house(s)' 'snake(s)' 'cup(s)'</pre>
с. f. g. h. i. j.	ỳ-gjâ/ỳ-gjâ ỳ-gwû/ỳ-gwû ì-dá'â/n-dá'â ì-jà/ì-jà ì-dzàà/ì-dzàà ì-dzôŋ/ì-dzôŋ	<pre>'chicken(s)' 'swallow bird(s)' 'soup' 'axe(s) 'thorn(s)'</pre>	0. p. q. r. s. t.	<ul> <li>n-dôŋ/n-dôŋ</li> <li>n-dùù/n-dùù</li> <li>n-tó'ô/n-tó'ô</li> <li>ŋ-kòm/ŋ-kòm</li> <li>m-bôŋ/m-bôŋ</li> <li>ŋ-kòŋ/ŋ-kôŋ</li> </ul>	<pre>'hammer(s)' 'palace(s)' 'box(es)' 'bull(s)' 'type of plant'</pre>

# (vi) Gender 19/6 (Diminutives)

(28) a.	fi-ndzód/mi-ndzód	'toad(s)'	f.	fi-nsâŋ/mì-nsâŋ	'broom(s)'
b.	fi-kùù/mi-kùù	'small bed(s)'	g.	fi-ntsùm/mi-ntsùm	'small drum(s)'
c.	fi-ŋgéê/mi-ŋgéê	'small cane(s)'	h.	fi-ŋkóbi/mi-ŋkóbi	'statue(s)'
d.	fi-ndzòŋ/mi-ndzòŋ	'star(s)'	i.	fi-rínji/mi-rínji	'housefly(ies)'
e.	fi-ntà/mi-ntà	'fruit(s)'			

# 3.2. Minor genders

Minor genders consist of much fewer words than the major genders above. They are probably of closed classes.

# (vii) Gender 3b/10 (assorted nouns)

(29)	a.	m̀-bàŋ/m̀-bàŋ	'kernel(s)'
	b.	n-dáŋnî/n-dáŋnî	'bamboo(es)'
	c.	'n-gòò/'n-gòò	'porcupine(s)'
	d.	ỳ-kâm∕ỳ-kâm	'million(s)'
	e.	n-sòŋ/n-sòŋ	'middle/spine/center(s)'

# (viii) Gender 7/6 (assorted nouns)

(30) a.	à-kòrì/mì-kòrì	'foot/feet'
b.	à-fà'à/mì-fà'à	'job(s)'
c.	à-kù'ùtì/mì-kù'ùtì	'knee(s)'
d.	à-dà'à/mì-dà'à	'energy'
e.	à-kàà/mì-kàà	'oath/testament(s)'

(ix) Gender 7/10 (assorted nouns)

(31)	a.	à-jóò/n-dzóò-	'thing(s)'
	b.	à-ŋgáá/ŋ-gáá	'spider(s)'

- c. à-mbà/m-bà 'boil/abscess(es)'
- 3.3. Single class genders

Nouns that are always either in the singular only or in the plural only are found in all classes in Bafut. In this section however, we present only those single class genders that have a reasonable number of nouns in them.

(xi) Gender 6 (Liquid and mass nouns)

(33)	a.	mì-wàŋ	'porridge'
	b.	mì-lù'ù	'palm wine'
	c.	mì-wúrî	'oil'
	d.	mì-kòò	ʻjuju'
	e.	mì-wìntì	'goose pimples'

(xii) Gender 9 (Gerunds) All gerunds fall within this gender

(34)	a.	n-dòrô	'(the act of) playing'
	b.	m-fêê	'(the act of) slapping'
	c.	ỳ-kòŋô	'(the act of) loving'
	d.	ŋ-kwèrô	'(the act of) taking'
	e.	n-daŋsê	'(the act of) crossing'

(xiii) Gender 5 (Gerundials)

(35)	a.	nì-yàà	'speech/language'
	b.	nì-táô	'walk'
	c.	nì-wyè	'laughter'
	d.	nì-tsə́'ə	'wildness'
	e.	nì-yà'à	'cry'

# 4. Concord system

Each of the noun classes presented above is associated with a particular nominal prefix and with a distinctive pattern of agreement borne by modifiers and arguments of the noun. Thus the form of the noun related word (modifiers and arguments) especially the initial consonant is determined by the class of the head noun such that each noun class will command the same concord prefixes or morphemes. The table below presents the concord consonants (CC) or prefixes of the following noun related words that are determinant in the classification of nouns in Bafut: the possessive morpheme (Poss) 'my', the interrogative pronoun (Int.) 'which', the adjective (Adj) 'huge/big/superior' and the demonstrative determiner (Dem) 'that'. The subject marker (SM) is also included. The concord segment is separated from the root by a hyphen.

N.	Sample	Noun	Poss	Int.	Quant.	Adj	Dem	SM
Cl	Noun	Cl.	"my"	"which"	"all/every"	"big/huge"	"that	
		Prefix					(FSL)"	
1a.	wíndò	Ø-	γ-à	w-úú	n-tsìm	jíŋ-wì	w-íî	à
b.	mfð	N-	γ-à	w-úú	n-tsìm	jíŋ-wì	w-íî	à
2.	bìwíndò	bì-	b-â	b-úú	bí-tsìm	bí-wì	b-íî	bí
3a.	ìkùù	ì-	γ-â	w-úú	í-tsìm	jî-wì	w-íî	í
b.	ì)gárì	N-	γ-â	w-úú	í-tsìm	jî-wì	w-ìî	í
5.	nìbò'ò	nì-	n-â	n-úú	n <del>í</del> -tsìm	ní-wì	n-íî	ní
6.	mì-bò'ò	mì-	m-â	m-úú	mí-tsìm	mí-wì	m-íî	mí
7.	àkáŋ	à-	j-â	j-úú	à-tsìm	jì-wì	j-íî	á
8.	ìkáŋ	ì-	dz-â	dz-úú	ì-tsìm	dzì-wì	dʒ-ìî	dzí
9.	<u> ì</u> kàà	N-	j-â	j-úú	n-tsìm	jîŋ-wì	j-íî	Ì
10.	<u> ì</u> kàà	N-	dz-â	dʒ-úú	í-tsìm	dʒî-wì	dʒ-íî	dzí
19.	fikùù	fì-	f-â	f-úú	fi-tsim	fí-wì	f-íî	fí

Table II: Bafut concord prefixes

There are three kinds of concord elements: CVC, CV, V and C. The CVC concord element is attested only in adjectives (numerals pattern with adjectives) used to modify classes 1 and 9 nouns. The vowel concord element which occurs on the quantifier "all/every" usually gets deleted when the preceding noun ends in a vowel. Vowel deletion of this type targeting the second vowel in a tautosyllabic sequence is very common in Bafut as noted earlier on in section 3.1. The CV element could be an oral or nasal consonant. The latter generally assimilates to the place features of a following oral stop. In addition to the variation according to noun class illustrated in the table above, the concord element for the possessive pronoun also differs with person and number for some of the classes. Thus for instance, 'my chief' is  $\dot{m}-f\partial y-\dot{a}$ , 'his/her chief' is  $\dot{m}-f\partial j-\dot{i}$  and 'their chief' is  $\dot{m}-f\partial w-\dot{a}\dot{a}$ . This variation will be treated more fully in chapter 4.

The concord consonants of classes 8 and 10 are identical. We however observe differences in the tones in some cases. Apart from the high-low differences on the adjective and demonstrative, there is a general tendency for the high of class 10 in the possessive and interrogative to be stepped (lowered).

#### Conclusion

In classifying the nouns in this chapter, we relied principally on the morphological criteria in which the noun class is conceived of as a group of nouns that provoke an identical pattern of agreement on noun modifiers. We observed that the semantic criteria which also played a role in the classification of nouns in Proto-Bantu does not play a major role in the classification of Bafut nouns. The fact that the nouns do not pattern into any regular semantic classes is a common feature of Grassfields Bantu languages. Noun classes 3b, 9 and 10 in Bafut remain a source of contention. Because the homorganic nasal prefix in the singular forms remains unchanged in the plural form, some analysts (e.g. Mutaka (pc)) think that it is more reasonable to treat class 9 as a subpart of class 1 with a null prefix. This idea is worth considering but the question remains about what to do with the related plural forms. In fact, a number of problems persist in the classification of nouns in Grassfields Bantu languages in general using the traditional

morphological criteria. In the face of these problems, one might begin to take seriously Niba's (2007) idea of classifying nouns into tone classes and not morphological classes.

# Chapter 3 Noun formation

# Introduction

Two major processes are involved in the formation of nouns in Bafut. These are derivation and compounding. Derivation involves attaching a prefix to a root which, most often, belongs to a different word category (e.g. a verb root) while compounding entails combining two independent words, one of which must be a noun, to produce a new noun with a composite meaning. The present chapter examines the different processes employed in derivation and compounding. We will present the form, meaning and distribution of the prefixes used in derivation and also provide an analysis of compounding as a word formation process in Bafut.

# 1. Derivation

Derived nominals in Bafut may be classified into five types based on the type of derivational prefix and on the categorial status of the root involved. These classes of derived nouns are: deverbatives, agentive nouns, augmentatives, diminutives and negative nominals.

# 1.1. Deverbatives

As the name suggests, deverbatives are nouns formed from verb stems. The derivation here involves prefixing an ordinary noun class prefix to the verb root and a corresponding modification of the tone pattern of the verb stem. The noun class prefixes that are commonly used to derive nouns from verbs are:  $\underline{a}$ - (cl.7),  $\underline{n}$ - (cl.5), N- (cl.9) and their corresponding plurals  $\underline{i}$ - (cl.8),  $\underline{m}$ - (cl.6), and N- (cl.10). In each case, the nouns thus formed indicate one of four things:

- (i) an instrument with which the action signified by the verb is performed e.g.  $\dot{y}$ - $kj\dot{a}$  'comb' from  $kj\dot{a}\hat{a}$  'comb one's hair',
- (ii) the result of the action signified by the verb, e.g. à-kwí'î 'an answer/a reply', from kwí'î 'answer/reply/respond!'
- (iii) an abstract idea conveyed by the verb e.g. nijîm 'stinginess/greed' from jimô 'refuse one something',
- (iv) the experiencer of the action/state conveyed by the verb, e.g. *mbWinki* 'lame person' from *bwinkô* 'get/become lame',
- (v) the agent of the action conveyed by the verb, e.g. *ìlàŋ* 'one who taps palm wine' from *làŋâ* 'tap palm wine'.

Some examples of deverbatives are listed below under the different noun prefixes along with the corresponding verb root. The verbs from which the nouns are derived are presented in the imperative form since this is the least inflected form of the verb in the language (as we will see in chapter 7, imperatives are marked by a high tone but in terms of segmental morphology, the imperative is the least inflected form).

(1)	<ul> <li>a. à-kwúsì</li> <li>b. à-bú'û</li> <li>c. à-sò'ò</li> <li>d. à-nô</li> </ul>	"lead/cover" "drum stick" "ladle/spoon" "chief´s cup"	from from from from	kwúsə bú'û sə'ə nô	"cover!" "hit/play (drum)!" "scoop out!" "drink!"
(2)	<ul> <li>a. à-kwí'ì</li> <li>b. à-bîn</li> <li>c. à- bì'ì</li> <li>d. à-lò'ò</li> </ul>	"answer/reply" "dance" "load" "curse"	from from from from	kwí'î bínô bì'î lò'ô	"answer/reply!" "dance!" "carry!" "curse!"
(3)	<ul> <li>a. à-kòŋnì</li> <li>b. à-kwétì</li> <li>c. à-bí'ísì</li> <li>d. à-yà'ànì</li> </ul>	"love" "help" "deceit" "jealousy/envy"	from from from from	kòŋô kwétô bí'ísô yð'ònô	"like/love!" "help!" "deceive!" "be jealous/envious of"
(4)	a. à-tìrì b. à-tìítû c. à-kwàrì	"stupid/dumb person" "headiness" "prostitute"	from from from	tìrìnô tìítû kwàrô	"behave foolishly!" "be heady!" "play about carelessly!"

The examples in (1) indicate the instrument with which the action signified by the verb is carried out while those in (2) represent the result of the action signified by the verb. The ones in (3) indicate the abstract idea expressed by the verb and those in (4) indicate the patient/experiencer of the action/state implied in the verb.

A number of tone changes are noticed. Generally, following H tones are lowered (stepped) by the L on the noun prefix;  $/kw\acute{t}\acute{a}/ \rightarrow [\acute{a}-\downarrow kw\acute{t}\acute{t}]$ . The HHL pattern on verbs changes to HL in the derived noun stem. The LLHL pattern in verbs is realised as LLL on the derived noun stem (see Niba 2008 for a more illuminating discussion of such tone changes). The L-HL tone pattern on some of these nouns distinguishes them from ordinary class 7 nouns which generally bear either a L-LL or L-HHL tone pattern. The fact that the HL pattern which we find on the stems of some of these nouns is normally a characteristic of verbs gives us an insight into the direction of derivation: nouns from verbs and not verbs from nouns. Also notice that some of the nouns end in ni, si, ti, etc. (see the examples in (3)). As we will see later in chapter 6, phonological variants of these morphemes, ni, si, ti are regular verb extensions in the language. This is another fact which points to the observation that we are deriving nouns from verbs and not verbs from nouns.

# B. The prefix <u>nì-</u>

The prefix  $\underline{n}_{-}$ , which is the prefix for ordinary class 5 nouns is used to derive nouns which indicate either the result of an action implied in a verb or an abstract idea corresponding to the meaning conveyed by the verb.

(5) a. nì-jò'ò	"cry"	from jà'â	"cry!"
b. nì-wjè	"laughter"	from wjèô	"laugh!"
c. nì-jś'ŝ	"marriage"	from jó'ô	"get married!"

d. nì-yàà	"speech/language"	from yàâ	"speak/talk!"
e. nì-yòò	"illness"	from yờô	"fall ill"
f. nì-dórî	"play/game/joke"	from dórô	"play!"
g. nì-jîm	"stinginess"	from jímô	"be stingy!"

#### C. The prefix <u>}-</u>

This is the prefix for ordinary class 3a nouns. It can be used to derive the following nouns from verbs:

(6) a. ì-fà'à	"work/employment"	from	fà'â	"work!"
b. ì-sá'â	"case (law court)"	from	sá'â	"judge/rule"
c. ì-làŋ	"raffia palm shoot"	from	làŋâ	"tap palm wine"
	"palm wine source"			

## D. The prefix <u>N-</u>

The class 9 <u>N</u>- prefix can be used to derive nouns which could indicate instrument, result, abstract idea, or experiencer of an action. On the other hand, the cl 1 <u>N</u>- prefix is used to derive nouns that refer to the agent or theme of the action expressed by the verb. Nouns derived with the class 1 prefix generally refer to persons/professions. In (7) below, the examples from (a - e) illustrate derivations with the class 9 prefix while those in (f - i) illustrate derivations with the class 1 prefix.

(7) a.	'n-kjà	"comb"	from	kjàâ	"comb!"
b.	Ŋ-kà'â	"agreement/plan"	from	kà'â	"agree/plan!"
c.	ŋ-kwêfd	"evening"	from	kwéé	"return from farm!"
				(à)-fð	
d.	m-bàgìtì	"insult"	from	bàgìtâ	"insult!"
e.	n-lwíntóŋ	"anger"	from	lwìsí ntóŋ	"get angry!"
f.	ǹ-lòŋ	"palm wine tapper"	from	làŋâ	"tap palm wine!"
g.	n-tsú'û	"healer"	from	tsú'û	"heal/treat disease!"
h.	n-tóô	"messenger"	from	tóô	"send!"
i.	n-lwin	"old person"	from	lwìnô	"get old!"

In the formation of deverbatives in Bafut, it is not often easy to attribute a particular meaning to a specific prefix. Thus for instance, the prefix  $\underline{a}$ - can denote the instrument with which an action is carried out, the ultimate result of some action, the abstract idea expressed by the verb, a state, etc.

It is also not evident, in the formation of deverbatives, what determines the noun class prefix which a particular verb root takes. We have observed that some verb roots take the prefix  $\underline{\hat{a}}$ , some take  $\underline{N}$ , some take  $\underline{\hat{i}}$  while others take  $\underline{n}$ . There seems to be a general tendency for intransitive verbs to take the  $\underline{n}$  prefix. The use of either the  $\underline{\hat{a}}$ , or the N- prefixes seems to be conditioned by the semantic function that the underlying verb would assign to its object NP. Thus, whereas verbs which would assign a *Theme* theta role to its object NP take the  $\underline{N}$ - prefix, those that would assign a *Patient* or *Beneficiary* theta role to their object NPs take the  $\underline{\hat{a}}$ . I should however point out here that the situation is not that clear as verbs which we expect (by the

criteria outlined here) to take one prefix rather take the other. This is however not very surprising given the situation with noun class membership in the group of Bantu languages that Bafut belongs to. Nouns which normally should belong to a particular class (based on the criteria for noun class membership in Proto-Bantu languages) rather belong in other classes.

## 1.2. Agentive nouns

What I have decided to call *agentive nouns* in Bafut divide into two categories; (i) a category of nouns very similar in interpretation to the possessive-ing gerund in English, (ii) a category of nouns that refer to the agent of the action expressed by the verb. Agentive nouns in Bafut are formed by prefixing a homorganic nasal consonant to a verb root. This nominalization prefix in the category (i) nouns is similar in form and behavior to the prefix of ordinary class 9 nouns while that of category (ii) nouns is similar to the prefix of ordinary class 1b nouns. The verb root can be transitive or intransitive. In the former case, the object of the verb root obligatorily accompanies the derived noun except in cases where the object is directly implied in the meaning of the verb. The examples in (8iii) below specifically signify agents of the action.

## (8) (i). Intransitive verb roots

b. c. d. e.	m̀-bwìî ǹ-l <b>û</b> ŋ̀-kxə̀ə̂ ŋ̀-wòô ǹ-ʒìî ŋ̀-yèê	"sleeping (the act/manne "jumping (the act/manne "running (the act/manner "falling (the act/manner "coming (the act/manner "going (the act/manner o	from from from from from	bwíî l <b>û</b> kxəâ Wòô 3ìĭ yèê	"sleep!" "jump!" "run!" "fall!" "come!" "go!"		
(ii) T	ransitive verb roc	ots					
a.	ǹ-làá mikúú N-cook beans	"(the act/manner of) coo	oking bean	s" from	láâ	"cook!"	
b.	m̀-bɔ̀ɔ́ n-dá N-build house	"(the act/manner of) bui houses/house building"	from	bóô	"build!"		
c.	ỳ-kǎŋ fì-bwè N-fry fish	"the act/manner of) fryin frying"	"the act/manner of) frying fish/fish from frying"				
d.	ỳ-lðŋ mì-lù'ù	"the act/manner of) tapp wine/palm wine tapping	from	làŋâ	"tap palm wine!"		
(iii) l	Personal nouns						
b.	m̀-bòó n-dá m̀-fìì m-bà ŋ̀-kòó mì-ŋkóbì	"builder" "meat merchant" à "wood carver"	from from from	bóô fìî kóô	"build!" "sell!" "carve!"		

The derived nominals presented in these examples in (8) pattern in two noun classes. The examples in (8) (i) and (ii) belong in class 9 while those in (iii) belong in class 1, the normal class for humans and names of different professions/trades. The formation of the plurals of the personal nouns in (iii) provides reason to think that the relation between the verb stem and the following noun is possessive and not objective. The plural of  $\hat{n}$ -wàmbà 'butcher' for instance is  $b\hat{i}$ -wà bí mbà. As we will see later in chapter 5, the morpheme bí between the verb stem and the following noun is the ordinary associative morpheme employed by class 2 nouns.

Also worth noting is the fact that in the personal nouns in (8iii) signifying the agent (doer of some action), the derived noun behaves exactly like ordinary class (1b) nouns in terms of concord marking and, as mentioned immediately above, plural formation. Thus, for instance, a noun such as  $\hat{n}w\hat{a}mb\hat{a}$  "butcher" triggers the same concord patterns on possessive pronouns and determiners as a class 1b noun such as  $\hat{m}f\hat{a}$  "chief". This similarity is maintained, to a certain degree, in plural formation. First, like ordinary class 1 nouns, the nasal prefix of the derived noun is replaced by the class 2 plural prefix  $b\hat{i}$ - (class 2 is the normal plural class for class 1b nouns). The associative morpheme of ordinary class 2 nouns  $b\hat{f}$  is inserted between the verb base and the following noun giving the entire derived nominal the structure of an associative noun phrase. Concord and plural formation in a personal agentive noun and a class 1 noun are illustrated below.

1	h-wà m-bà γ-à l-butcher l-my 'My butcher"	m̀-fð chief "My o	γ-à <sup>my</sup> chief"	
2	bì-wà bí m-bá b-â 2-butchers 2-my 'My butchers''		b-â `s 2-my chiefs''	
· · ·	bì-wà bí m-bà bì-fìì bí m-bà	'butchers' 'meat merchants'	d. bì-fò e. bì-ló	
c.	bì-t∫à bí m-bìì	'first bornes'	f. bì-sí	ŋ 'birds'

A last comment about the examples in (8) is that the nouns in (iii) are not very common in Bafut. Speakers will often prefer to use a longer expression such as  $\underline{\hat{n}gan} \underline{m}-\underline{b}b \underline{\delta} \underline{n}d\hat{a}$  'one who builds houses' to refer to a "builder". This is probably to avoid the ambiguity that arises in the interpretation of  $\underline{\hat{m}}-\underline{b}b \underline{\delta} \underline{n}d\hat{a}$  which could either mean "builder" or "the act/manner of building".

## 1.3. Use of a special prefix

In addition to the ordinary classes 1, 3, 5, 7 and 9 prefixes (N-,  $\hat{i}$ -,  $n\hat{i}$ -,  $\hat{a}$ - and N-) as well as the nominalisation prefix N-, Bafut also employs a "special" negative prefix to derive nouns from other word classes. This special negative prefix is  $\underline{t}\hat{i}$  and its use is restricted to these instances of noun derivation from verbs. I will use the expression *negative nominals* to refer to the nouns that are formed using this prefix.

Negative Nominals are comprised of an ordinary nominal prefix, the negative morpheme  $-\underline{t}$ , which signifies the absence of a concept/object or the negation of an action, and a lexical

root. They subdivide into two classes depending on the syntactic category of the lexical root. *Noun-based negative nominals* take a noun root while *Verb-based negative nominals* take a verb root.

1.3.1 Noun-based negative nominals

The nominals that fall in this class are comprised of a nominal prefix, the negative particle, and a noun root. This class contains a very small set of nouns. They take the ordinary noun class 1a zero prefix in the singular and the class  $2 \underline{bi}$  prefix in the plural. The root itself is an ordinary noun from another noun class whose prefix has been re-analyzed as part of the stem. Some examples of noun-based negative nominals are listed below. I highlight the prefix which has been re-analyzed as part of the stem. (The vowel prefix of "name" in the first example is deleted in output form).

(11)	<ul> <li>a. ø-tì-ìkùm</li> <li>Pref-Neg-name</li> <li>'A non-title holder (commoner)'</li> </ul>	bì-tì- <b>ì</b> kùm Pref-Neg-name 'Non-title holders (commoners)'
b.	ø-t <b>i-n</b> tsù Pref-Neg-mouth 'One who does not speak out.'	b <b>ì-tì-n</b> tsù Pref-Neg-mouth 'People who do not speak out.'
c.	ø-tì- <b>nì</b> lí'î Pref-Neg-eye 'One who makes poor judgement.'	b <b>ì-tì-nì</b> lí'î Pref-Neg-eye 'People who make poor judgement.'

In addition to showing a singular/plural distinction as illustrated above, the nouns in this class take ordinary nominal modifiers such as adjectives and determiners and also have the same external distribution as ordinary nouns/NPs. These characteristics are illustrated in (12a-c).

(12) a. *bìtìkùm bísígìnì bjâ* 

bì-tì-kùm bì-sígínì bj-á Pref-Neg-name Pref-nice Pref-the 'The nice commoners.'

- b. bìtìkùm bîsígìnì bjá bí kì jô mfô.
  bì-tì-kùm bì-sígínì bj-á bí kì jô m-fô Pref-Neg-name nice the SM P2 see chief 'The nice commoners petitioned to the chief.'
- c. *mfð kì jó bìtìkùm bísígìnì byâ.*m-fð à kì jó bì-tì-kùm bì-sígìnì bj-á

chief SM P2 see Pref-Neg-name Pref-nice Pref-the 'The chief granted audience to the nice commoners.' We notice then that noun-based negative nominals exhibit characteristics of pure nominals. Considering the fact that the derivation of these nominals is not very productive and that the product of each derivation is an idiomatic expression, it is reasonable to think that they are a sort of synthetic compounds. As head of the derived nominal, the nominal morpheme supplies the nominal specification of the entire structure. In addition to this, it specifies the class of the derived word and so the appropriate number/class features are spelt out.

## 1.3.2. Verb-based negative nominals

Verb-based negative nominals are comprised of a nominal prefix, the negative particle  $\underline{t}$  and a verb root. This category of verb-to-noun derivation is fairly productive as all verbs that take an agent human subject NP can potentially be used to derive nouns in this class. In (13), I list some examples of verb-based negative nominals that are commonly used in the language.

(13) a. ø-tì-yàà Pref-Neg-tall 'One who	k does not speak much.'	bì-tì-yàà Pref-Neg-talk 'People who		yàâ eak muc	'talk!' h.'
b. ø-tì-bwîi Pref-Neg-sleep 'One who se	ldom sleeps.'	bì-tì-bwîì Pref-Neg-sleep 'People who			'sleep!'
<ul> <li>c. ø-tì-wjètì</li> <li>Pref-Neg-laugh</li> <li>'One who sel</li> <li>person).'</li> </ul>		bì-tì-wjètì F Pref-Neg-laugh 'Serious person	U	etô 'la	ugh!'
d. ø-tì-∫ì 'ì-nû Pref-Neg-wash b 'One who seld	ody	bì-tì-∫ì'ì-nû Pref-Neg-wash bo 'People who se	dy		Bathe!'
e. ø-tì-jú'ú-nù Pref-Neg-hear thi 'Disobedient p	ings	bì-tì-jú'ú-nù Pref-Neg-hear thir 'Disobedient pe	igs	ú'ú nù	'hear/obey'

# 2. Compounding

Noun formation via compounding in Bafut generally involves the combination of two parts of speech. These combinations could be either: (i) verb + noun, (ii) adjective + noun, or (iii) noun + noun. Noun + noun combinations to form compounds are particularly rare. Where such combinations are attested, the result is usually the structure of an associative construction (and not a compound per se). Expressions that are considered as compound nouns in this discussion generally meet the following criteria:

- a) If a compound noun is formed from two independent nouns, each with a prefix, only one of the prefixes marks singular or plural in the resulting compound;
- b) Although a compound noun is composed of at least two word stems and may have additional morphemes attached in order to make it a grammatically classifiable lexical entity, it has the status of a single word;
- c) The grammatical category of the components is not necessarily related to the grammatical category of the compound. The resulting compound noun is not subject to the rules which bind its components;
- d) The meaning of the compound noun is almost always different from the sum of the meanings of its component parts.

Based on these criteria, the few instances of compound nouns formed via Noun + Noun combinations include:

m-bíndzəri	"sheep"	from	m̀-bî "goat"	and n-dzəri	"no meaning"
m̀-bíndòŋ	"goat"	from	m̀-bî "goat"	and ǹ-dôŋ	"horns"
múntó'î	"prince(ss)"	from	mû "child"	and <i>n</i> -tó'ô	"palace"

In plural formation, only the prefix of the first member of the compound is affected (múnt5'3/b55n-t5'3 "prince/princes"). Compare this with a very closely related noun which is not a compound *màngyé n-t5'3 "queen"* whose plural is *bàngyè bí n-t5'3* "queens".

## 2.1. Verb + noun combinations

Compound nouns can be formed by combining a verb and a noun. For ease of exposition, we will refer to such compounds as *verbal compound nouns*. Following are some examples of this category of compound nouns.

Verbal compounds

(14)	a.	kúúkòrì	"jigger"	from	kúû	"enter!"	à-kòrì	"foot"
	b.	náŋóbírì	"spring (water)"	from	nàŋô	"pour down/jump!"	nì-bírì	"pit"
	c.	bá'ámíyàà	"millipede"	from	bá'â	"plait!"	mì-yàà	"rainy
								season"
	d.	bú'útátí	"wood-pecker"	from	bú'útô	"hit/knock a little!"	à-tì	"tree/stick"

In the formation of the examples in (14a) and (14d) the vowel deletion process targeting the second of two contiguous vowels applies. The compound nouns formed by this process behave like ordinary class 1 nouns in terms of concord marking. In plural formation, the compound noun takes the plural prefix of ordinary class 2 nouns. In the examples in (15) the first column illustrates verbal compounds while the second column illustrates ordinary gender 1/2 nouns.

(15)	a.	náŋóbíri	γ-à	d.	m̀-fɔ̀	γ-à
		spring	my		chief	my
		"My (water) spring"			"My ch	ief"
	b.	bì-náŋábírì	'(water) springs'	e.	bì-fò	'chiefs'
	c.	bì-kúúkòrì	'jiggers'	f.	bì-lóò	'husbands'

## 2.2. Adjective + noun combinations

Compound nouns in Bafut can also be formed by combining an adjective and an ordinary noun. In such combinations, the adjective always precedes the noun although in an ordinary noun phrase the adjective generally follows the noun. The entire compound takes either the class 7 or class 9 noun prefix. The noun, which is the second element in the compound maintains its original prefix which remains constant (if it is not a vowel, in which case it may delete or coalesce with a preceding vowel) whether the compound is used in the singular or plural form. Only the initial prefix which precedes the adjective changes in the plural form. In the illustrations below, I categorise the compounds based on the noun class prefix that is employed in the derivation.

(16). Prefix <u>a-</u>

à-firimáŋgjè/i-firimáŋgjè	"barren woman"	from	firâ	"barren"	màŋgyè	"woman"
à-dìrótú/ì-dìrótú	"shame/disgrace"	from	dìrô	"heavy"	à-tû	"head"
à-lwĭntóŋ/ì-lwĭntóŋ	"anger/bitterness"	from	lwĭ	"bitter"	n-tòŋ	"neck"

The first member of these compounds can also functions as an adjectival noun in the sense that it attributes a quality to the second member of the compound in the same way that ordinary adjectives do. For more on adjectival nouns, see chapter 5.

## (17). Prefix <u>N-</u>

m-fiîdigi/m-fiídigi	"darkness"	from	fíî	"black"	ì-dìgì	"places"
m-fíítsð'ð/m-fíítsð'ð	"police/soldier"	from	fíî	"black"	ì-tsə̀'ə̀	"clothes"
m̀-fù'úbèè/m̀-fù'úbèè	"dawn"	from	fú'û	"white"	à-bèè	"outside"

These examples manifest the V2 deletion process discussed earlier.

## 3. Other noun formation processes

Bafut employs a number of other methods different from the standard processes discussed in the preceding sections to form nouns. Some of these processes are discussed below.

## 3.1. Idiophonic nouns

A small number of nouns in Bafut is derived from idiophones which generally reflect the sound made by the object to which the idiophone refers. These nouns take the class 1a zero prefix and behave exactly like ordinary class 1a nouns. Some examples are:

(18)	a.	ø-tsùtsù/bì-tsùtsù	"water fall"
	b.	ø-ŋíŋíŋ/bì-ŋíŋíŋ	"tiny flies"
	c.	ø-twààtwàà/bì-twààtwàà	"HIV AIDS (from the sound of a running stomach)"
	d.	ø-tùgìtùgì/bì-tùgìtùgì	"motor cycle"

## 3.2. Reduplication

A special set of nouns is formed via reduplication of a verb which denotes direction of movement. The nouns thus formed designate migrants who have moved in from specific (usually disadvantageous) regions/areas. These nouns form their plural in class 2. For a more detailed discussion of reduplication as a word formation process in Bafut, see chapter 12.

(19)	a.	ø-sísígí/bì-sísígí	"descendant from higher geographical region"	from	sígâ	"descend"
	b.	ø-kókó'ó/bì-kókó'ó	"one who moved up from a	from	kó'ô	"climb"
	c.	ø-tswítswí/bì-tswítswí	lower (geographical) region" "autochthon (Original settler)"	from	tswî	"sit/stay"
	d.	ø-kwékwéé/bì-kwékwéé	"one who moved into the city	from	kwéê	
		~ 1-51-555/le> 1-51-555	from a remote area"	from	1-45	farm/bush"
	e.	ø-kúkúú/bì-kúkúú	"one who moved into city from unspecified area / foreigner"	nom	kúù	"enter"

The reduplication process here can be described as partial since the original member of the reduplicant has lost either the vowel length (d-e) or one syllable (a - b) characteristic of the original verb.

## 3.3. Generic compounds

A generic term -  $\underline{\hat{n}gan}$  - which translates roughly as "person/expert" can be used to construct compound nouns which generally denote people who have some particular ability, function or characteristic. The resultant compound formed has the meaning of something like "Person/expert of X where X denotes the special ability, function or characteristic. Some examples are presented below. The meaning of the second member of the compound is indicated in the 3<sup>rd</sup> column.

(20)	a.	ỳ-gàŋmândʒì	"road constructor"	mândʒì	'road'
1	b.	ỳ-gàŋàwàsà	"nurse/doctor"	à-wàsờ	'hospital'
	c.	ỳ-gàŋờŋwà'ànì	"scholar/student/pupil"	à-ŋwà'ànì	'book'
	d.	ỳ-gàŋkwì'ífð	"member of an administrative	kwì'ífð	'administrative
			unit"		unit'
(	e.	'n-gàŋnìjó'ô	"participant at a wedding"	nì-jś'ŝ	'marriage'
	f.	<b>ὴ-gàŋ</b> ət∫ə̂	"member of a clan"	à-t∫ô	'clan'
1	g.	ỳ-gàŋnìyòò	"patient"	nì-yòò	'illness'

The plural forms of the words in this group are marked by a floating high tone (the reflex of a tonal linker) which associates to the stem of the first member of the compound and then spreads one syllable rightwards. The low tone on the homorganic nasal as well as the following nasal consonant has a lowering effect on the floating plural marker such that it is realised as mid or stepped.

(21) a. <u>'n-găŋmándz</u>ì "road constructors"

- b. *ŋ*-gǎŋówàsò "nurses/doctors"
- c. *ŋ*-gǎŋŋwà'ànì "scholars/students/pupils"
- d.  $\hat{y}$ -gǎŋkwí'ífð "members of a secret society"
- e. *ŋ*-gǎŋníjó'ô "participants at a wedding"
- f. ŋ-gǎnt∫ô "members of a clan"
- g. *n*-gánníyòò "patients"

## 3.3. Sex gender

Sex gender is not a grammatical feature of Bafut. That is to say, the fact that any particular noun may indicate a masculine, feminine, common or neuter idea is not in any way reflected in the morphology of the noun. Nevertheless, the idea of sex-gender in the nouns in Bafut may be conveyed in several ways. The most common way is to use a descriptive possessive expression indicating masculine or feminine immediately preceding the generic or common word. This method is often employed to derive animal names where the descriptive possessive translates roughly as "wife of .../husband of ...". Some examples of nouns in this group are:

(22)		Gene	eric word	Masculine form	Feminine form
	a.	kwínàm	"pig"	n-dòókwínam	ŋ-gwékwínàm
	b.	nàà	"animal/pig"	n-dòónàà	ŋ-gwénàà
	c.	m-bû	"dog"	n-dòômbû	ŋ-gwêmbû
	d.	n-sə́ə̀	"elephant"	n-dòônsáð	ŋ-gwěnsóò
	e.	bú'ú	"baboon"	n-dòóbú'ú	ŋ-gwěbú'ú
	f.	káù	"cow"	n-dòókáù	ŋ-gwěkáù

In the formation of personal nouns (nouns designating professions) a similar descriptive expression meaning "woman" is used after the generic form to designate a female person of that profession. Where the generic term is not followed by any descriptive expression, it is generally assumed to refer to a male member of that profession. It is worth noting that these are professions from which women were generally excluded, so, the feminine forms are recent developments created at the advent of emancipation.

(23)		Generic Wo	ord	Masculine form	Feminine form
	a.	bílíbá	"blacksmith"	bílíbá	bílíbámàŋgjè
	b.	n-lòŋ	"palm wine taper"	'nlàŋ	'nlàŋmàŋgjè
	c.	dòlóbà	"driver"	dòlóbà	dòlóbàmàŋgjè
	d.	tsítsà	"teacher"	tsítsà	tsítsàmàŋgjè
	e.	kúgì	"chef"	kúgì	kúgìmàŋgjè

There in only one instance where a special terms is used to designate masculine and feminine where a generic or common term already exists.

(24)	Generic term		Masculine form	Feminine form
	<u></u> ŋ-gwû	"fowl"	à-ŋ-kègè	ŋ-kó'óŋgwû

The generic term belongs in class 9 and although the masculine form begins with the vowel  $\underline{a}$  it i.e.  $\dot{a}$ - $\eta$ - $k\partial g\partial$  'rooster', does not belong in class 7. This noun is one of the irregular nouns which belong in class 1a by virtue of concord marking and plural formation although they begin with the vowel  $\underline{a}$ . As we recall, this vowel was treated as an augment forming part of the root while the following nasal remains the class prefix since it determines concord. The feminine form  $\dot{\gamma}$ - $k\dot{o}'\delta\eta gw\hat{u}$  'hen' belongs in class 3a.

## Conclusion

Of the different processes employed in derivation and compounding in Bafut as presented in this chapter, derivation stands out as the most productive. The derivational affixes attested can be used with a wide range of lexical categories to form new nouns in the language. In fact, derivation as a process of noun formation is widely used (albeit unconsciously) in creating new terminology to designate artefacts and concepts that have been borrowed from foreign cultures. Compounding as a word formation process, on the other hand, is very unproductive. As has been observed in other Grassfields Bantu languages, the list of items that can be viewed as compound nouns is exhaustive. In fact, no Grassfields Bantu language that I know of can boast of up to twenty compound nouns. What often appears to be compounds in these languages is actually an associative construction that employs a floating tone as associative marker.

# Chapter 4 The pronoun system

# Introduction

Bafut has eight main classes of pronouns: absolute pronouns, logophoric pronouns, demonstrative pronouns, possessive pronouns, interrogative pronouns, relative pronouns, qualificative pronouns and reflexive pronouns. The expression "pronoun" as used in this chapter refers to those forms that are in themselves complete words and which can stand instead of a noun, or which may be used in apposition to a noun, either before it or after it. However, since in most cases, these same elements can co-occur with a noun within the noun phrase as determiners, the discussion will also include their roles as modifiers. These different classes of pronouns are presented in the sections that follow.

## 1. Absolute pronouns

The absolute pronoun is one whose main function is to stand for a noun in a clause. It does not describe or limit a noun in any way. There are two sets of these pronouns and they occur as subjects or objects in sentences. Each set is further divided into human and non-human pronouns which can in turn be either simple or compound.

## 1.1. Simple human subject pronouns

These are pronouns which substitute for human nouns in subject position. They are designated as simple because their forms (internal constituency) are not complex and they substitute for single human nouns or for a group made up of single distinctive members. They contrast, in this respect, with the compound human pronouns (cf. section 1.3) which substitute for groups of human nouns functioning as subject of a clause. Following is a table of simple human subject pronouns in Bafut.

ie il simple numun subject prom			
n Singular	Plural		
mà	bì'ì		
ò	nì/bù		
à	bó		
	n Singular mà ò		

# Table I: Simple human subject pronouns

With the exception of the  $3^{rd}$  person plural form, all the human subject pronouns bear an underlying low tone. When used in sentences however, this low tone may be replaced by either a tense or aspectual high tone. In the following examples which illustrate the use of the simple human pronouns, <u>mà</u> in (1a) bears a surface high tone which in this context marks the progressive aspect. This high aspectual marker spreads rightward onto the verb and the first syllable of the object noun.

- (1) a. mó nó mílù 'ù
   mò nó mì-lù 'ù
   I+Asp drink 6-Palm wine
   "I am drinking palm wine".
  - b. bó nó mílù 'ù
    bó' nó mì-lù 'ù
    they+Asp drink 6-Palm wine
    "They are drinking palm wine".

#### 1.2 Simple non-human subject pronouns

The simple non-human subject pronouns stand for simple non-human nouns functioning as the subject in a clause. The form of these pronouns depends on the morphological class to which the nouns they substitute belong. The table below contains the simple non-human subject pronouns listed according to noun class. Following the table is an illustration of the use of these pronouns in sentences.

Noun class	Pronoun
1	à
2	bí
<u>3</u> 5	Í
	ní
6	mí
7	á
8	dʒí
9	jì
10	dʒí
19	fí

#### Table II: Simple non-human subject pronouns

(2) a. à kì wòô nfê.
à kì wòô á n-∫ê
it P2 fall on 9-ground "It fell on the ground."

b. bí kì wòkô nſê.

bí kì wò-kô á  $\hat{n}$ -sê they P2 fall+Ext. on 9-ground "They fell (severally) on the ground."

c. *fí kì wòô n∫ê.* 

fí kì wòô á n-∫ê it P2 fall on ground "It fell on the ground."

- d. mí kì wòkô nſê.
   mí kì wò-kô á n-ſê
   they P2 fall+Ext. on 9-ground
  - "They fell (severally) on the ground."

In the examples in (b) and (d), the verb "fall" is inflected to indicate that the event/action of falling affected several subjects at the same time. More will be said about such inflections in chapter 6. In (a) and (c), I have doubled the vowel  $\underline{o}$  in the verb in order to accommodate an extra boundary low tone in the citation form and the low tone of the following desyllabified nasal on "ground". In all the examples, the preposition deletes because of the preceding vowel. Recall that Bafut does not allow a sequence of two vowels across morpheme boundary. Although the subject in these examples is plural, it still remains simple as we are

not referring to a set of groups functioning together. This distinction will become clearer in the next section where we treat compound absolute pronouns.

# 1.3. Compound subject pronouns

Bafut has only human compound subject pronouns. In other words, non-human compound subject pronouns do not exist. The category of human subject pronouns discussed here is designated as *compound* first because the pronouns substitute distinct groups of persons or separate individuals functioning together as a set and second because in their internal constituency, each is a combination of two sets of simple pronouns. The expression *compound* here is however not synonymous to *plural* in the strict sense of the word. I attempt to explain what this means: whereas a plural pronoun such as <u>bf</u> "they" may refer to a single group of say birds (thus synonymous with plural), a compound pronoun such as <u>bùbó</u> translates as "you (sg) and them" and refers to a set of two groups one comprising "you(sg) and the other comprising "them (3<sup>rd</sup> persons)".

Table III: Compound Human Subject Pronouns

Persons	Singular	Plural
1 + 2	sì/bì'ô	bì'ínà
1 + 3	bì'íjú	bì'íbó
2 + 3	bŭjú	bùbó

Although these compound pronouns can be considered plural in the sense that each implies more than one person, there is still some kind of number distinction. The singular forms are dual pronouns in the sense that the cardinality of the pronominal reference is exactly two while with the plural forms, the cardinality of the reference is more than two. The reference of each of these pronouns is presented below:

	sì/bì'ó	Speaker and Listener (I and you (sing))
Sing	bì'íjú	Speaker and a 3 <sup>rd</sup> party (I and him/her)
Si.	bŭjú	Listener and a 3 <sup>rd</sup> party (you (sing) and him/her)
	bì'ínà	Speaker, listener and a 3 <sup>rd</sup> party (I, you and him/her, all of us or we (including
		listener) and them)
	bì'íbó	A set of two groups: the first group comprising speaker and a 3 <sup>rd</sup> party and the
		second group comprising other people mentioned in the discourse. (I and them
al		or we and them)
Plural	bùbó	Set of two groups: first group comprises listener and a 3 <sup>rd</sup> party and the
P		second comprises people mentioned in the discourse. (you (sign/plu) and them)

Apart from the form Si which is a primitive, each of the compound pronouns consists of two simple pronominal forms that are clearly segmentable. In morphological terms, the pronouns are derived by combining two simple pronominal forms as shown below:

ll.	bì'ó	1st person plural simple subject pron. + 2nd person singular simple subject p
Singul ar	bì'íjú	1st person plural simple subject pron. + 3rd person singular simple oblique P
Si ar	bùjú	2nd person plural simple subject pron. + 3rd person singular simple oblique
Π	bì'ínà	1st person plural simple subject pron. + 2nd person plural simple subject pro
Plural	bì'íbó	1st person plural simple subject pron. + 3rd person plural simple oblique pro
Pl	bùbó	2nd person plural simple subject pron. + 3rd person plural simple oblique pr

It is important to note that the first member of each compound is morphologically [+plural] even though the referent is singular. Thus, taking the second dual form *bi'íjú*, we observe

that it is made up of bi'i'' we" and jii'' him/her". However, the reading we get is not "we and him/her" but "I and him/her". This raises questions as to why and how a plural pronoun like bi'i'' "we" which independently is [+plural] gets interpreted as "I" [+singular]. My guess is that this [+singular feature] is inherited from the second member of the compound jii'' "him/her" which is singular. This presupposes that in these compounds, the second element is the head whose features determine the basic characteristics of the entire compound. This proposal is however open to a more rigorous investigation.

The use of some of these pronouns is illustrated in the sentences below.

(3) a. sì ká yèć ndânwì.

sì ká yè $\hat{\epsilon}$  á  $\hat{n}$ -dânwì we (1 + 2) F0 go to 9-church "We (you and I) will go to church."

- bì 'íbó ká yèé ndânwì.
  bì 'íbó ká yèê á n-dânwì we (1+3) F0 go to 9-church "We (I/we and them) will go to church."
- c. bùjú ká yèè ndânwì.
  bùjú ká yèê á n-dânwì you (2+3) F0 go to 9-church "You (you and him) will go to church."

## 1.4. Object pronouns

Only human pronouns in Bafut are used in object position. Non-human pronouns are never used in this position. There are two groups of the human object pronouns determined by their distribution. While some are restricted to occurring after verbs (object of verb), others are restricted to occurring after prepositions (object of prepositions). These again subdivide into simple and compound pronouns as in the case of the subject pronouns discussed immediately above.

1.4.1. Object of verb pronouns

Tables IV and V below contain simple and compound pronouns that are used as objects of verbs.

Person	Singular	Plural
1	γà	jì'ì
2	γò	yùù
3	jì	wàà

Table IV: Simple verb object pronouns

Table V: Compound ve	erb object pronouns
----------------------	---------------------

Person	Singular	Plural
1+2	jí'ò	jì'ínð
1+3	jì'íjú	jì'íbó
2+3	yùújú	yùúbó
3+3	wàájú	wàábó

Like the compound subject pronouns, the object pronouns are designated as *compound* first because the pronouns substitute distinct groups of persons or separate individuals functioning together as a set and second because in their internal constituency, each is a combination of two sets of simple pronouns. The singular forms are dual pronouns in the sense that the cardinality of the pronominal reference is exactly two while with the plural forms, the cardinality of the reference is more than two. The reference of each of these pronouns is presented below:

	jì'ô	Speaker and Listener (me and you (sing))					
ılar	jì'íjú	Speaker and a 3 <sup>rd</sup> party (me and him/her)					
Singular	γùújú	Listener and a 3 <sup>rd</sup> party (you (sing) and him/her)					
Si	wàájú	Him/her and a singular third party					
	jì'ínờ	Speaker, listener and a 3 <sup>rd</sup> party (me, you and him/her, all of us or us (including listener) and them)					
	jì'íbó	A set of two groups: the first group comprising speaker and a 3 <sup>rd</sup> party and the second group comprising other set of people mentioned in the discourse. (me and them or us and them)					
Plural	yùúbó	Set of two groups: first group comprises listener and a 3 <sup>rd</sup> party, second group comprises people mentioned in the discourse. (you (sing/plu) and them)					
Pl	wàábó	Them and a plural third party					

Each of these compound object pronouns is bimorphemic consisting of two simple pronominal forms that are clearly segmentable. Simply put, the pronouns are derived by combining two simple pronominal forms as shown below:

	jì'ó	1st person plural simple object pron. + 2nd person singular simple subject p			
ılar	jì'íjú	1st person plural simple object pron. + 3rd person singular simple oblique P			
Singular	vùújú 2nd person plural simple object pron. + 3rd person singular simple o				
Si	wàájú	3rd person plural simple object pron + 3rd person singular simple oblique p			
	jì'ínà	1st person plural simple object pron. + 2nd person plural simple subject pro			
_	jì'íbó	1st person plural simple object pron. + 3rd person plural simple oblique pro			
Plural	yùúbó	2nd person plural simple object pron. + 3rd person plural simple oblique pr			
Pl	wàábó	3rd person plural simple object pron + 3rd person plural simple oblique pron			

Note that in terms of the singular plural morphology of the members of the compound, the object compound pronouns behave in much the same way as the subject compound pronouns. Thus, the first member of the compound is consistently plural while the second is either singular or plural. Where the second member is singular, the entire compound has a singular referent and when it is plural, the referent is plural.

The use of these pronouns is illustrated in the following sentences. The sentences in (4) illustrate the use of simple pronouns while those in (5) illustrate the use of compound pronouns.

(4) a. àmbê kì fêé yâ.
àmbé à kì féé yâ
Ambe SM P2 slap me
"Ambe slapped me."

- b. àmbê kì fêé jí'í
  àmbé à kì féé jì'í
  Ambe SM P2 slap us
  "Ambe slapped us (i.e. speaker and a third party)."
- (5) a. àmbê kì wà àtó jí ò àmbé à kì wá àtó jì ò Ambe SM P2 remember us
  "Ambe remembered us (i.e. speaker and listener)."
  - b. àmbê kì wà 'àtó jí 'íbó àmbé à kì wá 'átó jì 'íbó Ambe SM P2 remember us "Ambe remembered us (i.e. speaker and a 3<sup>rd</sup> group)."

1.4.2. Object of preposition pronouns

Just like the verb object pronouns, the preposition object pronouns subdivide into simple and compound pronouns. Tables VI and VII contain the simple and compound object of preposition pronouns.

person	singular	plural
1	mà	bì'ì
2	γò	bù
3	jú	bó

Table 5.VII: Compound object preposition pronouns

person	singular	plural
1+2	bì'ô	bì'ínà
1+3	bì'íjú	bì'íbó
2+3	bŭjú	bŭbó

The compound pronouns which are complements of prepositions are formally very similar to the compound pronouns which function as subjects. The only feature that distinguishes them is that whereas the first person singular form has two alternatives for the subject pronouns  $(si \sim bi'\hat{o})$ , it has only one form (bi'i) for the object (of preposition) forms.

The following examples illustrate the use of the compound object of preposition pronouns.

- (6) a. àmbê kì fá mìlù 'ù mbó mà. àmbé à kì fá mì-lù 'ù á m̀-bó mà Ambe SM P2 give 6-Palmwine to 6-hands me "Ambe gave palmwine to me."
  b. àmbê kì fá mìlù 'ù mbó bó.
  - àmbé à kì fá mì-lù'ù á mì-bó bó Ambe SM P2 give 6-Palmwine to 6-hands them "Ambe gave palmwine to them."

- (7) a. àmbê kì làó mìlù 'ù mbó bì 'ô.
  àmbé à kì làó mì-lù 'ù á mò-bó bì 'ô
  Ambe SM P2 keep 6-Palmwine to 6-hands us
  "Ambe reserved palm wine for us (i.e. speaker and listener)."
  - b. àmbê kì làá mìlù'ù mbó bùbó. à kì mì-lù'ù àmbé làá á m-bó bŭbó Ambe SM P2 keep 6-Palmwine to 6-hands you "Ambe reserved palm wine for you (i.e. groups of listeners and 3<sup>rd</sup> party)."

### 2. Logophoric pronouns

Logophoric pronouns in Bafut are very common in reported speech where the use of subordinate structures is frequent. The expression "logophoric pronoun" is used here to refer to devices (i.e. proforms) which indicate that in conjoined clauses, the subject of the following clause is identical with or different from the subject of the preceding clause. Following Wiesemann (1982a,b) we use *coreference* in the situation where the subjects are identical and *switch reference* in situations where the subjects are not the same.

#### 2.1. Coreference

A logophoric pronoun marking coreference is used mostly in temporary subordinative sentences. In such cases, a pronoun <u>jú</u> or <u>bó</u> is used when a third person is coreferential with the third person doing the reporting. The following examples illustrate the use of coreference.

(8)	a.	kwímáŋkð'ð lé n∫wóŋ má jú ká lígí nsóó wâ.									
		kwímáŋkờ'ờ	à	lέ	N-∫wóŋź	mś	jú	ká	lígî	n-sòò	w-á
		Tortoise <sub>i</sub> "Tortoise said			5		1	F0	till	3-farm	3-the
		"Tortoise said	that n	e w	in cunivate	the la	and.				

b. bìsíŋ bjá tígì ŋká'á mó bó ká ʒwító kwímáŋkò'ò. tígì N-kà'á mó bó bisín bjá bí ká kwímánkö'ð 3wítá Birds<sub>i</sub> the SM then N-plan tortoise that they<sub>i</sub> F0 kill "The birds then planned to kill tortoise."

In these examples, the pronouns  $j\underline{u}$  and  $\underline{b}\underline{o}$  in the subordinate clauses refer back to the subjects of the main clauses "Tortoise" and "the birds" respectively. In each example therefore, the subjects of the main verb and the subordinate clause are coreferential.

The logophoric pronoun marking coreference is deleted in consecutive clauses. Subsequent verbs, that is verbs following the main verb in the consecutive clause rather bear a homorganic nasal consonant. In the following examples, the homorganic nasal is in bold face and is separated from the root by a hyphen in the underlying representation.

- (9) a. kwímáŋkö'ö tígi mmá'á mâtáá wá nlöönti. kwímáŋkö'ö á tígi N-mà'á mátáà w-â N-lööntö tortoise SM then N-set 1-trap 1-the N-hide "Tortoise then set the trap and (then) hid himself."
  - b. ŋù bàjúúdà já jéésò ŋkwétá jí.
     ŋù bàjúúdà á já jéésò N-kwétá jì
     person Jew SM see Jesus N-help him

"A Jew saw Jesus and helped him."

In the first example in (9a), the homorganic nasal consonant on the main verb (*N*-mà'á 'set') has been occasioned by the preceding deficient verb tigi. The second homorganic nasal on the verb *N*-*lààntâ* 'hide' is a consequence of having verbs in a series. See chapters 7 and 12 for more on such forms of homorganic nasal marking in the language.

# 2.2 Switch reference

Switch reference marking is indicated by the presence of a subject pronoun in the subordinate or second clause of the temporary subordinative and consecutive clauses. The examples in (8a and 9b) can be rewritten as in (10a-b) to illustrate switch reference of two subjects.

- (10) a. kwímáŋkð'ð lé nſwóŋ mó à ká lígí nsóó wâ.
  kwímáŋkð'ð à lé N-ſwóŋó mó à ká lígó n-sòò w-á Tortoise<sub>i</sub> SM P3 N-say that he<sub>k</sub> F0 till 1-farm 1-the "Tortoise said that he (someone else) will farm the land."
  - b. ŋù bàjúúdà jó jéésò, á kwétà jí.
    ŋù bàjúúdà á jó jéésò á kwétó jì
    person Jew SM see Jesus, he, help him
    "A Jew saw Jesus and he (i.e. Jesus) helped him (i.e. the Jew)."

In (10a), the person to farm the land is not Tortoise but a third party referred to earlier on in the discourse. In this case the logophoric pronoun  $\dot{a}$  (with a low tone) is used. It is possible in this sentence to use the coreferential  $j\dot{u}$  to indicate that Tortoise will farm the land himself. In (10b), on the other hand, Jesus Christ (the object of the sentence) helped the Jew. The logophoric pronoun  $\dot{a}$  (with a high tone) is used in this case where the third party referred to is mentioned in the same sentence. Contrast this with (10a) where  $\dot{a}$  (with a low tone) is used when the third party is not mentioned in the same sentence but earlier on in the discourse. The use of the coreferential  $j\dot{u}$  is not possible in (10b).

3. The demonstrative pronoun

In specific discourse contexts in Bafut, especially in situations where the substantive is recoverable from the context, the demonstrative alone can be used (as a pronoun) in the place of the substantive. There are three types of demonstrative pronouns whose forms are determined by two factors: (a) degree of proximity/relative distance between speaker, listener and object referred to, (b) the morphological class to which the relevant noun belongs. These pronouns also have emphatic forms which go up to three degrees of emphasis. We use the expressions *neutral* and *emphatic* demonstratives to distinguish between the two forms of demonstrative pronouns.

3.1 Neutral demonstrative pronouns

There are three stems of the neutral demonstrative pronoun each determined by the degree of proximity between speaker, listener and referent. The first form signifies "this/these" indicating proximity to speaker. The second form signifies "that/those" indicating proximity to the listener. The third signifies "that/those yonder" indicating relative distance from both speaker and listener but indicating that the object is within sight and can be pointed at. The stems of these three demonstratives are:

(11) Near Speaker (NS)	Near Listener (NL)	Far from speaker and listener (FSL)
-u	-aa	-ii

Each stem takes a concord consonant corresponding to the morphological class of the noun that the pronoun substitutes. These concord consonants are presented in the table below:

Noun class	Concord consonant				
1	$\gamma$ - ~ w-				
2	b- ~ bj-				
3	γ- ~ w-				
5	n- ~ nj-				
6	m- ~ mj-				
7	j-				
8	dz- ~ dʒ- ~ dʒj-				
9	y-				
10	dz- ~ dʒ- ~ dʒj				
19	f- ~ fj-				

Table VIII: Demonstrative concord consonants

As we notice, there is variation in the forms of the concord consonants. In fact, only classes 7 and 9 have a unique concord consonant. For a comment on this variation, see paragraph after table IX which presents the full forms of the demonstrative pronouns.

The following sentences illustrate the use of simple demonstrative pronouns which stand for nouns belonging in classes 1, 2, 5 and 6. The figures in the glosses indicate the noun classes.

(12) a. yû mbèć mò nî jìnsígínò.

γ-û	á	m-bèè	mà	à	ní	jìn-sígínð
1-this	on	9-side	me	it	is	1-good
"This	one n	ear me is	a nice	e on	e."	

b. bû mbèć mà ní bìnsígìnà.

bû á m-bèè mò b-í ní bì-sígìnò 2-these on 9-side me 2-they are 2-good "These ones near me are nice ones."

- àmbê kǒŋ nû mó ní bàŋờ láà. c. àmbé kòná n-û à mý n-í bànź láà Ambe like 5-this that 5-is SM red DEF "Ambe likes this one which is red."
- d. àmbê kì nònsí nó já tú mû mó mí bànð láà. àmbé à á à-tû kì nònsó j-á nó m-û láà mź m-í bàŋź Ambe SM P2 put 9-snake 9-the on head 6-these that 6-are DEF red "Ambe placed the snake on these ones that are red."

In rapid/colloquial speech, the anaphoric definitiviser is realized simply as áá. For instance, the last bit of the sentence immediately above will be realized as (...mí bàŋ áà)

## 3.2 Emphatic demonstrative pronouns

The emphatic demonstrative pronouns are derived from the simple demonstrative pronouns via suffixation and reduplication. There are three degrees of emphasis which we can capture in a scale ranging from 1 - 3 in ascending order. The full forms of the emphatic demonstrative pronouns corresponding to all the noun classes are presented in the table below. The forms corresponding to the degree 0 are the simple demonstratives from which the emphatic counterparts are derived. The first degree emphatic form for NL and FSL differs from the simple demonstrative form only in a rise in intonation when realizing the emphatic form. In the transcription, the symbol J indicates the rise in intonation.

Noun class	Sample noun	Near speaker (NS)		Far from speaker and listener (NSL)	Degree of emphasis
1	mfd "chief"	γû	wáà	wîi	0
		ywâ	Jwáà	Jwîi	1
		yúlà	wálâ	wílì	2
		ywâyú	wááwâ	wîiwî	3
		yûlàyû	wáláwâ	wílíwî	
2	bìfò "chiefs"	bû	bjáà	bîi	0
		búà	/bjáà	bî	1
		búlà	bjálâ	bílì	2
		búàbú	bjáàbjâ	bîìbî	3
		búlàbû	bjálábjâ	bílìbî	
3	ŋgári "gun"	γù	wáà	wìî	0
		yùâ	Jwáà	Jwìî	1
		yùlâ	wálâ	wìlî	2
		yùáyû	wááwâ	wìíwî	3
		yùláyû	wáláwâ	wìlíwî	
5	nibò'ò "pumpkin"	nû	njáà	nîi	0
		núà	Jnjáà	Jnîi	1
		núlà	njálâ	nílì	2
		núànû	njáánjâ	níínî	3
		núlànû	njálánjâ	nílínî	
6	mibo'o "pumpkins"	mû	mjáà	mîi	0
		múà	)mjáà	mî	1
		múlà	mjálâ	mílì	2
		múàmû	mjámjâ	mìímî	3
_		múlàmû	mjálámjâ	mìlímî	
7	àkaâŋ "pan/bowl"	jù	jáà	jìî	0
		jùû	Ĵjáà	/jìî	1
		jùlû	jálá	jìlî	2
		jùájû	jáàjá	jìíjî	3
0	<b>1</b> - <b>2 (1</b> -1-2)	jùlájû	jálájá	jìlíjî	0
8	àkâŋ "pans/bowls"	dzù	dʒjáà	dʒìî	0
		dzùâ	)dzjáà	)dzìî	1
		dzùlâ	dʒjálâ	dzìlî	2
		dzùádzû	dʒjáádʒjâ	dʒìídʒî	3
		dzùládzû	dʒjáládʒjâ	dʒìlídʒî	

Table 5.IX: Emphatic demonstrative pronouns

9	mbû "dog"	jù	jáà	jìî	0
		jùâ	Jjáà	ار ا	1
		jùlâ	jálâ	jìlî	2
		jùájû jùlájû	jáàjâ jálájâ	jìíjî jìlíjî	3
10	mbû "dogs"	dzù	dʒjáà	dʒjìî	0
		dʒùâ	Jdzjáà	Jdzìî	1
		dzùlâ	dʒjálâ	dʒìlî	2
		dzùádzû dzùládzû	dzjáádzjâ dzjáládzjâ	dʒìídʒî dʒìlídʒî	3
19	findzòŋ "star"	fû	fjáà	fìî	0
		fúà	)fjáà	lfiî	1
		fúlà	fjálâ	fìlî	2
		fúàfû fúlàfû	fjááfjâ fjáláfjâ	fìífì fìlífì	3

The two forms of the third degree emphasis are simply stylistic variants. The variations in the forms of the concord consonants seem to be morphologically, rather than phonetically, determined. While phonetic factors can be explored, for instance, to account for the alternation between dz and j (j occurs before the vowel <u>i</u> while dz occurs elsewhere), there is very little else that can be said by way of accounting for the alternation between the other concord consonants in phonetic terms. As such, I will contend myself here and elsewhere in this book with a simple description of the facts. In noun classes 1 and 3,  $\gamma$ - varies with w-. While w- occurs before –aa,  $\gamma$ - occurs before –u. In classes 8 and 10, dz- varies with dz- and dzj-. The form dz- occurs before –u, dz- before –ii and dzj- before –aa. In the other classes (2, 5, 6, 9, and 19), the general concord consonant for each class varies with a palatalized form; the palatalized form occurring before –aa and the non-palatalized form before the rest of the demonstrative stems (-u and –ii).

In actual usage, the degree of emphasis corresponds to the number of times that the speaker is forced to use the demonstrative pronoun. Generally, the 0 degree emphasis, (i.e the simple demonstrative pronoun) corresponds to the simple, neutral, first time of use. The 1 degree emphasis corresponds to a situation where the speaker has to repeat the demonstrative for the first time. If he/she has to repeat it a second time, this will correspond to the 2 degree emphasis and eventually the 3 degree emphasis if there is still a need for repetition. Thus, picture this scenario where a speaker wants a listener to take a particular  $\underline{n}\underline{n}\underline{n}\underline{b}\underline{b}$  "plantain" (class 5 noun) from a group of many plantains located far from speaker and listener.

(13) Description of Listener's action	Speaker's vocal reaction
Neutral first time	lògó níî "take that one yonder"
Listener picks wrong plantain	ŋgáŋ, níî "no, that one yonder"
Listener again picks wrong one. Speaker irritated. Voice louder	ŋgáŋ, nílì "no! that one yonder"
Listener still fails to pick right one. Speaker more irritated and voice	
gets even louder.	ŋgáŋ má, nílìnî "no, I say! that
	one yonder"

In this context, voice is invariably linked to repetition. The speaker gets irritated (emotional) when caused to repeat or say one thing many times over. The degree of irritation, which corresponds to emphasis, is signaled by loudness and pitch of voice.

The demonstrative forms can be used as a determiner, in which case it follows the noun specified. However, in contexts involving contrastive focus, the demonstrative precedes the noun, in which case the stem vowel of the demonstrative is lengthened and intonation rises.

(14) a.	lú'ú yû	b. <i>bìlú'ú l</i>	bû c	. àkáŋ jù	d.	fiŋgwáŋ	fù
	lú'ú γ-û	bì-lú'ú	b-û	à-kâŋ j-ù		fi-ŋgwâ	g f-ù
	1-spoon 1-this	2-spoons	2-these	7-dish 7-this		19-salt	19-this
	"This spoon."	"These s	spoons."	"This dish."		"This sal	t."
(15) a.	yúù lú'ú	b. <i>búù bìlú</i>	<i>'ú</i> c	c. júù kâŋ	d.	fúù fiŋg	wâŋ
	γ-úù lú'ú	b-úù	bì-lú'ú	j-úù à-k	âŋ	f-úù	fi-ŋgwâŋ
	this+Foc spoon	these+Foc	2-spoons	7-this+Foc 7-di	sh	this+Foc	19-salt
	"This spoon."	"These sp	oons."	"This dish."		"This sal	t."

The examples in (14) illustrate the unmarked neutral way of expressing 'this N' in the language while those in (15) can only be interpreted with contrastive focus reference to a particular object to the exclusion of all others in the domain of discourse.

#### 4. Possessive pronouns

The possessive pronoun is made up of a stem and a concord consonant determined by the morphological class of the noun which the pronoun stands for. The stems further subdivide into three groups marking the possessive pronoun for number. The first group is made up of pronouns which substitute for single nouns. The second group is made up of pronouns which substitute for dual nouns; that is the pronoun refers to a group made up of two distinct nouns, e.g. <u>us</u> meaning 'you and I'. In the third group, we find pronouns which substitute for a set of groups of plural nouns, e.g. <u>you</u> meaning 'you (pl) and them'. Table X below presents the different concord consonants and their variants while Table XI presents the stems of the possessive pronouns. Table XII presents the full pronominal forms for class 1 nouns.

Table 5.X: Concord consonants of possessive pronouns

1	γ- ~ j- ~ w-
2	b- ~ bj -
3	γ- ~ j- ~ w-
5	n- ~ nj-
6	m- ~ mj-
7	j-
8	dz- ~ d3-
9	j-
10	dz - ~ dʒ-
19	f- ~ fj-

As in the case of the demonstrative pronouns, the concord consonants of some of the classes have variants. In noun classes 1 and 3,  $\gamma$ - varies with j- and w-.  $\gamma$ - occurs before –a, -o and – uu, w- occurs before –aa and j- occurs before –i and –u. In noun classes 2, 5, 6 and 19, b-, n-, m- and f- vary with bj-, nj-, mj- and fj- respectively. The palatalized forms bj-, nj-, mj- and fjoccur before -aa while the non-palatalized forms occur before the rest of the stems -a, -i, -u. In classes 8 and 10, d<sub>3</sub>- varies with d<sub>3</sub>j-. The palatalized form d<sub>3</sub>j- occurs before -aa while the non-palatalized form occurs before the other stems.

Singular	Dual	T	Plural	
-a	-i'0	(1+2)	-i'i	(1)
-0	-i'iju	(1+3)	-i'nə	(1+2)
-i	-uuju	(2+3)	-i'ibo	(1+3)
	-aaju	(3+3)	-uu	(2)
			-uubo	(2+3)
			-aa	(3)
			-aabo	(3+3)

Table XI: Stems of possessive pronouns

Table XII: Full pronominal forms for class 1

-				Plural		
Single						
γà	"mine"	jì'ô	"ours (you and me)"	jì'ì	"ours (group including speaker and a third party but not listener)"	
γò	"yours"	jì'íjú	"ours (he/she and me)"	jì'ínə̀	"ours (group incl. speaker, listener and a third party)"	
jì	"his/hers"	γùújú	"yours (you and him)"	jì'íbó	"ours (set incl. Speaker + group of 3 <sup>rd</sup> persons. Listener excluded).	
		wàájú	"theirs (them)"	yùù	"yours (group including listener)"	
				yùúbó	"yours (set of listener and group of 3 <sup>rd</sup> persons)"	
				wàà	"theirs (group of 3 <sup>rd</sup> persons)"	
				wàábó	"theirs (set of two groups of 3 <sup>rd</sup> persons)"	

The possessive pronouns are formally identical (but for a few tone differences) to the human object pronouns discussed earlier in section 1.4 (compare tables IV and V with the immediately preceding tables). In fact, the possessive pronouns seem to be derived from the human object pronouns. In their internal composition, the dual and plural forms are bimorphemic; made up of a simple object pronoun and a simple subject or oblique pronoun as presented below.

	jì'ó	1st person plural simple object pron. + 2nd person singular simple
		subject pronoun
	jì'íjú	1st person plural simple object pron. + 3rd person singular simple
		oblique Pronoun
	yùújú	2nd person plural simple object pron. + 3rd person singular simple
Dual		oblique
D	wàájú	3rd person plural simple object pron + 3rd person singular simple

		oblique p
	jì'ì	1st person plural simple object pronoun.
	jì'ínà	1st person plural simple object pron. + 2nd person plural simple
		subject pro
	Jì'íbó	1st person plural simple object pron. + 3rd person plural simple
		oblique pro
	yùù	2nd person plural simple object pronoun
	yùúbó	2nd person plural simple object pron. + 3rd person plural simple
	-	oblique pr
al	wàà	3rd person plural simple object pronoun
Plural	wàábó	3rd person plural simple object pron + 3rd person plural simple
P		oblique pron

Like demonstratives, the possessive pronoun can also be used as a determiner. In this usage, the pronoun follows the noun in unmarked, neutral contexts but precedes it in contexts of contrastive focus reference.

(16) a.	<i>láŋá</i> láŋá	<i>yà</i> b y-à	. <i>nìbòó ní</i> nì-bòò n-		<i>ìmbú jì'ì</i> m-bû j-ì'ì	d. <i>àlà'á jùúbó</i> à-lá'â j-ùúbó	
	5	1-my	6-egg 6-c "Our egg."		9-dog 9-our "Our dog."	7-wound 7-your "Your wound."	
(17) a.	γ-àà my+Foc	<i>láŋá</i> láŋá <sup>horse</sup> 'n horse."	b. <i>nì 'í</i> n-ì 'í our+Foc "Our ou	nì-bòò	c. <i>jì 'ĭ</i> j-ì'ì our+Foc "Our ow	e	

An interesting observation about the use of the possessive pronoun as a modifier in the noun phrase is that whenever the notion of location is involved, the object (of preposition) pronoun is used instead of the possessive pronoun. The notion of 'in (to) our village' for instance is rendered as  $\hat{a} \ l\hat{a}'\hat{a} \ b\hat{i}'\hat{i}$  instead of \* $\hat{a} \ l\hat{a}'\hat{a} \ j\hat{i}'\hat{i} \ (b\hat{i}'\hat{i})$  being the object of preposition as in  $\hat{a} \ k\hat{i} \ f\hat{a} \ a \ mbo \ b\hat{i}'\hat{i}$  'he gave it to us').

# 5. Quantitative pronouns

Bafut has two main types of quantitative pronouns; that is, pronouns denoting number or quantity. These pronouns may be used in apposition to the nouns expressed, or they may stand alone. The stems of these pronouns are (i)  $-m\partial'\partial$  and (ii)  $-ts\partial m$ . As usual with Bafut pronouns, the quantitatives take concord markers determined by the morphological class of the noun they refer to or accompany.

## 5.1. The pronoun $-m\partial' \delta$

The quantitative pronoun  $-m\partial'\partial$  signifies "some", "one of", or "a certain". The last meaning i.e. "a certain" is used exclusively in narratives. The concord morphemes of this pronoun are presented in the table below.

Noun class	Concord morpheme	Sample pronoun
1	ji-	jì-mò'ô

Table XIII: Concord morphemes of -mà'5

2	bi-	bǐ-mɔ́'ɔ̂
3	ji-	jí-mó'ô
5	ni-	ní-mó'ô
6	mi-	mí-mó'ŝ
7	ji-	jǐ-mɔ́'ɔ̂
8	dʒi-	dʒĭ-mɔ´`ɔ̂
9	ji-	jì-mò' ô
10	dʒi-	dʒǐ-mɔ́'ɔ̂
19	fi-	fĩ-mó'ô

Following are some illustrations of the use of these pronouns for classes 1, 2, 5 and 6. The classes are indicated in the glosses.

- (18) a. àmbê kì jùú jìmò'ô.
  àmbé à kì júû jí-mò'ô
  Ambe SM P2 buy 1-one of them
  "Ambe bought one of them."
  - b. bǐmś'ó kì zí fáà.

bì-mố'ô	b-í	kì	<b>3</b> ìî	fáà	
2-some	2-SM	P2	come	here	
"Some of them came here."					

- c. nǐmó'ó lé ŋwò múm àwàŋ
  nì-mó'ô n-í lé N-wòô á múm à-wàŋ
  5-one 5-SM P3 N-fall Prep inside 7-sand
  "One of them fell into the sand."
- d. àmbê lě nníŋ mîmó'ó múm àwàŋ.
  àmbé à lé N-níŋó mì-mó'ô á múm à-wàŋ
  Ambe SM P3 N-put 6-some Prep inside 7-sand
  "Ambe buried some of them in the sand."

## 5.2. The pronoun *-tsim*

The pronoun *-tsim* signifires "both", "all". This pronoun is seldom used in the singular form, but when so used, it expresses the meaning of "the whole of", "the entire". The concord markers of this pronoun are significantly different from those of the sister pronoun *-mò'ô* "one of" or "a certain" presented above. The concord markers of *-tsim* are presented in Table XIV.

Noun class	Concord marker	Sample pronoun
1	n-	n-tsìm
2	bì-	bí-tsìm
3	Ø-	ø-tsìm
5	nì-	ní-tsìm
6	mì-	m <del>í</del> -tsìm
7	Ø-	ø-tsìm

Table XIV: Conco	rd markers of - <u>tsim</u>
------------------	-----------------------------

8	Ø-	ø-tsìm
9	n-	n-tsìm
10	Ø-	ø-tsìm
19	fì-	fì-tsìm

The following sentences illustrate the use of this pronoun for classes 1, 3 and 2 nouns respectively.

(19) a. tsìm kì kùú mfáŋ ŋgờ'ð.

tsìm	Í	kì	kúû	á	m̀-fə̀ŋ	'n-gò'ò
1-all	1-SM	P2	enter	Prep	1-bottom	9-stone
"all of it entered under a stone."						

- b. tsìm kì nòŋó ntá'á.
  tsìm í kì nòŋô á ǹ-tá'â
  3-all 3-SM P2 lie Prep 3-outside
  "All of it was exposed."
- c. àmbê kì tòó bìtsìmó ndâŋwà 'ànì.
  àmbé à kì tóô bì-tsìm á n-dáŋwà 'ànì
  Ambe SM P2 send 2-all Prep 9-school
  "Ambe sent all of them to school<sup>1</sup>."

The quantitative pronoun can also be used modificationally as a determiner. When it occurs in the same construction with a definite article, the quantitive determiner follows the definite article. The quantitative determiner is not used in noun-initial focus position as is the case with the definite article, demonstrative and possessive determiners. Following are some examples of the use of the quantitative determiner.

(20)	a.	Ŋgùù j	á nts	ìm kì n	nờŋá n	tá'á						
		ỳ-gùù	j-á	n-ts	sìm Ì	Ì	kì	nờŋś	á	n-tá'á		
		9-skin	9-tł	ne 9-all	1 9	9-it	P2	lie	Prep	3-outside		
		"The en	ntire s	skin lay	expos	ed."						
				2	1							
	b.	nwì k	ăjĭ tố	óó bíjàr	ó bjá	bǐm:	5'5 [	bǎŋn∫ê	•			
		nwì	à	kájì	tóô	bì-	jàrâ	Bj-a	á b	ì-mś'ô	á	bàŋn∫ê
		God	SM	F3	send	2-th	ieve	s 2-the	e 2-	-some	Prep	1-hell

"God shall send some of the thieves to hell."

# 6. Interrogative pronouns

There are four interrogative pronouns in Bafut used in the formation of content questions, that is, questions requiring the identity of a person, place or object as answer. These pronouns are  $\underline{f}\dot{a}$  'where',  $\underline{w}\dot{a}$  'who'  $\underline{a}\underline{k}\dot{a}$  'what' and  $\underline{-\dot{u}\dot{u}}$ , 'which'. The first is a locative interrogative pronoun while the others are used to question the identity of persons and objects. The stem of the pronoun for 'which' takes concord markers determined by the morphological class of the relevant noun. Following is a list of the concord consonants.

<sup>&</sup>lt;sup>1</sup> In the example in (19c), the preposition  $\dot{a}$  changes to  $\dot{a}$  and is phonetically realized as part of the preceding word. This is a fairly common process in Bafut and it affects  $\dot{a}$  any time it occurs in between two nasal consonants.

Noun	Concord	Pronoun
Class	consonant	
1	w-/y-	wúú/γúú
2	b-	búú
3	w-/y-	wúú/γúú
5	n-	núú
6	m-	múú
7	j-	júú
8	d3-	dzúú
9	j-	júú
10	d3- f-	dzúú
19	f-	fúú

Table XV: Concord consonants of interrogative pronoun -úú

As pronouns, the interrogative stands alone or in apposition to a noun. The pronoun 'which' can co-occur with a noun, in which case it functions as a determiner. In the determiner function, the pronoun generally follows the noun although it can also precede it in situations of emphasis/stress. We illustrate this distribution using nouns from classes 2, 3 and 5.

21a.	oranges	<i>búú</i> which	b.	<i>Ìgárí</i> gun	which	c.	<i>nìsòŋ</i> tooth	which
22a	"Which or <i>búú</i>	anges?" bîlâm[î	h		h gun?" <i>ŋgárî</i>	C	"Whic	h tooth?"
22u.	which "Which or	oranges	0.	which	<i>Ijgal i</i> gun h gun?"	0.	which	2

The use of the other interrogatives ('what', 'who' and 'where') is illustrated in the sentences in (23).

- (23) a. ò jò 'ó mâŋgjè wáá nò kò ?
  ò jó 'ô m-àŋgjè w-á-â nì àkò you marry 1-woman 1-the-DEF with what "What did you pay as bride price for the woman."
  - b. tsó'ó wá kì lò'òsí mbòó mí láá fá?
    tsó'ô w-á à kì lò'òsô m-bòò m-í láá fá
    1-partridge 1-the 1-SM P2 hide 6-eggs 6-its DEF where
    "Where did the partridge hide its eggs?"
  - c. mbô wò fâ kwí 'í?
    mbô wò à fá à-kwí 'ì cond. who SM give 7-answer "Who can give an answer?"

## 7. The relative pronoun

The relative pronoun in Bafut is marked by the stem  $-\hat{1}\hat{1}$  which, as usual with pronouns in Bafut, takes concord consonants determined by the morphological class of the noun it refers to. Following is a table of the concord consonants.

Noun	Concord	Full
Class	consonant	pronoun
1	j-	jìî
2	b-	bìî
2 3 5	j-	jìî
5	n-	nìî
6	m-	mìî
7	j-	jìî
8	d3-	dzìî
9	j-	jìî
10	d3-	dzìî
19	f-	fìî

Table XVI: Concord consonants of the relative pronoun

The relative pronoun is used in relative clauses to express the meaning 'the one(s) which/that'. In every instance of its use, it is optionally preceded by a demonstrative determiner and followed by the complementiser  $\underline{m} \hat{\sigma}$  (for more on the relative clause, cf chapter 5). Following are some examples of the use of the relative pronoun.

(24) a. wá jìí mó sì kì jùú láâ.

w-á j-ìî mó sì kì yúú láá 1-Dem. 1-Pron Comp we P2 buy DEF "The one which/that we (you and I) bought."

 b. nìbà 'à kì jùá njá nìí mó sì kì jó láâ. nìbà'à kì iúû láá ni-á n-ìí à mź sì kì jĴ láá Niba SM P2 buy DEF 6-Dem. 6-Pron. Comp we P2 see DEF "Niba bought the one that we (you and I) saw."

# 8. Reflexive pronouns

Bafut employs four main strategies for reflexivity in clauses. In the first strategy, the reflexive marker consists of a bare noun stem. In the second, an ordinary object pronoun is used reflexively. The third strategy involves use of a lexical item plus a possessive pronoun while in the fourth strategy, the reflexive structure is an oblique pronoun plus a lexical item. These strategies hardly provide productive patterns as they are confined to uses in very restricted contexts. We examine each strategy in turn.

#### 8.1 Bare noun stem

The bare noun stem  $n\hat{v}$  "body" can be used reflexively with a very small number of verbs that deal with (grooming) taking care of the body (bathing, applying lotion, dressing, etc.) In their normal usage, that is, the non-reflexive usage, these verbs take as complement  $n\hat{v}$  plus a possessive pronoun. However, in contexts where the speaker intends to establish coreference between the subject and the object, the possessive pronoun can be omitted and in this case, the bare noun  $n\hat{u}$  assumes a reflexive interpretation. Consider the following examples:

(25) a.	bĭ ſ	ì'í nû	jì.			
	bì	Н	à	∫ì'í	nû	j-ì
	Bih	Prog	SM	wash	9-body	9-her

"Bih is washing her body/taking a bath".

- b. bǐ fì 'í nô.
  bì H á ∫ì 'í n-ô
  Bih Prog SM wash 9-body
  "Bih is washing/bathing herself".
- (26) bǐ fì 'í nô sùù.
  bì H á ∫ì 'í n-ô sùù
  Bih Prog SM wash 9-body Suh
  "Bih is bathing Suh".

The first example shows the verbfi'i"wash" in its normal usage where it is followed by the noun  $n\hat{o}$  "body" and a possessive pronoun. This example can be translated in three ways: "Bih is washing her body", "Bih is bathing herself" or simply "Bih is bathing". In the (b) counterpart, there is no doubt that subject-object coreference is involved and so the possessive pronoun is omitted and the bare noun stem then assumes a reflexive function. In the third example in (26), coreference is not intended and so a reflexive counterpart is impossible.

## 8.2 Ordinary object pronoun

In this strategy, personal pronouns are used for first and third persons to express reflexivity. The second person pronoun is hardly used reflexively in this strategy. The pronouns used here are ordinary object pronouns which have assumed an additional reflexive interpretation in order to denote reference identity between the subject and object of a clause. The verb that regularly appears in this paradigm is the verb  $w \notin \check{e}$  "wear (a dress)". However, two other verbs -  $fi\,i'i$  "wash" and jjji' "apply lotion to body" referring to care of the body are equally acceptable in this context. No other verb, to the best of my knowledge, can occur in this context. Here are some examples:

- (27) a. mà kì wè 'é yá sîgìnì
  mà kì wé 'é yà sîgìnì
  I P2 wear me nice
  "I dressed myself nicely."
  - b. bǐ kì jò 'ó jí sigìnì ní bìrì. iś'ś bì kì iì à sígìnì ní bìrì SM P2 rub with 1-camwood Bih her nice "Bih rubbed herself nicely with camwood." "Bih rubbed her/him (some other person) nicely with camwood."
    - c. mámfð lé nʃì'ì jí sigini ni ndðri. mámfð à lέ N-ſì'î jì sîgìnì ní n-dòrì P3 N-wash her nice with 9-juice from climber plant Oueenmother SM "The queen mother washed herself well with juice from a special climber plant." "The queen mother washed her/him well with juice from a special climber plant."

While the example in (a) has a clear reflexive reading, the others in (b) and (c) do not. The (b) and (c) examples are ambiguous between a reflexive reading in which the pronoun ji is coreferential with the subject of the clause and a disjoint reference reading in which the

pronoun refers to a participant different from the subject. It is only the speech act (situation) that can help clear this ambiguity.

8.3. "Body" noun plus possessive pronoun

What we have labeled here as the "body" noun plus pronoun is a reflexivisation strategy in which the reflexive marker is a complex unit comprising a lexical item ibii  $n\hat{u}$  "trunk (of body) plus a possessive pronoun. The noun  $ibiin\hat{u}$  itself is a compound derived from the associative construction ibii "trunk" and  $n\hat{u}$  "body". The associative marker (AM) in this construction is a floating high tone which docks leftwards onto the final TBU of ibii. In this reflexivisation strategy, a clause which literally would mean X does something to X's body receives a reflexive interpretation in specific contexts.

(28) a. mà kì já bìínú yá mûm ŋkì 'ì.
mà kì já ì-bìínû y-à mûm ŋ-kì 'ì
I P2 see 7-body 7-my in 9-mirror "I saw myself in the mirror."

- b. kwímáŋkò'ò tígí ŋkwétí bìínú jí ní ŋkábí jâ. kwímáŋkò'ò á tígí ŋ-kwétô ì-bìínû j-ì ní ŋ-kábì j-á 1-Tortoise 1-SM then N-help 7-trunk 7-his with 9-money 9-the body
  "Tortoise then helped himself with the money."
- c. lớn wá lé sí zwítí bìínú jí nô fà'à. w-á à lέ sí ì-bìínû j-ì ní à-fà'à 1-láná zwítâ horse 1-the 1-SM P2 Asp kill 3-trunk body 3-his with 7-work "The horse used to kill itself with work (used to overwork itself)".

It is worth noting that two morphological variants of the word for "trunk of body" are attested in the language. These are  $\hat{m}b\hat{i}\hat{n}\hat{u}$  (class 1) and  $\hat{i}b\hat{i}\hat{n}\hat{u}$  (class 3). While some speakers use these two words interchangeably, the general tendency is to use  $\hat{m}b\hat{i}\hat{n}\hat{u}$  where the literal meaning "trunk of body" is intended and  $\hat{i}b\hat{i}\hat{n}\hat{u}$  when a reflexive interpretation is involved. Thus in the example in (28a) for instance, if  $\hat{m}b\hat{i}\hat{n}\hat{u}$  substitutes  $\hat{i}b\hat{i}\hat{n}\hat{u}$ , the meaning we get is one in which the subject saw the trunk of his body (and not the entire body/self) in the mirror. The word for "body"  $n\hat{u}$  can be used in this sentence without  $\hat{i}b\hat{i}\hat{i}$  "trunk" to refer to a situation where the subject saw his/her body in the mirror. This is however not a reflexive interpretation and the use of  $n\hat{u}$  alone in the other examples in (28b) and (28c) is ungrammatical. Finally, we note that the  $\hat{i}b\hat{i}\hat{n}\hat{u}$  plus pronoun strategy is the most productive in the language as it is used with a variety of verbs including verbs denoting physical action, cognition, and emotion.

8.4 The pronoun plus "owner" noun strategy

This strategy makes use of a pronoun plus a lexical item  $mb\delta \eta$  "owner". Elsewhere, the lexical item occurs regularly in associative constructions such as  $mb\delta \eta$  nduga "family head" which literally means "owner of compound". The pronominal form which corresponds to the regular oblique personal pronouns discussed in section 1.4.2 can occur in all three persons (singular and plural). First we list the reflexive forms for all three persons and then present sentences illustrating the use of this reflexivisation strategy.

(29) Reflexive forms

màmbôŋ	"myself"
yòmbôŋ	"mourself (sg)"
júmbôŋ	"him/her/itself"
bì'ímbôŋ	"ourselves"
búmbôŋ	"yourselves"
bómbôŋ	"themselves"

(30)	a.	mà kì yà 'ásá yá màmbôŋ.				
		mà	kì	γá'ás <del>ó</del>	γà	màmbôŋ
		Ι	P2	praise	me	myself
		"I pr	aised			

- b. ò kì làánsá vó vòmbâŋ.
  ò kì láánsâ vò vòmbâŋ you(sg) P2 hurt you(sg) yourself "you hurt yourself."
- c. à kì ʒwìtá jí júmbôŋ.
  à kì ʒwítô jì júmbôŋ he/she P2 kill him/her him/herself "He/she destroyed him/herself."

Notice that the verb is followed by the regular object pronoun which is absent in the English translation. Thus, the example in (a) literally means "I praised me myself". This leaves one with the impression that the reflexive form is a sort of intensifier which also serves an appositive function. This claim is supported by two facts. First, there is an audible phonetic break between the object pronoun and the reflexive complex. Secondly, if the object pronoun is omitted, the sentence loses its reflexive interpretation. In such cases, the object of the verb is implied and the reflexive complex serves to emphasize that the action of the verb was carried out specifically by the subject and no one else. Thus, if the object is omitted in the example in (30a), it is implied that someone was praised and this praising was done by the subject (i.e.  $m \partial$  "I") and no one else.

The P-*mbôŋ* reflexive exhibits many other distributional properties which mark it out as distinct from other reflexives in Bafut. For instance, it can be positioned immediately after its antecedent in contexts where the situation described comes as a surprise to the speaker as in the following example uttered in a context where Ambe has been advising people not to burn the bushes.

(31)	àmbé júmbóŋ kɨ tờó ntá'â.							
	àmbé	júmbôŋ	à	kì	tờó	'n-tá'á		
	Ambe	himself	SM	P2	burn	hill		
	Ambe himself burnt a hill."							

The antecedent and the reflexive constitute a phonetic group and an audible phonetic break is noticed only after the reflexive.

Reflexives in Bafut generally do not occur in a position where they are not controlled by an antecedent which is certainly not unusual crosslinguistically. The P- $mb\partial g$  reflexive however seems to have the liberty to occur in sentence initial position where emphasis is intended. (32) màmbón mà ká yèć dígó fá'á jú. mà ká yèé á à-dìgì à-fà'à j-ù màmbôŋ myself F0 7-place 7-work 7-his Ι go to "I myself will go to his office."

This sentence is uttered in a situation where some form of threat is involved; the speaker will go to the office probably to confront the person in the office for some wrongdoing.

One interesting property of reflexivisation in Bafut is that the antecedent can occur in object position. As we have seen already, the most common position of the antecedent is the subject position. When an associative (genitive) construction occurs in subject position, the reflexive marker can be construed only with the head noun. We illustrate this with the  $biin\hat{u}$ -P reflexive and the P- $mb\partial \eta$  reflexive.

- (33) a. bàngjè bí mfð wá lìntó bìínú wáá sigíni. b-í m-fo w-á b-í lìntớ i-biínû w-áá sigíni bàngiè 2-women 2-AM 1-chief 1-the 2-SM look 3-body 3-their nice "The chief's wives take good care of themselves." á b. \* bàŋgjè bí mfð wá lìntá *ìbìínû* jí îígínì women AM chief the SM look body his nice
- (34) a. mú bìbú 'ú wâ kì làánsá jí júmbôŋ. bì-bú'ú mû L w-á à kì láánsô jí júmbôŋ 1-child 1-AM 2-baboons 1-the 1-SM P2 hurt him himself "The young one of the baboons hurt itself."
  - b. \* mú H bìbú'ú wá bí kì làánsá wáá bómbôŋ child AM baboon the SM P2 hurt him himself

In very special constructions, a noun in object position can serve as an antecedent to a reflexive pronoun that appears in oblique position.

(35)mfð ki va asó mbé mbí í ngáá ji júmbôn. m-fo w-á à kì yá'ásź àmbé mbí'í ngàâ j-ì jú-mbôŋ 1-chief 1-the 1-SM P2 praise Ambe 9-sake 9-his himself because "The chief praised Ambe for his (Ambe's) sake (lit. because of himself)."

Constructions of this type are rare and constitute the only instances where a reflexive marker is construed with a noun in object position. Otherwise, antecedents of reflexive pronouns in Bafut, except in special cases of emphasis, are generally restricted to occurring in subject position.

# 9. Emphatic pronouns

Emphatic pronouns in Bafut are generally used to mark either insistence or surprise. In the case of surprise, the emphatic pronoun is used in a context where the speaker does not expect a certain action from the listener or a third party. The emphatic pronoun generally comprises a consonant followed by a long vowel. The only exception is the first person plural form in which the long vowel is separated by a glottal stop. In larger constructions, the emphatic pronoun occurs immediately following the verb. Following is a list of Bafut emphatic pronouns and illustrations of their use in larger constructions.

nàâ	"I/me"
nòô	"you"
níî	"he/him"
	"she/her"
jí'î	"we/us"
γúû	"you"
wáâ	"they/them"
	nòô níî jí'î γúû

(37) a. *mý yè*è nàá ndánwì

mà	yèê	nàâ	á	h-dánwì		
Ι	go	me	to	9-church		
"As for me, I am going to church"						

- b. nìbá'á yèè níí ndánwì
   nìbà'à à yèê nàâ á n-dánwì
   I SM go me to 9-church
   "As for Niba, he is going to church"
- c. bù ló ŋyèè yúú ndánwì
  bù lǒ yèê yúû á n-dánwì
  I F0 go you to 9-church
  "As for you, you should go to church"

The use of emphatic pronouns is very common in Bafut as well as in many other Grassfields Bantu languages and their influence on second language learning is very visible. Sentences like *I am going me to church* are very common in the speech of Bafut learners of English.

## Conclusion

In the discussion of pronouns in this chapter, we have laid emphasis principally on their function and distribution. The internal constituency of the personal pronoun forms was discussed in some detail. However, apart from saying that the compound pronoun is formed by combining this and that morpheme, we did not get into the exact mechanism of this combination. This will make and interesting study for Bafut and related Grassfields Bantu languages. We also mentioned agreement between the noun and a pronoun. With the exception of the human pronouns, all other pronouns exhibit this agreement phenomenon which is rather rich in the language. In chapter 5, we return to this in greater detail illustrating the various agreement patterns that hold between nouns and related elements including pronominals.

## Chapter 5 The noun phrase

## Introduction

The present chapter focuses on the modifiers of the noun such as adjectives, determiners, pronouns, genitives, etc. I describe the form and meaning of each modifier as well as its distribution relative to the noun and to other elements within the noun phrase. The expression "noun phrase", as used in this chapter, has no theoretical import. It is used simply to refer to a group of words made up of a noun and some other word which specifies, qualifies or describes the noun. For ease of exposition, we categorize the noun phrase into simple and complex noun phrases; the simple noun phrase being a noun or pronominal element only or a noun modified by a single modifier and the complex noun phrase being a noun modified by a complex unit such as a genitive phrase or a relative clause.

1. The simple noun phrase

There are basically two categories of the simple noun phrase. The first category contains single nouns or pronouns that stand alone and function as subject or object while the second category contains a noun modified by simple modifiers such as determiners, adjectives and genitives. Having discussed the form and meaning of individual nouns and pronouns in chapters 2, 3, and 4, the first category of the simple noun phrase will, therefore, no longer retain our attention in this chapter. Consequently, we delve straight into the second category which consists of a noun and a modifier channeling the discussion to focus more on the form, meaning and distribution of the modifier and less on the noun since this has already been covered in chapter 2.

#### 1.1. The noun and determiners

Determiners constitute a very restricted class of words in Bafut. They are generally positioned immediately after the noun they specify and obligatorily take agreement markers determined by the class of the noun they specify. The class of determiners includes the definite/indefinite articles, demonstratives, possessives, and interrogatives. In the preceding chapter, we described demonstratives, possessives and interrogatives mainly as pronouns but also as modificational elements which co-occur with and help to specify the noun. In this section therefore, we will describe only the definite/indefinite articles. The reader is referred to the relevant sections of the preceding chapter for a discussion on the use of the demonstrative, possessive and interrogative as determiners.

## A. The indefinite article

Bafut has no indefinite article. Any noun standing and functioning alone as subject or object in a sentence is interpreted as indefinite. Nouns in both the singular and plural forms can be used in this way and in this usage, the noun often has a generic interpretation.

1	(a)	àkikúŋə ni siŋ bilii			b.	bìlìí fê'ê kikúŋ nîtúgə						
		à-kǐkúŋ	à	ní	síŋ	bì-lìì		bì-lìì	b-í	fè'ê	à-kìkûŋ	nì-túgá
		7-owl	SM	is	bird	2-witches		2-witches	2-SM	come out	7-owl	5-night
		"An owl is a witches's totem."				"Witches transform into owls during the night."				g the night."		

# B. The definite article

The definite article in Bafut consists of the vowel  $\dot{a}$  and a concord consonant marking agreement between the definite article and the noun it specifies. The table below lists the different concord consonants that the definite article takes along side the full form of the definite article.

Noun class	Concord	Definite article
	consonant	
1	W-	w-á
2	bj-	bj-á
3	W-	w-á
5	nj-	nj-á
6	mj-	mj-á
7	j-	j-á
8	dʒj-	dʒj-á
9	j-	j-á
10	dʒj-	dʒj-á fj-á
19	fj-	fj-á

Table I: Concord consonants of the definite article

In the noun phrase, the unmarked position of the definite article is after the noun it specifies. However, in contexts of contrastive focus reference, the article precedes the noun. In this case, a low-tone vowel morpheme is attached to the stem vowel (of the definite article) and intonation rises. The examples in (2) with the noun preceding the definite article illustrate the most neutral, unmarked and common way of expressing definiteness in Bafut. The examples in (3) on the other hand, with the noun following the definite article, can only be interpreted with contrastive focus reference to a salient noun (distinct from all others) already mentioned in the domain of discourse.

(2) a.	<i>lú'ú wâ</i> lú'ú w-á 1-spoon 1-the	<ul> <li>b<i>ilú'ú bjâ</i></li> <li>b<i>i-lú'ú bj-á</i></li> <li>2-spoons 2-the</li> </ul>	c. <i>àkáŋ jâ</i> à-kâŋ j-á 7-dish 7-the	d. <i>fìŋgwáŋ fjâ</i> fì-ŋgwâŋ fj-á 19-salt 19-the
(3) a.	"The spoon."	"The spoons."	"The dish."	"The salt."
	<i>wáà lú 'û</i>	b. <i>bjáà bìlú 'û</i>	c. <i>jáà kâŋ</i>	d. <i>fjáà fìŋgwâŋ</i>
	w-á-à lú'ú	bj-á-à bì-lú'ú	j-á-à à-kâŋ	fj-á-à fì-ŋgwâŋ
	1-the-Foc 1-spoon	2-the-Foc 2-spoons	7-the-Foc 7-dish	19-the-Foc 19-salt
	"The spoon."	"The spoons."	"The dish."	"The salt."

In the focus examples in (3), the definite article combines with a low-toned vowel morpheme to produce the focus meaning. This focus morpheme, as we will see in chapter 11, bears various tones depending on the phonetic environment and on the kind of focus involved. In the particular instance illustrated in (3), the focus morpheme bears a low tone even though intonation generally rises in these instances of contrastive focus reference.

The definite article can co-occur with one other determiner within the same noun phrase. In this case, the definite article always comes in final position. Thus, we can have structures such as (i) Noun-Demonstrative-Definite article, (ii) Noun-Possessive-Definite article, (iii) Noun-Interrogative-Definite article. In contexts involving contrastive focus reference, the demonstrative, possessive or interrogative can precede the noun but the definite article always comes last in the noun phrase. Following are some examples.

(4) a.	nì-tú 'ú nìí <i>njá</i>	b. <i>níî nìtú 'ú njâ</i>
	n n-ìî nj-á	n-íî nì-tú'ú nj-á
	ì-tú'û	
	5-potato 5-that 5-the "That potato yonder (the one already mentioned)."	5-that-Foc 5-potato 5-the "That particular potato yonder (the one already mentioned)."
(5) a.	bìsíŋ bá bjâ	b. <i>báà bìsíŋ bjâ</i>
	b-ă bj-á	b-áà bì-síŋ bj-á
	ì-síŋ	
	2-birds 2-my 2-the "Those birds of mine (the ones already mentioned)."	2-my-Foc 2-birds 2-the "Those birds of mine (not yours/his, etc.) (the ones already mentioned)."
(6) a.	finsáŋ fúú <i>fjâ</i>	b. <i>fúú finsáŋ fjâ</i>
	fi f-úú fj-á	f-úú fi-nsâŋ fj-á
	-nsâŋ	
	19-broom 19-which 19-the "Which of the brooms?"	19-which 19-broom 19-the "Which of the brooms?"

In the examples in (6), the position of the interrogative determiner has no particular effect on the interpretation of the utterance. If anything, the occurrence of the interrogative in initial position may just signal emphasis on the part of the speaker.

1.2. The noun and adjectives

Adjectives in Bafut pattern into three broad categories namely, *pure adjectives, derived adjectives* and *adjectival nouns*. Pure adjectives are very few and are, for the most part, limited to colour and quality. Derived adjectives constitute a reduced-relative type construction formed from regular stative verbs and used to express adjectival meanings such as quality and other physical properties. Adjectival nouns, on their part, are ordinary nouns which are made to function like attributive adjectives in an N1-N2 type construction.

# A. Pure adjectives

Pure adjectives are marked by a prefix governed by the class of the noun it qualifies. The tone of the adjective prefix is determined, to a large extent, by noun class and tone of the last syllable of the preceding noun. Generally, the adjective prefix is L if preceded by a H tone root and H if preceded by a L tone root. However, the adjective prefix is H if the noun is from class 1a, 2, 8 or 10. For more on such tone changes, see Neba (2007) and Mfonyam (1989). The different adjective prefixes are listed and illustrated below.

able 0.11. Adjective prefixes					
Noun	Adjective	Sample adjective ('nice')			
class	prefix				
1	jîn-	jîn-sígìnì			
2	bî-	bî-sígìnì			
3	jî-	jî-sígìnì			
5	nî-	nî-sígìnì			
6	mî-	mî-sígìnì			
7	jî-	yî-sígìnì			
8	dʒî-	dʒî-sígìnì			
9	jîn-	jîn-sígìnì			
10	dzî-	dʒî-sígìnì			
19	fî-	fî-sígìnì			

Table 6.II: Adjective prefixes

The adjective prefix (concord morpheme) for classes 1 and 9 ends in a homorganic nasal which assimilates to the place of articulation features of the initial consonant of the adjective stem. The number of pure adjectives is extremely small. Only four of these are attested: -sigini 'good/nice', -bagiti 'red/ripe' -bi'i 'raw' and -fi 'new'. In the noun phrase, the pure adjective follows the noun it qualifies and precedes the determiner if there is one.

(7)	a.	kàrì jîn <b>s</b> ígìnì		b.	ndá jimfíí jâ			
			jîn-sígìnì		ǹ-dâ	jìm-fíî	j-á	
		àrì						
		0	1-nice e finger ring."		9-house "The new	9-new house."	9-the	
	c.	nɨbòò nîbɨ ɨ		d.	findzóó fibágítí fjá			
			ı ní-bí'ì		fi-ndzóô	fi-bágítí	fj-á	
		ì-bòò						
			5-raw v egg."		19-frog "The red		19-the	

B. Derived adjectives

A large number of the adjectives in Bafut are derived from verbs by prefixing a regular adjective prefix to the verb stem. Apart from the fact that these adjectives attribute a quality/physical property to the denotation of the noun they modify, and also follow the noun and agree with it in number and class as pure adjectives do, they behave otherwise as pure verbs in the syntax. For instance, they can be reduplicated, just like verbs, to emphasize the degree of a quality. The second element in the reduplicated form always takes a nominalized form of the corresponding verb. The example in (8a) shows the ordinary occurrence of a derived adjective in a noun phrase. In (8b), we illustrate a reduplicated derived adjective and in (8c) we illustrate a reduplicated verb form.

(8) a. nìbà 'à nîlìì
b. nìbà 'à nì
c. nì-bà 'à nì-lìì
c. nì-bà 'à nì-lìì
c. nì-bà 'à nì-lìì
c. nì-bà 'à nì-bà nì-bà 'à nì-bà 'à nì-bà 'à nì-bà 'à nì-bà 'à nì-bà nì-b

b. nìbò 'ò nîlììnlíí
nì-bò 'ò nì-lìì-n-líí
5-pumpkin 5-sweet-N-sweet
"A very sweet pumpkin."

c. *mbú jâ kì jà' ónjà' à* 

j-á <sup>ì</sup> kì jó'ó-n-jò'ò

-bû

9-dog 9-the SM P2 Cry-N-cry "The dog cried/wept a lot."

Reduplication of the type in (8b) is however limited to adjectives that are derived from unaccusative verbs<sup>1</sup>. Emphasis with an adjective derived from a transitive verb is done with the use of a consecutivisation structure in a passive-like relative clause as in (9).

(9) mìkúú mù mó bí láánláâ

m m-ù mó bí láá-n-láâ

ì-kúù

6-beans 6-these that they Cook-N-cook "These over-cooked beans."

The nasal element in the verbal complex in (9) is a consecutivisation morpheme which serves to embed a series of consecutive events. See chapter 11 for more on consecutivisation.

The derived adjective can also be used predicatively. In this usage, it can occur with tense-aspect markers (10b), can be negated (10c), can take a verbal extension (10d), and can be reduplicated (10e).

(10)	a.	mɨlù'ù mû mɨ lìì	b.	mìlù'ù mû mí kì <b>s</b> í lìì
		mì m-ú m-í lìî		mì m-ú m-í kì sí lìî
		-lù'ù		-lù'ù
		6-palmwine 6-this 6-SM sweet "This palm wine is sweet."		6-palmwine 6-this 6-SM P2 Asp sweet "(Yesterday) this palm wine was sweet."
c.	(kàá) mìlù'ù mû mí sí lìì			d. <i>mìlù 'ù mû mí lììn-t</i> ờ
		mì-lù'ù m-ú m-í sí	lìî	mì-lù'ù m-ú m-í lìîn-tè
ķ	xàá)			

<sup>&</sup>lt;sup>1</sup> I call them unaccusative verbs because like the Italian verbs of the *essere* class and English verbs of motion and change of state, the Bafut verbs in question lack an external argument and do not assign accusative Case. The Bafut verbs in question therefore seem to be in the right semantic class to be unaccusatives.

Neg "This	6-Palm wine		C	sweet	6-Palm wine "This palm			sweet+Ext. ly sweet."
e.	m¥lù'ù mû	m <del>í</del> lììnlíí						
	mì m-ú	m-í lìî-	n-líî					
-lù'ù	-lù'ù							
1	nwine 6-this s palmwine is			et				
Some derived	l adjectives co	onsist of a p	refix, a s	stem and a	suffix.			
(11) a.	<i>ì</i> gárí jì <b>s</b> à' àt	Ì	b.	ὴkjè dʒ	rífàŋkì	с. <i>па</i>	lùgi jîŋ	yà 'àtì
	ŋ̀-gárî jì-sà	à'à-tì		ý- dzi	-fàŋ-kì	'n-0	dùgì	jìŋ-yà'à-tì
			kjè					

3-gun	3-long-suff	10-baskets 10-big-suff	9-compound 9-large-suff
"A long	gun."	"Big baskets."	"A large compound."

The above examples are actually comparative forms used attributively. Thus (11a) for instance means 'a gun which is slightly longer than ordinary (unspecified) guns'. Notice the difference in the forms of the suffix: the form  $t\hat{t}$  is used with singular nouns to express the meaning of 'slightly' while  $k\hat{t}$  is used with the plural form of the adjective to indicate that the quality attributed affects many objects. These suffixes are ordinary verb extensions which, in the verb paradigm, express various subtle meanings. We return to the subtle differences in the forms of extensions in chapter 6 where we discuss the verb and its different extensions.

C. Adjectival nouns

Adjectival nouns occur generally in pre-nominal position where they attribute a quality to the noun they precede. In the morphosyntax, they exhibit ordinary nominal properties but modify the head noun in the way an ordinary adjective does. There are two subgroups of adjectival nouns.

Group A

Group A adjectival nouns are ordinary nouns which function as adjectives when used to modify a following noun. A noun phrase formed with a group A adjectival noun is similar to what Aarts (1998) calls a "Binominal NP" in English such as [*a brat of a minister*]. In Aarts's analysis, [*a brat of a*] is a modificational adjunct of NP while [*minister*] is the head of the entire construction. Some of the Bafut nouns which make up group A adjectival nouns belong in noun class 1 while others belong in noun class 7. The examples in (12-13) represent an almost exhaustive list of such nouns (all denoting human beings) while (14) illustrates the use of these nouns in their adjectival function.

(12). <u>Noun (</u>	<u>Class 1</u>	(13). <u>Noun C</u>	lass 7
a. ǹ-lwìn	'An old person	.' a. à-tìrì	'A fool.'
b. n <b>-</b> dfi	'An elder.'	b. à-kǐkó'ô	'A dumb person (mute, unable to speak)'
c. ǹ-jə̀rə̂	'A thief.'	c. à-dzòŋ	'A giant.'
(14) a. <b>'n-l</b> wì	n màŋgjè	'An old woman.'	
b. à-tìrэ́	mâŋgjè	'A foolish woman	,

When a modifier, such as an adjective or determiner, is used in constructions like (14), the modifier is generally construed with the initial noun. In the example in (15), the definite article is construed with the initial noun as shown by the agreement morphology it bears<sup>2</sup> (the figures in the glosses indicate noun class).

The fact that the adjectival noun (i.e. the initial noun) triggers agreement on the definite article in this example is not surprising given its status as an ordinary noun. What is surprising is that even though these nouns function as adjectives, they can still bear plural morphology as ordinary nouns do. In examples like the one above, plural morphology must attach to both nouns as shown in (16). Attaching plural morphology to just one, but not the other of the two nouns, is unacceptable.

bìlwìn bí bângjè \*bì lwìn bí mâŋgjè \*'n-lwìn (16) a. b. C. bàŋgjè b b-í b-àŋgjè bí m-àŋgjè b-àngjè bì-lwìn ì-lwìn n-lwin 2-old 2-linker 2-women 2-old 2-linker 1-woman 1-old 2-women "Old women."

 $<sup>^{2}</sup>$  Construing the definite article with the following noun is only very marginally acceptable to some speakers of Bafut. In a closely related language, Nweh, a modifier in such examples can only be construed with the initial noun.

As we notice in this example, the adjectival noun is linked to the noun it qualifies by a linker which has the form/shape of an associative morpheme. We cannot however treat such utterances as constituting an associative noun phrase because the interpretation we get is clearly one in which the initial noun qualifies the following noun. Thus (16) can only be interpreted as 'women who are old' and not 'old people who are women.' Also, as will become obvious from the section on the associative noun phrase (section 3.1), the second noun in constructions like (16) does not stand in any of the associative relations to the head noun.

#### Group B

Group B adjectival nouns are forms that look like nouns in their morphological composition but have the meaning of an adjective when used with an immediately following noun. Some examples of these forms are given below.

(17)	a.	má-	'large.'
		mù'ù	
	b.	má-bò'ò	'plump.'
	c.	mú-kùm	'short.'
	d.	<i>mû-nt∫írì</i>	'small.'
	e.	mú-dìgì	'tiny'

The forms in (17) take a prefix (<u>ma-, mu-</u>) which relates to size like the diminutive <u>fi-</u> of noun class 19. Although we refer to them as prefixes, they do not relate to ordinary noun class prefixes in any way. In other contexts, these "prefixes" or their contracted forms are used as ordinary nouns e.g.  $M\hat{u}$  "child",  $M\hat{a}$  "grandmother".

Some of the roots in these examples are found elsewhere as ordinary noun roots. However, the meanings of the ordinary noun roots are not related to the meanings of the items in (17) thus making it hard to claim that the items in (17) are derived from independent nouns. The roots that occur elsewhere as independent nouns are ikum 'name' (cf 17c) and (b) idigi 'place' (cf 17e).

When used with an immediately following noun, group B adjectival nouns, like their group A counterparts, attribute a quality to the denotation of the following noun. Following are some illustrations of the use of group B adjectival nouns.

(18)	a.	mûdigó ŋkxi	b. <i>múkùm</i>		c. <i>mámù'ù</i>	
			<i>àtì</i>		na	lâ
		mû-dìgì ỳ-kxì Pref-tiny l-water "A very small quantity of water."	Pref-sl	rùm à-tì nort 7-stick nort stick."	Pre	á-mù'ù h-dâ f-large house large house."

In the example in (18a), the final vowel of "tiny" changes to a shwa due to the following nasal consonant. The presence of a high tone on the shwa is probably the reflex of some linking element.

All the categories of adjectives can co-occur with a determiner in the same noun phrase with the determiner always in final position. If there are two determiners co-occurring

with the adjective, it is usual for both to follow the adjective with the definite article in absolute final position. Only very special constructions allow a determiner to precede the adjective. In the translations of the following examples, NL means near the listener.

(19)	9) a. <i>mìkòŋ mísà'àkí má mjâ</i>			b. <i>fiŋkóbí filwìn fíí fjâ</i>					
	mì-kòŋ	mì-sà'àkí m	-á mj-á		fi-ŋk	óbí fi	i-lwìn	f-íî	fj-á
	6-spears	6-long 6-	my 6-the		19-stat	ue 1	9-old	19-that	19-the
	"Those long spears of mine."				"The	old sta	tue there	e (NL).'	,
		· · · · · · · · · · · · · · · · · · ·	1	0	1 /1 /	04 01			
c.	mìkờŋ mâ, m	isa'aki mja	b	. Tirj	KODI 1	ii, filv	vìn fjâ		
	mì-kòŋ m-á,	mì-sà'àkí	mj-á	fi-	ŋkóbí	f-ìî,	fi-lw	vìn fj-á	i
	6-spears 6-my	6-long	6-the	19-	statue	19-that	19-old	l 19-t	he
	"My spears, th	e long ones."		"T	hat (NI	L) statu	e, the o	ld one."	

The examples in (19a & b) illustrate the unmarked order in a noun phrase containing a

noun, an adjective and two determiners. In these examples, the two determiners both follow

the adjective. In the examples in (19c & d) one of the determiners precedes the adjective.

These last examples are appositives in which the second part made up of the adjective and the

definite article help to specify the noun.

## 1.3. The noun and numerals

Numerals in Bafut seem to be nouns that have been given a numeral meaning. As we will see in the ensuing discussion, most of the words that refer to numerals have singular and plural forms marked by prefixes that are identical to some of the noun class prefixes described in chapter 2. Within the noun phrase, the numeral generally follows the noun it describes and agrees with it in number and class. The numeral may however precede the noun but this under very strict conditions depending on whether the numeral is cardinal or ordinal.

## A. Cardinal numerals

The cardinal number system in Bafut is based on the numbers 'one' through 'ten'. The basic units, in their counting forms, are:

(20)	mś'ŝ	<b>'</b> 1 <b>'</b>	ntó'ó	<b>'</b> 6'
	báà	'2'	sàmbà	'7'
	tárô	'3'	fwámá	'8'
	kwàà	'4'	nɨbù 'û	<b>'9'</b>
	ntáà	<b>'</b> 5'	nìwûm	<b>'10'</b>

The word for unit 'nine' has a variant kwáli 'i which is identical in form to the introducing element in story-telling<sup>3</sup>. The word for unit 10 also has a variant - tawûm used mostly in counting. The numbers '11' to '19' are obtained via addition in which process the word *ntsò* 'and' is placed after the number '10'.

(21)	nìwûm ntsò mò'ó	'11'	nìwûm ntsò ntó'ó	<b>'</b> 16'
	nìwûm ntsò báâ	<b>'12'</b>	nìwûm ntsò sàmbáà	<b>'</b> 17'
	nìwûm ntsò tárậ	ʻ13'	nìwûm ntsò nìfwáá	<b>'18'</b>
	nìwûm ntsò nìkwà	'14'	nìwûm ntsò nìbù 'ú	<b>'19'</b>
	nìwûm ntsò ntáà	ʻ15'		

Notice that the words for '4' in '14' and '8' in '18' have a prefix  $n\dot{i}$  which does not appear in the examples in (20). This suggests that the forms of the words for the numbers may be undergoing a reduction process. Probably the words for '1', '2', '3' and '7' listed in (20) above also had a prefix at some earlier stage in the history of the language. In fact, when used as adjectives following a noun, the words for 4 and 8 also have the  $n\dot{i}$ - :  $b\dot{i}l\dot{u}'\dot{u}$   $b\dot{i}$ - $n\dot{i}$ - $fw\dot{a}$  "eight spoons".

The numbers '20' to '99' are obtained via multiplication and addition. Thus, the number '20' is literally 'two tens', '30' is 'three tens' and so forth while '21' through '29' is 'two tens and one', 'two tens and two', etc. In this formation process, the plural form of the word for 'ten' is used thus, the prefix changes from ni- to mi- (the same prefixes for ordinary class 5/6 nouns). This prefix determines the form of the adjective agreement morpheme mi-which is prefixed to the second number.

(22)	młwúm mímbáà	<b>'</b> 20'	młwúm míntó'ó	<b>'60'</b>
	młwúm mímbáà ntsò mờ'ô	<b>'</b> 21 <b>'</b>	młwúm míntó'ó ntsò mò'ó	<b>'61'</b>
	młwúm mímbáà ntsò báà	'22'	młwúm míntó'ó ntsò báà	ʻ62'
	młwúm míntárô	<b>'</b> 30'	młwúm mísàmbáà	<b>'70'</b>
	młwúm míntárá ntsò mờ'ô	'31'	młwúm mísàmbáà ntsò mò'ó	'71'
	młwúm míntáró ntsò báà	'32'	młwúm mísàmbáà ntsò báà	'72'
	mìwúm míníkwà	'40'	mìwúm mínífwáá	<b>'80'</b>
	mìwúm míníkwà ntsò mò 'ô	'41'	mìwúm mínífwáà ntsò mò'ó	'81'
	mìwúm míníkwà ntsò báà	'42'	mìwúm mínífwáà ntsò báà	'82'
	młwúm míntáà	<b>'</b> 50'	mìwúm míníbù 'û	<b>'90'</b>
	mìwúm míntáà ntsò mò'ô	<b>'</b> 51'	mìwúm míníbù 'ú ntsò mò 'ó	<b>'91'</b>
	mìwúm míntáà ntsò báà	<b>'</b> 52'	mìwúm míníbù 'ú ntsò báà	<b>'92'</b>

Notice that in the numbers '20' and '30', the adjective representing 'two', mimbia and 'three', mintars has two prefixes: the adjective prefix mi- and a nasal m-/n-. Recall that in their basic forms cited in (20) above, the words for two and three (báà and társ) do not have a prefix. The nasal consonant is probably the reflex of a noun class prefix thus supporting our guess above that numbers which appear without a prefix probably had one at some point in the history of the language. If this is correct, then all numbers in Bafut are nouns which have been attributed a numeral meaning.

Progressing up the counting schema, there is a new unit for '100',  $\dot{p}kx\dot{i}$  which can be multiplied by digits up to '9' to obtain the numbers '200' through '900'. Further, there is a new unit for '1000',  $\dot{n}tf\dot{u}'\dot{u}$  and another one for '1,000,000',  $\dot{p}k\hat{a}m$ . Each of these can equally be multiplied by the digits '2' through '9' to obtain the relevant 'thousands' and 'millions'. Numbers within the hundred, thousand and million brackets are obtained by addition using

<sup>&</sup>lt;sup>3</sup> Story-telling evenings in Bafut usually begin with riddles. The person asking the riddle introduces his question with kwáli '*i* and the audience responds with *li* '*iŋkwá*.

*ntsò* for digits from '1' to '9' and *ni* which literally means 'with' for 'tens'. Thus '307' for instance is 'three hundreds and seven' while '245' is 'two hundreds with four tens and five'.

(23	) <i>ìjkx</i> i	ʻ100'
	Ŋkxɨ dʒíbáà	ʻ200'
	na n	ʻ208'
	nykxi dzíbáá ni miwúm míníkwa ntsó ntáa	ʻ245'
	í)kxi dzítárô	ʻ300'
	Ŋkxɨ dʒínɨbù'û	<b>'900'</b>
	<i>ìt∫wù 'ù</i>	ʻ1000'
	<i>ìt∫wù 'ù dʒínɨkwà</i>	ʻ4000'
	<i>ìt∫wù'ù dʒínɨkwà ntsò tár</i> â	ʻ4003'
	nt∫wù 'ù dʒínɨkwa nɨ ŋkxɨ dʒíntáa nɨ mɨwúm míntó 'ó ntso tárə̂	ʻ4563'
	<i>ì</i> jkâm	<i>`1,000,000</i> '
	ìjkám dzísàmbáà	ʻ7,000,000'

In counting money, àbàá ŋkábî 'a bag of money' is used for 100,000 (francs).

In the noun phrase, when a numeral is used to qualify a noun, the numeral follows the noun and agrees with it in class and number. The agreement morphemes on the numerals are identical to those of adjectives, reason why numerals in Bafut are treated as adjectives. Following is a list of the agreement morphemes that numerals employ.

	. Numerai p			
Noun	Numeral	Sample	Noun + numeral	Gloss
class	prefix	numeral		
		('one & two')		
1	jîN-	jím-fùrì	fórí jìmfùrì	'one rat'
2	bî-	bí-báà	bìsòrà bíbáà	'two witches'
3	jî-	jì-fùrì	ìkxì jîfùrì	'one cane'
5	nî-	ní-fùr <del>ì</del>	nìsòŋ nîfùrì	'one tooth'
6	mî-	mí-mbáà	mìŋgàŋ mimbáà	'two roots'
7	jî-	jì-fùr <del>ì</del>	àtáá jìfùr <del>ì</del>	'one calabash'
8	dʒî-	dʒí-báà	<i>ìsó dʒíbáà</i>	'two hoes'
9	jîN-	jìm-fùr <del>ì</del>	Ŋgwú jìmfùr <del>ì</del>	'one fowl'
10	dzî-	dʒí-báà	Ŋgwú dzíbáà	'two fowls'
19	fî-	fì-fùrì	fìndzòŋ fîfùrì	'one star'

Table III: Numeral prefixes

The tone pattern on these prefixes undergoes the same kinds of modifications that the adjective prefixes undergo. The tone of the adjective prefix is determined, to a large extent, by noun class and tone of the last syllable of the preceding noun. Generally, the adjective prefix is L if preceded by a H tone root and H if preceded by a L tone root. However, the adjective prefix is H if the noun is from class 1a, 2, 8 or 10. It is however worth mentioning that the tonal modifications are not as simple and clear cut as described here. An exhaustive account of the tone situation in this context requires a more detailed phonological study than the one carried out in this study. See Neba (2007) and Mfonyam (1989) for a much more detailed study of the tone situation in Bafut.

In the noun phrase, the numeral regularly follows the noun it quantifies as can be seen from the fourth column of the table above. If a definite article, or some other determiner is involved, it follows the numeral except in contexts involving contrastive focus.

(24)	a. <i>nìbàŋ nífù</i>	rì njâ	(b)	mìyà'à mímb	aá mjá
	nì-bàŋ n	í-fùrì nj-á		m mí-mbáá	mj-á
			ì-yà'à		
	5-flute 5- "The single		6-jaws "The t	6-two wo jaws."	6-the
(c)	<i>bjáà bìkáá bíbáa</i> bj-áà bì-káá 2-the-Foc 2-crabs "The crabs (ment		m."		
(d)	mìbàŋ míwúm l	mímbáà mjâ	(e)	<i>M</i> łγà'á	ntʃwù'ù dʒíntó'ó
	mì-bàŋ mì-wûn	m mì-m-báà r	nj-á	mì nt∫	wù'ù dʒí-ntó'ó
			-	yà'à	
	6-flutes 6-tens "The twenty-two	6-N-two 6 flutes (mentioned		-jaws 9-th Six thousand j	ousand 9-six aws."

In the examples in (24a) and (24b), the noun and the numeral function like a compound such that the definite article modifies this compound and not just the noun. In the example in (24c), it is the definite article and the noun that function like a compound while the numeral acts as the modifier of this compound.

The examples in (24d) and (24e) illustrate another interesting agreement pattern in which multiples of 10 agree with 10, multiples of 100 agree with 100 and multiples of 1000 agree with 1000. Because this agreement is governed by 10, 100, and 1000, we class these units as nouns such that they fall in the singular class 3 and the plural class 10 forming gender 3/10.

#### B. Ordinal numbers

Ordinal numbers serve to indicate order in a series. They are derived from ordinary nouns via prefixation of the adjective agreement morpheme. The nouns listed in (25) are used to express the notion 'first', 'next' and 'last'. Beyond the first, right up to the last-but-one member in the series, the word for 'next' is used.

(25)	<i>-nt∫àmbìì</i>	'first (lit. one that comes in front)'
	-àjòŋtì	'next (lit. one that follows)'
	-nlwì 'ìndzìm	'last (lit. one that ends (comes) at the back)'

The adjective agreement morpheme that these nouns take is, as expected, determined by the morphological class of the noun it modifies. In the case of the noun for 'next', the prefix vowel of the noun deletes since the phonology of the language does not allow a sequence of two non-identical vowels. Following are illustrations of the use of ordinal numbers.

(26) a. mú jìntfàmbìì wâ b. mbíjìjòŋtìjâ

-û

1-child	1-first		1-the
"The first	child (	(born)."	

9-goat 9-second 9-the "The next goat."

c. *mbíndzəri jînlwi'indzimjâ* m-bíndzəri jin- j-á

## lwì'ìndzìm

9-sheep 9-last 9-the "The last sheep."

Although the word for 'next' is pragmatically conceived of as referring to 'the second', its function extends to all following members in a series. Round about methods involving the use of a cardinal number are used alongside 'next' to specify the 'third', 'fourth', etc. member in a series. We should also mention that the numerals can function as pronouns in the sense that they can substitute for a noun and thus bear the meaning 'the first (one)', 'the next (one)' and 'the last (one)'. In this case, the numeral takes a prefix whose form is determined by the noun it replaces, e.g. *jintfàmbiì* "the first one (class 1 noun)", *Míntfàmbiì* "the first ones (class 6 noun)", *fijòŋtì* "the next/following one (class 19 noun)".

## 1.4. The noun and quantifiers

Bafut makes use of four quantifiers, namely -tsim 'all/every', -m5'5 'some/certain', -ya'ati'many/most' and -ka'ati 'few'. These quantifiers subdivide into two classes based on the agreement morpheme which they take. The first class contains only -tsim 'all/every' while the second class contains the others. While the agreement morpheme of the second class is identical to that employed by adjectives and numerals, the agreement morpheme of the first class is quite unique. Following is a table of the agreement morphemes that the quantifiers employ. The agreement morpheme is separated from the stem by a hyphen.

			1	1 \ 1 \ 1
Noun	-	-mś'ś	-yà'àt <del>ì</del>	-kə`əti
class			'man	'few'
	tsìm	'some/		
			y/most'	
	'all/	certain'		
	every'			
1	п-	jì-mờ'ớ		
	tsìm			
2	bí-tsìm	bí-mś'ś	bí-yà'àt <del>ì</del>	bí-kà'àt <del>ì</del>
3	ø-tsìm	jí-mớ'ô		
5	ní-tsìm	ní-mớ`î		
6	mí-tsìm	mí-mó'ô	Mí-yà'àt <del>ì</del>	mí-kə'ət <del>ì</del>

Table IV: Agreement morphemes of quantifiers

7	ø-tsìm	jí-mś'ô		
8	ø-tsim	dʒí-mś'ŝ	dʒì-yà'àtì	dʒì-kə'ətɨ
9	n-tsìm	jì-mờ'ô		
10	ø-tsim	dʒí-mś'ŝ	dʒì-yà'àtì	dʒì-kə'ətɨ
19	fì-tsìm	fí-mɔ́'ɔ̂		

When a quantifier alone is used with a noun, the noun phrase has a generic reference. Thus  $m\acute{u} ntsim$  and  $ming\acute{ari} ming\acute{ari} ming\acute{ari}$  mean 'every child' and 'many guns' respectively. When used with a definite article, the position of the definite article varies and this variation in distribution corresponds to a difference in meaning. Consider the examples below.

(27) a. nàà dzá dzì yà 'àtì dzí tsó 'ó kwímâŋkô 'ò
nàà dz-á dzì-yà 'àtì dz-í tsó 'ò kwímâŋkô 'ò
10-animals 10-the 10-many 10-SM vote 1-tortoise
"Many of the animals voted for tortoise."

b. nàà dzìyà 'àtì dzá dzí tsó'ó kwímâŋkò'ò

nàà	dzì-yà'àtì	dz-á	dz-í	tsó'ð	kwímâŋkờ'ờ
10-animals	10-many	10-the	10-SM	vote	1-tortoise
"The (group of) many animals voted for tortoise."					

In the first example where the definite article follows the noun and precedes the quantifier, we are referring to the greater number of animals in a group and in the second example where the definite article follows the quantifier, we are dealing with many groups (potentially infinite number) one of which contains the largest number of animals. The animals in (27a) are therefore perceived as single entities whereas in (27b), they are perceived as a group.

Among the modifiers of the noun we have examined this far, the quantifier is the only one that exhibits this characteristic of occurring in phrase-final position when the definite article is present. We will see more of this distribution of the quantifier in phrase-final position when we examine the relative clause later in section 2.2.

2. The complex noun phrase

The complex noun phrase is one in which the modifier of the head noun is complex in the sense that it is larger than one-word units of the type discussed in the preceding sections. The modifiers that fall in this category are genitive phrases and the relative clause.

2.1. The genitives

The word 'genitive' is used as a cover term in this section to refer to the second noun in an N of N type construction or what is commonly known in Bantu grammar as the associative construction. When a genitive noun is used to modify a main noun in Bafut, the genitive is preceded by an associative morpheme which translates roughly into English as 'of'. The associative morpheme (henceforth AM) is either a tone alone or a segmental morpheme of the shape (C)V and a tone. The shape/form of the AM is determined by the morphological class of the head noun (that is, the main noun that is modified). Following is a list the different associative morphemes (i.e. the AM) used to link the head noun to the genitive noun.

Table V: Associative morphemes in Bafut.

Noun	Associative
------	-------------

Class	morpheme
1	L
2	bí
3	Ì
3 5	ní
6	mí
7	á
8	Ì
9	L
10	ń
19	fí

The AM for classes 1 and 9 is a low floating tone. This tone in class 1 is gradually phasing out as its influence on neighboring tones is not as strongly felt as that of a normal surface L tone or that exercised by the H tone marker of the other noun classes. Classes 3, 7, 8 and 10 are marked by a vowel/nasal plus H tone. On the surface, the vowel/nasal segment is deleted leaving the tone which then grounds either to the left or right. Although it is hard to set any fixed rules regarding the direction to which these floating tones ground, the following general tendencies are observed: The floating low tone of class 1 grounds to the left (if it is not deleted), the low floating tone of class 9 grounds to either left or right while the floating high tone of the other classes grounds generally to the left. For a more detailed discussion of these tone grounding patterns, see Mfonyam (1989).

Genitive nouns in Bafut stand in different relations to the head noun. Some modify the head noun as possessors, some are frozen with the head noun into some sort of compound, others, which are derived from verbs, are arguments of the head noun and yet others are related to the head noun in ways that are difficult to describe. These different relations are discussed in the sections that follow.

#### A. Genitives of possession

One type of relation that holds between two members of a genitive construction is a possessive type of relation, where *possessive* must be understood in a very broad sense. This is the kind of relation expected to hold between the two members of the following:

(28)	a.	lú'ú mfð	b.	n	mìlù'ù mí mâŋg		mâŋgjè	c.		bìlú'ú l	dí mfð
		m-fð		n	nì	m-í	m-àŋgjè			b b-í	m-fð
		ú'ú	-	·lù'ù					ì-lú'ú		
		1-spoon 1-chief "A chief's spoon."		6-palmwin 'A woma			1-woman wine."		-	ns 2-AM ief's spoc	

In these examples, the genitive noun can be interpreted in one of two ways: (a) as a pure possessor, i.e. the entity to which the first noun (N1) belongs. (b) as a qualificative, i.e. indicating a quality or other distinguishing mark by which a person or thing is characterized (genitive of description or quality). Thus, for instance, (28b) means 'palm wine that belongs to a woman' or 'a type of palm wine that women generally like (palm wine that is not very alcoholic).' What is however common between the two interpretations is that the genitive phrase answers the question 'which' and its meaning determines the reference of the entire associative construction.

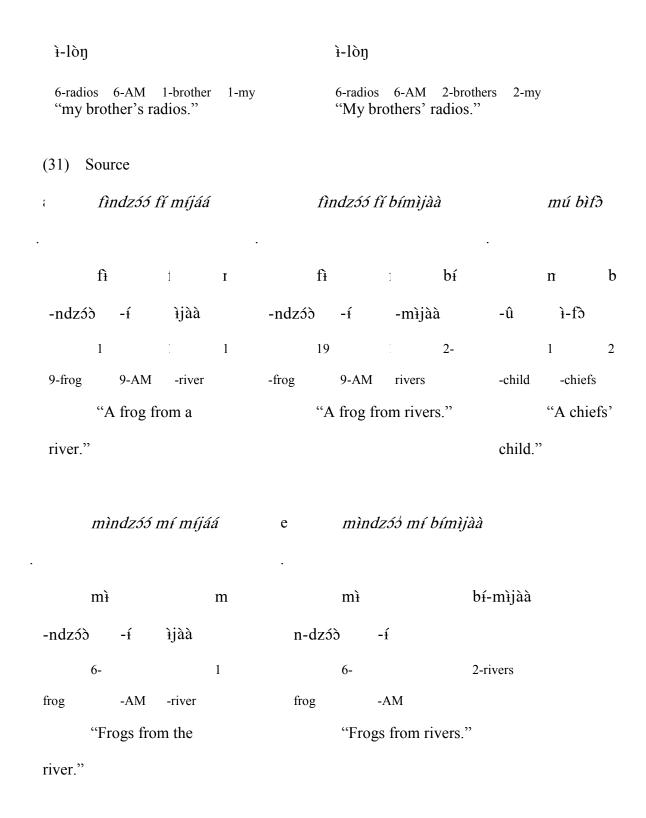
Included in this group of genitives of possession is what we term 'genitives of source/origin' (following the Oxford English Dictionary) and 'classifying genitives'. The genitive of source/origin indicates the person, thing or place from which N1 comes, is acquired or sought. It also expresses racial, local or native origin, descent, etc. or the notion of belonging to a place as deriving a title from it as its ruler. The classifying genitive on the other hand is adjectival in nature as it expresses a kind of quality. The examples in (29a-c) illustrate genitives of source/origin while (29d) illustrates a classifying genitive.

(29)	a.	<i>mfð bìffi</i> b.	ŋù máŋkùù	fibwe fí sóriwatá
		bì-f <del>îi</del>	ŋù máŋkùù	f f-í sòrìwàtá
		-fð		ì-bwè
		1-chief 2-Bafut "Chief of Bafut."	1-person Mankon "A Mankon person ."	19-fish 19-AM 1-ocean/sea "Fish from the ocean."
d.		ndôŋ bilii		
		bì-lìì		
	-dôŋ			

9-cup 2-witches "A drinking horn typical of witches."

One common characteristic of genitives of source/origin and the genitives of possession in (28) is that the relation between the genitive noun and the head noun is not intrinsic in the sense that the choice of one noun does not depend on that of the other. The head noun and the genitive noun in both cases are like two distinct terms in a relation; two separate entities that are loosely related to each other. To demonstrate this distinctiveness, the possessor/source genitive noun can be pluralized independently of the head noun, can be post or pre-modified, and can be pronominalized. We illustrate this with pluralization in (30-31). The (a) examples show the head noun and the genitive noun in the singular form. In (b) and (c) one of the two is pluralized and in (d) both are pluralized.

(30) Pos (a)	sessives Nilòŋ Ní ndîm yà	(b)	nìlòŋ ni	nìlòŋ ní bílím bâ			
	n n-í n-dîm y-à		n n- <del>í</del>	bì-lîm	b-à		
ì-l	lòŋ	ì-lòŋ					
-	radio 5-AM 1-brother 1-my Ay brother's radio."	5-radi "My	o 5-AM brothers' 1	2-brothers cadio."	2-my		
c.	mìlòŋ Mí ndîm yà	d.	mìlà	òŋ mɨ bɨlɨm	n bâ		
	r m-í n-dîm y-à		n m-	·í bì-lîm	n b-à		



In some instances, pragmatic facts render pluralizing the genitive noun rather odd. The examples in (31b) sound rather odd, this because our world view cannot conceive the idea of a single frog coming from many rivers. This however, does not imply that pluralizing the genitive noun is generally bad. Where our world view permits, this is quite acceptable as in (31c). In (31c), world view accepts a child as issuing from a union between two chiefs (one male, one female) and as such pluralizing the genitive noun is perfectly okay.

These examples in (30 - 31) show us that, although the head noun and the genitive noun are in a relation, they are, in a way, independent of each other. The genitive phrase is not intrinsically linked to the head noun in the same way that 'of John', for instance, is related to 'father' in 'father of John'. The genitive phrase is simply an adjunct modifier which

serves to describe/specify the type of the head noun in the same way that adjectives would attribute a quality to the head noun.

When used with another genitive phrase in the same construction, the genitive of possession/source is always further away from the head noun than the other genitive phrase. The example in (32a) shows a genitive of source in the same construction with another type of genitive. In (32b) the two genitives have switched positions and the construction is ungrammatical. The genitive of source is not italicized.

(32) a.	<i>bìtà bí níbà 'à</i> bí jàmndè					b.	b. * <i>bìtà</i> bí jàmndè <i>bí níbà 'à</i>				
	bì-tà b-í nìbà'à b-í jàmndè						* bì-tà	b-í	jàmndè	b-í	nìbà'à
	2 father	2-AM	Niba	2-AM	Yaounde		2-fathers	2-AM	Yaounde	2-AM	Niba
	"Niba'	's fathe	rs from Y	aounde	·"						

It seems to be the case then that the genitive of possession/source is always further away from the head noun than any other genitive phrase.

## B. Compound genitives

This class of genitives includes genitive nouns which are intrinsically linked to the head noun, where 'intrinsically' linked means that they are treated along with the head noun as a unit; a compound. The constructions that constitute the class of compound genitives are presented below.

### B.1. Genitives of purpose/place/time

As the name indicates, these genitives indicate the purpose for which the referent of the head noun is used as well as the time and/or place generally associated with its use. Some examples are:

(33) a	a. Purpose of <i>àfù f</i>		b. Place o	f use <i>fikùù fi n</i>	dánwì
	à fí	bà		f f-í	n-dânwì
	-fù		ì-kùù	L	
	7- 1- medicine "Fever medi	fever cine."		ch 19-AM urch bench	,
c.	Time of use <i>bìlàbá'á bí</i> bì-làbá'à 2- sandals "Rain sanda	b-í 2- AM	m̀-bə̀ŋ 9- rain		

#### B.2 Genitives of substance

These indicate the material of which something is made or consists of or holds/contains as a kind of extension of sense.

(34) a. Material make-up	b. Content
ìkùú kxî	ntsîŋ ŋkxì
ì-kùù ì-kxì	n-tsîŋ ŋ-kxì
3-bed 3-cane	9-bottle 1-water
"A cane bed."	"A bottle of water."

In the interpretation of the foregoing examples of compound genitives, the genitive phrase serves to restrict the reference of the head noun. In contrast to the identificatory relation in genitives of possession/source, the genitive noun in this case specifies the kind of the reference of the head noun; it provides an answer to a question relating to 'the kind of'. The semantic relation between the two nouns is such that the denotation of the construction as a whole is a subset of the denotation of the head noun alone.

Other forms included in this class are kinship terms and some body parts such as:

(35) a. Body parts	b. Kinship terms					
<i>ìtíí bô</i>	ndzaantí taa					
n-t <del>íi</del> à-bô	n-dzààntì tàâ					
1-heart 7-hand	1-sister 1-father					
"Palm of hand."	"Father's sister (aunt)."					

A syntactic property that characterizes compound genitive constructions is that the genitive phrase is bound to the head noun. 'Bound' is used here in a morphological sense to mean that the genitive phrase is inseparable from the head noun. In the case of the genitives of possession and source/origin treated earlier, we observed a number of properties which indicated that the head noun and the genitive phrase are two separate entities loosely linked together. Thus, for instance, each of the nouns could be freely pluralized, pre- or post-modified or pronominalized. Compound genitives do not exhibit this freedom. In the compound genitive construction, the genitive noun cannot be treated as a separate entity from the head noun. The two nouns are treated compositionally such that the overall meaning of the construction is the combined meanings of the head noun and the genitive noun. Inflections such as the plural morpheme as well as any modifiers in the construction are associated with the head noun only. As the examples below show, only the head noun can be pluralized in the compound genitive construction.

(36) a.	<i>ìkùú kxí</i> ì-kùù	Ì	b. <i>mɨkùù</i> mɨ-kùù			c. * <i>ìkùù</i> ì-kùù	<i>míkxí</i> m
	-kxì						ì-kxì
3-bed 3-cane "A cane bed."		6-beds "cane b	-	3-cane	3-bed	6-canes	

Also, only the head noun, but not the genitive noun, can be pre or post-modified. In (37) 'small' can modify the head noun 'bed' but not the genitive noun 'cane'. In (38) the determiner can only modify the head noun (witness the agreement on the determiner), but not the genitive noun.

(37) a.	múntſìrí kùú kxí			b. +	* ikùú	í múnt∫ìrí .	kxì
	múnt∫ìrî	ì-kxì	ì	-kùú	múnt∫ìrí	ì-kxì	
	small	3-bed	3-cane	3	-bed	small	3-cane

"A small cane bed."

(38) a.	mìkùù mí kxí mjâ					* mìkùù	mí kx	é wâ	
	mì-kùù	m-í	ì-kxì	mj-á		mì-kùù	m-í	ì-kxì	w-á
	6-bed	6-AM	3-cane	6-the		6-bed	6-AM	3-cane	3-the
	"The can	e beds.'	2						

In the compound genitive phrase, the genitive noun forms a constituent with the head noun such that the singular morpheme in (37a) and the determiners in (38) are actually associated with the entire construction and not just the head. If they appear to be associated with the head noun, it is simply because it is the head of the entire construction and it is normally expected for inflections to be generally located on the head of a constituent. It is therefore reasonable to think that the genitive noun is frozen with the head noun into a single constituent; a compound.

C. Dependent genitives

Dependent genitives comprise genitive nouns which stand in a close relation to the head noun akin to the one between the verb and its object. Dependent genitives are interpreted as denoting separate entities from what the head noun denotes. However, the relation between the two entities is not as loose as that between the head noun and the possessor genitives in the sense that, in their distribution, the dependent genitive is always in a position adjacent to the head noun. At the same time, the relation between the two is not as close as that between the head noun and a compound genitive. Unlike the compound genitive, the dependent genitive is not frozen with the head noun.

The most common type of dependent genitives are genitive nouns which mark inalienable possession. Some examples are given below.

(39) a.	nìlí 'í ní níbà 'à	b. <i>mìbè mí níbà 'à</i>	
	nì-lí'ì n-í nì	à'à mì-bè m-í nìbà'à	
	5-eye 5-AM Nil	a 6-liver 6-AM Niba	
	"Niba's eye."	"Niba's liver."	

Also included in this group are genitives which are interpreted as themes. In the examples below, 'gorillas' and 'women' are interpreted as themes, in the sense that the statue and the photograph represent gorillas and women respectively.

(40) a.	fiŋkóbi t	í bíbú 'í	ì	b.	. fútò bàŋgjè				
	fi-ŋkóbì	f-í	bì-bú'ú		fútò	b-àŋgjè			
	19-statue	19-AM	2-gorillas		1-photo	2-women			
	"A statue	of gorill	as."		"A photograph of women."				

An outstanding characteristic of the dependent genitive is that, when it occurs in the same construction with a possessive genitive noun, it (i.e. the dependent genitive noun) is always in a position immediately adjacent to the head noun. Consider the examples below which contain a dependent genitive and a possessor genitive. The dependent genitive is n bold face.

(41) a. *nìlí i ní níkwáb*ô

#### fbà'à

nì-lí'ì **n-í n** n-í nì-kwábè

#### ìbà'à

5-eye 5-AM Niba 5-AM 5-fortune-telling "Niba's fortune-telling eye (Niba's eye used for fortune telling)."

b. finkóbi fi bifðfi mângjè fi-nkóbi f-í b f-í m-àngjè

#### ì-fò

19-statue 19-AM 2-chiefs 19-AM 1-woman "A woman's statue of chiefs."

In each of these examples, the two genitive nouns modify the head noun (witness the form of the genitive morpheme). The dependent genitive is immediately adjacent to the head noun. Were we to reverse the positions of the two genitive nouns, the meaning of the construction would change completely.

(42)	a.	nìlí'í ni	í níkwa	íbó ní níbà 'à		
		nì-lí'ì	n-í	n <del>í</del> -	n-í	nìbà'à

kwábà

5-eye 5-AM 5-fortune-telling 5-AM Niba "Niba's fortune-telling eye (an eye, not Niba's, which Niba uses for fortune telling)."

b. *fìŋkóbí fí mâŋgjè fí bífð* fì-ŋkóbì f-í m f-í bì-fð

-àŋgjè

19-statue 19-AM 1-woman 19-AM 2-chiefs "A chief's statue of a woman."

The example in (41a), with 'Niba' adjacent to the head noun, refers to Niba's own eye (as part of his body). In its counterpart in (42a) where 'Niba' is not adjacent to the head noun, we are no longer referring to Niba's eye. Rather, we are referring to an object which has the shape of an eye and which Niba uses for fortune-telling. Similarly, in (41b), where 'of chiefs' is adjacent to the head noun, the statue represents chiefs but in (42b), where 'of chiefs' is further away, the statue represents a woman. We observe therefore that the dependent genitive is always adjacent to the head noun while the possessor genitive could be further away.

As a final observation before we leave the discussion of genitives, it is worth noting that when a determiner is used in these constructions, it can either occur immediately after the head noun or at the end of the entire noun phrase (i.e. after the genitive noun). When the determiner occurs after the head noun, it agrees with it (the head noun) and the construction is an appositive type construction in which the genitive noun serves to specify the reference of the head noun. In this case, there is an audible phonetic break after the definite article and the genitive noun is preceded by a pronominal element which translates roughly into English as 'the one of'.

(43) básíkò wá, jì ŋkàà
básíkò w-á, j-ì ỳ-kàà
1-bicycle 1-the 1-pron 9-monkey
"The bicycle, the one of a monkey."

On the other hand, when the determiner occurs at the end of the entire phrase, it can agree with either the head noun or the genitive noun.

(44)	a.	mìwúrí	тí	ŋkáá	mjâ	b.	mìwúrí	mí	ŋkáá	jâ
		mì-wúrî	m-í	ỳ-kàà	mj-á		mì-wúrì	m-í	ŋ-kàà	j-á
		6-oil	6-AM	9-monkey	6-the		6-oil	6-AM	9-monkey	9-the
		"The mon	key-oi	l (a brand o	of oil)"		"The oil o	of the m	onkey (the	monkey's oil."

Native speakers are generally not very conscious of the subtle difference in meaning when the definite article in final position agrees with either the head noun or the genitive noun. As such, both examples above are commonly used to express the possessive meaning 'the monkey's oil'. This difference in meaning however becomes clear to the native speaker when a possessive pronoun is used in place of the definite article.

(45)	a.	mìwúrí n	ní ŋká	á mâ		b.	mìwúrí n	ní ŋkáz	í jà	
		mì-wúrî	m-à		mì-wúrî	m-í	ỳ-kàà	j-à		
		6-oil	6-AM	9-monkey	6-my		6-oil	6-AM	9-monkey	9-my
		"My monl	key-oil	"		"My monkey's oil."				

In the example in (a) m w u r f n k a a is a kind/brand of oil generally associated with monkeys (monkeys like this kind of oil, the oil is named after monkeys, etc.). In the example in (b) on the other hand, we are referring to ordinary oil which belongs to my monkey.

#### 2.2. The relative clause

The relative clause in Bafut functions to complement an antecedent noun by describing or delimiting its potential domain of reference. The relative clause is postnominal (in the sense that it occurs to the right of the relativised noun phrase) and the form of the verb and tense, aspect markers within S (the subordinate sentence) is not different from the form we find in ordinary declarative sentences.

The relative clause is introduced by either (a) a relative clause marker  $m \delta$ , (b) a relative pronoun  $-i\hat{i}$ , or (c) a combination of the relative pronoun and the relative clause marker. The relative clause marker is used elsewhere as a complementiser which generally serves to introduce a great variety of subordinate clauses. It is used with verbs of saying and thinking and is thus a regular complementiser and not a pronominal element of any sort. In particular, it never functions alone as a noun or pronoun, does not mark gender and number and does not code an NP for case.

The relative pronoun is derived from the far from speaker/listener (FSL) demonstrative pronoun. In fact, apart from tone differences and the concord consonant of classes 1 and 3 nouns, the forms of the relative pronouns and the FSL demonstrative

pronouns are identical. Following is a table showing the relative pronouns and FSL demonstrative pronouns and their respective concord consonants.

Noun alage	CC	Rel. Pron.	CC	FSI Dom
Noun class				FSL Dem.
1	J	jìî	W	WÎÌ
	-		-	
2	1.	1.52	1.	1.0
2	b-	bìî	D	bîì
			-	
3	j-	jìî	v.	WÎÌ
5	J	<i>J</i> 11		VV 11
			-	
5	n-	nìî	n	nîi
	_			
			-	
6	m-	mìî	n	mîi
			-	
7	j-	jìî	j	jîî
			-	
8	d3-	dzìî	d	dzîî
			3-	
9	j-	jìî	j	jîì
			-	
10	d3-	dzìî	d	dzîî
	_	_		-
			3-	
19	f-	fìî	f	fîì
			-	

Table VI: Concord consonants of relative pronouns and FSL demonstratives

The relative clause marker  $m \neq i$  is used to introduce a relative clause which serves to identify or describe a referent. In such relative clauses, the antecedent noun is usually definite and the constituent sentence (i.e. the sentence that undergoes relativisation) is closed by an anaphoric

definitiviser  $l\acute{a}\acute{a}$  (contractable to simply  $\acute{a}$ ) which serves to convey or reinforce the specificity of the antecedent noun. In the very rare instances where the antecedent noun is indefinite or generic, the relative clause serves as a comment introducing an embedded sentence expressing an unexpected action. In this context, the anaphoric definitiviser is not used, understandably because the antecedent noun is not definite. The following examples illustrate the use of the relative clause marker  $m\acute{a}$ . The example in (a) contains a definite noun and thus the anaphoric definitiser  $l\acute{a}\acute{a}$  while the (b) counterpart contains an indefinite noun and thus lacks the definitiser.

(46) a. *ŋù wá mô kì jó ŋkwú wá láà kwòmô.* 

ŋ-ù w-á mź à kì jĴ *'n*-kwû w-á láá à kwòmâ COMP SM P2 see 1-the DEF he die-COMPL 1-person 1-the 1-ghost "The man who saw the ghost has died."

b. *mbí mó kì kwùró nsáŋ yà, ò fí 'í mmà 'àtì!* 

m-bî mэ́ dz-ì kì kwúrâ ànsáŋ y-à, fí'î m-mà'àtô Ò COMP 10-SM P2 10-goats eat 1-corn 1-my you N-let go remove "Goats which ate my corn, you (dare) set them free!"

While m ó introduces a relative clause which serves to identify or describe a referent, the relative pronoun -ii introduces a relative clause which particularises (singles out) a noun from a designated group. Such relative clauses often translate into English like appositives. The relative pronoun can optionally combine with the relative clause marker in such contexts especially when emphasis on the antecedent noun is intended.

- (47) a. *ŋgàŋàfà'à jìí (mó) bóríkó láá ká wá'á ní ŋkábí tsî*ŋgàŋàfà'à y-ìî (mó) á bóríkô láá à ká wá'à ní ŋ-kábî tsî
  1-worker 1-who COMP SM lazy DEF he F2 Neg with 9-money be
  "A worker, (the one) who is lazy will not receive money."
  - b. bà bjá bìí (má) mfà tsà 'á (wáá) láá mbá bó já 'â
    bà bj-á b-ìî má m-fà à tsá 'â (wáá) láá mbá bó já 'â
    2-people 2-the 2-whom COMP 1-chief SM choose them DEF Cond. they marry "The people, (the ones) whom the chief has selected can marry."

In the first example, although the antecedent noun is not definite, the relative clause is closed by the definitiser  $l\acute{a}\acute{a}$ . This is because, the relative pronoun, like other pronouns in Bafut (e.g. the demonstrative, possessive, etc.) has s definitising effect on the noun.

In the second example, the relativised noun which originates from object position leaves behind an optional resumptive pronoun. Compare this with preceding examples in which the relativised noun comes from subject position. Conditions at the extraction site in the relative clause and in the dependent sentence generally differ depending on whether the relativised position is subject, object or oblique. These conditions are examined in the subsections that follow.

A. Subject relatives

When the subject is relativised, it leaves behind a subject marker at the extraction site. If the relativised subject is a pronoun, it occurs in the oblique case form while the subject form of the pronoun (i.e. the nominative case form) remains at the extraction site. We repeat the pronominal forms discussed earlier in chapter 3 for convenience. Examples of subject relativisation then follow the table of pronouns.

Subject	Object	Oblique	Gloss
mà	γâ	mà	'I/me'
ò	γô	wò	'you'
à	jí	jú	'he-she/him-
			her'
bì'ì	jí'í	bì'ì	'we/us'
bù/nì	γúú	bù	'you'
bó	wáá	bó	'they/them'

Table VII: Personal pronouns

- (48) a. màngjè jìí lígí sígìnì láá ká lò.
  m-àngjè j-ìî mó á lígô sígínì láá à ká lòô
  1-woman 1-who COMP SM cultivate well DEF she F2 leave s
  "Any woman who cultivates (farm) well will leave."
  - b. mú wá mó tàá jì kì kwó láá zìmô. m-ú w-á mź tàá y-ì à kì kwó láá à zì-mź COMP father his SM P2 1-child 1-the DEF come+COMPL die he "The child whose father died has come."
  - c. wò jìí mó ó jòrí mbí láá ò ká yèé báŋnſê.
    wò j-ìî mó jórî m-bî láá ò ká yèê á bàŋnſê

you who COMP SM steal goats DEF you F2 go to hell "You who steals goats will go to hell."

d. jú jìí mớ nờŋớ ní bàŋgjè láá ká báŋní yèć búrí.

jú j-ìî á nòŋô ní b-àŋgjè láá à ká bàŋní yèê á búrí ó

he who COMP SM sleep with 2-women DEF he F2 rather go to heaven "He who sleeps with women will rather go to heaven."

These four eaxmples illustrate subject relativisation. In the first sentence, a full noun is relativised and in the (b) counterpart, a genitive/associative noun (which is part of the subject noun phrase) is relativised. In the latter case, the associative morpheme is truncated and the relativised genitive/associative noun leaves a corresponding possessive pronoun at the extraction site. The examples in (c) and (d) illustrate relativisation of pronouns. The form of the antecedent pronoun in these cases is the form normally used as objects of prepositions

(oblique case form) while the form that remains in the grammatical subject position is the normal subject pronoun (nominative case form).

#### B. Object relatives

Relativised objects generally do not leave behind a resumptive pronoun. However, if the object is human, a resumptive pronoun can optionally be left behind. This affects both full nouns and pronouns. The relativised pronoun is always in the oblique case form while the resumptive pronoun is in the objective case form. The first example below illustrates relativisation of an ordinary non-human object noun phrase while the second example shows relativisation of a human object noun. In the last two examples, we illustrate relativisation of object pronouns.

- (49) a. *nsòò jìí mó bì lé nlìgí láá bóŋó.* n-sòò j-ìî mź bì à lέ n-lígô láá Í bónô COMP Bih SM P3 3-farm 3-which N-cultivate DEF it nice "A farm, the one which Bih cultivated is nice." b. nù wá mó nkwú kì fèć (jí) láá, nì ká kwétó (jí). féê (jí) w-á 'n-kwû à kì n-ù mź láá nì ká kwétô (jí) 1-the COMP 1-ghost SM P2 slap (him) DEF F0 1-Person you help (him) "You will help the man who was slapped by a ghost." c. wò mó nó kì lòó (yó) láá ò ká yèé tsân. kì lóô (yó) wò mź nó láá ò ká yèê à-tsâŋ
  - wò mớ nó kì lóô (yó) láá ò ká yèê á à-tsâŋ you COMP 9-snake P2 bite (you) DEF they F0 go to 7-prison "You who was bitten by a snake, (you) will go to prison."
  - jú wá mó bì kì twǒŋ (jí) láá ká tsí ní ndʒì. d. wá mź bì kì twónô (jí) láá à jú ká tsî nì *nd*<sub>3</sub>*i* the COMP Bih SM P2 call (him/her) DEF s/he F0 s/he stay with hunger "He/she whom Bih invited will go hungry."

#### C. Oblique relatives

When a noun phrase which is object of a preposition is relativised, it leaves behind a resumptive pronoun  $y\dot{u}$ . Elsewhere,  $y\dot{u}$  is used as a locative pronoun meaning 'there'. In the relative construction, the distribution of  $y\dot{u}$  depends on the type of preposition used. The ordinary prepositions  $\dot{a}$  'to/in/at/on/from' and  $n\dot{f}$  'with' are omitted and the resumptive

pronoun  $y\dot{u}$  immediately follows the verb or the object (of verb) noun phrase. On the other hand, if the preposition is a complex unit made up of  $\dot{a}$  and a body part, (e.g.  $\dot{a}$   $\dot{a}t\dot{u}$  'on') the body part is maintained and the resumptive pronoun immediately precedes it. Consider the following examples in which the prepositions used are  $\dot{a}$  'to' and  $\dot{a}$  mbèè 'beside/near'.

àdzòŋ já lé ŋyèê lá'à.

50) a.

	à							à
-dzòŋ		-á		é	-γὲὲ		-lá'à	
	7					]		7
-giant		-the	М	3	-shake	0	-village	

"The giant went to the village."

```
àlá 'á já jìí mô dzòŋ já lé ŋyèè yú láá....
```

b.

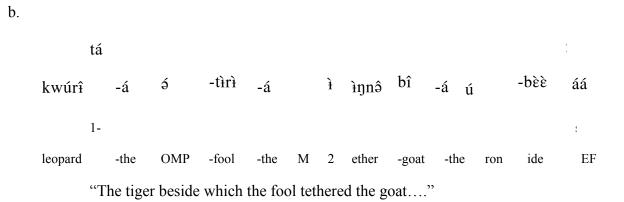
	à			j		à				Ν	
-lá'à		-á	<b>-</b> ìî	ó	-dzòŋ	-á		έ	-γὲὲ	ú	áá
	7			7		7				N	
-village		-the	-which	OMP	-giant	-the	М	3	-go	ron	EF
	"	The vil	lage, the	e one whi	ich the g	giant wer	nt to.	''			

# àtìrì já kì tìŋní mbí já mbèé tákwúró wâ.

51) a.

"The fool tethered the goat near the leopard."

tákwúró wá mó tìrì já kì tìŋní mbí já yú mbèè láá....



In the example in (50b), the preposition  $\dot{a}$  'to' is omitted and the pronoun  $y\dot{u}$  surfaces in its place. In (51b), the second element of the complex preposition  $mb\dot{e}\dot{e}$  is maintained and the pronoun  $y\dot{u}$  immediately precedes it.

#### D. Other relatives

The relativised noun phrases presented so far originate from canonical subject, object and oblique positions and constitute single nouns. Relativisation can also target other positions of a construction as well as complex phrases including co-ordinate noun phrases, associative constructions and dative complements. We briefly present the charateristics of relativisation from such positions below.

#### i. Co-ordinate noun phrases

In a construction in which the subject or object is a co-ordinate noun phrase, each of the members of the co-ordinate structure or the entire structure can be relativised. Consider the examples below in which the subject noun phrase is a co-ordinate structure resulting from reciprocal marking.

## nsəəə bo naako ki to milu'u.

52) a.

'n nà mì -sə́ə̀ -í ì ó ó àkò -lù'ù 9-6-1-Elephant nd Bush pig -SM 2 ap palmwine "Elephant and Bush pig tapped palmwine."

nsəə bo naako bii mə bi ki to milu'u laa bo fə?

b.

	'n			n			I			mì			
-sə́ə̀		ó	ààkò		-ìî	á	-í	Ì	ó	-lù'ù	áá	ó	è
	9-			1-			(			6-			
Elephai	nt	nd	Bush pig	g	-who	OMP	-SM	2	ap	palmwine	EF	hey	here
	"Where are Elephant and Bush pig who tapped palmwine?"												

## nsəə jìí mə bo naako ki to milu'u laa a fə?

c.

'n-			: <b>n</b>					m					
sə́ə̀		-ìî	á	ó	ààkò	í	ì	ó	ì-lù'ù	áá			
	9-			(	1.	-			6				wh
Elepha	nt	-who	OMP	nd	Bush pig	М	2	ap	-pwine	EF	e	ere	
"Where is (the) Elephant with whom Bush pig tapped palmwine?"													

d.

n	à		'n				m				f	
àkò	<b>-</b> ìî	á	ó	-sə́ə̀	-í	Ì	ó	ì-lù'ù	áá		è	
1-				9	)			6				W
Bush pig	-who	OMP	nd	Elephant	-SM	2	ap	-pwine	EF	e	here	
"Where is (the) Bush pig with whom Elephant tapped palmwine?"												

As we notice from these examples, relativising the entire co-ordinate structure or single members of the structure does not pose a problem. The situation changes when dealing

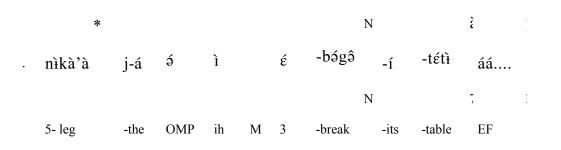
with an associative noun phrase; another complex construction containing two nouns.

#### ii. Associative noun phrases

In the associative construction, either the entire phrase or the modifying (genitive) noun alone can be relativised. Relativising the head noun alone is unacceptable. When the modifying (genitive) noun is extracted from the associative noun phrase, it obligatorily leaves behind a resumptive pronoun. Consider the examples below.

(53)	a.	<i>bì lé</i> bì	•		<i>ká 'á nó</i> m-bágô	•		n-í	à	ı-tétì	nj	-á		
		Bih "Bih			N-break leg of the	-		5-AM	[ 7	-table	5-tl	he		
	b.				n <i>já mó b</i> à-tétì		-	-			lé	N-bágâ	lá	á
		e			7-table table whi					SM	P3	N-break	DE	F
			àtétì	já n	nó bì lé .	mbág	í ní	ká'á i	ní le	<i>áá</i>				
	•								N		1	1		láá
		-tétì	-á	á	ì	:	É	-bágá	\$	ì-kà	'à	-í .		
									N		4	5		DEF
		-table	-the	OM	1P ih	М .	3	-break		-leg		-its		

"The table whose leg Bih broke...



The example in (b) shows relativisation of the entire associative noun phrase. Since this is relativised from object position, it leaves behind no resumptive pronoun. In the third example, the possessor noun (the modifying genitive noun) is relativised and it leaves behind a resumptive pronoun which agrees with the head of the associative phrase in number and class. The last example shows the impossibility of relativising the head of the associative phrase.

iii. Dative complements

In the dative construction, the verb is immediately followed by a recipient/benefactive noun phrase while the patient/theme noun phrase follows a preposition which itself comes immediately after the recipient/benefactive noun phrase. Relativising either of these noun phrases is possible. The relativised noun leaves behind a resumptive pronoun. The pronoun left behind by the recipient/benefactive is the ordinary object (of verb) personal pronoun (see table VII above) and it is optional. On the other hand, the theme/patient leaves behind an obligatory third person oblique pronoun *jú*.

# (54) a. mbòló'ó dzá lé ndásí bángjè bjá nì nkábô mbòló'ó dz-á dz-í lé N- b-àngjè bj-á nì nj-kábô

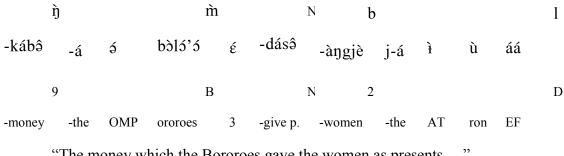
dásô

10-Bororoes 10-the 10-SM P3 N-give present 2-women 2-the DAT 9-money "The Bororoes gave money to the women as presents."

bàŋgjè bjá mớ mbòló'ó lé ndásớ (wáá) ní ŋkábí láá....

b			'n			Ν	[	1		ŗ	
-àŋgjè	j-á	ó	bòló'ó	3 <b>-</b> í	É	-dásô	wáá)	í	kábô	áá	
2			10			Ν	[	(		n	
-women	-the	OMP	Bororoes	0SM	3	-give p.	them)	AT	oney	EF	
دد	"The women to whom the Bororoes gave money as presents"										

#### nkábí já mó mbòló'ó lé ndásó bángjè bjá ni jù láá....



"The money which the Bororoes gave the women as presents...."

d.	* bàŋgjè	bjá	ní	ŋkábí	mớ	mbàlś'ś	lé	ndásí	láá
	women	the	DAT	money	that	Bororoes	P3	give p	DEF

As the ungrammatical (d) shows, relativising both post verb arguments in the dative construction is not possible.

#### Conclusion

In the discussion in this chapter, we categorized the noun phrase into simple and complex noun phrases; the simple noun phrase being a noun or pronominal element only or a noun modified by a single modifier and the complex noun phrase being a noun modified by a complex unit such as a genitive phrase or a relative clause. This was however just for ease of exposition. The characteristics of the simple noun phrase, as has been evident from the discussion, generally carry over to the complex noun phrase. In a related study of the internal constituency of the noun phrase in a related Bantu language, it is advisable to consider this categorization of the noun phrase into simple and complex only as a measure to ease presentation.

#### Chapter 7 Tense, aspect and mood

## Introduction

Tense, aspect and mood in Bafut are so intricately linked that separating one from the other in an analysis of the type envisaged in this chapter would invariably lead to inadequacies in the description. As such, they will be treated together.

The Bafut verb system employs two non-finite forms: *Infinitive* and *Imperative* and five moods: *Indicative, Subjunctive, Conditional, Simultaneity,* and *Potential.* These moods employ a variety of tense morphemes to mark past, present and future events/actions/states. Most of the tenses found in the positive conjugation are also attested in the corresponding negative conjugation.

## 1. The infinitive

There is no infinitive form of the verb per se in Bafut. What translates roughly into English as the infinitive is a derived verb form preceded by an optional particle  $\underline{a}$  "to". The derived verb is marked by a nasal consonant which is homorganic with the initial consonant of the verb root. In all cases, the infinitive verb looks like a noun of class 9 or a nominalised verb. Following are examples of infinitive verb forms.

(1)	a.	á mfà'â	"to work"
	b.	á mbìnt <b>â</b>	"to set a trap"
	c.	á ntsó'ô	"to remove"
	d.	á ndásô	"to give a present"
	e.	á ŋkờŋô	"to love"
	f.	á ŋɣð'ô	"to grind"

The infinitive is generally used to mark *means-purpose* relations as in (2) or *truth-value* statements as in (3). In the absence of the infinitival particle  $\dot{a}$ , the verb assumes the interpretation of a derived nominal as in (3b).

- (2) à kì ʒǐ ŋkótí mbî.
  à kì ʒǐ á N-kótô m-bî
  he P2 come to N-catch 10-goats
  "He came in order to steal goats."
- (3) a. á ŋkótí mbí nô nù jîbhî.
  á N-kótô m-bî à ní à-nù jí-bhî to N-catch 10-goats it is 7-thing 7-bad "To steal goats is a bad thing."
  - b. *ŋkòtí mbí nô nù jîbhî.*ŋ-kótô m-bî à ní à-nù jí-bhî Nom-catching 10-goats it is 7-thing 7-bad
    "Stealing goats is a bad thing."

## 2. The imperative

The imperative is represented by forms for the 2nd person singular and plural. The plural form is preceded by the simple subject human pronoun  $\underline{n}$  and all syllables of the verb bear high tones which are, naturally, subject to the downdrift phenomenon. The singular form on the other hand is not preceded by any element and there is no significant change in the tone pattern of the verb. That is, the tone pattern of the verb in the singular form is usually identical to the tone pattern of the verb in isolation (except, of course, when some other tone follows the verb). In principle, all verbs can be used in the imperative although social norms and pragmatic factors may exclude such usage as for example from state verbs and from verbs denoting royal actions. The imperative is the most free form of the verb: it comprises the stem only without any morphemes attached and it does not occur with any tense specifications. Syntactically, the imperative is an interjective. Following are examples of imperatives (in isolation, the tone patterns of the verbs are the following: bilnô "to get up" and t(asô "to escort or to give way to someone")

4.	biinô	"(you sg) get up!"	t∫àsờ γâ	"(you sg) let me pass"
	nì bíínó	"you (pl) get up!"	nì t∫ásó yâ	"you (pl) let me pass"

The present-future and future tenses of the subjunctive mood are often used imperatively for all persons. Thus:  $t\acute{a} m \partial y \acute{e} \acute{e}$  "let me go!",  $t\acute{a} b \partial l \delta \eta y \acute{e} \acute{e} j \delta \partial$  "let them go tomorrow!", etc. The formative tá in these examples is not a verb in its own right. These tenses are treated more fully under the Subjunctive Mood.

The negative form of the imperative is formed by inserting a negative marker immediately preceding the verb. The negative imperative has emphatic forms which go up to three degrees of emphasis. The form of the negative marker, as well as the overall structure of the negative imperative may vary depending on the degree of emphasis:

(5)	Singular	Plural	Gloss	Degree Emph.
a.	tsùû b <del>ii</del> nà	nì tsúû bììnà	"don't get up!"	0
b.	tsùû ló b <del>ìì</del> nà	nì tsúû ló bììnà	"don't get up!"	1
c.	wá'á bììnờ	nì wá'á bììnờ	"don't get up!"	2
d.	wá'á lò m-bíínô	nì wá'á lò m-bíínô	"don't dare get up!"	3

e.	tá mà tsúû yèè	tá bò tsúû yèè	"let me/them not go!"	0
f.	tá m <b>è tsúú l</b> ǒ yèè	tá bò tsúú lǒ yèè	"let me/them not go!"	1
g.	tâ wá'á yèè	tá bò wá'á yèè	"tet him/them not go!"	2
h.	tâ wá'à lò ŋ-yéé	tá bò wá'á lò ŋ-yéé	"let him/them not dare	3
			go!"	

The zero and first degree emphatic forms take the negative marker tsua while the second and third degree emphatic forms take wa'a. The third degree emphatic form which provokes the occurrence of a homorganic nasal consonant on the imperative verb form is similar to the near future tense marker. This form will be discussed in greater detail under the tenses of the Indicative Mood in the relevant sections.

## 3. The indicative mood

The indicative mood is used to state what was, is or will be, and covers a wide range of tenses. These tenses divide the time spectrum symmetrically into four past and four future

times with respect to present time or moment of speaking. Most of the tenses found in the positive conjugation are also attested in corresponding negative conjugations.

## 3.1. The present tenses, positive

The present tense in Bafut is marked solely by tone. It has three forms: the indefinite, the definite, and the perfective.

## A. The indefinite

The indefinite present expresses the idea of habitual action. This form is only used with the psyche-verbs *love, hate, believe, fear, know, regret.* The indefinite present is marked by a replacive high tone which surfaces on the subject marker and then spreads rightward onto the verb. If the subject of the utterance is a pronoun, the replacive high tone surfaces directly on the verb and subsequent assimilation by the low tone of the pronoun changes the replacive high to a low tone. The verb "like/love" /kòŋô/ in the following examples has an underlying LHL tone pattern.

(6) a.	àbù'ù ka	óŋá nwî			b.	b. <i>mà kàŋá nwî</i>			
	à-bù'ù	à′	kòŋô	nwì		mà	kờ'ŋô	nwì	
	7-slave SM+T0 like "A slave likes God."			God		-	Like+T0 e God"	God	

The replacive high tone in (6a) grounds onto the subject marker and then spreads rightward onto the verb resulting in a high tone on the first syllable of the verb. In (6b) the replacive high surfaces on the verb and is eventually assimilated to the low features of the L on the subject pronoun.

## B. The definite

The definite present has the idea of continuous action in present time. Unlike the indefinite present, the definite present is used with a wide range of verbs including verbs of action, psyche verbs and stative verbs. It is marked by a high tone which is realised on the subject pronoun or SM and which may spread rightward onto following words including the verb and even the object of the sentence. This high tone also has an aspectual (progressive) interpretation.

(7) a. mó bíí nù jíí mó yàá láá nlóŋmó ndʒì jò kò 'ótó láá.

mà'	bîi	à-nù	j-íî	mś	ó	yàá láá	nlóŋmź	ndzì	jò	kờ'ôtá	láâ	
I+T0	believe	7-thing	7-whie	ch that	you	talk Def	because	voice	your	high	Def	
"I am	"I am agreeing with you because your voice is raised."											

It should however be noted that the tonal adjustments are usually not as straightforward as I have tried to show in the examples in (6) and (7a). Other tonal processes usually intervene thus obscuring the effects of the replacive P0 tense as in the example in (7b) where the effects of the high T0 tone are simply invisible in the surface form.

b. bìsíŋ bjá jà 'à níwó ní mfà wàà wâ.
bìsíŋ bj-â b-í jà 'à nì-wô n-í m-fà w-àà w-á
2-birds 2-the 2-SM+T0 cry 5-death 5-AM 1-chief 1-their 1-the
"The birds are mourning the death of their chief."

#### C. The perfective

This tense indicates a completed action in present time. It is translated into English by the present perfect tense. In Bafut, it is marked by a low tone either on the subject pronoun from where it spreads rightward onto the first syllable of the following verb or on the SM from where it docks onto the first syllable of the following verb when the SM is truncated. In the examples below, the verbs "drive, send away" and "climb" (/fúrô/, /k5'ô/) have an underlying HHL tone pattern.

- (8) a. mà fùrá bárí jâ.
  mà` fúrâ à-bárí j-á
  I+T0 drive 7-mad man 7-the
  "I have driven away the mad man."
  - b. *mbú jâ kò 'ó tú ndâ.*m-bû j-á ì kó 'ô à-tû n-dâ
    9-dog 9-the SM+T0 climb 7-head 9-house
    "The dog has climbed onto the roof."

In the example in (8b), two low tones are involved. First there is the low tone perfective marker and then the SM is truncated leaving behind a second floating low tone. The low tone of the truncated SM docks leftwards onto the definite determiner j- $\dot{a}$  giving rise to  $j\hat{a}$  while the low perfective marker docks rightward onto the first syllable of the verb.

#### 3.2. The present tenses, negative

Sentential negation in Bafut is marked by a discontinuous morpheme: an optional pre-subject particle  $k\hat{a}\hat{a}$  and an obligatory post-subject particle which varies between  $s\hat{i}$ ,  $b\hat{u}r\hat{i}t\hat{i}$  and  $w\hat{a}\hat{a}$  depending on tense (see Chumbow and Tamanji 1994 for a more detailed discussion on negation in Bafut). The Bafut present tenses use the post subject particle  $s\hat{i}$  (or its phonetic variant  $s\hat{o}$ ).

## A. The indefinite

(9) a.	kàá i		b. <i>kàá mà sà nwí bîì.</i>								
	kàâ	mà	sì	b-àŋgjè	kờŋô		kàâ	mà	SÌ	nwì	bîì
	Neg	I+T0	Neg	2-women	like		Neg	I+T0	Neg	God	believe
	"I do not like women."					"I do not believe in God."					

## B. The definite

(10) a. kàá mờ sở nù jìí mô yàá jú 'útớ. yàá jú'útá kàâ mà SÌ à-nù j-ìí mź ó I+T0 Neg 7-thing 7-which that vou listen Neg talk "I am not listening to what you are saying."

# b. kàá bìsíŋ bjá sí níwó ní mfð wàà wá jð 'ð.

kàâ bì-síŋ bj-á bí sí nì-wó n-í m̀-fð w-àà w-á jð 'ó Neg 2-birds 2-the SM+T0 Neg 5-death <sup>5-AM</sup> 1-chief 1-thier 1-the cry "The birds are not mourning the death of their chief."

## C. The perfective

- (11) a. kàá mò sờ bàró já fúrô.
  kàâ mò sì à-bàrô j-á fúrô
  Neg I+T0 Neg 7-mad man 7-the drive
  "I have not driven away the mad man."
  - b. kàá mbú já sở tú ndá kố 'ô.
    kàâ m-bû j-á ł sì à-tû H n-dâ kố 'ô.
    Neg 9-dog 9-the SM+T0 Neg 7-head 7-AM 9-house climb
    "The dog has not climbed up the roof-top."

The phonetic variant sò often results from the coalescence of the two vowels  $\underline{i}$  and  $\underline{o}$ . As we notice in all examples in the negative, the verb gets moved to absolute sentence-final position. Other possible positions that the verb can occupy in the negative construction will emerge as the discussion progresses.

3.3. The past tenses

There are four past tenses in Bafut marking the immediate past, today past, yesterday past and remote past. Each of these forms is marked by a separate segmental morpheme and, variations in the form, determined by semantic factors and dialectal differences, are attested.

## A. Immediate past

The immediate past (labelled P0) is used to denote events that have just taken place. Its meaning overlaps with that of the perfective present described immediately above in showing the completed nature of the event. However, whereas the immediate past focuses on the immediacy of the completed event, the perfective present focuses on the perfective nature or completive aspect of the action. In other words, the immediate past focuses on the nearness of the completed event to the moment of speaking with the result that the action is still "fresh" or felt. This corresponds, in a sense, to what McCawley (1971) termed the *Hot News Perfect*. On the other hand, the perfective present simply indicates that the action was completed without much regard to the result of the completed action vis-à-vis the moment of speaking. The immediate past tense is marked by two elements: (i) a LL replacive tone pattern which replaces the underlying tones of the verb stem or negative marker (if it is present), and (ii) a verb suffix  $m\hat{\sigma}$  which functions mainly to mark the completive aspect. In the following examples, the replacive LL tone pattern of the immediate past has replaced the underlying HHĤL and HĤL pattern of the verbs.

- (12) a. kwímáŋkờ 'ờ tsờ 'ờtìmá mîndáŋ mí mfáŋ mjâ. kwímáŋkờ 'ờ à tsó 'ótô-mô mì-ndôŋ m-í m-fôŋ mj-á Tortoise SM remove+P0 6-horns 6-AM 9-bull 6-the "Tortoise has pulled off the horns of the bull."
  - b. *ntwílàà wá ʒwìtìmó mfö bìsíŋ wâ.*n-twí àlàà w-á à ʒwítô-mô m-fô L bì-síŋ w-á
    1-blacksmith 1-the SM kill+P0 1-chief AM 2-birds 1-the
    "The blacksmith has killed the chief of the birds."

In the negative conjugation, the immediate past takes the negative marker  $b\acute{u}r\acute{t}t$  which literally means "not yet". The presence of this negative marker excludes the occurrence of the

verbal suffix  $-m\hat{\sigma}$  and the LL replacive tone of the immediate past. As usual, the negative marker pushes the verb to sentence-final position.

- (13) a. kàá kwímáŋkò'ò bùrítí míndóŋ mí mfóŋ mjá tsó'ótò.
  kàâ Kwímáŋkò'ò à búrítí mì-ndôŋ m-í m-fôŋ mj-á tsó'ótô
  Neg Tortoise SM Neg+P0 6-horns <sup>6-AM</sup> 9-bull 6-the remove
  "Tortoise has not yet pulled off the horns of the bull."
  - b. kàá ntwílàà wá bùrítð mfð bìsíŋ wá ʒwítð.
    kàâ n-twílàà w-á à búrítí m-fð L bì-síŋ w-á ʒwítð Neg 1-blacksmith the SM Neg+P0 <sup>1-chief 1-AM</sup> 2-birds 1-the kill "The blacksmith has not yet killed the chief of the birds."

The surface final low tone on the verbs in these examples is a consequence of the general intonation pattern in Bafut which tends to drop towards the end of the utterance (except of course in questions where the intonation rather rises). Also notice that, as pointed out above, the verbs surface without the aspectual element  $-m\hat{\sigma}$ . The absence of this morpheme is expected since the morpheme indicates that an event is completed, but negation, by its very nature, implies that the event has not taken place.

## B. Today past

The Today Past tense (P1) is used to designate actions that took place earlier in the same day, i.e. the day of speaking. It is morphologically marked by  $I_i$  (or its dialectal variant  $n_i$ ) which precedes the verb. This morpheme provokes the occurrence of a homorganic nasal consonant prefix on the initial syllable of the following verb. This may suggest that the today past tense marker historically developed from a verb given that in a context where verbs occur in a series, the first verb in the sequence often occasions the occurrence of a homorganic nasal prefix on following verbs. By the way, some speakers use the verb  $y i r \hat{\sigma}$  "make/do" to mark the today past in Bafut. Following are examples of the use of the immediate past tense.

(14) a. à lí mbóó ndá nì tì.

à	lí	N-bóð	n-dâ	nì	ì-tì
He	P1	N-build	9-house	with	8-sticks
"Не	built	a house wi	th wood (	(today	')."

b. à lí ntú 'ú ŋkxì múm òtóò.

à	lí	N-tú'û	<u>ŋ-kxì</u>	múm	à-tớờ
He	P1	N-fetch	1-water	inside	7-calabash
"Не	fetcl	ned water in	a calaba	sh (toda	ay)."

c. à lí ŋkáŋ mbà mbó tàâ.

à	lí	N-káŋô	m̀-bà	á	m-bó	tàâ
He	P1	N-fry	9-meat	Prep	9-hands	father
"Не	frie	ed meat for	father (	(today)	.,,	

d. à yìrí ntú 'û ŋkxì múm àtáà

à vìrô N-tú'û ỳ-kxì mûm à-tớờ He make/do N-fetch 1-water inside 7-calabash "He fetched water in a calabash (today)." The P1 tense marker has an alternative form which differs in the tone. Whereas the regular P1 form discussed immediately above bears a high tone, the alternative form  $I\hat{f}$  bears a falling tone. The alternative  $I\hat{f}$  is used to mark once-in-a-day actions/events. That is, actions which, once carried out, do not need to be repeated on the same day. Thus, if this form is used in (14b) for instance, it means that "he has already fetched water in a calabash (and there is no reason for him to do so again)".

In the negative conjugation, the today past tense employs the post subject negative marker  $w\dot{a}'\hat{a}$  which has a dialectal/stylistic variant  $k\dot{f'}\hat{a}$ . The once-in-a-time P1 marker introduces a homorganic nasal consonant on the following negation marker. As in the case of the other tenses, the inclusion of the negative morpheme causes the verb to be realised in sentence-final position.

(15)	a.	kàâ l¥	kàâ l¥ wá'ǎ mbà mbó tàá káŋô.									
		kàâ	à	lí	wá'á	m-bà	á	m-bó	tàâ	káŋô		
		Neg	he	P1	Neg	9-meat	Prep	10-hands	1-father	fry		
		"He did	l not	t fry	meat for	father (	today)	·''				

- b. kàá lậ ŋwá'à mbà mbó tàá káŋô.
  kàâ à lậ N-wá'â m-bà á m-bó tàâ káŋô
  Neg he P1 N-Neg 9-meat Prep 10-hands 1-father fry
  "He did not fry meat for father (Lit. he has not yet fried meat as he usually does)."
  - c. kàâ yìrí wá 'á ŋkxì múm ótóó tú 'ú.
    kàâ à yìrô wá 'á ŋkxì múm à-tóò tú 'ù Neg he make Neg 1-water inside 7-calabash fetch "He did not fetch water in a calabash (today)."
- d. kàâ yìrí kí í ŋkxì múm àtáá tú 'û.
  kàâ à yìrô kí í ŋ·kxì múm à-táô tú 'ù
  Neg he make Neg 1-water inside 7-calabash fetch "He did not fetch water in a calabash (today)."

In the negative constructions, the tense morpheme provokes an initial homorganic nasal consonant on the following negative marker only if the tense morpheme marks *Once-in-a while* events (cf. 15b). Where the tense morpheme marks a simple regular event which occurred earlier on the day of speaking, the homorganic nasal consonant does not appear.

Continuous action in the today past is marked by a high tone in the positive conjugation and by the morpheme  $k\dot{a}$  in the negative conjugation. The high tone aspectual morpheme in the positive conjugation is realised on the subject of the sentence or on the SM while the segmental morpheme is generally inserted immediately before the verb.

(16) a. *á lì ntú 'ú ŋkxì múm òtóò.* 

á lì n-tú'ú ŋ-khì múm à-tớð He+Asp P1 N-fetch 1-water inside 7-calabash "He was fetching water in a calabash (earlier today)."

b. kàá lí wá 'á ŋkxì ká ntú 'ú múm òtóò.

kàâ à lí wá'â ỳ-kxì kà n-tú'û múm à-tớờ Neg he P1 Neg 1-water Asp N-fetch inside 7-calabash "He was not fetching water in a calabash."

c.	kàá lí wǎ'á ŋkxì múm										
	kàâ	à	lí	wá'â	ŋ-kxì	múm	à-tớờ	ká	n-tú'û		
	Neg	he	P1	Neg	1-water	inside	7-calabash	Asp	N-fetch		
	"He w	vas no	ot fet	ching wa	ater in a c	alabash	.,,				

With the inclusion of the aspectual marker in the negative conjugation, the verb has the option of occurring after the object (16b) or moving to sentence-final position (16c). In the later case, the verb moves along with the aspectual marker.

#### C. Yesterday past

The Yesterday past tense (labelled P2) is used to describe actions/events occurring or situations existing yesterday, last week, last month or last year. It is marked by the morpheme ki and the replacive tone pattern LH on both L and H tone verbs. In the examples below, the underlying tone pattern of the verb is provided in order to highlight the effect of the P1 replacive tone pattern.

(17)	a.	HHL tone pattern
		NO 2111 1201

*mfð wá kì kwètô bù 'ù jâ.* m-fð w-á à kì kwétô à-bù 'ù j-á 1-chief 1-the SM P2 help 7-slave 7-the "The chief helped the slave."

- b. HL tone pattern *mfð wá kì kèć mìlù'ù mjâ.* m-fð w-á à kì kéè mì-lù'ù mj-á 1-chief 1-the SM P2 filter 6-palm wine 6-the "The chief filtered the palm wine."
- c. LfIL tone pattern *mfð wá kì lìntó mú wâ.* m-fô w-á à kì lìntô m-û w-á 1-chief 1-the SM P2 look after 1-child 1-the "The chief looked after the child."

The time adverbials *j55* "yesterday", *ŋgjà* "last week" and *fìí lòò* "last year" can be used in today past tense constructions to specify the time of the action/event/situation relative to the moment of speaking.

The today past tense also has an alternative form which marks events which do not need/have to be repeated. This alternative form bears a falling contour tone and its use occasions the insertion of a homorganic nasal consonant on the following verb. The use of this alternative form is illustrated in the (c) example repeated below.

c'. mhô wá kî nlíntó mú wâ.
m-fo w-á à kî N-lìntô m-û w-á
1-chief 1-the SM P2 N-look after 1-child 1-the
"The chief already took his turn in looking after the child (he does not need to do so again)."

In the negative conjugation, the yesterday past tense employs the post subject negative marker  $w\dot{a}'\hat{a}$  or its dialectal/stylistic variant  $k\dot{f}'\hat{f}$ . As in the case of the other tenses discussed above, the inclusion of the negative morpheme pushes the verb to sentence-final position as shown below.

18 a. *kàá mfð wá kì wá 'à mú wá lìnt*ð.

kàâ m̀-fɔ̂ w-á à kì wá'â m-û w-á lìntɔ̂ Neg 1-chief 1-the SM P2 Neg 1-child 1-the look after "The chief did not look after the child."

b kàá mfð wá kî wá 'à mú wá lìntð.

kàâ  $\hat{m}$ -fð w-á à k $\hat{t}$  wá'â m-û w-á lìntð Neg 1-chief 1-the SM P2 Neg 1-child 1-the look after "The chief did not take his turn to look after the child."

Continuous actions and events in the yesterday past tense are marked by an aspectual marker si positioned between the tense marker and the verb in positive conjugations and between the tense marker and the post subject negative morpheme in negative conjugations. In the positive conjugation, the high tone of the aspectual marker spreads rightward onto HH and HL tone verbs and may extend onto the first syllable of the object noun.

j-á

7-the

(19) a. HHL tone pattern *mf3 wá kì sí kwétá bù'ù jâ* m-f3 w-â á kì sí kwétâ à-bù'ù 1-chief 1-the SM P2 Asp help 7-slave

> "The chief was helping the slave." b. HL tone pattern mfð wá kì sí kéé mílù'ù mjâ. m-fò w-á à kì SÍ mì-lù'ù mj-á kέè 1-the 1-chief SM P2 Asp filter 6-palm wine 6-the "The chief was filtering the palm wine." c. LHL tone pattern mhà wá kì sí lìntó mú wá.

m̀-fɔ̀ w-á à kì SÍ lìntô m-û w-á 1-chief 1-the SM P2 Asp look after 1-child 1-the "The chief was looking after the child."

- (20) a. kàá mfờ wá kì sí wá á mú wá lìntờ.
  kàâ m-fờ w-á à kì sí wá â m-û w-á lìntô
  Neg 1-chief 1-the SM P2 Asp Neg 1-child 1-the look after
  "The chief was not looking after the child."
  - b. kàá mfờ wá kì sí wá 'à ní mú wá lìntờ. kàâ SÍ m̀-fɔ̀ w-á à kì wá'â nэ́ m-û w-á lìntô 1-chief 1-the SM P2 Part. 1-child 1-the look after Neg Asp Neg "The chief was not looking after the child."

As the example in (20b) shows, the particle ni can be inserted after the negative morpheme. The role of nj in these contexts is not immediately clear.

## D. Remote past

The remote past tense (P3) is used to describe events and actions that took place or situations that occurred in the distant past. It is marked by the morpheme  $l \not\in$  which, like the today past

tense marker, provokes the occurrence of a homorganic nasal consonant on the following verb stem.

(21) nù nìyáá wâ lé nnó ndôn mìlù 'ù tsí 'í jù.

 $\eta$ -ù nì-yáà w-á à lé N-nô ǹ-dôŋ L mì-lù'ù tsí'í jù 1-person 5-visit 1-the SM P3 N-drink <sup>9-Calabash 9-AM</sup> 6-palm wine only him "The visitor drank a calabash of palm wine alone (a long time ago)."

The remote past tense can also be employed to describe a state which was characteristic of a person or a society in the distant past and which no longer obtains at the moment of speaking.

(22) a. *ŋù bàŋ wá lé mbín ntfá mbô.* 

ŋ-ù bàŋ w-á à lé N-bín= 1 N-t à m-bô 1-person red 1-the SM P3 N-dance N-pass 10-hands "The white man was an excellent dancer."

b. bìfíí lé njàrì ntſá mbô.
bì-fíí bí lé N-jàrô N-tſǎ m̀-bó
2-Bafut SM P3 N-steal N-pass 10-hands
"The Bafuts of long ago used to steal a lot."

Again, like the today and yesterday past tenses, the remote past tense has an alternative form  $l\hat{\epsilon}\hat{\epsilon}$  whose presence occasions the insertion of a homorganic nasal consonant on the following verb. This alternative form is used to mark once-in-a-life time actions/events. That is, actions/events which, by their very nature, can only occur once in life (23a) or events/actions which constitute a feat and so are not likely to occur again in a person's life time (23b).

(23) a. mú yù léê ntsớn ndờó jî.

m-ú γ-ù à léê N-tsòŋô n-dòò j-ì
1-child 1-this SM P3 N-circumcise 1-penis 1-his
"This child had had himself circumcised (so he is ripe for marriage)."

b. mfð jîmbìì wá léê ŋkó náâ ŋgwjè nî mbó ŋé'ê.
m-fð jì-mbìì w-á à léê N-kô ø-nààŋgwjè ní m-bô ŋé'ê
1-chief 1-former 1-the SM P3 N-catch 1-leopard with 10-hands empty
"The former chief had killed a leopard with bare hands (a long time ago)."

The remote past tense employs the post subject negative particle  $w\dot{a}'\hat{a}$  which, as usual, pushes the verb to sentence-final position (24a-b). Continuous action in this tense is marked by the aspectual marker  $s\dot{t}$  positioned between the tense marker and the verb in positive conjugations and between tense marker and the post subject negative morpheme in negative conjugations (25a-b).

(24) a. kàá mfờ wá lé wá ả ndôŋ mìlù ù tsí ỉ jù nô. kàâ m-fờ w-â à lé wá â n-dôŋ mì-lù ù tsí ỉ jù nô Neg 1-chief 1-the SM P3 Neg 9-calabash 5-palm wine only hi drink m
"The chief did not drink a calabash of palm wine alone."
b. kàá mú yù léê ŋwá ả ndờá jí tsáŋð.

kàâ m-û γ-ù à léê N-wá'â h-dèè j-î tsèŋê

Neg 1-child 1-this SM P3 N-Neg 9-penis 9-his circumcise "This child has never had himself circumcised (so he cannot get married)."

- (25) a. mhf jímbi wá lé sí nó ndôn milù ù tsí í jù. m-fð iì-mbìì w-á à lέ Sí nô n-dôn L mì-lù'ù tsí'ì jù 1-chief 1-former 1-the SM P3 As drink 9-calabash 9-AM 6-palm wine only him p "The former chief used to drink a calabash of palm wine alone."
  - b. kàá mfð wá lé sí wá'á ndôŋ mìlù'ù tsí'í jù nô.

kàâ m̀-fɔ̀ w-á à lé sí wá'â ǹ-dɔ̂ŋ L mì-lù'ù tsí'ì jù nô Neg 1-chief 1-the SM P3 Asp Neg <sup>9</sup>-calabash 9-AM 6-palm wine only him drink "The chief did not use to drink a calabash of palm wine alone."

With the introduction of the aspectual marker, the following verb (in the positive conjugation) or the post subject negative particle (in the negative conjugation) no longer bears the initial homorganic nasal consonant. The use of the homorganic nasal consonant is optional if the once-in-a-lifetime tense marker is used.

#### 3.4. The future tenses

Future time in Bafut is divided into four parts marking events and actions that will occur or situations that will exist in the future. The future time units marked are: the simple future (F0), today future (F1) tomorrow future (F2) and remote future (F3). Each of these time units is morphologically differentiated from the other and each provokes a different type of reaction in positive and negative conjugations.

## A. The Simple Future

The simple future is the unmarked future tense in the sense that it is used to describe future events/actions when the time is not specified. In this respect, it could also be referred to as the general future. The simple future is marked by the morpheme  $k\dot{a}$  which is normally positioned between the subject and the verb if no adverbial element is present. If an adverbial is present, the tense marker immediately precedes it.

(26) a.	bàŋgjè b	angje bjá ká lígí mínsoð.							
	b-àŋgjè	bj-á	bí	ká	lígô	mì-nsòò			
	2-women	2-the	SM	F0	cultivate	6-farms			
	"The won	nen will	culti	vate tl	he fields."	,			

b.	ìngwiini a	lzá ká l	b <i>ŭ 3ì</i> .							
	ŋ-gwììnì	dz-á	dz-í	ká	bŭ	3ľ				
	10-locusts	10-the	10-	F0	again	come				
			SM							
	"The locusts will come again."									

Although the time of the event/action marked by F0 is unspecified, it is hardly used to describe events which have the potential of occurring in the very distant future. Thus, although we do not know when the locusts will return in (26b), the context leads one to expect them the following year or in a few years time and not say after a decade or a century.

In the negative conjugation, the simple future tense employs the same negative markers as the past tenses and the presence of the negative morpheme causes the same word order changes as noticed with the past tenses.

(27) a. kàá bàŋgjè bjá ká wá 'à minsòò lígô.

kàâ b-àŋgjè bj-á b-í ká wá'á mì-nsòò lígô Neg 2-women 2-the 2-SM F0 Neg 6-farms cultivate "The women will not cultivate the fields."

b. kàá ŋgwììnɨ dʒá ká wá 'á bù nʒí.
kàâ ŋ-gwììnɨ dʒ-á dʒí ká wá 'â bǔ n-ʒĭ Neg 10-locusts 10-the SM F0 Neg again come "The locusts will not come again."

The presence of the deficient verb  $b\check{u}$  in (27b) provokes the occurrence of a homorganic nasal consonant on the following verb.

#### B Today future

The today future tense (F1) is marked by the simple future tense morpheme  $k\dot{a}$  and another morpheme  $l\dot{t}$  which specifies F1 occurrences. A stylistic/dialectal variant of this morpheme is  $\gamma i r \hat{\sigma}$  whose form is identical with that of the verb  $\gamma i r \hat{\sigma}$  "make/do". The today future tense is used to express actions and events that will take place or situations that will occur later on the same day, that is, the day of speaking.

(28) a.	bàŋgjè b	ojá kál	í lígi	í mînsò	ò.	
	b-àŋgjè	bj-á	bí	kálí	lígô	mì-nsòò
	2-women	2-the	SM	F0+F1	cultivate	6-farms
	"The wor	nen wi	ll cu	ltivate tł	ne fields (	later today)."

b. *ŋgwììnì dʒá kálí bǔ ʒì.*ŋ-gwììnì dʒ-á dʒ-í kálí bǔ ʒĭ
10-locusts 10-the 10-SM F0+F1 again come
"The locusts will come again (later today)."

Due to automatic lowering effects, the H on F1 li is realised almost as a mid tone while the preceding H on ka remains almost as high as that on the preceding d3i.

In the negative conjugation, the today future tense behaves exactly like the simple future in employing the same negative markers and causing the same word order changes (29a). Continuous action in this tense is marked by the morphemes  $k\vec{i}$  in positive conjugations (29b) and  $k\hat{a}$  in negative conjugations (29c-d).

- (29) a. kàá bàŋgjè bjá kálť wá à mínsòò lígò.
  kàâ b-àŋgjè bj-á b-í kálí wá â mì-nsòò lígô
  Neg 2-women 2-the 2-SM F0+F1 Neg 6-farms cultivate
  "The women will not cultivate the fields (later today)."
  - b. bàŋgjè bjá kálî kí lígí mînsòò.
    b-àŋgjè bj-á b-í kálí kí lígô mì-nsòò
    2-women 2-the 2-SM F0+F1 Asp cultivate 6-farms
    "The women will be cultivating the fields (later today)."
  - c. kàá bàŋgjè bjá kálť wá à mînsòò ká nlígô.
    kàâ b-àŋgjè bj-á b-í kálí wá â mì-nsòò ká N-lígô

Neg 2-women 2-the 2-SM F0+F1 Neg 6-farms Asp N-cultivate "The women will not be cultivating the fields (later today)."

d. kàá bàŋgjè bjá kálť wá'à kà nlígí mînsòò.
kàâ b-àŋgjè bj-á b-í kálí wá'â kà N-lígô mì-nsòò
Neg 2-women 2-the 2-SM F0+F1 Neg Neg N-cultivate 6-farms
"The women will not be cultivating the fields (later today)."

We notice that in the negative conjugation, with the inclusion of the aspectual marker, the verb has the option of remaining in situ or moving to sentence-final position. When the verb remains in situ, the aspectual marker  $k\dot{a}$  bears a low tone. In daily speech, the option with the verb in sentence-final position is more frequent than the one with the verb in situ.

#### C. Tomorrow future

The Tomorrow Future tense (F2) is marked by a combination of the simple future tense morpheme  $k\dot{a}$  and the morpheme  $l\dot{o}$  which specifies F2 events. Although the form of the today future marker is identical to that of verb  $l\dot{o}$  "leave, go away", there is no independent evidence that one is derived from the other. The tomorrow future tense is used to describe actions and events that are expected to take place or situations that will occur tomorrow, next week, next month or next year. The LH tone of the F2 morpheme is replaced by the H of the F0 morpheme and a subsequent downdrift effect is felt.

(30) a. nàà mítsó'ó káló bósí bós bjâ.
n-àà mì-tsó'ò d<sub>3</sub>-í kálŏ bósô b-óò bj-á
10- 9-wild 9-SM F0+F2 frighten 2-children 2-the animals
"Wild animals will frighten the children (tomorrow, next week/month/year)."

b.	bìsòrì b	já káló	í fí'í ni	tíi jí.					
	bì-sòrì	bj-á	b-í	kálŏ	fí'í	n∙t <del>î</del> i	j-ì		
	2-witches	2-the	2-SM	F0+F2	remov	e 1-heart	1-his		
	"The v	witches	will	take	out	his/her	heart	(tomorrow,	next
	week/mo	onth/yea	ar)."						

The time adverbials: *j55 "tomorrow"*, *ŋgjà "next week"*, *fìí sáŋ "next month" and fìí lòò "next year"* are employed, where necessary, to specify the expected time of the occurrence of the event, action or situation.

The behaviour of the tomorrow future tense in negative conjugations is identical to that of the today future tense in terms of the negative morphemes employed and effects on word order. Continuous action is also marked by ki in positive conjugations and by ki in negative conjugations.

(31) a.	kàá nàà mítsə́ 'ə́ káló wá 'á bɔ́ɔ́ bjá bósə̀.									
	kàâ	n-àà	mì-tsə́'ə̀	dz-í	kálŏ	wá'â	b-óð	j-á	bósâ	
	Neg	10-animals	10-wild	10-SM	F0+F2	Neg	2-children	2-the	frighten	
	"Wild	l animals wi	ill not frighte	en the c	hildren	(tomorrow	v, next wee	k/mon	th/year)."	

b.	nàà mítsa	5'ó káló kí	bósí ba	óó bjâ.				
	n-àà	mì-tsə́'ə̀	d3-í	kálŏ	kí	bósâ	b-śờ	bj-á

10-animals 10-wild 10-SM F0+F2 Asp frighten 2-children 2-the "Wild animals will be frightening the children (tomorrow, next week/month/year)."

- c. kàá nàà mítsó'ó káló wá'à bóó bjá ká mbósó. mitsá'à dzí kálo kàâ wá'â N-bós n-àà b-śż bj-á ká 10-the Asp N-frighten Neg 10-animals wild SM F0+F2 Neg 2-children "Wild animals will frightening children (tomorrow, not be the next week/month/year)."
- d. kàá nàà mítsə 'ə´ káló wá 'à kà mbósí bɔ́ɔ´ bjâ. kàâ n-àà mì-tsə́'> dz-í kálŏ wá'â kà N-bós bi-á b-śà 10-wild 10-SM F0+F2 Neg Neg 10-animals F0 N-frighten 2-children 2-the "Wild animals will not be frightening the children (tomorrow, next week/month/year)."

#### D. The remote future

The simple future tense marker  $k\dot{a}$  combines with the morpheme  $j\dot{i}$  to mark the remote future (F3) in Bafut. This morpheme  $j\dot{i}$  is probably derived from the verb  $z\dot{i}$  'come' whose dialectal variant is  $j\dot{i}$ . The remote future tense is used to describe events and actions that are expected to take place or situations that are expected to occur some time in the distant future.

- (32) a. bóó kájĭ dhí'ítí bítàá bjáà
  b-óò b-í kájĭ dhí'ítô bì-tàâ bj-áá
  2-children 2-SM F0+F3 advice 2-fathers 2-their
  "Children shall advice their fathers (some years to come)."
  - a. bàŋgjè kájǐ jó'ó mbáŋnà.
    b-àŋgjè b-í kájĭ jó'ô m-báŋnà
    2-women 2-SM F0+F3 marry 9-men
    "Women shall marry men (some years to come)."

With regard to negation, the behaviour of the remote future tense again parallels that of the other future tenses in terms of the negative morphemes employed and effects on word order. Continuous action is also marked in the same way by ki in positive conjugations and by ki in negative conjugations.

#### 4. The Conditional mood

The conditional mood in Bafut describes a *condition-consequence* relation in which one proposition results if another holds. The consequence clause generally follows the condition clause although some speakers may decide to place the consequence clause before the condition clause for stylistic effects. The conditional mood interacts with tense and negation in very interesting ways to mark open, hypothetical, counterfactual and concessive conditionals. Because the purpose of this section is simply to show the interaction between mood and tense, we will use only open conditionals for illustration reserving a more detailed discussion of the other types of conditionals for later. The conditional mood has three markers: (i)  $mb \delta \dots b \delta \eta$  "if...then", (ii)  $b \delta \dots b \delta \eta$  "if...then" and (iii)  $b \epsilon \epsilon$  "if". The initial nasal in the form  $mb \delta \dots b \delta \eta$  "if...then" is not the same homorganic nasal which we find in verbs that occur in a series. The marker  $b \delta$  has an alternant  $b \delta a$  which is derived from  $b \delta \dots b \delta \eta$  is used in the indefinite present, past and future tenses,  $mb \delta \dots b \delta \eta$  is used in the present and future tenses only.

#### A. The indefinite present

The indefinite present tense employs the conditional markers  $mb \neq ... b \neq \eta$  and  $b \neq ... b \neq \eta$  to describe an "if...also" relation in which if the proposition in the antecedent clause (the condition clause) holds then that in the second clause (the consequence clause) also holds. The two markers have different distributions but the meaning is the same. In both uses,  $b \neq \eta$  introduces the consequence clause but  $mb \neq \eta$  precedes the subject while  $b \neq \eta$  follows the tense marker or the subject (marker) if tense is marked by tone.

- (33) a. mà bá kàŋ bâŋgjè bóŋ ò kí ŋkàŋà.
  mà bá kàŋâ b-àŋgjè bóŋ ò kí N-kàŋâ
  I if like 2-women then you also N-like
  "If I like women, then you also do."
  - b. mbð mð kóŋ bâŋgjê bóŋ ô kí ŋkôŋð.
    mbó mð kôŋô b-àŋgjê bóŋ ô kí N-kôŋô if I like 2-women then you also N-like "If I like women, then you also do."

Notice that the presence of the particle  $k \neq$  "also" provokes the occurrence of a homorganic nasal consonant on the following verb, an indication that this particle could have derived from a verb or that it belongs to the category of verbs (i.e. it is a verbal element).

In the negative conjugation, two negative markers  $s\hat{i}$  and  $t\hat{u}\hat{u}$  or its variant  $ts\hat{u}\hat{u}$  are used in the consequence and antecedent clauses respectively. The presence of both negative markers pushes the verb to sentence-final position although this is not obvious in the consequence clause since the object is usually omitted. The sentence-initial negative marker  $k\hat{a}\hat{a}$  can optionally be used only in the consequence clause. It is possible to negate both clauses or just one of them. We illustrate negation of both clauses.

- (34) a. mà bá túú bâŋgjě kàŋ bóŋ (kàá) ò sì kí ŋkáŋá. bá túú b-àngjè kònô bón (kàá) kí mà ò SÌ N-kòŋâ if Neg 2-women like then N-like I Neg you Neg also "If I do not like women, then you do not also."
  - b. mbá mà túú bâŋgjě kòŋ bóŋ (kàá) ò sì kí ŋkóŋá. má túú b-àŋgjè kờŋô mbà bóŋ (kàá) N-kòŋô ò SÌ kí Neg 2-women If I like then Neg you Neg N-like also "If I do not like women, then you do not also."

#### B. The Past tenses

The past tenses employ only the marker  $b \neq ... b \neq \eta$  in both positive and negative conjugations. In both conjugations,  $b \neq \eta$  follows the tense marker while  $b \neq \eta$ , as usual, introduces the consequence clause. We use the today past tense to illustrate.

(35) a. mhí li bó kéé mílu'ù mjá bón ndongárí wá yèé tsân.

lí bý kέê mf<sup>3</sup> à mìlù'ù mjâ bóŋ ndòngárð yèê á wâ à àtsâŋ chief SM P1 if filter palm wine the then messenger prison the SM go to

"If the chief had filtered the palm wine, the messenger would have gone to prison."

b. mhí li bó túú mhlu 'ù mjá kéé bón ndongári wá vie tsân. mjâ mfd à lí bá túú mìlù'ù kέê bón hdòngárð à yéê á àtsâŋ if Neg palm wine the filter then messenger SM go to prison chief SM P1 "If the chief had not filtered the palm wine, a messenger would have gone to prison."

Notice that in both conjugations, the P1 tense marker no longer provokes the occurrence of a homorganic nasal consonant on the following verb or negative marker due to the presence of the mood marker (compare these examples with those in (14) and (15) where P1 regularly provoked the occurrence of a homorganic nasal consonant on the following verb or negative marker. This observation is also true of the P3 tense marker which, like P1, provokes a homorganic nasal on the following verb or negative marker.

#### C. The future tenses

The future tenses employ all three conditional markers:  $mb \delta ... b \delta g$  "if...then",  $b \delta ... b \delta g$  "if...then" and  $b \epsilon \epsilon$  "if". The use of these conditional markers has interesting consequences on the form of the future tense marker. When  $mb \delta ... b \delta g$  and  $b \delta ... b \delta g$  are used, the general future tense marker  $k \delta i$  is never used in the antecedent clause where only the specific markers l f,  $l \delta$  and j f are allowed. On the other hand,  $k \delta i$  is allowed in the consequence clause where l f,  $l \delta$  and j f are only allowed when the proposition in the consequence clause is expected to take place later than the time specified in the antecedent clause. When the third conditional  $b \epsilon \epsilon \epsilon$  is used in the antecedent clause, the consequence clause has no tense marking. We illustrate the use of these conditional markers with the F1 tense marker. It should however be noted that whatever is said of F1 is also true of F2 and F3.

- (36) a. nìbà 'à bó lǐ zhì bóŋ nì ká yèé ndânwì.
  nìbà 'à à bó lí zhì bóŋ nì ká yèé á ǹ-dânwì
  Niba SM if F1 come then you(pl) F0 go to 9-church "If Niba comes, then you will go to church (on the same day)."
  - nìbà'à à bý lí bón nì káló yèé á h-dânwì ЗĬ Niba F1 come then you(pl) SM if F2 9-church go to "If Niba comes, then you will go to church (the following day)."
  - c. mbá nìbà 'à lí nʒì bóŋ nì ká yèć ndânwì. mbý nìbà'à à lí n-3ľ bóŋ nì n-dânwì ká vèé á Niba SM F1 N-come then you(pl) F0 go If to 9-church "If Niba comes, then you will go to church (on the same day)."
  - d. béé nìbà 'à lí nʒì nì yéé ndânwì. béé nìbà'à á lí nì yèé á n-dânwì n-zĭ If Niba SM F1 N-come you(pl) go 9-church to "If Niba comes, you go to church. (the same day)"

The example in (36a) illustrates the very general and common situation where  $k\dot{a}$  is allowed in the consequence clause but not in the antecedent clause while (36b) shows that the use of the specific marker  $l\dot{o}$  in the consequence clause imposes the condition that the action in this clause can only take place later than the time in the antecedent clause. The sentences in (36c) and (36d) illustrate the use of  $mb\delta...b\delta\eta$  and  $b\epsilon\epsilon$  but more important, they introduce another interesting issue. In these examples, the verb takes a homorganic nasal consonant which is not present on the verbs in either (36a-b) or in any other construction where  $mb\delta...b\delta\eta$  has been used so far. This homorganic nasal consonant will shift to the negation marker if it is introduced as in (37b-c). It therefore seems to be the case that in these examples, the homorganic nasal is triggered by the markers  $mb\delta$  and  $b\epsilon\epsilon$  but not  $b\delta$ .

(37) a. nìbà'à bó lǐ túú ʒì bóŋ nì ká yèć ndânwì túú <sub>3ľ</sub> n-dânwì nìbà'à à bá lí bón nì ká vèé á Neg come then Niba SM if F1 vou F0 9-church go to "If Niba does not come, you will go to church." b. mbá nibà 'à li ntúú zì bón ni ká yèé ndânwì lí n-túú <sub>3</sub>ĭ mbź nìbà'à à bón nì ká yèé n-dânwì á If Niba SM F1 N-Neg come then you F0 9-church go to "If Niba does not come, you will go to church." c. béé nìbà 'à lí ntúú ʒì nì yèé ndánwì. béé nibà'à á lí n-túú <sub>3ľ</sub> γÈέ á n-dânwì nì

SM F1 N-Neg come you(pl)

"If Niba does not come, you go to church."

This situation might suggest that there are two forms of the future F2 marker in the language. While one of these forms is selected by the conditional markers  $b \dot{\epsilon} \dot{\epsilon}$  and  $mb \dot{\epsilon}... b \dot{\epsilon} \eta$ , the other is used elsewhere.

go

to

9-church

#### 5. The Subjunctive mood

if

Niba

The subjunctive mood is used with verbs of intending, desiring, liking, etc. in constructions which roughly correspond to the "final clause" construction in Latin. In this mood, only two tenses are generally recognised: the present and the future. Although the first is commonly called the "present", it has a future intent and for that reason, it is termed the "present-future". The Bafut subjunctive is marked by either  $t\acute{a}$  or  $b\acute{o}\eta$  positioned immediately before the subject. The use of the  $t\acute{a}$  variant gives the utterance an imperative interpretation although the imperative force is not as strong as in ordinary imperatives. The use of  $b\acute{o}\eta$  on the other hand has an advisory connotation; a subtle imperative which does not really come across as a command. The examples in (38) and (39) illustrate the use of  $t\acute{a}$  and  $b\acute{o}\eta$  respective. In each case, the (a) and (b) examples show the subjunctive (SUB) initiating the utterance in the present-future and future tenses while the (c) and (d) examples show the subjunctive in a subordinate clause.

(38) a. tá bò yéé mbóŋ ntôŋ yá lwí.

tá bò γὲέ mbôŋ n-tôŋ γ-à ɨ lwǐ SUB they go before 1-neck 1-my SM bitter "Let them go before I get angry."

b. tá bò ló ŋyèé jóó nlóŋmó mbàŋ lóô.

tá	bò	ló	Ν-γὲέ	á	jóð	nlóŋmź	m̀-bàŋ	Í	lóô
SUB	they	F2	N-go	Prep	tomorrow	because	rain	SM	fall
"Let 1	them g	go to	morrow	becau	se it is rair	ning."			

c. tàá wá kì ∫wǒŋ mó tá bò γéê.

ø-tàâ w-á à kì  $\int w \delta \eta \hat{g}$  mớ tâ bò yèế 1-father 1-the SM P2 say that SUB they go "The father said that they should go."

d. tàá wá kì ſwǒŋ mó tá bò ló ŋyèé jóò.

ø-tàâ w-á à kì  $\int w \delta \eta \beta$  mó tá bò ló N-yèć á jób 1-father 1-the SM P2 say that SUB they F2 N-go Prep tomorrow "The father said that they should go tomorrow/the following day."

lóò

fall

(39) a. bóŋ bó yéé mbôŋ ntǒŋ yá lwí.

bóŋ bó yèć mbóŋ n-tôŋ y-à  $\hat{t}$  lwĭ SUB they go before 1-neck 1-my SM bitter "It is advisable that they go away before I get angry."

- b. bóŋ bó ló ŋyèć jóó nlóŋmó mbàŋ lóó
  bóŋ bó ló N-yèć jóò nlôŋmó mbàŋ <sup>f</sup>
  SUB they F2 N-go tomorrow because rain SM
  "It is advisable that they go tomorrow because it is raining."
- c. tàá wá kì ſwǒŋ má bóŋ bó yéè. w-á à kì ſwóŋâ má bón bó γÈέ ø-tàâ 1-father 1-the SM P2 sav that SUB them go "The father advised that they should go."
- d. tàá wá kì ſwǒŋ mó bóŋ bó ló ŋyèé jóò.

ø-tàâ w-á à kì  $\int w \delta \eta \delta$  mớ bón bó ló N-yèć á jób 1-father 1-the SM P2 say that SUB they F2 N-go Prep tomorrow "The father advised that they should go tomorrow/the following day."

Notice the presence of the homorganic nasal consonant on the verb following the F2 tense marker. Recall that this homorganic nasal never occurred in any regular future tense.

In the negative conjugation the  $t\dot{a}$  subjunctive takes the negative marker  $t\dot{u}\dot{u}$  positioned between the subject and the verb. The presubject negative particle  $k\dot{a}\hat{a}$  is completely excluded from this construction. The  $b\dot{o}\eta$  subjunctive on the other hand takes both the optional presubject negative marker  $k\dot{a}\hat{a}$  and the post-subject marker  $s\dot{f}$  but not  $t\dot{u}\dot{u}$ .

(40) a. *tá bò túú yèè*.

tá bò túú yèé SUB they Neg go "Let them not go."

b. tàá wá kì ∫wǒŋ mó tá bò túú yèè.

w-á à kì ſwónâ bò túú yèé mź tá ø-tàâ say 1-father 1-the SM P2 that SUB they Neg go The father said that they should not go."

(41) a. *bóŋ (kàá) bó si yéê.* 

bóŋ (kàá) bó sì yèé SUB Neg they Neg go "(It is advisable that) they should not go."

b. tàá wá kì ſwǒŋ mó bóŋ (kàá) bó sì ɣéê. w-á ſwóną má bóŋ à kì (kàá) bó yèé ø-tàâ SÌ 1-father 1-the SM P2 sav that SUB Neg they Neg go "The father said that (it is advisable that) they should not go."

#### 6. The simultaneity mood

What we term the simultaneity mood is roughly equivalent, at least as regards formal aspects, to the participial mood in English. We prefer to use the expression *simultaneity* here in order to highlight the semantic content. The simultaneity mood is generally characterised by two events, one secondary to the other, occurring at the same time. The second event is, most often, the result of the first. The verb expressing the primary event comes first while that expressing the secondary event follows the object or the verb if there is no object. The simultaneity mood is always expressed in the imperfective aspect. In the past tenses, and in negative constructions, the secondary verb is marked by an initial homorganic nasal consonant. Apart from the homorganic nasal consonant which appears on the secondary verb in past tenses and in negative constructions, there is no formal element marking the simultaneity mood in Bafut.

- (42) a. *nìbà'á nó ní mílù'ù njá'ô.*nìbà'à à nó ní mì-lù'ù N-jà'ô
  Niba SM drink it 6-palm wine N-cry
  "Niba is drinking palm wine (and) crying."
- (43) a. nibà'á lì nnó ní mílù'ù njố'ô.
  nibà'à à lì N-nó ní mì-lù'ù N-jô'ô
  Niba SM P1 N-drink it 6-palmwin N-cry
  Niba was drinking palm wine crying."
  - nibà'à kálí kí nó ní mílù'ù jà'à. b nìbà'à à kálí kí nó ní mì-lù'ù jà'â SMNiba F1 Asp drink it 6-Palm cry wine

"Niba will be drinking palm wine crying."

(44) a.	à kì sí nó ní mílù'ù nyớ'ớ.	b. <i>à káló kɨ nó nɨ mɨlù'ú yə̀'ə</i> .
	à kì sí nó ní mí-lù'ù N-jó'ó	5
	He P2 Asp drink it 6-palm N-cry	He F2 Asp drink it 6-pwine cry
	W He was drinking palm wine crying."	Niba will be drinking palm wine crying."

(45) a. à lé sí nó ní mílù'ù njó'ô.
à lé sí nó ní mì-lù'ù n-jò'ô
He P3 Asp drink it 6-palm w N-cry
Niba was drinking palm wine crying."

*à kájí kí nó ní mílù' ú jà' à.* à kájí kí nó ní mì-lù'ù jà'â He F3 Asp drink 6-pwine cry Niba shall be drinking palm wine crying."

In the negative construction, the simultaneity mood employs the usual negative markers  $(k\hat{a}\hat{a})...w\hat{a}'\hat{a}$  and provokes word order changes of the same type described in the indicative mood. Following are two sentences to illustrate.

- (46) a.  $(k\dot{a}\dot{a})\dot{a}k\dot{i}s\dot{i}w\dot{a}'\dot{a}n\dot{i}m\dot{i}\dot{a}\dot{i}\dot{u}\dot{n}\dot{o}n\dot{j}\dot{a}'\dot{a}$ . à kì wá'â ní (kàâ) SÍ mì-lù'ù nó N-jà'â Neg he P3 drink Neg Asp it 6-palm wine N-cry "He was not drinking palm wine crying."
  - b. (kàá) à káló wá 'á kà nó ní mílù' ù njó' ô.
    (kàá) à káló wá 'â kà nó ní mì-lù' ù N-jà' ô Neg he P3 Neg Asp drink it 6-palm wine N-cry "He will not be drinking palm wine crying."

## 7. The Potential mood

The potential mood is generally used to express "the ability to act". It is very restricted in its range of tenses and as such, to express potentiality in many tenses, roundabout methods are employed often leading to an overlap of the meanings of the potential and conditional moods.

#### A. The present

The potential mood in the indefinite present is marked by  $mb\delta$  positioned immediately before the subject of the sentence. This morpheme, which is morphosyntactically identical to the conditional mood marker, is accompanied by a replacive high tone which surfaces on the subject marker or on the verb (in the absence of a subject marker). The potential mood can be used to express one or more propositions. In the latter, the utterance expresses a kind of "ability-condition" relation in which the condition clause exhibits properties of a consequence clause in a condition-consequence relation.

(47) a. mbá ŋkàà sáti nsóô.

mbó ŋ-kàà <sup>f</sup> sàtô n-sóô Potl. 9-monkey SM tear 9-elephant "A monkey can tear an elephant to pieces."

- b. *mbś mà lś'àsś mândʒì wâ.*mbś mà là'à-sâ ø-mândʒì w-á
  Potl. I Slip-CAUS 1-road 1-the
  "I can make the road slippery."
- C. mbó búſì jó'ó ŋkxì mó mbòô kwírí mí'í mî. mbź jś'ŝ *'n*-kxì má mbá ò kwírô mí'ì mî ø-bùlí á Potl. 1-cat SM swim 1-water that Cond. you tie its eyes "A cat can swim in water if you tie its eyes."

The negative construction employs the presubject negative marker  $k\hat{a}\hat{a}$  and the post-subject  $w\hat{a}\hat{a}$  with the usual word order effects (SVO to SOV).

(48) a.	kàá n	1b <i>ə́ ŋ</i> kà	à wá 'á ŋ�?	òò bú	' <i>û.</i>		
	kàá	mbś	<u></u> ŷ-kàà	í	wá'â	ỳ-gòò	bú'û
	Neg	Potl.	9-monkey	SM	Neg	9-drum	play
	"A m	onkey c	annot play	a dru	um."		

B. The future

The potential mood is not expressed in the past tenses. Instead, utterances that translate the ability to act in the past into English are expressed using the conditional mood. In the future tenses, the potential mood is marked by  $mb\delta$  just as in the definite present discussed immediately above. In the future tense, the potential clause is often followed by a condition clause which sets the condition that guarantees the ability to act.

(49) a. mbá mà lô mbáá ndá má mbóô fá ŋkábâ.
mbá mà ló N-báà n-dâ má mbá ò fá ŋ-kábâ
Potl. I F2 N-build 9-house that Cond. you give 9-money
"I can build a house tomorrow if you provide the money."

Notice the occurrence of a homorganic nasal consonant on the verb of the potential clause and the use of the contracted form of the F2 marker (16 instead of kalo) as in the case of the subjunctive mood.

# Conclusion

The discussion in this chapter combined tense, aspect and mood because the interaction between them is so close that separating them would invariably lead to inadequacies in the discussion. In the course of the presentation, we noticed another interesting type of interaction between negation and tense. Principally, we observed that the inclusion of the negation morpheme causes the verb to occur in sentence-final position. This fact, which has generated a lot of interest among formal syntacticians is characteristic of most Grassfields Bantu languages. Some of these languages exhibit other curiosities with respect to the interaction between tense and negation. In Menka for instance, the inclusion of negation in some constructions excludes the tense marker. Such patterns of interaction call for a closer examination of the relationship between tense and negation in language in general and especially in the Grassfields Bantu languages.

## Chapter 8 Compound tenses and deficient verbs

# Introduction

Compound tenses in Bafut, that is tenses marked by more than one element, are characterised by the use of a large number of deficient verbs. By definition, the deficient verb is one which is (i) not associated with a specific meaning; instead the meaning is determined from the context in association with another (main) verb, (ii) irregular in its form. This category of verbs includes the verbs "to be" and "to have" principally because of their irregularity in form. The category also includes many other grammatical formatives some of which have adverbial meanings. In the first part we treat purely deficient verbs and in the second part we handle the verbs "to be" and "to have".

## 1. Deficient verbs

Deficient verbs in Bafut look like ordinary verbs in three respects: (i) they pattern into the two verb tone classes LH and H(H)L, (ii) when preceded by the P1 and P3 tense markers  $l\dot{t}$  and  $l\dot{e}$ , the deficient verb takes an initial nasal consonant which is homorganic in place of articulation with the initial consonant of the verb stem, (iii) like ordinary verbs in a consecutive structure, deficient verbs regularly provoke the occurrence of a homorganic nasal consonant on following verbs in past tenses. Semantically, deficient verbs increase or lessen the force of the main verb and at times function like adverbial elements. I have decided to treat those that have adverbial connotations as deficient verbs because of their distribution and morphological effects on following verbs. Structurally, the deficient verb follows a regular tense marker and precedes the main verb except in negative constructions where it follows the negative marker and precedes the object if the verb is pushed to sentence-final position. Deficient verbs are treated in the following subsections.

## A. yàô

This deficient verb has the meaning of "nearly", "to be on the point of doing but never quite doing". It is used predominantly in the past tenses. Its usage in the future tenses is, at best, rather odd.

(1) a. mà yàá wò. mà yàá wð nearly fall T "I nearly fell." b. bó lí ŋyờá ʒwítá yâ. lí N-yòó bó γâ 3wítá they P1 N-nearly kill me "They nearly killed me."

The negative conjugation employs the optional presubject marker  $k\hat{a}\hat{a}$  and the post subject markers  $s\hat{i}$  if the utterance has no tense marker and  $w\hat{a}\hat{a}$  if a tense marker is present.

(2) a. (kàá) mò sì yòó wò.
(kàá) mò sì yòó wò
Neg I Neg nearly fall

"I did not nearly fall."

b.	(kàá)	bó lí .	ŋwá	'à yèó ʒw.	ítá yâ.		
	(kàá)	bó	lí	N-wá'à	γờớ	3wítá	γá
	Neg "They	2		N-Neg arly kill me		kill	me
c.				ì <i>γá γ</i> ờ <i>ó 3</i>		<i>.</i>	

(kàá)	bó	lí	N-wá'à	γá	γờớ	3wítá
Neg	they	P1	N-Neg	me	nearly	kill
"They	did no	ot nea	arly kill me	e."		

Notice that in the negative conjugation, the main verb can remain in situ (2b) or move to sentence-final position (2c). In the later case, the main verb moves along with the deficient verb.

B. fùû

This deficient verb denotes "to do before", "to do first". It is used in the past, present and future tenses. As usual, the interpretation of the utterance in the present tense has a past relevance. The use of this verb often involves a two-clause construction expressing a kind of preceding-subsequent action relation. The subsequent clause is itself introduced by another deficient verb *tfgf* which we discuss below under (g).

(3) a. mándzòŋ wá fúù mmá'á bɨnwì ntɨgɨ mfú ntsò.

fùû N-mà'â w-á á bì-nwì N-tígí N-fû á n-tsò ø-mándzòŋ SM first 2-gods 1-army 1-the N-throw N-then N-go to 1-war "First the army worshipped the gods and then moved on to the battle field."

b. mándzòn wá lí mfùù mmá 'á bínwì mbón fú ntsò. lí N-fùû w-á à N-mà'â bì-nwì ø-mándzòn N-bôŋ fû á n-tsò N-before go 1-the SM P2 N-first 1-army N-throw 2-gods to 1-war "The army first worshipped the gods before moving on to the battle field."

In the (b) example, the presence of the P1 tense marker provokes the occurrence of a homorganic nasal consonant on the deficient verb which in turn provokes the occurrence of a subsequent one on the main verb. Compare this with the (a) example which lacks the P1 marker and the homorganic nasal consonant is found on the main verb only. The subsequent clause in (3a) contains a deficient verb which, normally, provokes the homorganic nasal on the following verb while that in (3b) contains a time adverbial which does not provoke the occurrence of the homorganic nasal consonant.

In the negative conjugation, only the preceding clause, that is the clause containing the deficient verb can be negated. In this form, both the deficient verb and the main verb either remain in situ or move to the end of the clause.

- (4) a. (kàá) mándzòŋ wá kì wá'à fùù mmá'á bînwì mbóŋ fú ntsò. kì wá'â ø-mándzòn w-á kàâ à fùû N-mà'â bì-nwì N-bôŋ fû á n-tsò Neg 1-army 1-the SM P2 Neg first N-throw 2-gods N-before go to 1-war "The army did not first worship the gods before going on into battle."
  - b. (kàá) mándzòŋ wá kì wá'à bínwì fúû mmá'á mbóŋ fú ntsò.

kàâ ø-mándzòŋ N-mà'â w-á à kì wá'â bì-nwì fùû N-bôn fû n-tsò á Neg 1-army 1-the SM P2 Neg 2-gods first N-throw N-before go to 1-war "The army did not first worship the gods before going on into battle."

# C. yènsô

This deficient verb has a wide range of interpretations which include "just to do", "to act merely", "to do suddenly", "as soon as", "to do in a sweep", etc. It is used in all the tenses.

(5) a. nàà já yénsi nlíntó jí á wô

ø-nàà j-á <sup>f</sup> yènsô N-lìntó jí á wó 9-animal 9-the SM merely N-look him he fall "The animal merely looked at him and he fell."

- b. mfð wá lí ŋyènsi nlíntó jí ntfá ŋyèè.
  m-fð w-á à lí N-yènsi N-lìntó jí N-tjă N-yèê
  1-chief 1-the SM P1 N-simply N-look him N-pass N-go
  "The chief simply looked at him and passed on."
- c. bìsíŋ bjá kì yènsí nnó mílù 'ù mjá mbááná.
  bì-síŋ bj-á bí kì yènsô N-nô mì-lù 'ù mj-á N-bááná 2-birds 2-the SM P2 as soon N-drink 6-Palm wine 6-the N-drunk "As soon as the birds drank the palm wine they became drunk."
- d. bibwèró bjá kálo yènsí fú bǔ kí lòó ŋkwéê.

bì-bwèrô bi-á bí káló yènsô fû bǔ kí 155 N-kwéê go D-VERB Asp D-VERB N-return 2-lazy people 2-the SM F2 as soon "No sooner will the lazy people arrive at the farm than they will be at once for returning home."

The last example is a complex form which makes use of three deficient verbs  $y \dot{e}ns \hat{\partial}$ ,  $b \check{u}$  and  $l \dot{\partial} \hat{\partial}$ . We return to the last two in a moment. For now, notice that in the future tense,  $y \dot{e}ns \hat{\partial}$  does not provoke a homorganic nasal consonant on the following verb. Also,  $y \dot{e}ns \hat{\partial}$  itself can take a homorganic nasal consonant if preceded by the P3 or P1 tense marker as in (5b). This homorganic nasal consonant on  $y \dot{e}ns \hat{\partial}$  disappears when the negative marker is inserted as in the following example.

(6) (kàá) mfð wá lí wá 'á yènsi nlíntó jí ntſá ŋyèê. wâ à lí wá'â yènsô (kàâ) mfð N-lìntô jí N-tſǎ N-yèê the SM P1 Neg N-pass N-go Neg chief merely N-look him "The chief did not merely look at him and go by."

#### D. bŭ

The repetitive deficient verb  $b\check{u}$  indicates "do again", "repeat". In the negative conjugation,  $b\check{u}$  employs the usual negative markers  $(k\hat{a}\hat{a}) \dots w\check{a}\hat{a}/si$  and optionally moves with the verb to sentence-final position.

(7) a.  $\dot{a} b \dot{u} \eta \gamma \dot{e} \dot{e} \gamma \dot{u}$ .

à bǔ N-yèć yú he again N-go there "He has gone there again."

- b. à kì bú ŋyèê yú.
  à kì bú N-yèé yú
  he P2 again N-go there
  "He went there again."
- (8) a. (kàá) à sĩ bú ŋyéé yú.
  (kàâ) à sĩ bǔ N-yèé yú
  Neg he Ne again N-go there g
  "He has not gone there again."
- (9) a (kàá) à kì wá'á bù ŋyéé yú.
  (kàâ) à kì wá'á bù N-yèé yú
  Neg he P2 Neg again N-go there "He did not go there again."
- b. (kàá) à sì yú bú ŋyéê.
  (kàâ) à sì yú bǔ N-yèé
  Neg he Neg there again N-go

"He has not gone there again."

b. (kàá) à kì wá'à yú bú ŋyéé
(kàâ) à kì wá'â yú bǔ N-yèé
Neg he P2 Neg there again N-go
"He did not go there again."

Ε. Ιờô

The deficient verb  $l\partial \hat{\sigma}$  denotes "want to", "about to do". It is one of the few deficient verbs that has a pure verb meaning in addition to its deficient verb function. Ordinarily,  $l\partial \hat{\sigma}$  means "to look for/to search" and in this meaning/usage it never co-occurs with any other verb. Like all other deficient verbs discussed so far,  $l\partial \hat{\sigma}$  provokes the occurrence of a homorganic nasal consonant on the following verb. Its behaviour in negative conjugations is also identical to that of the other deficient verbs.

(10) a.	<i>má lòó ŋyèê.</i> má lòô N-yèé I Want N-go "I want to go."	<ul> <li>b. (kàá) mờ sí lờó ŋyèê.</li> <li>(kàâ) mờ sí lờô N-yèê</li> <li>Neg I Neg want N-go</li> <li>"I do not want to go."</li> </ul>
(11) a.	<i>mà kì làó ŋyèê.</i> mà kì làô N-yèé I P2 want N-go "I wanted to go."	<ul> <li>b. (kàá) mà kì wá 'à làó ŋyèê.</li> <li>(kàâ) mà kì wá 'â làô N-yèé</li> <li>Neg I P2 Neg want N-go</li> <li>"I did not want to go."</li> </ul>

F. té'é

This is an occasional deficient verb which denotes "to do ever", "to do once upon a time". The utterance in which it is used often has the form of a question and can be interpreted as such. However, the same utterance can also be interpreted as an ordinary statement denoting absolute (emphatic) negativity and at times doubt.

(12) a. mijàà léê nté'é ŋkéntó ŋkóŋó ?
ø-mijàà à lê N-té'é N-kéntô á N-kóŋô
1-river SM P3 N-ever N-stop to N-flow
"Has a river ever stopped flowing?"
"A river has never ever stopped flowing."

b. nì kì tế 'ế njś ndì wá?
nì kì tế 'ế N-jś n-dì w-á you(pl) P2 even see 1-witch 1-the "Did you see the witch at all?"
"You did not even/as much as see the witch."

In the negative conjugation, the utterance states a negative fact in a very emphatic manner.

(13) a	l.	(kàá)	mìjàà léa	ê n	té'é	é Wé	í 'à ként	ð ŋkóŋa	<i>5.</i>		
		(kàâ)	ø-mìjàà		à	lê	N-té'é	wá'â	kéntô	á	N-kóŋâ
		Neg	river		SM	P3	N-ever	Neg	stop	to	N-flow
		"A riv	er has nev	/er	eve	r sto	opped flo	owing an	ny way/	afte	r all."
b	).	(kàá)	nì kì tế 'e	би	'á 'á	nd	ìì wá j <b>ŝ</b> .				
		(kàâ)	nì	kì	té'	έ	wá'â	n-dii	w-á	j <b>3</b>	
		Neg	you(pl)	P2	eve	n	Neg	1-witch	1-the	se	e
		"You	did not ev	en	see	the	witch (se	o do not	t try to c	ont	radict me)."

G. tígí

The deficient verb tigi indicates "do after", "happen afterwards". It is very commonly used in narrative discourse to mark subsequent actions/events. In the negative conjugation, tigi employs the usual negative markers  $(k\hat{a}\hat{a})...w\hat{a}\hat{a}$  and optionally moves with the verb to sentence-final position.

(14) a.	bì 'ì tígí ŋkxô.		(kàá) bì 'ì wá 'à tìgi ŋkxə́					
	bì'ì tígí ŋ-kxð		(kàâ) bì'	ì wá'â	tìgì	ŋ-kxð		
	we then N-run		Neg we	Neg	then	run		
	"We then ran away."		"We then	did not r	un awa	ıy."		

bóó bí ngwú vá 'ásó ntó ní mìdzî.

H. vá 'ásô

(15 a.

)

This deficient verb denotes "to act always", "to do continually", "to do constantly". By its very nature (the verb denotes continual action), it is always used in the progressive form. It is one of the deficient verbs with an adverbial meaning but we have decided to treat it here simply as a deficient verb because (i) it has the same distribution as other deficient verbs (it occurs after the tense marker and immediately precedes the main verb), (ii) it provokes a homorganic nasal consonant on following verbs in the past tenses as all other deficient verbs do, and (iii) in the negative construction, like other deficient verbs, it either forces the main verb to remain in situ or moves with it to sentence-final position.

	b-óò	b-í	ὴ-gwí	ì bí	yá'ásấ	) N	√-tô	ní	mì-d	3î	
	2-children	2-AM	9-hen	SM	often	N	J-fight	over	6-food	1	
	"Chicks a	lways	fight ov	ver food	·''		-				
b.	(kàá) bớớ	í bí ŋg	wú s <del>í</del> y	vá 'ásó n	ntó ní n	nìdz	î.				
b.	<i>(kàá) bóó</i> (kàâ) b-ć					v		ĴΝ	-tô	ní	mì-dzî

c. (kàá) bóó bí ngwú sí ní mìdzí vá 'ásó ntô. (kàâ) b-óò b-í ὴ-gwû bí sí yá'ásô N-tô ní mì-dzî 2-children 2-AM Neg 9-hen SM Neg over 6-food often N-fight "Chicks do not always fight over food."

#### l. tsínì

The deficient verb *tsíni* encodes the notion of obligation. In its usage, it indicates "to do of necessity", "needs be", "must do", etc. It has an alternative form *mùsó* which, from the form and meaning, appears, most likely, to be derived from English "must". The use of the two forms is however identical. In the illustrations that follow, we use only the pure Bafut form *tsíni*.

- (16) a. mûŋkxó tsínì njù 'ùtí ntsù táá jì.
  ø-múŋkxô à tsínì N-jú'útô n-tsù ø-tàâ j-ì
  1-child SM Have to N-listen 1-mouth 1-father 1-his
  "A child has to listen to/obey the father."
  - b. bìfô lé ntsínî njô'ó bàngjè bîyà'àtô.
    bì-fô bí lé N-tsínì N-jó'ô b-àngjè bí-yà'àtô
    2-chiefs SM P3 N-ave to N-marry 2-women 2-many
    "Chiefs had to marry many wives."
  - c. (kàá) mûŋkxə fàǎlé sì tsîní njù 'ùtí ntsù táâ jì. (kàâ) ø-múnkxź fàǎlé à sì tsínì N-yú'útô n-tsù j-ì ø-tàâ 1-child SM Neg Have to Neg today N-listen 1-mouth father 1-his "A child (of) today no longer has to listen to the father."
  - d. (kàá) bừ sớ 'ớ lé wá 'à tsîn í njờ 'ớ bàngjè bí yà 'àtờ.
    (kàâ) bù-tsố 'ô bí lé wá 'â tsínù N-jố 'ô b-àngjè bí-yà 'àtờ Neg 2-guards SM P3 Neg Have to N-marry 2-women 2-many "The chief's body guards did not have to marry many women."

#### J. bớô

The deficient verb  $b\hat{\sigma}$  denotes "to do just", "do merely", "do for a short time". Like the others, it is used in the past, present and future tenses and employs the negative markers  $k\hat{a}\hat{a}...w\hat{a}\hat{a}/s\hat{t}$ . It has an aspectual meaning which is similar to the meaning of the attenuative verb extension which encodes the idea of "do lightly", "do for a short time".

(17) a.	à ba	ờó njà 'à		b.	à li	í ml	oóó njá'á.		c.	à	kálŏ b	óó jà'à	
	à	bóô	N-jà'â		à	lí	m-bóŝ	N-jà'â		à	káló	bóô	jà'â
	he	slightly	N-cry		he	P1	N-slightly	N-cry		he	F2	slightly	cry
	"He	has cried	a little."		"Нe	e cri	ed a little."	,		"Н	le will	cry a litt	le."

Notice the effect of the high tone of the P1 tense markers which spreads over to the verb "cry" in (17b).

d.	(kàá) à sì bóó njờ'ờ.	e.	(kàá) à kálŏ wá'à bòò njś'â.
	(kàâ) à sì bóô	N-jà'â	(kàâ) à káló wá'â bóô N-jè'ê

Neg he Neg slightly N-cry "He has not cried a little."

Neg he F2 Neg slightly N-cry "He will not cry a little."

## K. wàŋsô

This deficient verb encodes the meaning of "do quickly/hurriedly". It is one of the deficient verbs that can easily lend itself to an adverbial treatment but we decide to handle it here as a deficient verb because, like  $y\dot{a}'\dot{a}s\hat{\sigma}$  above,  $w\dot{a}\eta s\hat{\sigma}$  (i) has the same distribution as other deficient verbs (it occurs after the tense marker and immediately precedes the main verb), (ii) provokes a homorganic nasal consonant on following verbs in the past tenses as all other deficient verbs do, (iii) in the negative construction, like other deficient verbs, it either remains in situ with the main verb or moves with it to sentence-final position.

(18) a.	<i>à kì wàŋsí mbììnì ntsó ŋkxì.</i> à kì wàŋsô N-bììnô N-tsô á ỳ-kxì he P2 quickly N-wake up N-go Prep N-water "He got up quickly (early) and went to fetch water."
b.	<ul> <li>(kàá) à lé wá'à wàŋsì mbííní máá ndʒwî.</li> <li>(kàâ) à lé wá'â wàŋsô N-bììnô máá n-dʒwî</li> <li>Neg SM P3 Neg quickly N-get up that 9-day</li> <li>"he did not get up early on that day."</li> </ul>
C.	<ul> <li>(kàá) à lé wá'à máá ndʒwí wàŋsì mbíínó.</li> <li>(kàâ) à lé wá'â máá ndʒwî wàŋsô N-bììnó</li> <li>Neg SM P3 Neg that 9-day quickly N-get up</li> <li>"he did not get up early on that day."</li> </ul>

# L. kí

The morpheme ki functions both as a deficient verb and a coordinating element. As a deficient verb, it encodes the meaning of "do in addition to", "do as others have done". As a coordinating element, it functions to conjoin verb phrases and predicative adjectival phrases. In this section, we focus on its role as a deficient verb reserving treatment of its role as a coordinator for chapter 11. Like other deficient verbs, ki occurs after the tense marker and immediately precedes the main verb. It also provokes a homorganic nasal consonant on following verbs in the past tenses.

(19) a. *mà kí ŋwò.* 

mà kî N-wò I also N-fall "I fell too (like the others)."

b. bó lì ŋkí nʒwítí nó.

bó lí N-kí N-3Wítô nó they P1 N-also N-kill snake "They also killed a snake (in addition to a spider)." "They also killed a snake (in addition to building a fire)."

## 2. The verb "to be"

The verb "to be" in Bafut has three finite forms: à ní, à bá, and tsí and one non-finite form á mbô. The finite forms are used in independent finite clauses marking a variety of predications (identification, description, location, etc.) of the type "it is X", "X is (in)". The non-finite form, on the other hand, is used in infinitival dependent clauses which are subordinate to verbs of desire and psych-verbs such as "want", "like", "fit", etc. to mark a kind of dependent relation of the type "want to be X".

#### A. Identification

To express simple identification of the type "it is a palm tree", "who is it?", etc. the form à nf is used. This form which can be broken down into  $\dot{a}$  "it" and  $n\dot{t}$  "is" is very often contracted simply to *ǎ* but the meaning remains unchanged. In the negative conjugation, the infinitival form à...bis used with bis occurring in sentence-final position.

(20)	a.	<ul> <li>à nó/ǎ kò ?</li> <li>à ní/ǎ nàyô/màyô.</li> <li>à ní/ǎ nàyô/màyô</li> <li>à ní/ǎ nàyô/màyô</li> <li>it is what it is palm tree(s)</li> <li>"What is it?"</li> <li>"It is a palm tree/palm trees."</li> </ul>
	c.	à ní/ǎ wò?d. à ní/ǎ mfð/bìfð wâ/bjâ.à ní/ǎ wòà ní/ǎ mfð/bìfð wâ/bjâit is whoit is chief(s) the"Who is it?""It is the chief(s)"
(21)	a.	(kàá) à sì níyố bố.b. (kàá) à sì bífố bjá bố.(kàâ) à sì nìyô bố(kàâ) à sì bìfô bjâ bôNeg it Neg palmtree beNeg it Neg chiefs the be"It is not a palmtree.""It is not the chiefs.""Is it not the chiefs again?"

# B. Description

Predication referring to a description is normally expressed by the form  $\dot{a}$  b $\dot{a}$  followed by the predicative noun or adjective. As in the previous case, à bá can be broken down into two parts: à a pronominal form meaning "it", "he", or "she" and bs meaning "is". The form of the pronominal à changes depending on the class of the noun being described. In the case of adjectival predication, the adjective bears a concord marker determined by the class of the noun described. In all instances of the use of the à bá form, a particle áá which serves as a focus marker is inserted immediately following bá.

- (22) a. mfð yú bðá nwì jì'ì. y-û à bó áá nwì j-ì'ì m-fð 1-chief 1-this he is Foc ø-1-God 1-our "This chief is our God"
- (23) a. *bìfì bû báá bìnwì bí 'í*. bìfò bû bí bý áá bìnwì bí'ì chiefs these they are Foc Gods our "These chiefs are our Gods."
- (24)nìbò'ò nû bóá mìdʒí mì'ínò tú ŋgjà.

- mfð yù bðá jìnsígínì. b. mfð yû bэ́ à áá jìnsígínì Foc good chief this he is
  - "This chief is a good one."
- b. *bìfò bû bóá bìsígìnì*. bìfò bû bí bó áá bìsígínì chiefs these they are Foc good "These chiefs are good ones."

nì-bò'ò n-û ní bó áá  $mì-d_{3i}$  m-i'ínò á tû nj-gjà5-pumpkin 5-this it is Foc 6-food 6-our for 9-week "This pumpkin is our food for one week."

It is also generally acceptable to use the simple identification form  $\dot{a}$   $n\dot{f}$  in a description predication. In this usage,  $n\dot{f}$  remains the copula "is/be" while  $\dot{a}$  is a pronominal "it", "he" or "she" whose form changes depending on noun class.

(25) a.	mfð yt	î ní nv	vì j	ì'ì.			b. <i>mfð yû ní jìnsígínì.</i>					
	m-fð	γ-û	à	ní	ø-nwì	j-ì'ì	m̀-fð ɣ-û à nɨ jì-nsɨgɨnɨ					
	1-chief "This c		-			1-our	1-chief 1-this he is 1-good "This chief is a good one."					

As we see from these examples, the use of either  $\dot{a} \ b \dot{a}$  or  $\dot{a} \ n \dot{i}$  in a descriptive predication has no major effect on the meaning of the utterance. The significant difference between (22) and (25) is therefore just one of emphasis:  $\dot{a} \ b \dot{a}$  is more emphatic than  $\dot{a} \ n \dot{i}$ . Notice that the focus marker  $\dot{a} \dot{a}$  in (22) adds to the emphatic nature of  $\dot{a} \ b \dot{a}$ .

## C. Location

To express location, the form  $ts\hat{i}$  which literally means "to sit/stay" is used preceded by the regular subject marker and followed by a locative complement. The negative conjugation employs the regular negative markers  $k\hat{a}\hat{a}...s\hat{i}/w\hat{a}\hat{a}$  with the usual word order effects.

(26) a.	nsoð wá tsíá mbii ntá a.
	ù-sòò w-á <sup>í</sup> tsî á m−b <del>ìì</del> L n−tá'à
	1-farm 1-the SM is on 9-slope 9-AM 1-hill
	"The farm is on a slope."
b.	(kàá) nsòò wá sàá mb <del>ìì</del> ntá'á tsî.
	(kàâ) n-sòò w-á <sup>f</sup> sí á m-bìì L n-tá'à tsî
	Neg 1-farm 1-the SM Neg on 9-lope 9-AM 1-hill is
	"The farm is not on a slope."

The locative in these examples and elsewhere consists of a noun phrase introduced by a preposition. Prepositions are derived from body parts and they vary according to the locative relation between the subject and the noun phrase. We will discuss the properties of prepositions more fully in the next chapter.

#### D. Dependent Relation

The infinitival form of the verb "to be", that is  $\dot{a} \ mb\dot{a}$  is used exclusively in dependent clauses to express "the desire/condition to be X". This infinitival form, like the finite forms used in identification and description consists of two parts  $\dot{a}$  and  $mb\dot{a}$ . The infinitival however differs from the finite forms in many respects. Whereas  $\underline{a}$  in the finite forms bears a low tone and functions as a pronominal element,  $\dot{a}$  in the infinitival form bears a high tone and functions like the infinitival "to" in English. In addition to these, the copula  $b\hat{a}$ , like other non-finite verb forms in Bafut, takes an initial homorganic consonant. Following are some examples of the use of the non-finite form.

```
(27) a. ŋù jìí lòó mbó ŋgàŋjàgónù yà tá bíínó.
ŋ-ù j-ìí á lòô á mbó ŋ-gàŋjógónù y-à tá à biìnô
```

1-person 1-who he want to be 1-disciple 1-my let him rise up "He who wants to be my disciple should stand up."

b. nù jìí mà 'átí ngwè 'è jì kù 'ùnó mbó ngànjògónù. n-ù j-ìí à mà'átô *ŋ*-gwè'è j-ì à kù'ùnô á mbá *ŋ-gàŋjágánù* 1-person 1-who he leave 9-family 9-his SM fit 1-disciple be to "He who has abandoned his family is fit to be a disciple."

The negative conjugation employs the negative markers  $k \hat{a} \dots s \hat{f}$  or  $t \hat{u} \hat{u}$  depending on the mood of the clause and it is often common to negate both the preceding and the dependent clauses.

(28) (kàá) nù jìí si ngwè'è jì má'áti (kàá) si kú'ùnð mbó ngànjògónù. (kàâ) nù jìí à sì ngwè'è jì má'átì (kàâ) à sì kù'ùnô mbś á ὴgàŋ Neg man who SM Neg family his leave Neg he Neg fit to be discip "A man who does not leave his family is not fit to be a disciple."

#### 3. The verb "to have"

The verb "to have" in Bafut is a combination of the verb  $\underline{ts1}$  "to be/to stay/to sit" and a preposition. The type of preposition used is determined by whether the utterance is a simple statement, a question or an answer to a question and on whether the verb expresses possession or association.

#### A. Simple statements and "Yes-No" Questions

In a simple statement and a "Yes-No" question, the verb "to have" expresses possession or indicates that one is associated with a certain condition. The preposition employed in this usage is  $n\lambda$  "with" whose tone often changes to high in the neighbourhood of a high tone.

(29) a.	mà tsí nà tsá 'átû.	b. <i>(kàá) mà sì ná tsá 'átú tsî.</i>	
	mà tsí nì à-tsà'á-L-tû	(kàâ) mò sì ní à-tsò'ó-L-tû tsî	
	I be with 7-cloth-AM- Head	Neg I Neg with 7-cloth-AM-head be	
	"I have a hat."	"I do not have a hat."	

- (30) a. àthrì já tsí nì mìtfè.
  à-tìrì j-á á tsî nì mì-tfè
  7-fool 7-the SM be with brain "The fool is intelligent."
- b. (kàá) àtừr já sĩ ní mìtſè tsî.
  (kàâ) àtừr jâ á sĩ ní mìtſè tsî Neg fool the SM Neg with brain be "The fool is not intelligent."
- (31) a. mbà jâ tsí nì mìwì'ì. b. (kàá) mbà já sì ní mìwì'ì tsî. mbà jâ ì tsî nì (kàâ) mbà jâ Ì mìwì'ì sì ní mìwì'ì tsî meat the SM be with maggots Neg meat the SM Neg with maggots be "The meat "The meat is maggoty/contains not maggoty/hasn't is got maggots." maggots."

These utterances in (29-31) can all be turned into "Yes-No" questions (the type of questions that demand a simple "yes" or "no" for an answer) by simply raising intonation. This rising intonation corresponds to a register raising of the final tone on the last syllable of the utterance. The vowel of the preposition i coalesces with the initial vowel of the following word giving rise to  $\vartheta$ .

## B. Content Questions

In content questions (questions of the type demanding the identification of a person or an object for an answer), the verb "to have" is marked by  $ts\hat{i}$  and the preposition  $\acute{a}$   $mb\acute{o}$  which literally means "in the hands of". In this usage, the verb "to have" expresses only the notion of possession.

(32) a.	ndớn d	<i>ìdóŋ dʒá tsí mbô wò?</i>													
	n-dóŋ	dz	-á	dzí	tsî	á	m̀-b	ô	w-	ò?					
	10-cups	the	;	SM	be	in	6-han	ds	6-w	ho					
	"Who	has	the	cups?"											
b.	dzí tsí n	nbó	mà	2			c.	(kà	ìá) _	jí sá ml	bó mà	tsî	•		
	dz-í	tsî	á	m̀-bô	m	à		(kà	â)	dz-í	sì	á	m̀-bô	mờ	tsî
	10-they	be	in	6-hands	me	;		Neg		10-they	Neg	in	6-hands	me	be
	"I have them."							"I d	lo n	ot have	them.	,			

Notice that in the negative construction, just like ordinary verbs in the language, the verb "to have" occurs in sentence-final position. Of course, this is a regular behaviour of verbs in Bafut and other related Grassfields Bantu languages.

## Conclusion

The elements which we have treated in this chapter as deficient verbs are actually elements which other people might like to treat as auxiliary verbs. We have however used the expression "deficient verbs" because their behaviour is fundamentally different from that of what we know as auxiliary verbs in English and French. The Bafut deficient verb does not bear tense morphology and cannot be separated from the min verbs as is the case with regular French/English auxiliary verbs. Also, while the phonological relationship between the regular auxiliary verb and negation is quite 'close' (notice contraction and cliticisation), no such close relation can be established between the Bafut deficient verb and negation. However, whether we give them the appellation verbs or auxiliary verbs, the treatment that we will give them is the same. What is in a name by the way?

## Chapter 9 Adverbs and prepositions

## Introduction

The formation and use of adverbs in Bafut is so intricately linked to the formation and use of prepositions that a discussion of one cannot exclude the other. Specifically, pure adverbs are rare in Bafut and what translates into English as adverbs are pure substantives (shorn of any inflection) used with prepositions. The prepositions themselves differ in form and function depending on the adverb with which it is associated. Because of this close link between adverbs and prepositions in the language, we have decided to describe these two word categories together in the present chapter beginning with prepositions.

## 1. Prepositions

Pure prepositions are rare in Bafut. There are only two elements which one can term genuine prepositions in the language. These are  $\dot{a}$  and  $n\dot{f}$  which are also used to derive more complex prepositions from body parts and other substantives.

## 1.1. The Preposition $\acute{a}$

This preposition can function on its own to mark either location or direction. In this usage, it immediately precedes a substantive used adverbially to specify a location or direction. In the following examples, the preposition  $\acute{a}$  seems to be absent in the surface forms due to the general vowel deletion rule in Bafut which elides one of two contiguous vowels. The presence of the preposition is however felt in (1a) where it becomes  $\acute{a}$  due to the influence of the preceding nasal in "spear".

- (1) a. tàá wá jágísì nìkǎŋá béé ntígí ŋkúú ndânwì.
  ø-tàâ w-á à jágísô nì-kòŋ á béé N-tígí N-kúû á ǹ-dânwì
  1-father 1-the SM lean 5-spear Prep outside N-then N-enter Prep 9-church "The man leaned a spear (on the wall) outside and then entered the church."
  - b. à jù 'ùmó ŋgàn já ntígí ntóó ŋgwé jǐ ndánwì.
    à jú 'û-mó ŋ-gàn j-á N-tígì N-tóô ŋ-gwé j-ì á n-dânwì he heard 9-story 9-the N-then N-send 1-wife 1-his to 9-church "When he heard the story, he then sent his wife to church."
    - c. bí kíí ntsí ndânwì láá bìjòró bí kó'ó níkàŋ.
      bí kíi n-tsî á n-dânwì láá bì-jòrô bí kó'ô á nì-kàŋ They when N-be Prep 9-church DEF 2-thieves SM climb Prep 5-ceiling "Whenever people are in church, thieves climb up into the ceiling."
  - d. *ndánwì mé bó sígí mfè'è béé.*n-dânwì í mě bó sígô m-fè'ê á béê
    9-church SM finish they descend N-go out Prep outside
    "When the service is over, they climd down and go outside."

It is evident from these examples that attributing a specific meaning to the preposition  $\dot{a}$  is an exercise in futility as it variously denotes "into", "to", "up to", "out of" (and in other contexts "at", "on", "in", etc.). The actual meaning of  $\dot{a}$  is contextually determined by the substantive that it precedes and at times by the verb with which it is used. Thus the real meaning of the preposition  $\dot{a}$  isolated from the substantive and the verb, seems to be that of "with respect to".

Hence the relevant sections of the utterances above may be translated as: "...entered with respect to the church", "...send with respect to the church", "...climb with respect to the ceiling", and "...go out with respect to the church".

The preposition  $\acute{a}$  combines with body parts to derive complex prepositions denoting location, benefactive, source, etc. About 80% of prepositions in Bafut are formed in this way.

# A. Location

To specify location,  $\dot{a}$  combines with the body parts  $\dot{a}t\hat{u}$  "head",  $\dot{n}f\hat{i}$  "face",  $\dot{n}ts\dot{u}$  "mouth",  $\dot{n}dz\dot{i}m$  "back", and  $\dot{m}f\dot{\partial}n$  "buttocks/anus/penis/vagina" and the locative elements  $\dot{m}b\dot{c}\dot{c}$ "side", and  $m\hat{u}m$  "inside", to form the complex prepositions outlined in the table below.

Body par	t	1	preposition	Sample phrase			
à-tû	"head"	á átû	"on (top)"	á átú ndâ	"on top of house"		
ù-∫î	"face"	á n∫î	"in front of"	á n∫í ndâ	"in front of house"		
n-tsù	"mouth"	á ntsù	"at opening of"	á ntsŭ ndâ	"at the doorstep"		
n-dzim	"back"	á ndzìm	"at back of"	á ndzìm ndâ	"at back of house"		
m̀-fə̀ŋ	"buttock"	á mfờŋ	"at bottom of"	á mfĩŋ ndâ	"under/below house"		
n-dzí'î	"vagina"	á ndzí'î	"below/lower part of"	á ndzí'ì ndâ	"below house/at lower part of compound"		
m̀-bèè	"side"	á mbèè	"beside/near"	á mbèè ndâ	"beside/near the house"		
mûm	"inside"	á mûm	"inside"	á múm ndâ	"inside the house"		

Table I: Body-part prepositions

The following sentences illustrate the use of some of these complex prepositions.

- (2) a. bìfíí mà'àtì náâ láá ndʒí'ì ndâ.
  bìfíì bí mà'àtô nàà láá á n-dʒí'î n-dâ
  Bafut SM rear animals DEF Prep 9-vagina 9-house
  The Bafuts rear/keep animals below/at lower part of the compound."
  - b. hdì wá tígí mmá 'á nísòn njá tú ndâ. à N-mà'â nì-sòŋ n-dì w-á tígì nj-á á à-tû n-dâ 1-mother 1-the SM D-Verb N-throw 5-tooth 5-the Prep 7-head 9-house "The old mother then threw the tooth on top of the house."

# B. Benefactive

The benefactive preposition "to/for" is formed by combining the ordinary preposition  $\dot{a}$  with the body part  $\dot{m}b\hat{o}$  "hands".

- (3) a. mfð wá tígi ntſásí mílù'ù mbó nùniyáá wâ. m̀-fɔ̀ w-á á N-t∫àsậ mì-lù'ù m̀-bó nù-nì-yáà tígì á w-á 1-chief 1-the SM D-Verb N-send Prep 6-hands 1-person-5-visit 1-the 6palmwine "The chief then sent palmwine to the visitor."
  - b. mhfð wá tági nwá mbí mbó nùni yáá wâ.
    m-fð w-á à tági N-wă m-bî á m-bó nù-ni-yáà w-á l-chief l-the SM D-Verb N-slaughter 9-goat Prep 6-hands 1-person-5-visit l-the

"The chief then slaughtered a goat for the visitor."

c. mfð wá tígi ŋwá mbí yú mbô. m-fð w-á à tígì N-wǎ m-bî m̀-bô γú 1-chief 1-the SM D-Verb N-slaughter 9-goat Prep 6-hands "The chief then slaughtered a goat for him/her."

In the third example in (c)), the normal preposition is replaced by a complex anaphoric form  $y\dot{u}$  which combines the meanings of the preposition 'for' and the pronoun 'him/her'. Elsewhere in the language,  $y\dot{u}$  is used as anaphoric locative adjunct meaning 'there'. This special use of  $y\dot{u}$  to mean 'for him/her' is unique to third person singular forms only (see chapter 4 for more on the pronoun system and chapter 12 for more the anaphoric use of  $y\dot{u}$ ). The combination  $y\dot{u} + body part$  is possible with all the other body part prepositions presented in table I above. Such combinations yield meanings like 'beside it', 'below it', 'above it', 'behind it', etc.

# C. Source/Origin

The source/origin preposition "from" is also formed by combining the ordinary preposition  $\acute{a}$  with the body part  $\grave{m}b\hat{o}$  "hands". In utterances, both the verb used and the context distinguish the benefactive from source/origin. In source/origin constructions, the use of  $\grave{m}b\hat{o}$  "hands" is obligatory when the complement (of the preposition) noun is animate. When the complement noun is inanimate,  $\grave{m}b\hat{o}$  cannot be used, instead  $\acute{a}$  alone is used.

(4)	a.	<ul> <li>mò kì kwèrí mìtſè mámû láá mbó kwímáŋkò'ò.</li> <li>mò kì kwérô mì-tſè mámû láá á m̀-bó ø-kwímáŋkò'ò</li> <li>I P2 take 6-idea this DEF Prep 6-hands 1-tortoise</li> <li>"I borrowed this idea from Tortoise."</li> </ul>
	b.	<i>mìtſè mámâ kì lŏ láá mbó kwímáŋkò'ò.</i> mì- mámû m-í kì lŏ láá á m̀-bô ø-kwímáŋkò'ò
		t∫è 6-idea this 6-SM P2 come DEF Prep 6-hands 1-tortoise "This idea came from Tortoise."
(5)	a.	<i>àmbê kì kwèrô d<b>ú 'ú</b>tì májû láá wǔsáâ.</i> àmbé à kì kwérô à- <i>dú 'útì</i> májû láá á à-wǔsáá Ambe SM P2 take 7-advice this DEF Prep 7-city "Ambe got this advice from the city."
	b.	<i>àd<b>úí `ú</b>tì májû kì ló láá wǔsáâ.</i> à-dh <b>ú `ú</b> tì májû á kì lǒ láá á à-wǔsáá 7-advice this SM P2 come DEF Prep 7-city "This advice came from the city."

In the examples in (5), the use of  $\dot{m}b\hat{o}$  will imply that the advice came indirectly through the people of the city and not directly (as an experience) from the city itself. This feature of  $\dot{m}b\hat{o}$  regarding its presence or not with certain types of nouns is attested only in source/origin constructions. In benefactive constructions, the presence of  $\dot{m}b\hat{o}$  is obligatory.

## 1.2. The preposition $n\hat{t}$

The preposition  $n\dot{t}$  normally encodes the meaning of instrument and accompaniment. In some very special constructions however, it can also encode an applicative meaning. In this special usage where  $n\dot{t}$  encodes the applicative meaning, its complement is a theme/patient NP.

- (6) a. nìbà 'à kì kògìtí mbà já nì múnwí. nìbà 'à à kì kógítô m̀-bà j-á nì ø-múnwí Niba SM P2 chop 9-meat 9-the with 1-knife "Niba chopped the meat with a knife."
  b. bì kì mî fù jí ní mìlù 'ù.
  - bì kì mî fù jí ní mìlù'ù.
    bì à kì mǐ à-fù j-í ní mì-lù'ù
    Bih SM P2 swallow 7-medicine 7-her with 6-Palm wine
    "Bih took (swallowed) her medicines with palm wine."
  - c. kwímáŋkð'ð lé ndù ù bísíŋ ní mìtſè.
    ø-kwímáŋkð'ð à lé N-dù ú bì-síŋ ní mì-tſè
    1-tortoise SM P3 N-teach 2-birds with 6-knowledge
    "Tortoise taught the birds a lesson".

Although the special construction in (c) is structurally very similar to those in (a-b), the semantic/thematic role of the noun phrase that comes after nf in (c) is different from that in (a-b). Whereas this NP in (c) is directly affected by the action of the verb, those in (a-b) are not. The post nf NPs in (a-b) are rather the means and the accompaniment through which the action of the verb is achieved. Thus in (a) for instance, "meat" was chopped; the knife being the instrument used in the action. In (c) on the other hand, what was taught was "knowledge/a lesson), the "birds" were only the recipients of the action of teaching. Thus, whereas the NP after nf in the example in (c) is a theme/patient, the NP after nf in (a-b) is an instrument or accompaniment. This suggests that while the preposition nf introduces goal participants, the semantics of the verb also plays a major role in encoding the various interpretations.

Other special uses of the preposition ni are provided in the examples below which employ stative and passive verbs.

(7) a. àntòò wá lùú nì ŋkxì.

ø-àntòò w-á à lúú nì ŋ-kxì 1-pot 1-the SM full with 1-water "The pot is full with water."

b. mhô wá kì kwó nì ŋká'â.
mhô whá kì kwó nì ŋhá'â
1-chief 1-the SM P2 die with 1-dysentery
"The chief died of/from dysentery."

The NP complements of ni in these examples can serve as subjects in other constructions that can be considered semantic paraphrases of the counterparts in (7). Thus we could have  $\eta k\dot{a} \dot{a} k\dot{a} Jwit\dot{a} mf\partial w\hat{a}$  "Dysentery killed the chief" as a semantic paraphrase of (7b).

## 1.3. Derived prepositions

The expression *derived prepositions* is used here to refer to a set of personal pronouns that are used in adverbial phrases to give the meaning of "together with", that is the meaning of accompaniment. These personal pronouns are:  $b\delta/b\delta bi$  "they/with them", bu/bubi "you(pl)/with you", bi i/bi "we/with us (exclusive)". Although the two variants in each case are virtually interchangeable, the variant that ends with bi is used especially when the following noun is in the plural form.

- (8) a. nìbà 'à kì yèć ndânwì bóbì mbû dʒî.
  nìbà 'à à kì yèŝ á ǹ-dânwì bóbì m̀-bû dʒ-î
  Niba SM P2 go Prep 9-church they with 9-dogs 9-his
  "Niba went to church (together) with his dogs."
  - b. á njàrá wáá kì kó bì 'î mbû.
    á n-jàrâ w-á-á kì kô bì 'ì m-bû
    Foc 1-thief 1-the+Foc P2 catch I + with 9-dog
    "The thief was caught by me together with a dog."
  - c. ò kálǒ fú búbì mbú dʒâ.
    ò káló fû búúbì m̀-bû dʒ-á you(sg) F2 go farm you with 9-dogs 9-the "You will go to the farm together with the dogs."

## 1.4. The definite preposition

The definite preposition  $w\dot{a}$  combines the functions of the ordinary preposition  $\dot{a}$  and a definitiviser. It is used exclusively in situations where a definite location, source or benefactive has been mentioned earlier on in the discourse. Following are some examples of its use.

- (9) a. mhô wá tập nt fást mhủ ủ wá mbó nùn yáá wâ.
  mô tô wó á á típ Not san the san
  - b. *àdì wá tígì mmá 'á nísòŋ njá wá tú ndâ.* n-dì w-á á tígì N-mà'â nì-sòn nj-á w-á à-tû n-dâ 1-mother 1-the SM D-Verb N-throw 5-tooth 5-the Prep head 9-house "The old mother then threw the broken tooth on the top of the house (the top already mentioned)."

Notice that the definite preposition still combines with body part nouns like the ordinary  $\dot{a}$  and  $n\dot{f}$ . In the example in (9a) for instance, a particular visitor had been mentioned or is understood in the context of the discourse. The speaker therefore uses the definite wá in this context for purposes of some sort of emphasis.

2. Adverbs

An adverb in Bafut is a word used to describe a predicative or a qualificative with respect to time, manner or place. Pure adverbs are particularly rare in the language and so other word

categories, especially substantives and deficient verbs (chapter 8), are employed adverbially. There is a close relationship between the noun and the adverb; many nouns are used as adverbs without any change or inflection and, further, many adverbs are directly formed from substantives by the use of inflectional formatives, and sometimes by the mere device of inserting a prepositional formative. Although the distinctions between time and place, in many cases, are by no means rigid, it is still most convenient to classify Bafut adverbs according to the traditional categories of manner, place and time.

#### 2.1. Manner adverbs

Manner adverbs can be formed from nouns, adjectives, numerals and ideophones. The formation processes involve vowel insertion, inclusion of a prepositional formative and reduplication.

# A. Adverbs from nouns

The formation of adverbs from regular nouns involves the insertion of the prepositional formative ni immediately before the noun. Nouns that lend themselves readily to this process are laid out in the table below alongside the derived adverbs. Sentences illustrating the use of these adverbs follow the table.

Table II. Adverbs derived from Noulis									
Noun		Derived Adverb							
mì-t∫è	"knowledge/wisdom"	ní mìt∫è	"wisely/intelligently"						
mì-tìì	"strength/energy"	ní mìtìì	"energetically/quickly/once"						
à-3î	"intention/cunning"	ní àzî	"intentionally/cunningly"						
mì-dà'à	"strength/energy"	ní mìdà'à	"energetically/quickly/once"						
n-jàŋô	"pain"	ní njàŋô	"painfully"						
Ŋ-gí'î	"trouble/suffering"	ní ŋgì'î	"with difficulty"						
nì-bɔ́'ɔ̂	"fear"	ní nìbó'ô	"fearfully"						

Table II: Adverbs derived from Nouns

(10) a. à kì jàtí mbà já nì mìtſè.

à kì jàtô m̀-bà j-á nì mì-t∫è he P2 share 9-meat 9-the with 6-wisdom "He shared the meat wisely (such that everyone had a piece)."

b. à kì játí mbà já nó 3î.

à kì jàtô m̀-bà j-á ní à-3î he P2 share 9-meat 9-the with 7-cunning "He shared the meat cunningly (reserving the choicest pieces for his friends)."

In the example in (10b), the vowel of the preposition  $n\hat{i}$  coalesces with that of the following noun giving rise to the vowel  $\hat{i}$ .

In this category of adverbials, the form of the substantive per se does not change and so what introduces the adverbial meaning is the prepositional formative  $n\hat{t}$  as well as the meanings of, and pragmatic relationship between the main verb and the post- $n\hat{t}$  substantive. The ordinary preposition  $n\hat{t}$  generally encodes an instrumental meaning but in (10a – b), "wisdom" and "cunning" are not instruments that can be used to share meat and so pragmatic considerations favour an adverbial interpretation.

## B. Adverbs from adjectives

Bafut has a very limited number of pure adjectives (just a little over 4) and only one of these *sigini* 'well/nice' is used adverbially. Deriving an adverb from an adjective involves prefixing the vowel i to the adjective. The presence of this vowel is hardly ever felt on the surface due to the vowel deletion process which targets the second of two tautosyllabic vowel sequences. The presence of the vowel can however be felt in the example below which is rendered slowly and deliberately.

(11) à kì nǒŋ ísîgìnì.
à kì nòŋô í-sígínì he P2 sleep well
"He slept well/nicely."

## C. Adverbs from ideophones

Certain classes of ideophones can be used as adverbs describing manner in respect of transitive verbs. These adverbs are usually preceded by the formative  $\dot{a}$  whose presence may not always be felt in surface forms because of vowel deletion effects. Unlike nf in the case of adverbs formed from nouns,  $\dot{a}$  does not have any prepositional meaning. Examples of ideophones functioning as adverbs in transitive verb constructions are given below.

- (12) a. mà kì sìgìsí bwíí wâ bóàbóà.
  mà kì sígíá ø-bwíí w-á à-bóàbóà
  I P2 lower 1-straw 1-the slowly/gently
  "I lowered the straw slowly/gently/gradually."
  - b. mà kì lìgí nsòò wá yúmbô dàŋàdàŋà
    mà kì lígá n-sòò w-á yú-m-bó à-dàŋàdàŋà
    I P2 cultivate 1-farm 1-the him-6-hands freely
    "I cultivated the field for him for free."

Another adverb which falls into this category but which is somehow different from the others is  $\dot{a}$ - $\eta g \dot{a} \dot{\eta} g \dot{a} \dot{a}$ . This adverb resembles the others in form and function but it is different in that whereas the non-reduplicated form in the previous two has no specific independent meaning, the non-reduplicated form in this latter has a specific meaning: "a period of time". The use of this adverb is illustrated below.

- (13) a. mà fwòŋmá mbó yò ŋgááŋgáá má mìlù 'ù ká ʒwítá yô.
  mà fwóŋâ-mà á mbô yò á-ŋgáàŋgáà má mìlù 'ù mí ká ʒwítâ yô I say+Asp P hands you time time that pwine SM F0 kill you "I have told you repeatedly that drinking will kill you."
  - b. <u>ŋgwììní wò fáâ ŋgááŋgáá.</u>
    ŋ-gwììnì í wǒ fáà á-ŋgáàŋgáà
    9-locusts SM fall here time time
    "Locusts come here frequently/time and again."

An adverb such as  $\dot{a}-d\dot{a}\eta\dot{\partial}d\dot{a}\eta\dot{\partial}$  "for free" can be preceded by the intensifier tsi" which means "only" but the presence of this intensifier does not have any significant effect on the meaning of the utterance. Thus including this intensifier in the example in (12b) does nothing more than emphasise the point that the cultivation was done for free.

## D. Adverbs from numerals

Adverbs describing manner can also be derived from numerals. The derivational process involves a simple reduplication of the numeral which is inflected for agreement. Numerals in Bafut function like adjectives and thus take an agreement marker determined by the class of the nouns that they describe. The following examples illustrate the use of the numerals "one" and "two" to describe the manner of an action performed by classes 1 and 2 nouns.

(14) a	bóó bjá lí mfè'è ŋkxókí jîmó'ójàmó'ô										
	bóô	bjâ	bí	lí	N-fê'ê	N-kxàkâ	jímð'ójímð'ô				
	children	the	SM	P1	N-go out	N-run	one one				
	"The ch	nildre	n ran	out	one after	the other/or	ne at a time."				

b. bóó bjá tóó ŋkàŋ bíbáábíbáâ.
b-óò bj-á bí tóò á ŋ-kàŋ bíbáábíbáà
2-children the SM stand Prep 1-line two two
"The children are lined up in pairs."

The numerals  $m\partial'\partial$  "one" and  $b\dot{a}\partial$  "two" take the agreement markers  $j\dot{i}$ - and  $b\dot{i}$ - respectively for the classes 1 and 2 nouns "child(ren)". In the first example in (14a), although the noun is plural (class 2), the numeral takes the agreement marker for class 1 in order to correspond to the idea of one child out of a group of many performing the action at a time. That is, it is one child that gets out and escapes at a time and not all the children at the same time.

#### 2.2. Place adverbs

There are no locative adverbs per se in Bafut except for a restricted class of demonstrative pronouns. Instead, ordinary substantives are used as adverbs; the only requirement being that the substantive be preceded by the preposition  $\dot{a}$ . These locative phrases denote the place at, on, in, into, to, from or out of which the action takes place. The specific meaning of the locative phrase is determined by the verb with which it is used, or the context in which it is found; for instance:

- (15) a. *ntsò wá lí mfè'á wùsáá*n-tsò w-á í lí N-fè'é á à-wùsáà
  1-war 1-the SM P1 N-go out Prep city
  "The war happened/took place in the city."
  - b. nó já lí mfè 'á míjáá.
    n-ó j-á ì lí N-fè 'é á ø-mijàà
    9-snake 9-the SM P1 N-go out Prep 1-river
    "The snake came out of the river."
  - c. mà lí nníŋ ŋkábí jáá ŋkòm.
    mà lì N-níŋô ŋ-kábí j-á á ŋ-kòm
    I P1 N-put 9-money 9-the Prep 9-box
    "I put the money in a box."

d. mà lí nlàgǐ ŋkábí jùá jàùndè.

mà	lì	N-lògâ	ŋ-kábî	j-ù	á	jàùndè						
Ι	P1	N-take	9-money	9-this	Prep	Yaounde						
"I too	"I took this money from Yaounde."											

e. *mà lí ntóó mú wáá jàùndè.* 

mà lì N-tóò m-û w-á á jàùndè I P1 N-take 1-child 1-this Prep Yaounde "I sent the child to Yaounde."

In these examples, the same preposition  $\dot{a}$  denotes "at", "out of", "in", "from" and "to". A specific interpretation can only be obtained from the meaning of the verb used as well as the context in which the locative phrase is used. For example, only context can tell us that in (15a) we are dealing with the place where an action took place while in (15b) we are concerned with the place out of which something came. In (15d), the verb  $l\partial g \partial$  "take" signals that the preposition  $\dot{a}$  denotes "from" while in (15e) the verb  $t \dot{o} \partial$  "send" signals that the same preposition denotes "to". Notice that the vowel deletion rule which targets one of two contiguous vowels is suspended in these examples. The preposition  $\dot{a}$  is preserved even though it is preceded by another vowel. This is probably due to the fact that  $\dot{a}$  is the only morpheme, unlike in other cases where body parts and other elements participate in, marking the preposition in these examples.

The locative pronoun instantiates the only case of pure locative adverbials in Bafut. This pronoun functions like the demonstrative pronoun describing a location near the speaker (NS), near the listener (NL) and far away from both speaker and listener (FSL). There are three forms of this locative each determined by the degree of proximity between speaker, listener and object referred to. The first form signifies "here" indicating proximity to speaker. The second form signifies "there" indicating proximity to the listener. The third signifies "yonder" indicating relative distance from both speaker and listener but indicating that the location is within sight and can be pointed at. The three locative pronouns are: fáa "here (NS)", fja "there (NL)" and fn "yonder (FSL)". Their use is illustrated in the following sentences:

(16)	a.	té 'é ŋkjè já fáà.	b.	té 'é ŋkjè já fjâ. <sup>c.</sup> té 'é ŋkjè já fîi.	
		té'ê ŋ-kjè j-á put 9-basket 9-the	here	té'ê ŋ-kjè j-á fjâ té'é ŋ-kjè j-á put 9-basket the there put 9-basket 1the	yonder
		"Put the basket here.		"Put the basket there." "Put the basket yo	nder.

Each locative pronoun has three forms corresponding to three different degrees of emphasis which we can capture in a scale ranging from 0 - 2. The simple locative pronouns presented above are the neutral forms (no emphasis) corresponding to the 0 degree emphasis. The other forms corresponding to the first and second degree emphasis are derived from the simple/neutral forms via suffixation and reduplication plus infixation. All the forms are outlined in the table below.

Near Speaker	Near	Far from Speaker	Degree of					
(NS)	Listener	and Listener	Emphasis					
	(NL)	(FSL)						
fáà	fjâ	fîi	0					
fálà	fjálâ	fílì	1					
fálàfáà	fjáláfjâ	fílìfîi	2					

|--|

In actual usage, the degree of emphasis corresponds to the number of times that the speaker is forced to use the locative pronoun in a dialogue situation. Generally, the 0 degree emphasis, (i.e the simple/neutral locative pronoun) corresponds to the simple, neutral, first time of use. The 1 degree emphasis corresponds to a situation where the speaker has to repeat the pronoun for the first time. If he/she has to repeat it a second time, this will correspond to the 2 degree emphasis. Thus, picture this scenario where a speaker wants a listener to place an object at a specific spot near him (the speaker).

Description of Listener's action Neutral first time	Speaker's vocal reaction nòŋsí fáà "put it here."
Listener misses spot	<i>ŋgáŋ, fálà</i> "no, here!"
Listener again misses spot. Speaker irritated. Voice louder.	<i>ŋgáŋ, fálàfáà</i> "no! here I mean"

Some speakers prefer to use alternative forms  $f\dot{a}\dot{a}m\dot{o}/f\dot{j}\dot{a}m\dot{o}/f\hat{i}\dot{m}\dot{o}$  in the place of the first degree emphatic forms  $f\dot{a}\dot{a}/f\dot{j}\dot{a}\dot{a}/f\dot{j}\dot{a}\dot{a}/f\dot{j}\dot{a}\dot{a}/f\dot{j}\dot{a}\dot{a}/f\dot{j}\dot{a}\dot{a}/f\dot{j}\dot{a}\dot{a}/f\dot{j}\dot{a}\dot{a}/f\dot{j}\dot{a}\dot{a}/f\dot{j}\dot{a}\dot{a}/f\dot{j}\dot{a}\dot{a}/f\dot{j}\dot{a}\dot{a}/f\dot{j}\dot{a}\dot{a}/f\dot{j}\dot{a}\dot{a}/f\dot{j}\dot{a}\dot{a}/f\dot{j}\dot{a}\dot{a}/f\dot{j}\dot{a}\dot{a}/f\dot{j}\dot{a}\dot{a}/f\dot{j}\dot{a}\dot{a}/f\dot{a}/f\dot{a}\dot{a}/f\dot{a}/$ 

The locative pronouns can also be used prepositionally in the sense that they precede a noun specifying the location of the noun in respect of the distance separating the speaker from the listener.

- (17) a. *3ĭ nlàó ŋkábí já fàá ndá. 3ĭ* N-làô ŋ-kábì j-á fáà n-dâ
  come N-keep 9-money 9-the here 9-house
  "Come and keep the money in this house (in which I am/near me)."
  - b. *lòó ŋkábí já fjá ndâ.*lòô ŋ-kábì j-á fjá n-dâ
    keep 9-money 9-the there house
    "Keep the money in that house (in which you are/near you)."
  - c. yèć nlàó ŋkábí já fìí ndâ.
     yèć N-làô ŋ-kábì j-á fìí n-dâ
     come N-keep 9-money 9-the yonder 9-house
     "Go and keep the money in that house yonder."

In the first example, the location is near the speaker. It is near the listener in the second and far from both of them in the third case.

# 2.3. Time adverbs

Time adverbials in Bafut are words which indicate periods of time. These words do not have special inflections and some of them can be employed elsewhere as ordinary nouns. The majority of them however do not exhibit ordinary nominal properties such as number marking and modification by elements such as adjectives, determiners, pronouns, etc. Time adverbials do not have any special inflections but are generally positioned after the verb (or object noun phrase) without any accompanying prepositional element. Some of them however take a variant of the locative pronoun to specify "next" or "last" as in "next week" and "last week". The following groups can be attested:

Group A: Adv	v. only	Group B: Pron. + Adv.		
∫ìî	"today"	fìí ndʒwî	"next day"	
jòò	"yesterday/tomorrow"	fìí ỳgjà	"next week"	
mbìì	"former times"	fàá sáŋ	"this month"	
tìtwúgî	"morning"	fìí lòò	"next year"	
∫í'ín <del>í</del>	"afternoon"			
<u> </u> jkwêfd	"evening"			
nìtwúgî	"night"			
tsîtsòŋ	"now/presently"			
<u>nd</u> zwîts <del>ì</del> m	"everyday"			
lélé	"everyday"			

Table 9.IV: Time Adverbials

The words in the first group are used without any inflections or accompanying grammatical elements such as prepositions to indicate a period of time. This group contains words which seem to be genuine adverbs in the language since the words do not exhibit properties of other word classes such as nouns (no number morphology, cannot be modified by a determiner, etc.). The words in group B cannot be used independently to mark a period of time; they must co-occur with a variant of the locative pronoun in order to qualify as time adverbials. The words in this group are ordinary substantives which, elsewhere, inflect for number and class and also accept modifiers such as adjectives, determiners, pronouns, etc.

- (18) a. nìbà 'à lí nʒì nî ŋkábí já ſìî.
  nìbà 'à à lí <sub>N-3ì</sub> ní ŋ̀-kábî j-á ſìî
  Niba SM P1 N-come with 9-money 9-the today
  "Niba came with the money today (he brought the money today)."
  - b. bốô bá kálð yèè ndâŋwà 'ànì fìí lòò. b-á b-óò bí káló yèé á n-dâ-nwà'ànì fìî à-lòò 2-my SM F2 2-children go Prep 9-house-book Loc. 7-year "My children will go to school next year."
  - c. mábú 'ú ká lénsí níkwí ní mfð njá fàá ngjà.
     ø-mábú 'ú à ká lénsí nì-kwí n-í m-fô nj-á fàâ ŋ-gjà
     1-mabu 'u SM F0 announce 5-funeral 5-AM 1-chief 5-the Loc. 9-week
     "Mabu 'u (a special masquerade) will announce the chief s funeral this week."
  - d. <u>ŋùtsù kì tòó ntó'ó jì 'ì fìí lòò.</u>
    ŋù-tsù à kì tòô n-tó'ô j-ì'ì fìî à-lòò
    Person-certain SM P2 burn 9-palace 9-our Loc. 7-year
    "Someone burnt our palace last year."

The examples in (18b, 18c and 18d) employ the locative pronouns  $f\hat{a}\hat{a}$  and  $f\hat{i}\hat{i}$  to specify a period of time in the present, past and future. The same pronoun  $f\hat{i}\hat{i}$  is used in (18b and 18d) and it is only the tense which helps to distinguish between "last year" and "next year" reference.

Conclusion

Although we decided to treat prepositions and adverbs together in this chapter, it is worth mentioning that in some languages, it might actually be more expedient treating them apart. This will be the case especially for languages which have distinct adverbs whose form and function does not require prepositions. Such languages are, to the best of my knowledge, very rare in the Grassfields region of Cameroon. The languages in this region often have very few prepositions (usually two or three) which then combine with various formatives to derive the meaning and function of an adverb. However, researchers should bear it in mind that the two categories of adverbs and prepositions can be treated independently.

# Chapter 10 Interrogatives and focus

# Introduction

This chapter focuses on the formation of questions and focus constructions. The decision to treat questions and focus together (i.e. in the same chapter) is driven by the structural similarities between the two constructions. The formation of questions involves very similar, if not identical prosodic, morphological and syntactic means as in focus. We explore these different means in both constructions while highlighting noticeable similarities and differences.

# 1. Question formation

Questions in Bafut divide into four major categories, some of which are capable of finer subdivisions. These categories are (a) yes-no questions, (b) content questions, (c) alternative questions and (d) confirmation questions. While prosody plays a major role in the formation of most of these questions, only some of them make use of morphological markings and a very restricted number exploit syntactic properties such as word order changes.

# 1.1 Yes-no questions

Yes-no questions, as the name implies, require a simple  $ihg\delta$  "yes" or  $ng\delta n$  "no" for an answer. The morphosyntactic structure of yes-no questions is very similar to that of ordinary declarative sentences. Four factors that relate to the phonology of the language however distinguish yes-no questions from declarative sentences. Specifically, yes-no questions are marked by (i) suspension of downdrift, (ii) a general suspension of boundary L tone docking, (iii) a general rise in intonation, and (iv) a faster delivery rate. The following examples illustrate suspension of downdrift. Compare the question example in (b) with the declarative counterpart in (a). The digits after the free translation represent the relative heights of the different H tones in the entire utterance with 5 representing the highest pitch level.

(1) a. bó ká kó síŋ wâ. (5 4 3 2 1)
bó ká kô ø-síŋ w-á
they F0 catch 1-bird 1-the
"They will catch the bird."

b. bó ká kó síŋ wá? (5 5 5 5 5)
bó ká kô ø-síŋ w-á
they F0 catch 1-bird 1-the
"Will they catch the bird?"

In the declarative sentence in (a), the effect of the automatic lowering of subsequent H tones is visible (cf the digits within parenthesis which represent pitch levels). In the question sentence in (b), this automatic lowering is no longer attested as we notice that all the high tones maintain the highest pitch level (5).

The effect of the boundary L tone on question sentences depends a lot on the nature of the final syllable of the question sentence. As noted in earlier chapters, words in isolation and in sentence final position generally accept a L boundary tone such that an underlyingly H tone word such as  $/n\delta/$  'drink!' will surface with a falling contour tone when in absolute final position. In questions ending with this category of words that generally accept the boundary

L tone, boundary L tone docking is suspended such that the final syllable will surface with a H tone instead of the falling contour tone. This is illustrated in the sentence below.

(2)	a.	bì k	i ligí	nsòò	wá nnô			
		bì	à	kì	lígô	n-sòò	w-á	N-nó
		Bih	SM	P2	cultivate	1-farm	5-the	N-drink
		"Bih	culti	vated	the farm	and the	n dranl	wine (perhaps to celebrate)."

b.	bì k	i ligi	(nsòò	wá nnó	?		
	bì	à	kì	lígô	n-sòò	w-á	N-nó
	Bih	SM	P2	cultivate	9-farm	9-the	N-drink
	"Did	Bih	drink	after cult	ivating t	he farm	?"

In the question sentence in (2b) the verb 'drink' surfaces with a H tone instead of the falling contour as in the declarative sentence.

A second category of words in Bafut generally do not accept the boundary L tone. This category sub-divides again into two groups: nouns with an underlying HH tone pattern (e.g. *fórí* 'rat') and verbs with an underlying  $\widehat{LH}$  pattern (e.g. group B verbs (cf chapter 6) such as 3i 'come!'). In the final position of question sentences, words with the underlying HH pattern such as *fórí* 'rat' maintain their H tones (cf e.g. 3). On the other hand, words with the  $\widehat{LH}$  sequence surface with a final L tone in question sentences just as in ordinary declarative sentences (cf e.g. 4).

(3)	a.	ò kì∫w	vǒŋ mź si	ùù ká	kó fói	rí.			
		ò kì	∫wóŋâ	mэ́	sùù	à	ká	kó	ø-fórí
		-	say aid that Su					catch	1-rat
	b.	ò kì∫w	vǒŋ má si	ùù ká	kó fói	rí?			
		ò kì	∫wóŋậ	mś	sùù	à	ká	kó	ø-fórí
		you P2	say	that	Suh	SN	A FO	catch	1-rat
		"Did yo	ou say that	t Suh v	vill cat	tch a	rat?"		
(4)	a.	(kàá) n	nìlhí mjá k	(ì Wá'á	í <u>3</u> ì.				
		(kàá)	mì-lhí	mj-á	mí	kì	wá'â	3ľ	
		•	5-ants nts did not			P2	Neg	come	
		The al	ns ala not	come	•				
	b.	(kàá) n	nìlhí mjá k	(ì Wá'á	í <i>3</i> ì?				
		(kàá)	mì-lhí	mj-á	mí	kì	wá'â	i zì	
		Neg	ants	the	SM	P2	Neg	con	me
		"Did th	e ants not	come	?"				

All of these question sentences (from (1) to (4) are produced with a rising intonation and the rate of delivery is a lot faster in the questions than in the ordinary declarative sentences.

1.2. Content questions

Content questions seek information about the identity of a referent. They divide into three sub categories following their mode of formation. These three categories are: (a) simple content questions, (b) passivised questions and (c) focused content questions. Simple content

questions are of the type "who did the police beat?", passivised questions are of the type "who was beaten by the police?" and focused content questions are of the type "who is it that the police beat?" Whether simple, passivised or focused, the content question employs question words (Wh-words) such as  $w\partial$  'who' (the pronoun "who" is not directly related to the word for person which is  $\eta \dot{u}$ ),  $\dot{a}k\partial$  'what',  $\dot{a}j\dot{a}$  'why',  $m\partial k\partial$  'how',  $f\partial$  'where' and  $n\partial\partial k\partial$  'when'. The formation of the three types of questions is sensitive to syntactic positions (subject, object, oblique) such that while all three modes of formation can be used to question a constituent in one syntactic position, only two are used to question constituents in other positions.

#### 1.2.1 The simple content question

The simple content question is used to question subject NPs only. In their formation, the question word occupies the syntactic position corresponding to the constituent about whose identity information is being requested. There is no rearrangement of the linear distribution of words and only the question word plus a general rise in intonation mark the utterance as a question. Following is an example in which the subject of a transitive sentence is questioned.

(5)	a.	wò .	wò kì mòòntí ntám dʒá?								
		wò	à	kì	mòòntô	n-tâm	dz-á				
		who	SM	P2	touch	9-shoes	9-the				
		"Wh	lo tou	ched	the shoes'	?"					

This is not a very common mode of question formation in the language and questions formed in this way are used to express defiance or to deny an assertion. Thus the example above is used in a context where the speaker expects a 'no body' answer which will serve to deny an earlier claim that someone had touched the shoes.

When the subject NP questioned is an associative noun phrase, the question can target either the entire associative phrase or just the modifying (genitive) noun. Questioning the head noun is unacceptable, or at best, produces rather odd results.

b. nìsòŋ ní bí kì tsòŋó bó jâ.

nì-sòŋ	n-í	bì	n-í	kì	tsàŋâ	à-bó	j-à					
5-tooth	5-AM	Bih	5-SM	P2	wound	7-hand	5-my					
"Bih's tooth wounded my hand."												

c. àkà kì tsàŋá bó jâ?

àkà á kì tsàŋâ à-bó j-á what SM P2 wound 7-hand 7-my "What wounded my hand?"

d. nisòn ní wó kì tsònó bô jâ?

nì-sòŋ n-í wò ní kì tsòŋó à-bó j-á 5-tooth 5-AM who SM P2 wound 7-hand 7-my "Whose tooth wounded my hand?"

e.? àkà bí kì tsàŋá bô jâ?

àkà H bì á kì tsờŋô à-bó j-á what AM Bih SM P2 wound 7-hand 7-my "What of Bih's wounded my hand?" (6) a. mìlù'ù mí ngwà kì kwùrìnô.

mì-lù'ù	m-í	ŋgwà	m-í	kì	kwùrìnô					
6-Palm wine	6-AM	Ngwa	5-SM	P2	spill out					
"Ngwa's palm wine got spilt."										

b. àkà kì kwùrìnô?

what

àkờ á kì kwùrìnô P2 what SM spill out "What got spilt?"

c.	. mìlù'ù mí wó kì kwùrìnô.									
	mì-lù'ù	kwùrìnô								
	6-Palm wine	6-AM	who	5-SM	P2	spill out				
	"Whose pal									

àkð ngwà kì kwùrìnô? d.? àkà ngwà á Η kì

AM Ngwa SM

kwùrìnô P2 spill out "What of Ngwa's got spilt?"

We have used the two examples above to demonstrate that the same situation occurs whether the associative construction expresses alienable or inalienable possession or whether it is animate or inanimate. In all cases, either the entire associative construction or the modifying genitive noun alone is questioned. The situation is different in coordinate structures.

- (7)a. ngwà bó mbé kì fú bóò. kì fû à-bóò ngwà bó àmbé bó á Ngwa Ambe they P2 7-hunt and go to "Ngwa and Ambe went hunting."
  - b. ngwà bó wò kì fú bóò?

ŋgwà bó wò bó kì fû á à-bóò who they P2 7-hunt Ngwa and go to "Ngwa and who went hunting?"

- wò bó mbé kì fú bóò? c. bó àmbé à-bóò wò bó kì fû á they Ambe 7-hunt who and P2 to go "Who and Ambe went hunting?"
- d. bìwò kì fú bóò? bìwò bí kì fû á à-bóò who (pl) SM P2 7-hunt go to "Who (pl) went hunting?"

As we notice, either the first or the second conjunct can be questioned. When the full coordinate structure is questioned, the questioned word is prefixed with a plural morpheme  $b\dot{t}$ for humans (bi-wo) and i for non-humans (i-ko).

Other constituents that can be questioned using the simple constituent method are adverbials of time, place, manner and reason.

àbín já ká làgìná nóókà ? (8) a.

à-bîn j-á á ká lògìnô nòò-kò 7-dance 7-the SM F0 begin time-what "When is the dance scheduled to begin?"

b. *ìsóó yù ká ŋì fó?* 

n-sóð y-ù f ká ŋì fó
1-elephant 1-this SM F0 defecate where
"Where will this elephant defecate?"

- c. mà ká bóó ndá jù máká?
  mà ká bóà n-dâ j-ù máká
  I F0 build 9-house 9-this how
  "How will I build this house?"
- d. àmbê kì kừm ndá jáâ já?
  àmbé à kì kùmó n-dâ j-á ájá
  Ambe SM P2 demolish 9-house 9-the why
  "Why did Ambe demolish the house?"

#### 1.2.2. The passivised question

The passivised question is the most natural and common means of questioning the identity of subject NPs in Bafut. This category of questions is called passivised questions because their structure is similar to that of the passive construction in Bafut. In their formation, a number of syntactic changes affect the basic SVO word order. First, in intransitive verb structures, the question is introduced by a focus marker  $\acute{a}$  while the wh-word questioning the identity of the subject NP occurs in a position after the verb.

(9) a.  $\eta \dot{u} n \dot{i} \gamma \dot{a} \dot{a} l \dot{\epsilon} n \dot{z} \dot{i}$ .

nù-nì-yáà à lέ n-3ì Person-5-SM P3 N-come visit "A visitor came." b. á lě nʒì wó? á lέ n-3ì WÓ P3 N-Foc who

"Who came."

In transitive verb structures, the object NP is preposed to a position before the verb while the subject wh-word is postposed after the verb. The object NP in sentence initial position is obligatorily stressed: all nouns with a prefix change the low tone of the prefix to high while nouns with a null prefix, including some nouns of class 1 whose prefixes are not clearly separable from the root (e.g. mangipe 'woman') are preceded by the focus marker a. The object NP is followed by the anaphoric definitiviser laa. Generally, the contracted form of the definitiviser (aa) is used and because of vowel deletion, only tonal changes attest to its presence in surface forms. In the following examples, we use the full form of the definitiviser for clarity.

(10) a. màngjè ká tſwá tákwúrè wá.

m-àŋgjè à ká t∫wá ø-tákwúrè w-á 1-woman SM F0 hold 1-leopard 1-the "A woman will hold the leopard."

- b. á tákwúró wá láá kǎ t∫wá wó?
   á ø-tákwúrô w-á láá ká t∫wâ wò
   Foc 1-leopard 1-the DEF F0 hold who
   "Who will hold the leopard?"
- (11)a. àmbê kì dʒí nìbò'ò njâ. àmbé à kì nì-bò'ò nj-á dzî Ambe SM P2 5-pumpkin 5-the eat "Ambe ate the pumpkin."
  - b. níbô'ô njá láá kì dʒí wô?
    nì-bô'ô nj-á láá kì dʒî wô
    5-pumpkin 5-the DEF P2 eat who
    "Who ate the pumpkin?"

The same question could also be asked without preposing the object NP. In this case, the verb is repeated and the object NP comes after the second instance of the verb. In the P1 and P3 past tenses, the second instance of the verb obligatorily takes a consecutive homorganic nasal prefix.

- (12)a. *ħkìrì kì t∫wá ndðŋní dʒâ.* <u>'n-kìrì</u> Í kì n-dðηnî tſwâ dz-á 1-rope SM P2 hold 9-bamboos 9-the "A rope held the bamboos together."
  - b. á kì tſwâ kò ntſwá ndŏŋní dʒâ? á kì tſwâ àkờ N-t∫wâ n-dðŋnî dz-á hold N-hold 9-bamboos 9-the Foc P2 what "What held the bamboos together?"

Questioning the subject NP in constructions with a PP is not very different from the cases illustrated in (10-12): the object NP is either preposed or it remains inside the VP while the subject wh-word is postposed after the verb. The PP is either preposed along with the object NP or it remains in its original position at the end of the sentence (in the examples that follow, the vowel of the preposition nì coalesces with the initial vowel of the following noun giving rise to the vowel  $\vartheta$ ).

- (13)a. bì kì lìgí nsòò wá nà sô. à bì kì lìgá n-sòò w-á nì à-số Bih SM P2 cultivate 1-farm 1-the with 7-hoe "Bih cultivated the farm with a hoe."
  - b. ńsóó wá láá kì lìgí wò nô sô? láá n-sòò w-á kì lígá wò ní à-số 1-farm 1-the DEF P2 cultivate 7-hoe who with "Who cultivated the farm with a hoe?"

c.	ńsóó wá nà só láá kì lìgí wò?										
	'n-sòò	w-á	nì	à-só	láá	kì	lígá	wò			
	1-farm	1-the	with	7-hoe	DEF	P2	cultivate	who			
	"Who c	ultivate	ed the	farm w	vith a l	10e?"	,				

d. á kì lìgí wò nlígí nsóó wá nò sô? kì lígá wò N-lígá á n-sòò w-á nì à-số N-cultivate 1-farm Foc P2 cultivate who 1-the with 7-hoe "Who cultivated the farm with a hoe?"

The interpretation of the example in (b) in which the object NP is separated from the PP is not very different from the one in (c) where the two are not separated. In some discourse contexts such as in (14) however, it is possible to interpret the PP as a modifier of the object NP.

(14)	a.	sùù kì bòó ndá tú ntá'â.	
		hùù à kì bóô n-dâ á à Suh SM P2 build 9-house on 74 Suh built a house on a hill."	
	b.	<i>ídá tú ntá 'á láá kì bòó wò?</i> n-dâ á à-tû H n-tá'à lá	iá kì báô wà

n-dâ á à-tû H n-tá'à láá kì bóô wò
9-house on 7-head 7-AM 1-hill DEF P2 build who
"Who built a house on a hill?"

The PP in this example could be interpreted as a locative or a descriptive modifier. Thus, the question could be interpreted in two ways: (a) who built the house on the hill (as opposed to in the valley)?, (b) who built that type of a house; a house on the hill (as opposed to a house in the valley)?

# 1.2.3. The focus question

As the name implies, the formation of a focus question involves the use of a focus mechanism. Focus questions in Bafut further divide into two categories depending on the type of focus mechanism employed. These are in situ focus and cleft focus questions.

# A. In situ focus questions

In in situ focus questions, the question word occupies the grammatical position (subject, object, oblique) corresponding to the constituent about whose identity information is being sought. The formation of this category of questions employs the focus particle a whose distribution changes with the syntactic position of the question word. If the question word is in object position, the focus particle comes immediately after the verb.<sup>1</sup> If the question word is in oblique position, the focus particle precedes the prepositional phrase, cliticising onto the preceding object NP (if there is one) or onto the verb. Subject NPs are never questioned using in situ focus. Following are examples of object and oblique questions.

(15)	máà wá dzé	'é ndó	ò jì.							
	ø-máà	w-á	á	dzé'ê	n-dóò	j-ì				
	1-grandmother	1-the	SM	feed	1-husband	1-her				
	"The grandmother is feeding her husband."									

<sup>&</sup>lt;sup>1</sup> In the phonology, it actually cliticises onto the immediately preceding word.

b.	máà wá dzé'á wò?										
	ø-máà	ø-máà w-á á dzé'é á v									
	1-grandmother	the	SM	feed	Foc	who					
	"Who is the grandmother feeding?"										

- (16)a. àbàrá kì dì 'í mándʒì mbó sùù. à-bàrź m-bô á kì dì'ô ø-mándzì á sùù P2 7-madman SM show 1-road 6-hands Suh to "A madman showed Suh the way."
  - b. àbàrá kì dì 'í mándziá mbó wò? à-bàr**î** á kì dì'ô m-bô wò ø-mándzì á á 7-madman SM P2 show 1-road Foc 6-hands to who "To whom did a madman show the way?"

In the surface form, the focus particle cliticises onto the verb and the phonology subsequently deletes the preposition 'to'.

Adverbials of time, manner, place and reason can also be questioned using in situ focus.

- (17) a. màŋgjè wá ká dzwíá nóòkà?
  m-àŋgjè w-á à ká dzwî á nóòkà
  1-woman 1-the SM F0 give birth Foc when
  "When will the woman give birth?"
  - b. ò kì làó bàà jáá fó?
    ò kì làô à-bàà j-á á fó
    you P2 keep 7-bag 7-the Foc where
    "Where did you keep the bag?"
  - c. *ò kì nàŋsó mítù wáá mókó?*

à kì náŋsá ø-mítù wá á máká
you P2 fix 1-vehicle the Foc how
"How did you fix the vehicle?"

d. àmbê kì kừm ndá jáá já? àmbé à kì kùmź n-dâ j-á á ájá SM Ambe P2 demolish 9-house why the Foc "Why did Ambe demolish the house?"

The focus particle introduces emphasis of the type 'when is it that...?', 'where is it that ...?', etc. in these examples.

#### B. Cleft questions

In the formation of cleft questions, the question word is transposed to the beginning of the utterance, introduced with the cleft a n f' it is' which is generally contractible to simply a. The constituent sentence from which the question word is extracted then follows the question word introduced by the complementiser  $m \delta$ . All grammatical positions (subject, object, object, object and oblique questions.

(18) a. àdzòŋ já kì wǒ.

à-dzòŋ j-á á kì wǒ 7-giant 7-the SM P2 fall "The giant fell down."

- b. à ní wò má kì wǒ ? à ní wò má à kì wð is who COMP SM P2 fall it "Who is it that fell down?"
- (19) tsó'ó lé mbàrí nsóó míbǎ jú. a. lέ N-bàr**î** á mì-bà j-ù à n-sə́ə̀ ø-tsó'ó SM P3 N-carry on 1-Partridge 1-Elephant 6-wings 6-her "Partridge carried Elephant on her wings."
  - b. à ní wò mó tsó'ó lé mbàró míbă jú. à ní wò mź à lέ N-bàr**î** á mì-bà j-ù ø-tsó'ó COMP 1-Partridge SM P2 it is who N-carry on 6-wings 6-her "Who is it that Partridge carried on her wings?"
- (20) a. àmbê kì nòŋsí ŋkábó mbèê ŋkxì.
   àmbé à kì nòŋsô ŋ-kábî á mbèê ŋ-kxì
   Ambe SM P2 put 9-money Prep side 1-water
   "Ambe placed money near the stream."
  - b. à nó kò mó mbé kì nònsí nkábí yú mbèè? à ní àkà àmbé kì mź à nòŋsô *'n*-kábî mbèè γú what COMP Ambe P2 place 9-money it is SM there near "What is it that Ambe placed money beside?"

In the last example, the preposition changes its form from  $\dot{a}$  to  $\gamma \dot{u}$  as is usually the case when the object of a preposition is transposed. Though 80% of speakers prefer having  $\gamma \dot{u}$  in these examples, its presence is not very obligatory.

#### 1.3 Alternative questions

Alternative questions are formed with the conjunction  $k\partial$  'or' and the question particle  $l\dot{\varepsilon}$  which usually comes at the end of the sentence. This is the only situation in Bafut where a morphological question particle is used.

(21)	a.	sùù .	ká zì	kð ká	í nờŋ l	é?								
		sùù	à	ká	3ľ	kà	à	ká	nờŋô	lé				
		Suh	SM	F0	come	or	SM	F0	sleep	Q				
		"Wil	l Suh	come	or will	he sle	eep?"							
b. <i>ò kì j<b>š</b> sùù kò bí lé?</i>														
		ò	kì	j <b>3</b>	súù	kð	bì	lé						
		2			Suh		Bih	Q						
		"Wh	o did y	you se	e, Suh	or Bi	h?"							
	c.	à kì	làá m	nbèè r	ndá kð	tú tí .	lé?							
		à	kì	làá	á	mbèè	n-e	dâ	kờ á	à	-tû	Η	à-tì	lé

he/she P2 keep Prep side 9-house or Prep 7-head 7-AM tree Q "Did he/she keep (it) beside the house or on a tree?"

1.4 Confirmation questions

Confirmation questions are questions in which the speaker expects a 'yes' answer. This category of questions is formed by making an ordinary declarative statement and attaching a question tag to it. The one clear case of a question tag attested in Bafut is  $\dot{a} s i l \dot{a} b \dot{a}$ ? 'is it not so?' The question tag is separated from the rest of the utterance by a pause in speech and a comma in writing.

(22)ngwà kì jàrí mbà já, á sì lá bá? ngwà à kì jàrá m-bà j-á, á SÌ lá bá P2 Ngwa SM steal 9-meat 9-the it Neg be so "Ngwa stole the meat, isn't it?"

In this example, the speaker virtually forces the addressee to give an affirmative answer in j o 'yes'. A  $\eta g a \eta$  'no' answer is generally unexpected except the addressee deliberately intends to taunt the speaker.

Another particle that could also be considered a question tag in Bafut is  $j\hat{s}$  which is used in situations where the speaker is in disbelief, doubt or is requesting confirmation on a statement which he/she did not hear well. The particle  $j\hat{s}$  translates roughly into English as 'really ?'.

(23) à kì mìí nsá'á já jà?
à kì mìî n-sá'à j-á jà
he/she P2 swallow 9-needle 9-the really
"Did he/she (really) swallow the needle?"

The speaker expects a 'yes' answer although a 'no' answer could also be given where the speaker's belief is erroneous or where the addressee intends deception.

# 2. Focus

Bafut employs four principal means to mark focus: word order, a special particle  $\dot{a}$ , cleft sentences and pseudo cleft sentences. These formal means are mutually exclusive although they serve to mark the same kinds of focus: assertive, counter assertive, exclusive listing, etc.

2.1 Word order

A special constituent order, similar to that in passivised questions (see section 1.2.2) is employed to focus the subject of a sentence only. This special word order which marks assertive focus, involves postposing the subject to a position immediately after the verb. We cannot however claim here that the immediate after verb position is the position for focalised NPs as in Aghem (Watters 1979) since this position is used only in focusing subject NPs. As in the case of the passivised question, postposing the subject in an intransitive clause is accompanied by the appearance of the focus marker  $\dot{a}$  in sentence initial position.

(24) á kì wǒ mfô wá.
á kì wǒ mfô w-á
Foc P2 fall 1-chief 1-the
"The person who fell is the chief."

This sentence can be used in two contexts. First as an answer to a question such as 'who fell?' In this context, the speaker is simply providing information which was previously not available to the addressee. The elliptical forms  $l\hat{a}'\hat{a} mf\hat{\partial} w\hat{a}$  or simply  $mf\hat{\partial} w\hat{a}$  are more often attested as answers to this question. In the elliptical form,  $l\hat{a}'\hat{a}$  substitutes the preceding part of the sentence "*The person who fell is* ..." The second context in which the sentence in (24) can be used marks contrastive focus in which the speaker intends to correct an erroneous belief held by the addressee. Thus consider the following exchange between speaker and addressee:

- (25) a. bì kì yèć mítáá.
  bì à kì yèć á mì-tàà
  Bih SM P2 go to 6-market
  "Bih went to the market."
  - b. (ngán) á kì yèć mfð wâ.
    (ngán) á kì yèć m-fð w-á
    (no) DS P2 go 1-chief 1-the "(No), it is the chief who went."

In transitive sentences, when the subject is postposed, the object can either be preposed to a position before the verb or the entire VP (containing the object) is repeated after the postposed subject. In the former case, the preposed object is preceded by a focus particle  $\dot{a}$  if the object noun is prefixless. Nouns with clearly distinct prefixes are stressed (stress in this case is symbolised by a high tone on the noun prefix which otherwise bears a low tone). In both cases, the preposed object NP is followed by the definitiviser  $l\dot{a}\dot{a}$  which often occurs when an NP is preposed. From the facts of this context, one can assume that the enclitic  $l\dot{a}\dot{a}$  also has s defocalising or backgrounding function.

- (26) a. sùù kì jùú lớŋớ wâ.
  sùù à kì yúû ø-lớŋớ w-á
  Suh SM P2 buy 1-horse 1-the
  "Suh bought the horse."
  - b. á lớnớ wá láá kì jùú sùù. á w-á láá júû sùù kì ø-láná Foc 1-horse 1-the DEF P2 buy Suh "The horse was bought by Suh."
- (27) a. nìbà 'à kì kwùrí fìndzóó fjâ.
  nìbà 'à à kì kwúrô fì-ndzóò fj-á
  Niba SM P2 eat 19-frog 19-the
  "Niba ate the frog."
  - b. fìndzóó fjá láá kì kwùrí nìbà 'à.
    fì-ndzóò fj-á láá kì kwúrô nìbà 'à
    19-frog 19-the DEF P2 eat Niba
    "The frog was eaten by Niba."

In the second case where the object NP is not transposed, the verb is repeated after the postposed subject. If the utterance is in the past tense, the second instance of the verb bears a homorganic nasal prefix of the type attested in consecutive clauses.

(28) a. á kì jàrí fórí njárá mûndzù wâ. á kì iàrá N-jàrâ ø-fórí ø-mú-ndzù w-á P2 steal N-steal 1-child-peanut DS rat the "The peanuts were stolen by a rat."

b. á ká jàrí fórí jàrá mûndzù wâ.
á ká jàrâ ø-fórí jàrâ ø-mú-ndzù w-á
DS F0 steal 1-rat N-steal 1-child-peanut 1-the
"The peanuts will be stolen by a rat."

While the interpretation of the sentences remains more or less the same whether the object NP remains in situ or is preposed, the context in which the utterances are used differ. Utterances with the preposed object NP are used in contexts of assertive focus (i.e. where the speaker is simply providing information which was previously not available to the addressee). Their counterparts in which the object remains inside the VP are used in contexts of contrastive focus reference to correct an erroneous belief held by the addressee. Thus in (26 & 27), the speaker provides new information that the action was performed by X while in (28), the speaker emphasises that the action was done by X and not Y.

2.2 The focus particle á

While the special constituent order plus the focus marker  $\dot{a}$  is used to focus subjects only, the focus particle strategy is used to mark focus on object and oblique NPs. This strategy is employed predominantly to mark contrastive focus. In the construction, the focus particle generally occurs to the immediate left of the focused object NP. In the phonology, it (the focus particle) cliticises onto the immediately preceding word.

(29)mfð wá kì filá bàrð jí. m-fð w-á à kì fìî á à-bàrì j-ì 1-chief the SM P2 sell Foc 7-throne 7-his "The chief sold his throne (and not his drinking horn for example)."

If, on the other hand, the focused constituent is the object of a preposition, the focused particle occurs to the left of the entire prepositional phrase.

(30) mà kì wà tì júá nì múnwí.
mà kì wà à-tì j-ú á nì ø-mú-nwí
I P2 fell 7-tree 7-this Foc with 1-child-cutlass
"I fell this tree with a knife (and not an axe)."

# 2.3 Cleft focus

Cleft sentences are used to mark a variety of sentence constituents for counter assertive focus. The cleft sentence  $\dot{a}$   $n\dot{i}$  (or its contracted form  $\ddot{a}$ ) occurs at the beginning of the entire construction followed by the focused constituent. The sentence from which the focused constituent is extracted then follows introduced by the complementiser  $m\dot{a}$ . Following is an example of subject focus.

(31) *ǎ síŋ mó kì wùrí ndá jì fáà.* 

à n-dâ fáà ní mэ́ à kì wùrî i-ì ø-síŋ 1-bird COMP SM is P2 build 9-house 9-its here it "It is a bird that built its nest here."

The focused subject leaves behind a subject marker at the original subject position. In the example in (31), the general vowel deletion rule eliminates the subject marker left behind by the moved subject NP. If the focused constituent is the object NP, it leaves behind an optional resumptive pronoun only if it is human. Non-human objects do not leave behind a resumptive pronoun.

(32) a. ă bílíbá mớ bì 'ì kì j**ŝ** (jí). à ní ø-bílíbá bì'ì kì jŝ (jí) mź is 1-blacksmith COMP we P2 see (him) it "It is a blacksmith that we saw/what we saw was a blacksmith." b. *ǎ tì mó bì kì wǎ.* 

à ní à-tì mó bì à kì wǎ it is 7-tree COMP Bih SM P2 fell "It is a tree that Bih fell."

Oblique objects equally do not leave behind a resumptive pronoun per se. Rather, the simple prepositions  $\dot{a}$  and  $n\dot{f}$  change to  $y\dot{u}$ . Body parts which combine with  $\dot{a}$  to form complex prepositions remain intact.

(33)	a.	sùù kì kờ'ó ŋyèè wúsáá.										
		sùù à	kì kố	3 N-γ	èé á		à-wùs	sáà				
			1 P2 clin nt up to the	U	to	•	7-city					
	b.	ǎ wúsáá	má sùù k	ì kờ 'ó ŋ	yèè yû							
		à n <del>í</del>	à-wùsáà	mэ́	sùù	à	kì	kó'ŝ	Ν-γὲέ	γú		
			7-city city that Su			SM	P2	climb	N-go	there		
(34)	a.	bì kì nǐŋ	ן mbì já m	úm ŋkje	à							

bì à kì níŋô m̀-bî j-á á mûm ŋ̀-kjè Bih SM P2 put 9-goat 9-the Prep inside 9-basket "Bih put the goat in a basket."

b. ă ŋkjè mó bì kì nǐŋ mbí já yú múm.

à	ní	'n-kjè	mэ́	bì	à	kì	nǐŋ	m-bî	j-á	γú	múm	
it	is	9-basket	COMP	Bih	SM	P2	put	9-goat	9-the	there	inside	
"It	"It is a basket that Bih put the goat inside."											

Considering examples like (33b) above, the claim could be made that  $y\dot{u}$  is a sort of resumptive pronoun left behind by the moved oblique object. This claim is however not very tenable given examples like (34b) in which  $y\dot{u}$  does not appear in the grammatical position of the oblique object. In addition to this,  $y\dot{u}$  also surfaces, though optionally, in constructions in which the entire PP, and not just the oblique NP, has been moved (see example (35) below).

The entire prepositional phrase can also be focused via clefting as the example below shows.

(35) ă múm ŋkjè mớ bì kì nǐŋ mbí jâ. ní á múm *'n*-kjè mź à bì à kì níŋô m-bî j-á γú Prep inside 9-basket COMP Bih SM P2 it is put 9-goat 9-the there "It is in a basket that Bih put the goat."

In addition to NPs and PPs, verbs can also be focused via clefting. In this case, the focused verb occurs in the nominalised form while a copy of the basic form remains at the original verb position.

(36) ă ndòrá má mfð wá ká dórâ à ní n-dórậ mź m-fò w-á à ká dórâ N-playing COMP 1-chief 1-the it is SM F0 play "It is playing that the chief will play."

The initial syllable of the nominalised verb always bears a low tone as is expected of every nominalised verb in the language.

Before ending this section on cleft focus, it is worth mentioning that the use of cleft constructions in general are not very common in the language. In fact, some native speakers will consider most of the examples in this section as odd given that such utterances are not very common in day-to-day speech.

2.4 Pseudo-cleft focus

(37)

The pseudo-cleft sentence consists of a noun followed by a relative clause. The relative clause is then followed by the cleft sentence  $\hat{a} n \hat{f}$  it is' and the focused constituent comes after the cleft. Following are examples of a variety of pseudo-cleft focus constructions.

- a. htʃàmbìì nù jìí ká ʒì láâ ní ngwà. n-tsambii ŋ-ù y-ìî à ká láá à ní ηgwà 3ľ 1-pass-front 1-person 1-pron SM F0 come DEF it Ngwa is "The first person to come will be Ngwa."
- b. àjóó jìí ngwà kì jùú láâ ní mìlù'ù. à-jóò j-ìî ngwà à kì júû mì-lù'ù láá à ní 7-thing 7-Pron Ngwa SM P2 buy DEF it is 6-palm wine "The thing that Ngwa bought was palm wine."
- c. ŋù jìí ò kì fá yú mbó láâ ní bì.

n-ù i-ìî ò kì fâ γú m-bô láá à bì ní 1-person 1-Pron you P2 give there 9-hands DEF it is Bih "The person to whom you gave it is Bih."

d. nòò jìí sùù kì ló láâ ní ŋkwéfð. kì nkwéfd j-ìî sùù à lŏ láá à ní ø-nòò 1-time 1-Pron Suh SM P2 leave DEF evening it is "The time when Suh left was in the evening."

The presence of the definitiviser  $l\hat{a}\hat{a}$  is obligatory in these pseudo-cleft focus constructions. In rapid speech, it can be contracted to its simple form  $\hat{a}\hat{a}$ . This contracted form surfaces all the time even when the preceding word ends in a vowel.

Conclusion

An outstanding fact about the description in this chapter is the similarity between content question formation and focus marking. For instance, in both construction types, the questioned constituent and the focused constituent can occur in situ; marked by rising intonation or a preceding emphatic marker, both constituents can occur in a cleft, both receive primary and secondary stress, etc. These similarities exhibited by both construction types have led to various discussions in generative circles leading to the conclusion that both constructions are sub-parts of the same process in syntax. In the next chapter (chapter 11), we will indicate that in this respect, relative clause formation can also belong in this category of processes. We will however not explore the details of the relationship between content question formation, focus marking and relativisation since this is more a line of inquiry in generative linguistics than in descriptive linguistics.

# Chapter 11 Complex constructions

# Introduction

The chapter examines the structure of what is commonly called complex constructions which are understood here as phrases and clauses with more than one syntactic unit which have been joined together either via coordination, serialisation or subordination. Essentially the chapter describes (i) the markers of coordination, their syntactic distribution, context of use and the effect that coordinators and subordinators have on other constituents of the construction, (ii) the different forms of subordination and their distinctive features as well as the relationship between tense/aspect and subordination in Bafut and (iii) the distinguishing features of serialisation and consecutivisation in Bafut.

# 1. Coordination

Like many other languages, Bafut employs two major strategies to conjoin phrases and clauses. These are the overt strategy where the conjuncts of the coordinate structure are united by an overt coordinating conjunction and the covert strategy where the conjuncts are not united by any overt coordinating conjunction. Only commas (in writing) and pauses (in speech) are used to separate the two conjuncts. Each coordination strategy imposes various restrictions on the use of tense and aspect markers as well as on the syntactic categories that can be coordinated.

#### 1.1. The covert strategy

Covert co-ordination occurs when two or more phrases/clauses are juxtaposed without any explicit connecting word, but the sentence is interpreted as possessing a conjunction. The covert strategy is used mostly to conjoin clauses/sentences characterised by the absence of an overt tense marker in the second and subsequent conjuncts.

(1) a. *mfùm lé tsí wùgíndá, ìbà 'à tsî tí tsítì.* 

á à-wùgà-ndâ. m̀-fùm Ì lέ N-tsî tsítì ì-bà'à tsî tì dzî SM P3 N-be on 7-wall-house SM 9-moss 8-doors be Neg shut "There was mould on the walls and the doors were not shut."

- b. bú'ú tígì mbú'ú bwíí ŋkàà yéè njàrí nìŋgòò.
  bú'ú á tígì N-bú'û ø-bwíì ŋ-kàà á yèé á N-jàrô nì-ŋgòò
  1-baboon SM then N-clear 1-straw 9-monkey SM go to N-steal banana
  "Baboon then harvested straw and Monkey went to steal bananas."
- c. bú 'ú kì jùú ŋgòò, tsó 'ó kóó nìbàŋ, ŋkàà jòrí ndzâŋ.
  ø-bú 'ú à kì júû ŋ-gòò ø-tsó 'ô á kóó nì-bàŋ ŋ-kàà á jòrô n-dzâŋ
  1-baboon SM P2 buy 9-drum 1-partridge SM make flute monkey SM steal 10-xyloph.
  "Baboon bought a drum, Patridge made a flute and Monkey stole xylophones."

At first sight, it appears the events of both clausal conjuncts are related but a closer look reveals that there is no requirement for the events of the different conjuncts to be related. In (1a) for instance, moss growing on the wall has no relationship with the doors remaining open except that both states are characteristic of the same house. The fact that the second and subsequent clauses depend on the first for tense marking however establishes a temporal relationship between the events. If the second or subsequent clausal conjunct has an overt tense marker, the interpretation that results is that of two independent clauses having a

(sequential) reading of two events which may be unrelated and not a coordinate reading even if the tenses are identical.

(2)ỳkàà kì bù 'ú ŋgòò, nàà dʒjá kì bìnô. n-kàà à kì bù'ú n-gòò n-àà bìnô ií kì dzi-á 9-the 9-monkey SM P2 play 9-drum 9-animals SM P2 dance "Monkey played a drum, the animals danced."

In this example, although the events in the two clauses are quite obviously related and can be interpreted as occurring in a temporal sequence, the presence of the tense marker in the second conjunct separates them entirely. The fact that the animals danced is not in any way related to the monkey playing a drum. There is no indication of a temporal or even spatial relationship between the two events. In other words, the monkey could have played the drum in scene A at time 1 while the animals danced in scene B at time 2.

Coordinating interrogative and negative clauses using the covert strategy is also possible although not frequently attested. In negative sentences, the verb as usual is positioned at the final position of each clause. In the example of the interrogatives below, interrogation is marked by a rise in intonation. See chapter 10 for other ways of marking interrogation.

- (3) a. *mbí kì kwúrì ŋgèè, ŋgwú kwúrô nsáŋ?*m-bî ì kì kwúró ŋ-gèè ŋ-gwú í kwúró ø-ànsáŋ
  9-goat SM P2 eat 9-grass 9-chicken SM eat 1-corn
  "Did a goat eat grass and a chicken corn?"
  - b. (kàá) nkàà kì wá'á mfð dí'ítì, (kàá) nà wá'à mú kwétì. á (kàâ) nkàà kì wá'â mhô dí'ítô (kàâ) nà Ì wá'â mû kwétô chief advise Neg monkey SM P2 Neg mosq. SM Neg child help Neg "Monkey did not advise a chief and Mosquito did not help a child."

Coordinating phrases, as opposed to clauses, using the covert strategy produces very marginal results at best. In terms of both the verb morphology of the second conjunct and the overall distribution of constituents, there is no difference between a coordinated VP construction and a consecutive clause. Consider the example below in which the second verb takes a nasal prefix identical to the consecutive marker in ordinary consecutive clauses.

(4) jééső lé ŋköŋ nöö, ndí ítí ŋgăŋjógínù dzí.
jééső à lé N-köŋö i-nöö N-dí ító ŋ-găŋjógínù dz-i
Jesus SM P3 N-love 8-crowds N-advise 1-person-learn-thing 8-his
"Jesus loved crowds and advised his disciples."

Although the events in the two verb phrases can hardly be considered as being united in a sequential relationship (the events do not exhibit any logical succession), it is more felicitous to interpret this construction as a consecutive clause rather than a coordinated VP construction.

The covert strategy is never used to coordinate two noun phrases. At best, it can be used in a situation where more than two nouns occur in a series. Even in this case, the covert strategy cannot be used to coordinate all the nouns in the series. The last two nouns must be coordinated with an overt conjunction.

(5) a. bú'ú, tsó'ó ní ŋkàà lé njóó kòó ndânwì.

ø-bú'ú ø-tsó'ó ní ỳ-kàà bó lế N-jóô ì-kòò á ì-dánwì 1-baboon 1-partridge and 9-monkey SM P3 N-sing 3-song in 9-church "Baboon, Patridge and Monkey sang a song in church."

b. mà kì jùú mbà, nìŋgòà, mìkúú nì fìŋgwâŋ
mà kì júû m̀-bà nì-ŋgòà mì-kúù nì fì-ŋgwâŋ
I P2 buy 9-meat 5-plantains 6-beans and 19-salt
"I bought meat, plantains, beans and salt."

Considering the marginal results obtained form VP and NP coordination above, it seems then that using the covert coordination strategy in Bafut is limited to sentences only. The overt strategy is a lot more extensive and covers a wider variety of constructions as we see in the following section.

1.2. The overt strategy

Bafut has many overt markers which permit various types of coordination to occur at the phrasal as well as the sentential level, thereby forming complex phrases of various grammatical categories. All of the morphemes are sensitive to syntactic categories as none of them is used ubiquitously, like English 'and', to conjoin sentences, verb phrases, adjectival phrases, prepositional phrases and noun phrases. Rather, the morphemes divide into two sets, one used exclusively to conjoin sentences, verb phrases and adjectival phrases and the other used to conjoin noun phrases and limited instances of prepositional phrases.

# A. The coordinator kí

The coordinator  $k\hat{t}$  has two forms:  $\eta k\hat{t}$  used in the past tenses and  $k\hat{t}$  used in the future tenses. This coordinator is used to conjoin verb phrases and predicative adjectival phrases. It is rarely used to conjoin sentences and never used at all to conjoin prepositional phrases or noun phrases. Morphologically,  $k\hat{t}$  exhibits some characteristics of a deficient verb as it regularly provokes the occurrence of a homorganic nasal consonant on following verbs in past tenses. Also,  $k\hat{t}$  has two forms; one  $(k\hat{t})$  used in past tenses and the other  $(k\hat{t})$  used in future tenses. In this section, we focus on its function as a coordinator (see chapter 8 for its role as a deficient verb). Following are examples in which  $k\hat{t}$  is employed to conjoin verb phrases. In the future tense, the coordinator is

- (6) a. bìsíŋ bjá kì kwùrô nsáŋ wá ŋkí n∫í í nú jàà.
  bì-síŋ bj-á bí kì kwúrô ø-ànsáŋ w-á N-kí N-shí í n-ú j-àà
  2-birds 2-the SM P2 eat 1-corn 1-the N-and N-wash 9-body 9-their "The birds ate the corn and bathed themselves."
  - b. bú 'ú yú káló yèé ndánwì kĤ ſì 'í tsờ 'ó dʒí. káló yèć á h-dâ-nwì ø-bú'ú y-ú à kii (ji'î ì-tsà'à dz-ì 1-baboon 1-this SM F2 go to 9-house-God and wash clothes its "This baboon will go to church and wash his clothes."

The morpheme ki serves to coordinate two events or states that exhibit some similarity in general topic or structure. The events are related; related in the sense that the second event is carried out as an addition to the first while the second state exists along side the first. Thus, the most appropriate translation for the examples in (6) would be 'the birds ate corn and in addition, bathed themselves', and 'this baboon will go to church and also wash his clothes.' This interpretation makes coordinate structures marked by ki very similar to the consecutive

construction. However, whereas the order of the physical events strictly follows the ordering of the verbs in the consecutive construction, the order of occurrence of the physical events in the coordinate structure is free.

The interpretation of the  $k_i$  coordinator as generally including the adverbial notion 'additionally/also' is very evident when the coordinator is used to conjoin predicative adjectives as in (7a) and clauses as in (7b) below.

- (7) a. mìdʒí mjá wá dígó níjó'ó kì bǒŋ ŋkí ŋyá'á.
   mìdʒî mjâ wá àdìgì nìjó'ò mí kì bòŋô N-kí N-yá'à food the at place marriage SM P2 nice and much "The food at the wedding was nice and plentiful."
  - b. bìfíí lé ntóŋó mândʒì, mâŋkùù kí njúú mítù.
    bì-fíi bí lé N-tóŋô ø-mándʒì máŋkùù kí N-júû ø-mítù 2-Bafuts SM P3 N-dig 1-road Mankons and N-buy food "The Bafuts constructed a road and the Mankons bought a car."

In (7a), in addition to being nice, the food was in plenty while in (7b), in addition to various achievements such as the Bafuts constructing a road, the Mankons bought a car. The example in (7b) is a special case. While the translation leaves one with the impression that two clauses have been coordinated, the distribution of the coordinator shows that the conjuncts are verb phrases. The coordinator comes after the subject of the second clause and not before it as we would have expected if this were a case of clausal coordination. In order to coordinate the two clauses in this example, the covert strategy which simply juxtaposes the sentences would be used.

In verb phrase coordination which uses an overt marker, just like clausal coordination which employs the covert strategy, only the first conjunct is marked for tense. The second is not marked for tense although it is interpreted as if it were marked in the same manner as the first. This pattern of tense marking affects both verb phrase and predicative adjectival coordination.

#### B. The coordinator tâ

The morpheme  $t\hat{a}$  is the only coordinator in Bafut that unites different clauses. It expresses the meaning 'while' and is used almost exclusively in the future tense.

- (8) a. ngwà kálŏ tú 'ú ŋkxì tá bì láá míjî.
   ŋgwà à kálŏ tú 'û ŋ-kxì tá bì á láà mì-dʒî
   Ngwa SM F2 fetch 1-water while Bih SM cook 6-food
   "Ngwa will fetch water while Bih will cook food."
  - b. ŋgwà kálǒ kí tú û ŋkxì tá bì ká nláá mídʒî. ŋgwà à káló kí tú ù ŋ-kxì tá bì á ká N-láà mì-dʒî Ngwa SM F2 Asp fetch 1-water while Bih SM Asp N-cook 6-food "Ngwa will be fetching water while Bih will be cooking food."

As in the preceding cases of verb phrase and clausal coordination, only the first conjunct is marked for tense. Aspect can however be marked on both conjuncts as the second example shows. Notice that the form of the aspectual marker is not the same for the two clauses. In the second clause, the progressive morpheme is  $k\dot{a}$  ( $k\dot{f}$  in the first) and it provokes a homorganic nasal consonant on the following verb.

#### C. The coordinator kà

The morpheme  $k\partial$  is a marker of disjunction. It is the unmarked form of disjunction which functions to stress that the conjuncts are to be considered as separate units, despite their syntactic linking.  $k\partial$  generally translates into English as 'or'. To express the marked disjunction 'either...or',  $k\partial$  is repeated before the first conjunct. Where there are more than two conjuncts, the coordinating particle is generally repeated between each of them as well as initially before the first conjunct. The effect of such repetition is, however, emphatic and does not alter the semantic properties of the coordination.

(9) a. bì káló tú 'ú ŋkxì kà láá mídzi.

bì à káló tú'û  $\hat{\eta}$ -kxì kà láà m $\hat{t}$ -d $_3\hat{t}$ Bih SM F2 fetch 1-water or cook 6-food "Bih will either fetch water or cook food."

b. kà bìfà bjá bíínì kà bìsógjè kúú yû
kà bì-fà bj-á b-í bììnâ kà bì-sógjè kúù

either 2-chiefs 2-the 2-SM agree or 2-soldiers enter there "Either the chiefs agree/reach an agreement or soldiers intervene."

c. kà mìlù 'ù mjá líì kà mí lwî kà mí ŋwágâ.
kà mì-lù 'ù mj-á m-í lìî kà m-í lwǐ kà m-í ŋwágâ
Either 6-palm wine 6-the 6-SM sweet or 6-SM bitter or 6-SM sour
"Either the palm wine is sweet, bitter or sour."

γû

In clausal coordination, the subject is repeated in subsequent clauses only when different actors are involved (see (9b)). Otherwise, where the actor is the same, the subject is not repeated in subsequent verb phrases (9a) or is simply marked by the subject marker in subsequent predicative adjectival phrases (9c). The subject marker could also simply be omitted in the second and third conjuncts. In this case, the adjectival predicates are preceded by the homorganic nasal consonant. Thus the example in (9c) could be rendered thus:

c. kà mìlù 'ù mjá lî kà nlwî kà ŋwágô.
kà mì-lù 'ù mj-á mí lìî kà n-lwĭ kà ŋwágô
Either 6-palm wine 6-the SM sweet or N-bitter or sour
"Either the palm wine is sweet, bitter or sour."

In noun phrase coordination,  $k\partial$  is normally used to conjoin only two NPs. If there are more than two NPs, repeating the coordinator is necessary only for emphatic purposes otherwise the first series of NPs are simply juxtaposed and  $k\partial$  is inserted between the last two.

- (10) a. bí ká tsó'ó njờró wá kờ mâŋgjè wâ.
  bí ká tsó'ô n-jờrô w-á kờ m-àŋgjè w-á they F0 elect 1-thief the or 1-woman 1-the "The thief or the woman will be elected."
  - b. màngjè wá, mú wá kà nyàrá wá ká dʒí nífð m-àngjè w-á m-û w-á kà n-jərə wá à ká dzî nì-fò 1-woman 1-child 1-the 1-thief SM F0 5-chieftaincy 1-the or 1-the eat

"The woman, the child or the thief will win the chieftaincy."

c. mhí ká tá nífurá mbó tsá 'á kà (mbó) nkum. m̀-fɔ̀ à ká fâ nì-fùrì á m-bô á (mbô) n-kùm kð ø-tsə́'ə́ 1-chief SM F0 give 5-feather to hands 1-adviser 1-noble hands or to "The chief will decorate/honour an adviser or a noble."

#### D. The coordinator lá

The coordinator *lá* specifies that a contrast exists between two conjuncts, or between the implications of the conjuncts. Because of the very nature of contrast itself, the number of conjuncts is limited to two. This coordinator is used in three distinct ways: (i) to express a contrast in the interpretation of two conjuncts, (ii) to indicate a pragmatic contradiction in expectations and (iii) to provide explanations for unfulfilled intentions.

In the first case (i.e. expressing contrast in interpretations), the use of *lá* indicates that the events or states in the two conjuncts are in opposition. At the sentential level, the events/states are generally similar in topic and structure, but different in content.

- (11) a. mbóò bágìtá yá, ò jò'ó, lá mà bá tàkwjè.
  mbá ò bàgìtá yâ ò jó'ô lá mà bá ø-tàkwè
  COND you insult me you marry but I be 1-bachelor
  "(yes), you can insult me, (after all) you are married but I am a bachelor."
  - b. ní fà'á nkábó wùsáá lá bì'í lígí mídzí fiì. á à-wùsáà lá fà'â *'n*-kábì á ffi nì bì'ì lígô mì-dzî you work 9-money in 7-city but we cultivate 6-food in Bafut "You make the money in the city but we grow the food in Bafut (village)."

In the second case involving a pragmatic contradiction in expectations, the coordinator is used to express the idea that given the event/state in the first conjunct, it might be expected that the situation in the second conjunct will not hold, but nevertheless, it holds. This case is illustrated in (11c) below.

c. kwímáŋkò'ò ní ŋù mìtſè lá mbíndzòrì ká yá'á jí.
 ø-kwímáŋkò'ò á ní ŋ-ù mì-tſè lá m̀-bîndzòrì ì ká yá'á jî
 1-Tortoise SM be 1-person 6-sense but 9-sheep SM F0 defeat him
 "Tortoise is an intelligent person but Sheep will defeat him."

In this example, Tortoise in considered an intelligent animal (in folktales) and so it might have been expected that he will always win in every situation. However, Sheep (an animal associated with stupidity) will defeat Tortoise this time around. In pragmatic contradictions of this type, there is no need for any similarity in general topic or structure between the conjuncts themselves.

In the last case concerning explanations for unfulfilled intentions, the event/state in the first conjunct would otherwise take place were it not for the situation in the second conjunct. The first conjunct is usually a hypothetical condition and so the use of the conditional mood marker mbó.

mbó mbê jó'ó tsìtsòŋ lá (kàá) sì ní ŋkábí tsî. (12)àmbé á jó'ô tsìtsòŋ lá (kàâ) à mbź sì ní *'n*-kábí tsî SM marry now but Neg COND Ambe SM Neg with 9-money stay "Ambe can marry now (is old enough to) but he does not have money."

# *E. The coordinator* $n_{\hat{t}}$

The conjunction nf is identical to the preposition coding the comitative and instrumental meaning 'with'. However, devices exist for telling a coordinate structure from a comitative or instrumental construction. Two NPs separated by nf in subject position always have a coordinate interpretation. In the comitative or instrumental interpretation, the second NP is restricted to occurring after the verb in a prepositional phrase structure. In addition to this distributional difference, the coordinate NP in subject NP is always followed by a plural subject marker.

- (13) a. mbá mbí nì nìŋgòò kúú wá bàà jâ. (coordinate interpretation) mbá m̀-bî ní nì-ŋgòò kúû wá à-bàà jâ
  COND 9-goat and 5-plantain enter into 7-bag the "A goat and a bunch of plantains can fit into the bag."
  - b. mbá mbí kúú wá bàà ní nìŋgòò. (Comitative interpretation)
    mbá m-bî í kúû wâ à-bàà ní nì-ŋgòò
    COND 9-goat SM enter into 7-bag with 5-plantain
    "A goat can fit into the bag along with a bunch of plantains."

The coordinate NP in (a) is followed by the plural subject marker bf. Compare this with the singular subject marker f in (b).

In object position, it is rather difficult to distinguish a coordinate structure from a comitative or instrumental construction. Contextual factors, and at times the tone on the particle  $n\hat{t}$  can help determine whether  $n\hat{t}$  is used as a coordinator or a comitative/instrumental preposition. Generally, this particle bears a high tone when marking coordination and a low tone when marking the comitative/instrumental. This tone test is, to say the least, very unreliable as a way of telling coordinate structures from comitative/instrumental constructions because of the influence of neighbouring tones which is quite extensive in Bafut.

In the oblique position, two NPs separated by  $n \neq$  can only have a coordinate reading. The comitative/instrumental is never used in this position.

In addition to linking full lexical nouns,  $n \neq can also be used to link a noun and a pronoun as well as two pronouns. Following is a table showing examples of various combinations of pronouns that can be linked by <math>n \neq i$ . The table also contains the subject markers that the illustrated coordinate NPs in the subject position will take.

Subject posi	tion		Object positio	n	Oblique position		
Pronouns	SM	Gloss	Pronouns	Gloss	Pronouns	Gloss	
mà ní wò	SÌ	'I and you	yá ní yò	'I and you'	mà ní wò	'I and you	
		(sg)'				(sg)'	
mà ní jû	bì'ì	'I and	yá ní jû	'I and him'	mà ní jû	'I and	
		him/her'				him/her'	
mà ní bù	bí'ínð	'I and you	yá nì bù	'I and you	mà ní bù	'I and you	
		(pl)'		pl'		(pl)'	
wò ní mà	SÌ	'you and	yó ní mờ	'you and I'	wò ní mà	'you and I'	
		I'					
wò ní bù	bù	'you sg	yó ní bù	'you and	wò ní bù	'you sg and	
		and you		you'		you pl'	

Table I: Coordinate pronouns with nf

		pl'				
wò ní bô	bù	'you and	yó ní bô	'you and	wò ní bô	'you and
		they'		them'		they'
jú ní wò	bù	'he/she	jí n <del>ì</del> wò	s/he and	jú ní wò	'he/she and
		and you'		you		you'
jú ní bì'ì	bì'ì	'he/she	jí n <del>í</del> bì'ì	s/he and us'	jú ní bì'ì	'he/she and
		and us'				us'
jú ní bô	bô	'he/she	jí ní bô	's/he and	jú ní bô	'he/she and
		and they'		them'		they'

Notice that the second pronominal conjunct is always in the oblique case. For example, in the second example in subject position, while  $m\partial$  is in the nominative case, ju is in the oblique case. In object position, ya is in the accusative case form and ju again is the oblique form. In the oblique position itself, both pronouns are in the oblique case form. See chapter 4 for details on the nominative, accusative and oblique case forms of pronouns.

# F. The coordinator bó

The coordinator  $b\delta$  functions, along side nf presented immediately above, to link NPs. Ordinarily,  $b\delta$  is the third person plural pronoun 'they' in Bafut and when used as a coordinator, it indicates the number and person of the conjoined NP. In this usage,  $b\delta$  serves as a link, adding no further information, between two already fully specified conjuncts. Following are some examples of this usage.

- (14) a. bú 'ú bó ŋkàà bó tígì ndí 'ítí bífô bjâ.
  ø-bú 'û bó ŋ-kàà bó tígì N-dí 'ítô bì-fô bj-á
  1-baboon and 9-monkey they then N-advise 2-chiefs 2-the
  "Baboon and Monkey then advised the chiefs."
  - b. sógjè wâ kì tá tìrì já bó mbwìnkì wâ.
    ø-sógjè w-á à kì tâ à-tìrì j-á bó m-bwìnkì w-á
    1-soldier 1-the SM P2 kick 7-fool 7-the and 1-lame person 1-the
    "The soldier kicked the fool and the lame person."
  - c. mhô wá kì fá dà 'à mbô kňkó' ó bô mhô 'ànì.
    mô-fô w-á à kì fâ à-dà 'à á mô-bô à-kíkó' ô bó mô-fô 'ànì lochief lochief SM P2 give 7-power to 6-hands 7-dumb pers and 1-blind pers "The chief gave authority to a dumb person and a blind person."

In the example in (14a), the subject coordinate NP takes the subject concord marker  $b\dot{o}$  which is different from the  $b\dot{f}$  which ordinary plural (non coordinate) nouns take in this position. However, it is worth mentioning that  $b\dot{f}$  can also be used after coordinate NPs like 'Baboon and Monkey' in this example above.

It is also worth pointing out that  $b\delta$  can assume a comitative function expressing the meaning 'together with'. Thus the example in (14b) can also mean 'the soldier kicked the fool together with the lame person'.

In addition to linking full lexical nouns,  $b\delta$ , like nf can also be used to link a noun and a pronoun as well as two pronouns. In table I above, substituting nf for  $b\delta$  is perfectly accepted and the interpretation of the coordinate structures does not change. The two coordinators  $b\delta$  and nf are therefore very similar and are, at times interchangeable. It is only in very restricted contexts that  $b\delta$  can be used where nf cannot. In the examples we have seen so far,  $b\delta$  generally serves as a link between two nouns, between a noun and a pronoun or between two pronouns. In this respect,  $b\dot{o}$  and  $n\dot{f}$  are very similar and can even be used interchangeably.  $b\dot{o}$  is however unique in assuming the combined functions of both a coordinator and a pronoun. Thus we find structures such as  $b\dot{o} N$  and  $b\dot{o} pro$  where  $b\dot{o}$ precedes a noun or a pronoun but the meaning we get is one of *pro bo N* or *pro bo pro* where *bo* serves as a link between a pronoun and a noun or another pronoun.

(15) a.  $b\hat{o} mb\hat{\epsilon} k\hat{\epsilon} dz w\check{n} \hat{u}$ .

bó àmbé bó kɨ dzwî m-û they Ambe SM P2 give birth child "She and Ambe made a baby."

b. bó jú kì tsè'é ŋkwàà.
bó jú bó kì tsè'é ŋ-kwàà they him/her SM P2 make 9-agreement "She and he betted."

This usage is, however, restricted to the third person singular pronoun. It is also interesting to note that a number of other Bafut pronouns are also used in structures like (15) with a coordination meaning. Here are some examples.

- (16) a. bùú mbê kì ∫wóŋó băŋnónù.
   bùú àmbé bù kì ∫wóŋô à-báŋnónù you (pl) Ambe SM P2 tell 7-lie
   "You and Ambe told a lie."
  - b. à kì jś wáâ mbé.
    à kì jíà wáá àmbé he/she P2 see them Ambe "he saw him/her and Ambe."
  - c. à kì fá mbó bì 'í mbé.
    à kì fâ á m̀-bô bì 'ì àmbé he/she P2 give to 6-hands us Ambe "He gave it to Ambe and I."

In these examples, the pronoun indicates the person and number of the entire coordinate NP. Thus although bi'i is a plural pronoun meaning 'us/we' elsewhere, in this context it translates as 'I and X'. This plural form of the pronoun serves morphologically to mark the entire NP for person and number.

The coordinators  $n\hat{t}$  and  $b\hat{o}$  can both be used in the same construction to link a series of NPs. Although these two coordinators can generally be used interchangeably, the tendency in this case is to use  $b\hat{o}$  between the first set of NPs and  $n\hat{t}$  between the last two NPs in the series. The first set of NPs could also simply be juxtaposed with either  $b\hat{o}$  or  $n\hat{t}$  inserted between the last two.

- (17) a. fórí bó síŋ bó bùſí nó ŋkègè ká tú 'ú ŋkxì. bó bó ká tú'û *ŋ*-kxì ø-fórí ø-síŋ ø-bùſí ní ø-àŋkègè bó 1-rat and 1-bird and 1-cat and 1-cock SM F0 fetch 1-water "Rat, Bird, Cat and Cock will fetch water."
  - b. *ìsóó, lóŋó, bú 'ú ní/bó nààkò ká ŋìtí mó 'ó wâ.*

nì/bó ø-nààkò bó n-sə́ə̀ ø-láŋá ø-bú'ú ká nìtớ ø-mó'ó w-á 1-bush pig 1-elephant 1-horse 1-baboon and SM F0 light 1-fire 1-the "Elephant, Horse, Baboon and Bush pig will light the fire."

# 2. Subordination

Subordinate clauses in Bafut are marked by special subordinating morphemes which denote time, purpose, condition and concession. Apart from these special subordinating morphemes, the structure of subordinate clauses is very similar to that of main (independent) clauses although the interaction of tense and aspect may differ in main and subordinate clauses. While it is generally the case that the subordinate clause follows the main clause, it is worth noting that its position can also be influenced by the role it plays in linking the main clause to the preceding discourse. In the sections that follow, we examine the various types of subordinate clauses in Bafut highlighting the subordinating morpheme and other special syntactic properties of the subordinate clause.

2.1. Complement subordinate clauses

The complement subordinate clause serves as a complement to regular subordinating verbs such as  $\int w \delta \eta \hat{\partial}$  "say",  $t \dot{u} \hat{u}$  "refuse/deny" *lénsô* "announce/deliver a message",  $j \hat{\partial} \cdot \hat{\partial}$  "cry/regret",  $b \hat{l} \hat{l}$  "accept/agree/believe",  $w \dot{a} \cdot \dot{a} t \hat{\partial}$  "think/remember/believe",  $b \hat{l} \cdot \dot{l} s \hat{\partial}$  "deceive", etc. The subordinating morpheme is the regular complementiser  $m \hat{\partial}$  which is usually positioned immediately after the main verb. There are generally no restrictions on tense marking in the main and subordinate clauses as the following examples show.

- (18)a. sùù kì ſwóŋ mớ jú ká ʒì. sùù á kì jú mэ́ ká ſwónĴ 3ľ Suh SM P2 say Comp. he F0 come "Suh said that he (i.e. Suh) will come."
  - b. bú 'ú wá kì wà 'àtí mó nó já kì kwð. wá'átô w-á á kì mź n-ô i-á ì kì kwô ø-bú'ú SM P2 1-baboon 9-the SM P2 1-the think Comp 9-snake die "The baboon thought that the snake was dead."
  - bì ká bíí mớ nùngàn wá kì jàrâ. c. bì á ká bíî jàrâ mэ́ w-á á kì η-ùŋgàŋ SM F0 Comp 1-herbalist Bih believe 1-the SM P2 steal "Bih will believe (the rumour) that the herbalist stole."

When the subject of the main clause is coreferential with that of the subordinate clause as in (18a), the oblique  $3^{rd}$  person pronoun  $j\dot{u}$  is used in the subordinate clause. Where coreferentiality is not intended, the subject pronoun  $\dot{a}$  is used.

Each of the propositions (i.e. in the main clause and in the subordinate clause) can be negated. If the clause contains an object noun phrase, the verb, as usual with negative clauses, occurs in sentence-final position.

àmbé kì bì 'ísó mfð wá mó jú nó ntàbà 'à. (19)a. àmbé á kì bí'ísô mfδ wâ mź jú àntàbà'à nô Ambe SM P2 deceive chief the that he tobacco smoke "Ambe deceived the chief that he (i.e. Ambe) smokes."

b. (kàá) àmbé kì wá'à mfờ wá bí'ísì mó jú nó ntàbà'à. àntàbà'à (kàá) àmbé á kì wá'á mfδ wâ bí'ísô mź jú nô Neg Ambe SM P2 Neg chief the deceive Com he smoke tobacco p

"Ambe did not deceive the chief that he smokes."

àmbé kì bì 'ìsó mfò wá mó (kàá) jú só ntàbà 'à nó. c. àntàbà'à àmbé á kì bí'ísô mfð wâ mớ (kàá) jú SÍ nô Ambe SM P2 deceive chief the that Neg tobacco smoke Neg he "Ambe deceived the chief that he does not smoke."

Negating both clauses in the same construction is grammatically possible although the result is usually pragmatically rather odd.

2.2. Purpose and reason subordinate clauses

Purpose and reason subordinate clauses provide explanations for the occurrence of a given event, action or state. They differ in that the purpose clauses express a motivating event which must be unrealised at the time of the main event while reason clauses express a motivating event which may be realised at the time of the main clause event. While the purpose clause is marked by the subordinating morpheme  $t\check{a}$  "in order to/so as to", the reason clause is marked by  $nl\acute{n}m\acute{a}$  "because".

- (20) a. mà ká wàŋsí bììnì tǎ fú bóô. fû à-bóò mà ká bììnô tă á wànsô F0 quickly Wake up Sub. Go bush Prep 7-hunting I "I will wake up early in order to go hunting."
  - b. nàà kì fù 'ú nkábí nlǒnmó kì tsínì njò 'ó màngjè. n-àà à kì fù'û *'n-kábí* nlóŋmớ à kì tsíní n-jś'ŝ m-àngjè squirrel SM P2 because P2 N-Woman earn money he D-verb marry "Squirrel worked to earn money because he had to marry a wife."
  - c. bàngjè ká sàn mídzí nlǒnmó ndzì ká kúú lá'à. ká ká kúû á àlá'à bí ì bàngjè sàŋĵ nlóŋmź mìdzî <u>ndz</u>ì women SM F0 dry food because hunger SM F0 enter Prep village "Women will dry (preserve) food because the village will experience hunger."

As we notice in the example in (a), tense is generally not marked in purpose clauses. Tense marking in reason clauses depends on the tense of the main clause. Even when not specified, it is understood that the subordinate clause event occurs later than the main clause event or, at best, at the same time as the main clause event.

2.3. Time subordinate clauses

Time subordinate clauses express temporal sequence relationships between clauses. Across languages, these relationships are typically marked by independent morphemes such as English "when", "before", and "after". In Bafut, time adverbials such as "when" and "after" are expressed in a roundabout fashion using expressions such as "at the time that", "later than the time that", etc. The adverbial "before" is however expressed using a subordinate clause marked by the morpheme  $mb \delta g$ . In such constructions, the event expressed in the subordinating clause has not yet happened at the time of the event named in the main clause.

Thus, there is a sense in which  $mb \delta \eta$  clauses are conceptually negative from the point of view of the event in the main clause. Following are some examples of  $mb \delta \eta$  clauses.

- (21) a. nôngúbí já kì mǐ mbí já mbǒn mò kúú wá kò. nóngúbî iâ Ì kì mbî jâ àkò mĭ mbóŋ mà kúû wá python the SM P2 swallow goat the before enter Ι the-Prep bush "The python swallowed the goat before I entered the bush."
  - b. kòó bàrá já ní fìká 'á mbǒŋ tá bóó bjá ʒí. àbàrô kòó jâ nì fiká'â mbón tá bóð bjâ bì 3ĭ lock madman the with clog before Cond children the SM come "Put clogs on the madman's legs before the children come."

As we notice in the (b) example, it is possible to insert the morpheme  $t\dot{a}$  after the subordinator  $mb\dot{s}g$ . This morpheme which seems to be derived from the subjunctive mood marker serves a reinforcement/emphatic role in these constructions.

In very special circumstances, it is possible for the "before" clause to precede the main clause in the example in (21a). In this case, the "before" clause takes the imperfective aspect marker  $S_f$  and the word *lébóŋ* which expresses the idea of "done already", "happened already" follows the "before" clause. Thus (21a) would be rendered as:

mà kì sí kúú wá kò lébón nóngúbí já mìmá mbí jâ. kò nóngúbî já mà kì SÍ kúû wá lébóŋ mìî-m**î** nô já Ι P2 Asp already python Swallowenter the-prep bush the snake the Asp "Before I entered the bush, the python had already swallowed the goat."

2.4. Conditional subordinate clauses

Conditional subordinate clauses in Bafut can be divided into two broad semantic categories: *reality conditionals* and *imaginative conditionals*. Reality conditionals express "real" present, habitual or past events. Imaginative conditionals, on the other hand, state what might have been or predict what will be. In both types, the main clause contains the ordinary conditional mood marker  $b \dot{a}$  and the subordinate/consequence clause is marked by the special subordinating morpheme  $b \dot{a} y$ .

Sentences containing a reality conditional clause usually state basic truths. Following are some examples.

(22) a. mbû bó kí bóó ſí í bôŋ kó ŋgòò.

m̀-bû ì bá kí bóô bóŋ Ì kô ὴ-gòò ſí'í Cond P2 hunt 9-dog SM alot Sub it catch 9-porcupine "A stubborn dog ends up with a bullet in the head". Lit. if a dog hunts a lot, it ends up encountering a porcupine (porcupines are known to kill dogs during such encounters).

- b. àbó bá tìgá mfàŋ ʃí 'í bóŋá móó nìbúrâ. à-bó á bź nì-búrô tìgì á m̀-fэ́ŋ ſí'í bóη á mớờ 7-hand SM Cond delay Prep 1-anus alot Sub it 5-feaces touch "If the finger spends much time in the anus, it gets soiled."
- c. Ò bó kí fà 'á sígínì bóŋ màŋgjè wàŋsí njó 'ó yô.

Ò	bá	kí	fà'â	sígínì	bóŋ	m-àŋgjè	à	wàŋsí	N-jś'ĵ	γô
you	Cond	Asp	work	nice	Sub	1-woman	SM	quickly	N-	you
									marry	

"if you are hardworking, it is easy to find a wife."

It is generally not common to mark tense in these constructions. Where discourse conditions permit, the subordinate clause can be marked for the future tense.

Imaginative conditionals are also termed counterfactuals because they express that which did not happen or which might happen only if certain specific conditions are met. Following are some examples.

(23) a. mà bá tſí 'í súù bóŋ bì 'íjú ká fú.

mà bá sùù bóŋ bì'íjû ká fû tſí'î cond Suh Sub I + himF0 go farm Ι meet "If I meet Suh, we will go to the farm."

b. *ò lí bó bín kòò wá bóŋ mfò mà 'ánó yô.* 

ò	lí	bá	bín	ì-kòò	w-á	bóŋ	m-fð	à	mà'ánэ́	γô
you	P2	cond	dance	3-song	3-the	Sub	1-chief	SM	give gift	you
"If you had danced, the chief would have given you a gift."										

àmbê bó wùrí ndá bóŋ mò ká fá máŋgjè yú mbó. c. àmbé à bá wùrâ 'ndâ bón mà ká fá yú mbô mángjè build Sub F0 Ambe SM cond house Ι give woman his hands "If Ambe builds a house, I will give him a wife."

Unlike the reality conditional constructions, tense marking in both main and subordinate clauses is possible in the imaginative conditionals. The tense morpheme in the main clause usually precedes the conditional mood marker  $b\delta$ .

2.5. Concession subordinate clauses

Concession clauses generally make a concession against which the proposition in the main clause is contrasted. The concession clause is marked in three different ways. In the first method, the concession clause is preceded by the morpheme kika "although" and the regular complementiser  $m\delta$ . The concession clause itself can either precede or follow the main clause.

- (24)a. kíká mó bì tsí nì mú láâ ká tſó ŋkwíî. kíká má bì à tsî nì mû láá à ká nkwíî tſíà although that Bih SM be with child DEF she F0 fetch wood "Although Bih is pregnant, she will fetch wood."
  - b. bì ká tſź ŋkwíí kìká mô tsí nì mú láá. à bì ká **ì**kwíî kíká má à tsî nì mû láá tſíð F0 Bih SM fetch wood although that she be with child DEF "Bih will fetch wood even though she is pregnant."

In the actual rendition of the first example (i.e. (a)), there is a noticeable phonetic break between the main and the subordinate clause. This break is absent in the second example in (b).

In the second method of marking concession clauses the concession clause is introduced by the formative wi'i' "although" followed by a reduplicated form of the verb of the concession clause.

(25)	mə´ wì 'ì ŋyəyəd láa´ (lá) md ka´ yèé mitaa.										
	mэ́	wì'ì	Ν-γόὸγὸὸ	láá	(lá)	mà	ká	γÈê	á	mìtàà	
	Ι	D-verb	N-sick-sick	DEF	(but)	Ι	F0	go	Prep	market	
	"Alt	hough I a	ım sick, I wil	l go to	the ma	rket."					

There is a phonetic break after the concession clause and the main clause is introduced by an optional  $l\dot{a}$  which literally means "but" in English. Unlike the preceding cases in (24), the concession clause in (25) can only precede the main clause. As usual, the concession verb which follows the formative wi'i takes an initial homorganic nasal consonant.

The third method of marking concession clauses is very similar to the preceding one. The concession is introduced by the formative wi'i. The verb of the concession clause then follows but this time it is not reduplicated. Rather, it is repeated and the second instance (of the verb) is separated from the first by the particle  $b\delta$ .

(26)mó wì 'ì ŋyóò bô yòò láá (lá) mò ká yèé mítáá. má wì'ì Ν-γὸΰ bá çòĵ láá (lá) mờ ká mìtàà γÈέ á although N-sick Ι part sick DEF (but) I F0 Prep market go "Although I am sick, I will (still) go to the market."

Although the particle which separates the two instances of the concession verb is similar in form to the conditional mood marker  $b\delta$ , it does not express any notion of conditionality. Rather, it serves to emphasis the speaker's determination to carry out the action in the main clause.

#### 3. Serialization

In the serial verb construction in Bafut, two or more verbs which all refer to subparts or aspects of a single overall event occur in a series in the same construction. The second verb usually denotes an outgrowth of the action denoted by the first verb and represents a further development, consequence, result, goal or culmination of the action of the first verb. Morphologically, the serial verb construction (henceforth SVC) is marked by an initial homorganic nasal consonant on the second verb (or subsequent verbs) when the construction is in the past tense. In the discussion that follows, we will use mostly examples in the past tense in order to highlight this morphological marker. Cases of serial constructions in the future tense will be presented in the next chapter (13).

Four major categories of the SVC have been identified in Bafut. These are (i) locative/directional SVCs, (ii) Manner SVCs, (iii) Resultative SVCs and (iv) Comparative SVCs. Each category is treated in turn below.

#### 3.1. Locative/Directional SVCs

In the locative or directional SVC, a verb of motion is followed by a second verb which, in most cases, denotes the location, or direction of the motion encoded in the first verb. The verbs of motion that usually occur in this construction include k5°3 "climb/ascend/go up", sig3 "descend/go down",  $kú\hat{u}$  "enter",  $kw\hat{e}\hat{e}$  "return from farm", t33 "walk", 3i "come",  $f\hat{e}$  ' $\hat{e}$  "go out", dan3 "cross over", kx3 "run", dar3 "fly", nan3 "crawl", and  $l\hat{u}$  "jump". On the other hand, the verbs that generally occur in V2 position include  $y\hat{e}\hat{e}$  "go",  $k\hat{u}\hat{i}\hat{u}$  "reach",

jwii "arrive", 3i "come", and  $f\hat{\epsilon}\hat{\epsilon}$  "go out". Following are a few examples of locative/directional SVCs.

(27)	a.	nàà dʒá tsìm kó'ó ŋɣèé búró.										
		nàà	dzá	tsìm	dzí	kó'ô	Ν-γέε̂	á	àbùrì			
		animals	•	all	SM	climb	N-go	Prep	heaven			
		"All the	All the animals went (up) to heaven."									

b. mijàà wá zìmô ŋkú 'ú ntó 'ô.
mijàà wá à zǐ-mô N-kù 'û á ntó 'ô river the SM come-past N-reach Prep palace "The river has come right to the palace."

The locative/directional serial verbs take a prepositional phrase complement. This complement is not obligatory especially in contexts where the location is already mentioned in the preceding discourse.

3.2. Manner SVCs

Manner SVCs express the manner in which an action or a process is carried out or perceived. The first verb expresses the manner while the second verb expresses the main action/event. This relative ordering of the two verbs marks out the manner SVC from other SVCs in Bafut as the modifying verb generally follows (rather than precede) the core verb. Examples of manner SVCs are given below.

(28)	a.	wáà múŋgìn ká wàŋsɨ tsí nɨ mû.										
		w-áà	ø-múŋgìn		à	ká	wàŋsấ	ð tsî	ní	m-û		
		1-this	1-bride		SM	F0	quickly	be	with	1-child		
		"This (particular) bride will conceive very quickly/easily."										
	b.	mbú já	yá 'ás	ó ndói	rớ bóbì	bśś	bí.					
	m-bû j-á <sup>í</sup> yá'ásê N-dórê bób <del>ì</del> b-óò b-ì.									b-ì.		
	9-dog 9-the SM always N-play with 2children									en 2-its		
	"The dog often/always plays with its puppies."											

c.	nó já kì kòŋní nʒì nlóó ndìì wá.									
	n-ó	j-á	ì	kì	kóŋnâ	N-3ľ	N-lóô	n-dii	w-á	
						N-come				
	"The snake silently came up and bit the witch."									

In the first example, the second verb *tsi* does not take an initial homorganic nasal consonant because the construction is marked for the future tense. In the other examples (b) and (c) which are not marked for the future tense, the second/subsequent verb takes the usual homorganic nasal consonant. The third example in (c) seems to combine serialization and consecutivisation. The act of coming silently, although marked by two verbs, is perceived as a single overall event. However, coming silently and biting the witch is perceived as separate events unfolding in a sequence, one after the other.

3.3. Resultative

In the resultative SVC, the second verb denotes the result or consequence of the action of the preceding verb. The resultative SVC generally looks like a consecutive construction

especially in cases where the two verbs are separated by a noun phrase. Consider the examples below.

(29)	a.	ŋùbóó wá kì tǔm náà já nʒwítá									
		ŋ-ù-bóò w-á à kì túmô n-àà j-á <sub>N-3</sub> wítô									
		1-person-hunting the SM P2 shoot 9-animal 9-the N-kill									
		"The hunter shot the animal dead."									
	b.	àfìsó tíí bìlwìn bjá mmà'à									
		à-fìsì á tíî bì-lwìn bj- m-mà'â á									
		7-wind SM push 2-old people 2-the N-throw									
		"The wind pushed down the old people."									
	c.	ntsiitwúgí wá ki bwií nlì'inə nóò.									
		n-tsìì-twúgí w-á à kì bwîi n-lì'ìnó n-óò									

SM P2

sleep

N-forget

In (29a) and (29b), the two verbs in each construction are separated by a noun phrase visually creating the impression of a sequence of actions realized one after the other as in a consecutive clause. The interpretation of the constructions however leaves no doubt as to their serial properties. That is, although the verbs are separated, they are interpreted as representing a single overall action unfolding as a unit and not in separate stages. For instance, shooting the animal dead in (29a) can only be viewed as a single action in which the hunter shot the animal and it died. It cannot be interpreted as meaning that the hunter shot the animal and then killed it (later). In like manner (29b) cannot be interpreted as meaning that the wind pushed the old people and then later threw them to the ground in a separate action.

1-time

#### 3.4. Comparative SVCs

(20)

1-guard-night

1-the

. . . . . . . . .

"The night watchman slept and forgot the time."

The comparative SVC is characterized by the presence of the verbs  $tf\check{a}$  "surpass" and  $k\check{u}\,\dot{u}$  "suffice/be enough". These verbs, occurring in second position, introduce an element of comparison.

....

(30)	a.	kwímáŋkờ'ờ lé ŋkxờ ntʃá ŋgjâ										
		ø-kwímáŋkð'ð	à	lé	N-kxð	N-t∫ă	'n-gjâ					
		1-Tortoise	SM	Р3	N-run	N-surpass	1-deer					
		"Tortoise ran fast	er thar	n Deer.	"							
	b.	ìfà'à wáà yá'á ŋkù'ú fá'á bó bíbáà										
		ì-fà'à w-áà	í ·	yá'â	N-kù'û	ì ì-fà'	à b-à	bí-báà				
		1-work 1-this "This job is big en					k 2-people	2-two				

In the first example, the homorganic nasal consonant on the first verb  $\eta$ - $kx\partial$  "run" is occasioned by the P3 tense marker. On the other hand, the nasal on the second verb n- $tf\dot{a}$ "surpass" is the regular consecutivisation/serialization morpheme which we expect to find on second/subsequent verbs in any serial verb construction. This homorganic nasal consonant is also found on second/subsequent verbs in the consecutive construction. The two nasals, and consequently the two constructions, however differ significantly. Although both constructions make use of verbs in a string, the verbs in an SVC refer to subparts or aspects of a single overall event/action while those in a consecutive construction represent a sequence of separate actions/events occurring one after the other. Compare the following examples of consecutive clauses to the preceding SVCs.

- (31) a. àmbê kì zí njúú múndzù ŋkwúrô.
  àmbé à kí zĭ N-júû ø-mú-ndzù N-kwúrô
  Ambe SM P2 come N-buy 1-chld-peanuts N-eat
  "Ambe came, bought and ate peanuts."
  - b. *àtóó já kì wǒ nſé ŋkwô.*

à-tớờ	j-á	à	kì	wŏ	á	'n-∫ê	ŋ-kwô		
7-calabash	7-the	SM	P2	fall	Prep	9-ground	N-break		
"The calabash fell to the ground and broke."									

In these examples, the actions/events denoted by the verbs are viewed as occurring one after the other. Thus in (31a) for instance, the action of coming preceded all other actions. Then came the buying of peanuts and finally the eating of the peanuts. This temporal relationship between the actions of the different verbs is distinct, for example, from what we find in (29a) where shooting the animal cannot be separated from killing it. This temporal relationship between the events of the verbs makes it plausible to think that the consecutive structure was derived from a coordinate construction in which the two (or more verbs belonged to different clauses joined together by the conjunction  $\eta k i$  "and also/and then". What appears on the surface now as a consecutive construction is the result of various transformations notably truncation of a part of the conjunction. Although this view appears quite plausible, one will be hard put to it accounting for the semantics of the different conjuncts as well as the details of the truncation process affecting the conjunction marker.

# Conclusion

In this chapter we have examined the structure of what we call complex constructions. We described the markers of coordination, their syntactic distribution, context of use and the effect that coordinators and subordinators have on other constituents of the construction. We also described the different forms of subordination and their distinctive features as well as the relationship between tense/aspect and subordination in Bafut. Finally, we described the distinguishing features of serialisation and consecutivisation in Bafut. At the end of this chapter, it is worth mentioning that the description of these constructions does not come any way close to exhaustive. In fact, the details of each construction type can take up a whole volume depending on the conceptual framework adopted. Given our objective of providing a simple straightforward description of the facts of the language in this volume however, the description we have given of these constructions is sufficient to open up avenues for further study.

## Chapter 12 Conclusion: curiosities in Bafut grammar

# Introduction

The intention in this concluding chapter of the book is to draw the attention of the reader to phenomena in the grammar of Bafut which I call curiosities. These are phenomena which, to some extent, are considered intriguing in the sense that I failed to see a straightforward description or explanation for them. My reason for drawing the reader's attention to these phenomena is therefore to encourage more in-depth research especially from researchers who are interested in related Grassfields Bantu languages. The phenomena that I describe have an aerial status and a closer examination of these facts in other languages may reveal facts about the relatedness of Grassfields Bantu languages. These phenomena include reduplication, homorganicity, and anaphora.

## 1 Reduplication

Reduplication in Bafut affects various word classes including prepositions and articles. The process can affect an entire word or just part of it producing different semantic effects especially intensification/emphasis. The reduplication processes that I describe in the following pages are quite common across the Grassfields languages.

### 1.1 Partial reduplication

Partial reduplication appears to be very restricted in the Bafut language. It has been observed to affect only a very restricted class of nouns and verbs.

## A. Noun reduplication

The partial reduplication observed in nouns is of the type attested in West African Benue-Congo and Kwa languages. In this special type of partial reduplication, the initial consonant of a nominal root is copied and an underspecified vowel is inserted between the reduplicated consonant and the nominal root. The underspecified vowel is the high central unrounded vowel [i]. Consider the examples below.

(1) a. à-tsítsá'à	"mud", "lump of wet earth"
b. à-sísáŋ	"sugar cane"
c. à-lílóó	"bat"
d. à-kìkúŋ	"owl"
e. à-kíkóó	"type of insect"
f. à-lílóŋ	"shadow"
g. à-kìkó'ò	"a dumb person"

These examples all belong in noun class 7 with their corresponding plurals in class 8. Unlike in other Grassfields languages like Isu (Kiessling pc) where the reduplicated morpheme tends at times to function like a secondary nominal prefix, in the Bafut examples above, the reduplicated morpheme is fussed with the root and does not add any special meaning to the entire form.

## A. Verb reduplication

Another form of partial reduplication is attested in a restricted number of direction verbs. In this category, the first syllable of the direction verbs is reduplicated to designate settlers who have moved in from a neighbouring region.

(2)	a.	ø-sísígí/bì-sísígí	"descendant from higher	from	sígâ	"descend"
	b.	ø-kókó'ó/bì-kókó'ó	geographical region" "one who moved up from a lower (geographical) region"	from	kó'ô	"climb"
	c.	ø-tswítswí/bì-tswítswí	"autochthon (Original settler)"	from	tswî	"sit/stay"
	d.	ø-kwékwéé/bì-kwékwéé	"one who moved into the city	from	kwéê	
	e.	ø-kúkúú/bì-kúkúú	from a remote area" "one who moved into city from unspecified area / foreigner"	from	kúù	farm/bush" "enter"

## 1.2. Total Reduplication

Total reduplication in Bafut is observed in a variety of functions affecting nouns, adverbs, locatives, adjectives and verbs.

## A. Locatives/Prepositions

Locatives/prepositional phrases reduplicate to indicate distance from point of reference.

(3) a. múmmúm	"right/deep inside"	from	múm	"inside"
b. ǹdə́ŋndə́ŋ	"right on the surface"	' from	ndôŋ	"up, above, on top"
	"right on top"			
c. m̀fðŋmfðŋ	"deep below"	from	ìnfàŋ	"bottom"
d. mbèémbèè	"Just at the side"	from	mbèè	"side"
e. àtútú	"Just at the top"	from	àtû	"head"
f. ǹshînshì	"right in front"	from	<u>ì</u> shî	"face"

Prepositonal phrases also reduplicate to indicate temporal regularity. The temporal adverbial alone can reduplicate or the entire phrase containing the adverbial (which is a noun) preceded by the particle  $t\dot{u}$  "every" can reduplicate.

(4)	a.	hdzwíndzwí tûndzwítûndzwí	"daily" "everyd ay"	from from	ìdʒwî	"day"
	b.	ỳgjâŋgjà tûŋgjǎtûŋgjà	"weekly" "every week"	from from	<u>ỳgj</u> à	"week"
	c.	túsàŋtúsàŋ	"monthly"	from	sàŋ	"moon/month"
	d.	lòólòò túlòótúlòò	"yearly" "every year"	from from	àlòò	"year"

e.	<u>ì</u> gàáŋgáá	"every time/often"	from	<u> </u>	"time"
f.	nòònòò	"every time/often	from	nòò	"time"

## B. Nouns

Nouns reduplicate to denote various semantic functions. Most prominent of these semantic functions is a quality which indicates dominance in a group. The dominance could be partial or total. In partial dominance, the noun reduplicates to indicate that the objects, persons, phenomena, etc. expressed by the noun outnumber all others in the group.

(5)	a.	ὴg၃᾽ɔ̓ŋg၃̓ ን	"made up mainly of stones"	from	ỳgờ'ờ	"stone"
	b.	ìtìítí	"made up mainly of trees"	from	ìtì	"trees/ sticks"
	c.	້າງ <b>g</b> ວ່ວ໌໗gວ່ວ	"containing mainly drums"	from	Ŋgòò	"drum"
	d.	niŋgòòníŋgòò	"containing mainly plantains"	from	nìŋgòò	"plantain"
	e.	mìkìŋmíkìŋ	"containing mainly pipes"	from	mìkìŋ	"pipes"
	f.	bóóbóò	"made up mostly of children"	from	bóð	"children"
	g.	bìfðbífð	"made up mostly of chiefs"	from	bìfð	"chiefs"
	h.	bàŋgjèbáŋgjè	"made up mainly of women"	from	bàŋgjè	"women"
	i.	bìtàbítà	"made up mainly of fathers"	from	bìtà	"fathers"
	j.	mbánnímbánni	"made up mainly of men"	from	mbáŋnì	"men"

Total dominance, in a sense, is an extension of partial dominance since the reduplicated forms in partial dominance are made to function in total dominance via addition of the particle tsi which means "only". Thus, the addition of this particle to the examples in (5) above introduces the notion of "exclusion". For instance placing tsi before the reduplicated form designates a group comprising the persons or objects referred to by the unreduplicated noun form to the exclusion of any other person, object or phenomenon.

(6)	a.	tsí"ì ỳgờ'óŋgờ'ờ	"made up solely of stones"	from	ỳgờ'ờ	"stone"
	b.	tsí"ì tìítí	"made up solely of trees"	from	ìtì	"trees/ sticks"
	c.	tsí"ì ỳgờớngờờ	"made up solely of drums"	from	Ŋgòò	"drum"
	d.	tsí''ì nìŋgòòníŋgòò	"made up solely of plantains"	from	nìŋgòò	"plantain"
	e.	tsí"i mikiŋmikiŋ	"made up solely of pipes"	from	mìkìŋ	"pipes"
	f.	tsí"ì bóóbóò	"made up solely of children"	from	bóờ	"children"
	g.	tsí"ì bìfôbífô	"made up solely of chiefs"	from	bìfð	"chiefs"
	h.	tsí"ì bàŋgjèbáŋgjè	"made up solely of women"	from	bàŋgjè	"women"
	i.	tsí"ì bìtàbítà	"made up solely of fathers"	from	bìtà	"fathers"
	j.	tsí"ì m̀báŋnɨmbáŋnɨ	"made up solely of men"	from	mbáŋni	"men"

Another form of partial dominance which we prefer to treat as distinct from the examples in (5) above for reasons that will become clear as the discussion progresses are cases in which the reduplicated forms are mass/liquid nouns or body parts. In the case of mass/liquid nouns,

reduplication indicates that a mixture contains an excess of the reduplicated noun (7a - e). Reduplicated body parts are used pejoratively to indicate an imbalance in size, lack of proportion or absence of symmetry.

(7)	a.	fiŋgwáŋfiŋgwâŋ	"salty/too much salt"	from	fiŋgwâŋ	"salt"
	b.	ỳkxìíŋkxì	"watery/too much water"	from	<u>ĝ</u> kxì	"water"
	c.	mìlù'ùmílù'ù	"too much wine/wine only"	from	mìlù'ù	"wine"
	d.	àlóòlóò	"bloody/too much blood"	from	àlóờ	"blood"
	e.	filhífilhí	"too much smoke"	from	filhí	"smoke"
	f.	àtûtú	"small trunk with a big head"	from	àtû	"head"
	g.	mfâŋmfàŋ	"small trunk, big buttocks"	from	ìnfàŋ	"buttom"
	h.	mí'ìmí'ì	"small head, huge eyes"	from	mí'ì	"eyes"

## C. Verbs

Verbs are generally reduplicated to indicate intensity; that is, to indicate that the action is done repeatedly or thoroughly. In this form of reduplication, a homorganic nasal consonant is often inserted in between the reduplicants.

(8)	a.	∫ì'ín∫ì'ì	"wash thoroughly/for long"	from	∫ì'î	"wash"
	b.	bwíímbwíì	"sleep for long"	from	bwîi	"sleep"
	c.	fámfá	"give over and again/to many"	from	fâ	"give"

Notice the tone changes in the reduplicated forms.

## D. Adjectives

Like the verbs, adjectives are also reduplicated to indicate intensity of a quality. In this form, a homorganic nasal consonant is also inserted in between the reduplicants.

(9)	a.	fú'úmfú'ù	"very white"	from	fú'û	"white"
	b.	sígínsígî	"very clean"	from	sígî	"clean"
	c.	kááríŋkáárí	"very twisted"	from	káárì	"twisted"

### E. Other forms of total reduplication in nouns

(10)	a.	ŋkăŋkàŋ	"line by line"	from	ìjkàŋ	"sline"
	b.	<u>ň</u> kèćŋkèè	"age group by age group"	from	<u></u> jkèè	"age group"
	c.	ŋ̀gwà'áŋgwá'á	"age group by age group"	from	ìngwà'à	"youth"
	d.	ndzímndzim	"secretly"	from	'ndzìm	"back"

## F. Ideophones

(11)	a.	ញញែញ <u>ហ</u> ែ	"tiny flies"
	b.	ndindi	"moss"
	c.	àwàáwàà	"type of grass"

# G. Manner adverbs

Manner adverbs reduplicate to express intensity, duration.

(12)	a.	búùrìbùùrì	"confused/in manner"	а	confused	from	bùúrá	"to confuse/ to mix up"
	b. c.	nítiìnìtìì àbóòbóò	"very quickly, e "gently"	extreme	ely fast"	from	nítiì	"quick/fast"
	c. d.	ab55055 àtìrátìrì	"in a very stupi	d way '	,	from	àtìrì	"a fool"
	e.	sígínísígígínì	"nicely"	5		from	sígínì	"nice"

## H. Numerals

Numerals reduplicate to indicate multiple values.

(13)	a.	mò'ómò'ó	"one by one"	from	mò'ó	"one"
	b.	nìbù'únìbù'ú	"in nines"	from	nìbù'ú	"nine"
	c.	nìwúmníwúm	"in tens"	from	nìwúm	"ten"
	d.	<u> ň</u> kxíŋkxì	"in hundreds"	from	<u> </u> jkxí	"one hundred"
	e.	nchwu 'únchu'u	"in thousands"	from	nchwù'ù	"one thousand"
	f.	ìjkámŋkâm	"in millions"	from	ìykâm	"one million"

So far, these are the major forms of reduplication commonly attested in the Bafut language. The following observations can be made about these different forms of reduplication:

- (a) High vowel reduplication affects only nouns and does not result in change of word class or modification in meaning;
- (b) Some instances of reduplication result in fossilized forms;
- (c) Partial reduplication in verbs and total reduplication in nouns results in change of syntactic category;
- (d) Reduplication of adverbs, numerals, etc. results in significant/insignificant modifications in meaning.

The observation ins (a) and (c) retain attention raising the following questions:

- (i) How much of the features of the unreduplicated form are transferred into the new syntactic category and how do these transferred features cohabit with the original features of the receiving syntactic category?
- (ii) In the case of nominals, how do we define (characterize) the new syntactic category that results from reduplication?
- (iii) Is high vowel reduplication and partial verb reduplication an instance of phonological repetition or morphological reduplication?
- (iv) How does high vowel reduplication in Grassfields Bantu connect to a similar process in Kwa and West African languages?
- (v) How do these data from selected Grassfields Bantu inform a process of establishing a typology of reduplication for the entire Grassfields region?

These, and many other questions that could be raised about these data, are things that could retain the attention of a concerned researcher working on Grassfields Bantu languages. Because I

could not find straightforward answers to the questions raised above, I prefer to leave the issue of reduplication for future research.

## 2 Homorganicity

One other curious aspect of Bafut grammar is the homorganic nasal consonant which usually occurs in the initial position of nouns such as the following:

(14)A	i. m̀bàŋ "palm nut" ii. m̀bî "goat"	В	<ul> <li>m̀-bwìî "sleeping (the act/manner of)"</li> <li>n̂-yɛ̂ɛ̂ "going (the act/manner of)"</li> </ul>
	iii. hdâ "house"		iii. n-làá mìkúú "(the act/manner of)
			cooking beans"
	iv. htàn "hut"		iv <i>ŋ</i> -kờó mì-ŋkóbì "wood carver"
	v. ŋkùù "tail (of animal)"		v. n-lwin "old person"
	vi. ỳgárô "gun"		vi. <i>ŋ</i> -kwêfð "evening"

The interesting thing about this homorganic nasal consonant is that it occurs in many other areas of the grammar of the language and wherever it occurs, its meaning/function is usually not quite clear. For instance, in these examples of nouns, the homorganic nasal consonant has been treated as a noun class prefix (See chapter 3 of this book as well as Mfonyam (1989)) for classes 3b and 9. However, unlike other singular prefixes which are replaced in the plural form, the nasal prefix of these noun classes is maintained in the plural forms (e.g. h-tsù/mì-n-tsù 'mouth(s)'). This has led some researchers on Grassfields Bantu languages (e.g. Mutaka and Tamanji 2003, Niba 2007) to wonder if the homorganic nasal is actually the singular prefix of class 3b and 9 nouns.

While one can at least assume that in the noun category, the homorganic nasal functions as a class marker, in the verb category where the use of this nasal consonant is a very common feature, it is often difficult to make even an assumption about its function. Let us look at some of the instances in which the homorganic nasal consonant occurs in the verb category.

### 2.1 Tense Marking

The homorganic nasal consonant surfaces in the infinitive (á m f a a "to work",  $a n t s \delta b$  "to remove",  $a n t s \delta b a$  "to love"). Its presence in the infinitive form of verbs is rather confusing since it co-occurs with another element which can rightfully be termed the infinitive marker. In fact, a number of researchers have termed this homorganic nasal consonant the infinitive marker. But the questions remains; why an element that normally turns a verb into a nominal form will be used to mark the infinitive?

The homorganic nasal consonant also surfaces in some past tenses. It does not surface at all in the future tenses. In the regular past tenses, it surfaces in the today past tense and the remote past tense. Its occurrence in what I call the once-in-a-time past tenses is selective. The examples in (15) illustrate the today past tense while those in (16) illustrate the remote past tense.

(15) a. à lí mbóó ndá nì tì.

à	lí	N-bóò	n-dâ	nì	ì-tì
He	P1	N-build	9-house	with	8-sticks
"Нe	bui	lt a house	with wood	(toda	y)."

b. à lí ntú 'ú ŋkxì múm àtáà.

à lí N-tú'û ỳ-kxì múm à-tớờ He P1 N-fetch 1-water inside 7-calabash "He fetched water in a calabash (today)."

(16) a. *ŋù bàŋ wá lé mbín ntſá mbô.* 

ŋ-ù bàŋ w-á à lé m-bín $= n-t \int a m-b \hat{n}$ 1-person red 1-the SM P3 N-dance N-pass 10-hands "The white man was an excellent dancer."

b. bìffí lé njàrì ntſá mbô.
bì-fíí bí lé N-jàrô N-tſă m̀-bó
2-Bafut SM P3 N-steal N-pass 10-hands
"The Bafuts of long ago used to steal a lot."

In all the past tenses (including the yesterday past tense) when the once-in-a-time tense marker is used, the homorganic nasal consonant surfaces on the following verb.

(17) a. à li ntú 'û ŋkxì múm àtáà

à l<del>ì</del> N-tú'û <u>ỳ</u>-kxì mûm à-tớờ He P1 N-fetch 1-water inside 7-calabash "He already fetched water in a calabash today (he does not need to so again)."

- b. *mfð wá kî nlíntó mú wâ.*m-fô w-á à kî N-lìntô m-û w-á
  1-chief 1-the SM P2 look after 1-child 1-the
  "The chief already took his turn in looking after the child (he does not need to do so again)."
- c. mú yù léê ntsóŋ ndòó jî.
  m-ú y-ù à léê N-tsòŋô n-dòò j-ì
  1-child 1-this SM P3 N-circumcise 1-penis 1-his
  "This child had himself circumcised already (so he does not need to do so again)."

In negative constructions in the past tense, regular P1 and P3 provoke the occurrence of an optional homorganic nasal consonant on the following negation marker.

- (18) a. kàâ lí wá 'ǎ mbà mbó tàá kánậ. kàâ à lí wá'á m̀-bà á m-bó tàâ káŋô he P1 Neg 9-meat Neg Prep 10-hands father fry "He did not fry meat for father (today)."
  - b. kàâ lí ŋwá 'ǎ mbà mbó tàá káŋô.
    kàâ à lí N-wá 'á m-bà á m-bó tàâ káŋô
    Neg he P1 N-Neg 9-meat Prep 10-hands father fry
    "He did not fry meat for father (today)."
- (19) a. kàá mfð wá lé wá á ndôŋ mìlù ù tsí í jù nô.
  kàâ mfð wâ à lé wá â ndôŋ mìlù ù tsí í jù nô

Neg chief the SM P3 Neg calabash palm wine only him drink "The chief did not drink a calabash of palm wine alone."

b. kàá mfð wá lé ŋwá'á ndôŋ mìlù'ù tsí'í jù nô. mfò wâ à lé N-wá'â hdôn kàâ mìlù'ù tsí'í jù nô chief the SM P3 N-Neg calabash him drink Neg palm wine only "The chief did not drink a calabash of palm wine alone."

When the once-in-a-time past tense marker is used, an optional homorganic nasal occurs in all the past tenses including the yesterday past.

- (20) a. kàâ lî wá'ǎ mbà mbó tàá káŋô. kàâ à lì wá'á m̀-bà m-bó tàâ káŋô á 9-meat he P1 Neg Prep 10-hands father Neg frv "He has not fried meat for father (so it is his turn to do so)."
  - b. kàâ lî ŋwá 'ǎ mbà mbó tàá káŋô.
    kàâ à lî N-wá 'á m-bà á m-bó tàâ káŋô
    Neg he P1 N-Neg 9-meat Prep 10-hands father fry
    "He has not fried meat for father (so it is his turn to do so)."
- (21) a. kàâ kî wá ǎ mbà mbó tàá káŋô.

kàâ à kĩ wá'á m̀-bà á m-bó tàâ káŋô Neg he P2 Neg 9-meat Prep 10-hands father fry "He he did not already fry meat for father (so it is his turn to do so)."

- b. kàâ kî ŋwá 'ǎ mbà mbó tàá káŋô.
  kàâ à kî N-wá 'á m-bà á m-bó tàâ káŋô
  Neg he P2 N-Neg 9-meat Prep 10-hands father fry
  "He did not already fry meat for father (so it is his turn to do so)."
- (22) a. kàâ léê wá 'ǎ mbà mbó tàá káŋô. *léê* wá'á m-bà kàâ à m-bó á tàâ káŋô he P3 Neg 9-meat Neg Prep 10-hands father fry "He has not fried meat for father (so it is his turn to do so)."
  - b. kàâ léê ŋwá 'ǎ mbà mbó tàá káŋô.
    kàâ à léê N-wá 'á m-bà á m-bó tàâ káŋô
    Neg he P3 N-Neg 9-meat Prep 10-hands father fry
    "He has not fried meat for father (so it is his turn to do so)."

When the action is in the imperfective aspect, the homorganic nasal occurs only when the today past tense marker is used. In this case, the homorganic nasal occurs both on the aspectual marker and the following verb when the construction is not a negative one. Of course, the once-in-a-time tense marker is not involved in this case since once-in-a-time events cannot be in the imperfective aspect.

(23)	Bih l <del>í</del> ŋ	Bih lí ŋká ndzî								
	Bih	Bih lí N-ká N-d3î								
	Bih	Bih P1 N-Prog N-eat								
	"Bih wa	as eat	ing."							

When the construction is a negative one, the homorganic nasal consonant occurs on the negation marker and the verb but not on the aspectual marker which is situated between the negation marker and the verb.

(24)	Bih li	Bih lí ŋwá 'á ká nd3î								
	Bih	Bih lí N-wá'á ká N-dzî								
	Bih	Bih P1 N-Neg Prog N-eat								
	"Bih	was n	ot eating."							

From the foregoing discussion, it would appear that the homorganic nasal consonant is part of the past tense system. However, one still has to answer the question why its distribution is so selective. In fact, a number of questions that relate to this restrictive distribution remain unanswered. First, if it is part of the tense system, why does it not occur as the last element of the tense maker? In addition to this, why does is occur only with the once-in-a-time yesterday past tense marker and not the regular counterpart? Also, why does it occur on the aspectual marker in some contexts and not in others? As I pointed out at the start of this chapter however, these questions will remain open in this book awaiting a more detailed study of other related Grassfields Bantu languages.

## 2.2 Verb serialisation and consecutivisation

The homorganic nasal consonant is also attested in serial verb constructions and in consecutivisation structures.

(25)	a.	nàà dʒa	á tsìm	kś'ś	ŋyèé bi	írá.				
		nàà animals "All the	the	all	SM	kó'ô climb o heaven	N-go	á Prep	àbù heav	
	b.	mbú já	yá'ás:	ó ndói	rá bóbì	bóó bí.				
		m̀-bû	j-á	í	γá'ás <del>ĵ</del>	N-dórá	d bóbì	b-53		b-ì.
		9-dog "The dog			2	1 2	with puppies."	2child	lren	2-its

- c. kwímáŋkò'ò lé ŋkxò nt∫á ŋgjâ
  ø-kwímáŋkò'ò à lé N-kxŏ N-t∫ă ŋ-gjâ
  1-Tortoise SM P3 N-run N-surpass 1-deer
  "Tortoise ran faster than Deer."
- d. àmbê kì 3í njúú múndzù ŋkwúrô.

àmbé à k<del>í</del> <sub>3</sub>ĭ N-júû ø-mú-ndzù N-kwúrâ Ambe SM P2 come buy 1-chld-peanuts N-eat "Ambe came, bought and ate peanuts."

Even when the subsequent verb in the serial construction is separated from the preceding verb by a direct object NP, the homorganic nasal still surfaces.

(26)	a.	ŋùbóó wá kì tǔm náà já nʒwítə́										
		ŋ-ù-bóò 1-person-huntir "The hunter s	ng the		kì P2 ead."	túm <b>ậ</b> shoot	n-àà 9-animal	j-á 9-the	N-3wítô N-kill			
	b.	àfìsó tíí bìlv	vìn bjá	mmà 'à								
		à-fìsì á		bì-lwìn		5	N-mà'â					
		7-wind SM "The wind pu	-	2-old peop wn the ol			N-throw					

The intriguing thing about the homorganic nasal consonant in these constructions is that it never surfaces when the construction is in the future tense.

(27)	a.	nàà dʒá ts	s <i>ìm k</i> á l	kś'ś	yèé	búrð	Í.					
		nàà d	3á ts	ìm	dzí	ká	kó'ŝ	γέê	á	àbùrì		
		animals th	ne all		SM	F0	climb	go	Prep	heaven		
		"All the animals went (up) to heaven."										
	b.	kwímáŋkð	'ð kálí	kxð	t∫á ŋ	gjâ						
		ø-kwímáŋ	kò'ò	à	ká	álí I	kxð	t∫ă	'n-gjâ	ì		
		1-Tortoise		SM	F1	1	run	surpass	1-deer			

c. àmbê kájí zí júú múndzù kwúrô.
àmbé à kájí zí júû ø-mú-ndzù kwúrô
Ambe SM F3 come buy 1-chld-peanuts eat
"Ambe came, bought and ate peanuts."

"Tortoise ran faster than Deer."

One would imagine that the homorganic nasal consonant is the morphological marker of serialization and consecutivisation par excellence and that it functions to embed verbs in a series. The fact that its occurrence is restricted to past tenses therefore casts doubts on its role as the marker of serialization and consecutivisation. Its absence in future consecutivisation structures confirms the doubt expressed in the preceding chapter concerning the popular belief that the consecutivisation clause is a result of the merger of coordinate structures and that the homorganic nasal is a contracted form of the coordination marker  $\eta ki$ .

2.3 Coordination

We also find instances of the homorganic nasal consonant in cases of coordination involving the coordinator  $k_{i}$ . In all the three past tenses: P1, P2 and P3, the coordinator and the following verb take an initial homorganic nasal consonant.

- (28) a. bìsíŋ bjá lí ŋkwùrô nsáŋ wá ŋkí nʃí'í nú jàà.
  bì-síŋ bj-á bí lí N-kwúrô ø-ànsáŋ w-á N-kí N-ʃí'í n-ú j-àà
  2-birds 2-the SM P1 N-eat 1-corn 1-the N-and N-wash 9-body 9-their "The birds ate the corn and bathed themselves."
  - b. bìsíŋ bjá kì kwùrô nsáŋ wá ŋkí nſí í nú jàà.
    bì-síŋ bj-á bí kì kwúrô ø-ànsáŋ w-á N-kí N-ſí í n-ú j-àà
    2-birds 2-the SM P2 eat 1-corn 1-the N-and N-wash 9-body 9-their "The birds ate the corn and bathed themselves."
  - c. bìsíŋ bjá lé ŋkwùrô nsáŋ wá ŋkí n∫í í nú jàà.
    bì-síŋ bj-á bí lé N-kwúrô ø-ànsáŋ w-á N-kí N-∫í í n-ú j-àà
    2-birds 2-the SM P3 N-eat 1-corn 1-the N-and N-wash 9-body 9-their "The birds ate the corn and bathed themselves."

Unlike in the previous cases where the homorganic nasal does not feature in the P2 tense, we notice its presence in this case of coordination (cf 28b). In the future tenses on the other hand, the homorganic nasal consonant does not feature either on the coordinator or on the following verb.

- (29)a. bìsín bjá ká kwùrô nsán wá kíi (í í nú jàà. bì-sín bj-á bí ká kwúrô ø-ànsán j-àà w-á kîi ſí'í n-ú 2-birds 2-the SM F0 eat 1-corn 1-the and wash 9-body 9-their "The birds will eat the corn and bathe themselves."
  - b. bìsíŋ bjá kálí kwùrô nsáŋ wá kíi ſí'í nú jàà. kwúrô ø-ànsán w-á bì-sín bj-á bí kálì kîi ∫í'í n-ú j-àà 2-birds 2-the SM F1 1-corn 1-the wash 9-their eat and 9-body "The birds will eat the corn and bathe themselves (later today)."
  - c. bìsín bjá káló kwùrô nsán wá kíi (í 'í nú jàà. bì-sín bj-á bí kálò kwúrô ø-ànsán w-á kîi n-ú j-àà ſí'í 2-birds 2-the SM F2 1-corn 1-the 9-their eat and wash 9-body "The birds will eat the corn and bathe themselves (tomorrow)."
  - d. bìsín bjá kájí kwùrô nsán wá kíi (í 'í nú jàà. bì-sín bj-á bí kájí kwúrâ n-ú j-àà ø-ànsán w-á kii ſí'í 2-birds 2-the SM F3 1-corn and wash 9-body 9-their eat 1-the "The birds shall eat the corn and bathe themselves."

At the end of this subsection, one wonders what the exact role of the homorganic nasal consonant is. Why does it feature on both the coordinator and the subsequent verb in all three past tenses? Why does it fail to feature at all in the future tenses? Overall, what is the relationship between the homorganic nasal and tense marking?

### 2.4 Reduplication

A homorganic nasal consonant also occurs in some forms of verb and adjective reduplication. Verbs and adjectives are generally reduplicated to encode intensity of a quality. In this form of reduplication, a homorganic nasal consonant is inserted in between the reduplicants.

(30)	b.	∫ì'ín∫ì'ì bwíímbwíì fámfá	"wash thoroughly/for long" "sleep for long" "give over and again/to many"	from from from	∫ì'î bwîì fâ	"wash" "sleep" "g"
(31)	b.	fú'úmfú'ù sígínsígî káárí <b>ŋ</b> káárí	"very white" "very clean" "very twisted"	from from from	fú'û sígî káárî	"white" "clean" "twisted"

What is interesting in these forms of reduplication is that the two segments of the reduplicated form can be separated by a full lexical item. When this happens, the homorganic nasal consonant still appears at the beginning of the second segment of the reduplicant.

(32)	Ambé k	'Ì∫Ì'Í	tsə'ə	dzá nj	(ì'ì		
	Ambé	à	kì	∫ì'î	ì- tsờ'ờ	dz-á	N-∫ì'î
	Ambe	SM	P2	wash	8-dresses	8-the	N-wash
	"Ambe	washe	ed the	e dress	es thorougl	nly".	

As in the previous cases, one continues to wonder what the role of the homorganic nasal consonant is in instances of reduplication.

### 3. Anaphora

Anaphora was first mentioned in section 2.1 of chapter 4 where we treated instances of the use of a pronoun in place of a nominal that had been mentioned earlier on in the discuss. Thus we discussed cases of coreference (33a-b) and instances of switch reference (34a-b).

(33) a.	kwímáŋkð'ð l	lé n∫wó	ŋ má jú ká	lígí i	nsóó v	vâ.						
	kwímáŋkð'ð	à le	≶ N-∫wóŋá	mэ́	jú	ká	lígî	n-sòò	w-á			
	Tortoise <sub>i</sub>	SM P	3 N-say	that	hei	F0	till	1-farm	1-the			
	"Tortoise said that he will cultivate the land."											
b.	ŋù bàjúúdà já	<i>á jéés</i> ò	ŋkwétá jí.									
	ŋù bàjúúd	là á	já jéés	sò l	N-kwé	itá jì	i					
	person Jew	SM	see Jesus	s l	N-help	h	im					
	"A Jew saw Je	sus and	helped him	."								
(34) a.	kwímáŋkờ'ờ l	lé n∫wó	ŋ mớ à ká	lígí n	sóó w	â.						
	kwímáŋkð'ð	à lé	N-∫wóŋź	mэ́	à	ká	lígá	n-sòò	w-á			
	Tortoise <sub>i</sub>	SM P3	N-say	that	he <sub>k</sub>	F0	till	1-farm	1-the			
	"Tortoise said t	that he (	someone el	se) wi	ll farm	the la	and."					

b. ŋù bàjúúdà já jéésò, á kwétà jí.
ŋù bàjúúdà á já jéésò á kwétá jì
person Jew SM see Jesus, he, help him
"A Jew saw Jesus and he (i.e. Jesus) helped him (i.e. the Jew)."

In addition to these forms of anaphoric usage relating principally to nominal forms, the language also exhibits other forms of anaphora in which some other element, not necessarily a pronoun, is used to refer to something that is simply understood (background kind of information) in discourse or to refer to a clause or some other piece of discourse. The reason why I have decided to present this information here and not in the chapter on pronouns is for the simple reason that the forms which I treat here as anaphoric do not specifically refer back to a noun and they are not often pronominal in nature.

3.1. The anaphoric adjunct yú

The anaphoric adjunct  $y\dot{u}$  is used to refer to a time, place or instrumental adjunct mentioned earlier on in the discourse. In these examples illustrating the use of this anaphoric adjunct, indices are used to mark the anaphor and the adjunct that it refers to.

- (35) a. bó kì twí nóò jìî bó zì yú
  bó kì twíì nòò jìî bó zì yú
  they P2 name [time that]<sub>i</sub> they come ANA<sub>i</sub>
  "They told us the time when they would be coming".
  - b. Nìbà 'á fá 'á wúsáá, mó yèè yú *nìb*à'à à fà'â á àw*ús*áá mà γÈÊ γú Niba work SM [in city]<sub>i</sub> Ι go ANA<sub>i</sub> "Niba works in the city. I am going there".

c. nìbà 'á lí nlògí ŋgờ 'ờ ntwí mbàŋ yú nìbà' à à lí N-lògô ŋ-gò'ò N-twîi mbàŋ γú Niba SM P1 N-take N-crack kernels ANA<sub>i</sub> [stone]; "Niba took a stone and cracked kernels with it".

In the first example, the anaphor refers back to the time adjunct  $n\partial \partial j i \hat{i}$  'the time' and in the second example, it refers back to the place adjunct  $\hat{a} aw \hat{u}s \hat{a} \hat{a}$  'in the city'. In the third example, even though the anaphor is indexed with the noun  $\eta g \hat{j} \hat{j}$  'stone', it actually refers back to the entire instrumental adjunct 'with the stone'.

The anaphoric adjunct is also used in some constructions where it precedes a locative or beneficiary noun. In such constructions, although the anaphor occupies the same structural position as a preposition and actually seems to function like one, it refers back to a nominal that had been mentioned earlier on in the discourse or a nominal whose presence in the domain of discourse is known or simply assumed.

(36) a. *mà kì nǐŋ yú múm* 

mà	kì	níŋô	γú	múm					
Ι	P2	put	ANA	inside					
"I put it inside it."									

b. *mà kì fá yú mbô* 

mà kì fâ yú mbô I P2 give ANA hands "I gave it to him/her."

In both examples, the direct object of the verbs *put* and *give* are omitted as they are understood in the context of the discourse. Anaphoric  $y\dot{u}$  however does not refer to this direct object. Rather, it refers to the container inside which the direct object was put in (36a) and to the person to whom the direct object was given in (36b).

Interestingly, the semantics of anaphoric  $y\dot{u}$  is restricted to third person singular usage. For instance, if a set of baskets is understood, assumed or mentioned in a discourse context, one cannot say *I put it inside them* using  $y\dot{u}$  as in the examples in (36).

3.2. The anaphoric demonstrative preposition

The element that I refer to here as the anaphoric demonstrative preposition is anaphoric in meaning but not in form and structure. That is to say, semantically, it is used only in a context where a locative adjunct (e.g. in the basket) has been mentioned earlier on or is assumed/understood in the discourse context. However, unlike other anaphors which are used in place of the entity that they refer to, the anaphoric demonstrative preposition is used alongside the entity that it refers to. The only thing that makes it anaphoric is that it cannot be used with an entity that has not been mentioned or assumed in a discourse context.

The anaphoric demonstrative preposition has three forms:  $W\dot{a}\dot{a}$ , fj $\dot{a}\dot{a}$  and  $M\dot{a}\dot{a}$ . It can be used alongside an ordinary preposition such as  $M\dot{u}M$  'inside'. The use of these three forms is illustrated below.

(37) a. *mà kì làô mì-lù 'ù mjáà Wáà kò* 

mà kì làâ mì-lù'ù mj-á wáá à-kò 6- p wine P2 keep 6-the DEM 7-bush Ι "I kept the palm wine in the bush (the bush that we know about) and not anywhere else".

b. *mà kì làô mìlù 'ù mjáà fjáá múm àtáô* 

kì làâ mì-lù'ù mà mi-á fiáá múm à-táậ keep 6- p wine 6-the P2 DEM inside 7-calabash Ι "I kept the palm wine inside that calabash (that calabash near you which we know about already) and not anywhere else".

mà kì làô mìlù 'ù mjáà máá múm àtáô c. mà kì làâ mì-lù'ù mj-á máá múm à-táâ 6- p wine I P2 keep 6-the DEM inside 7-calabash "I kept the palm wine inside that particular calabash (the one that we have mentioned already) and not anywhere else".

In the examples in (a) and (c), the location is not physically present but it is one that has already been mentioned or is understood as background information in the discourse context. In the (b) example on the other hand, the location is physically present and the speaker actually points at it for emphasis.

### 3.3. The Anaphoric definitiviser láá

The anaphoric definitiviser marks as definite (specifies) a specific entity, event or clause as anaphoric, i.e. known or already mentioned or assumed as background information. Like the anaphoric demonstrative preposition, it is used alongside the entity, event or clause that it marks as definite and anaphoric.

- (38) a. mà kì kwèrí mìtſè mámû láá mbó kwímáŋkà'à.
  mà kì kwérâ mì-tſè mámû láá á m̀-bó ø-kwímáŋkà'à
  I P2 take 6-idea this DEF Prep 6-hands 1-tortoise
  "I borrowed this particular idea (which we have been talking about) from Tortoise."
  - b. bì tsímó ní mú láâ mò tʃó ŋkwíî.

bì	à	tsî <i>-</i> mớ	nì	m-û	láá	mà	t∫íð	<u></u> ð-kwíî		
Bih	SM	be-Comp	with	1-child	DEF	Ι	fetch	10-wood		
"As Bih became pregnant like that, I fetched wood."										

In the first example,  $l\acute{a}\acute{a}$  marks the noun phrase  $mi-tf\acute{e}$   $m\acute{a}m\acute{u}$  'this idea' as definite and anaphoric in the sense that it is the particular idea (and not just any other idea) that has already been mentioned in the discourse. In the second example,  $l\acute{a}\acute{a}$  marks the clause *as Bih became pregnant* as definite and anaphoric.

In standard analyses of anaphora, onr expects to see a pronominal form which is used to refer to a person, an animal or an object that had been mentioned earlier on in the discourse situation or that which is understood as background information. The phenomenon of anaphora that we have seen in this section distinguishes itself in a variety of ways:

- (a) The referents are not always nominal expressions. At times entire clauses act as referents;
- (b) The referent is, in many cases, present alongside the anaphoric pro-form;
- (c) The anaphor belongs to various word classes including determiners, prepositions, adjuncts, etc. and not just the pronoun class that we know of.

Taking these into consideration, one wonders whether we should continue to treat the phenomena handled in this section as anaphoric. In terms of semantic interpretation and pragmatic function, the phenomena are clearly anaphoric but in terms of morphological classes and syntactic distribution, the phenomena do not look anaphoric. For the time being, we leave them where they are in this chapter and wait for better planned study on these facts.

### Conclusion

To conclude this chapter of the book, I will like to mention again that I decided to conclude the book by drawing the attention of the reader to certain phenomena which I termed 'curiosities' because I could not provide a straightforward description for them. I talked of reduplication which manifests in various ways producing outcomes which do not fit neatly into any of the standard word classes that we know of, a homorganic nasal consonant which occurs 'everywhere' without an indication of its function, and anaphoric elements which are generally not nominal and which do occur adjacent to their referents. In addition to being curiosities in Bafut grammar, these phenomena have an aerial scope. The same kinds of reduplication, homorganicty and anaphora attested in Bafut are found in Medumba, Kom, Lamnso', Isu, Ghomala', Shupamum, Babungo, Fe'fe', Mungaka, etc. A closer examination of these facts will

not only edify the grammars of these Grassfields Bantu languages, but will also through more light on how related these languages are to one another.