
## A New Grammar of

# Biblical Hebrew



Frederic Clarke Putnam

### A New Grammar of

## BIBLICAL HEBREW



### Also by the Same Author

(with Ted A. Hildebrandt). *The Book of Proverbs: A Classified Bibliography*. Sheffield: Sheffield Phoenix Press, 2010.

Proverbs. The Complete Biblical Library. Old Testament Study Bible. Springfield, MO: World Library Press, 1998.

Card-Guide to Biblical Hebrew. Quakertown, PA: Stylus, 1996; rev. ed., 1997.

Hebrew Bible Insert: A Student's Guide to the Syntax of Biblical Hebrew. Quakertown, PA: Stylus, 1996.

A Cumulative Scripture Index of Hebrew Grammar & Syntax. Winona Lake: Eisenbrauns, 1996.

(with James C. Pakala). Directory & Profile: Collection Evaluation & Development Section of the American Theological Library Association. Collection Evaluation and Development Committee of the ATLA, 1986.

### A New Grammar of

## BIBLICAL HEBREW

### Frederic Clarke Putnam

ויהי נעם אָדֹנָי אֱלֹהֵינוּ עָלֵינוּ וּמַעֲשֵׂה יָדֵינוּ כּוֹנְנָה עָלֵינוּ וּמַעֲשֵׂה יָדֵינוּ כּוֹנְגַהוּ:

And may the favor of the Lord our God be upon us; And the work of our hands establish for us; And the work of our hands, establish it. Psalm 90.17



Sheffield Phoenix Press

2010

#### Copyright © 2006, 2010 Frederic Clarke Putnam

Published by Sheffield Phoenix Press Department of Biblical Studies, University of Sheffield Sheffield S3 7QB England

www.sheffieldphoenix.com

All rights reserved.

No part of this publication may be reproduced or transmitted in any form or by any means, electronic or mechanical, including photocopying, recording or any information storage or retrieval system, without the publisher's permission in writing.

A CIP catalogue record for this book is available from the British Library

Typeset by Vikatan Publishing Solutions (P) Ltd., Chennai, India Printed by Lightning Source Inc.

> ISBN 978-1-907534-03-4 (hardback) ISBN 978-1-907534-04-1 (paperback)

Notice: BWHEBB [Hebrew] and BWGRKL [Greek] Postscript® Type 1 and TrueTypeT fonts Copyright © 1994-2009 BibleWorks, LLC. All rights reserved. These Biblical Greek and Hebrew fonts are used with permission and are from BibleWorks, software for Biblical exegesis and research. If you use or derive any materials from this work, please respect this copyright by displaying this notice. Thank you.

To Emilie, with thanks for unfailing love & support

### CONTENTS

List of Enrichment Sections	ix
Preface	xi
Acknowledgements	xiii
Abbreviations	xv
Introduction	xvii
PART I: READING & PRONOUNCING HEBREW	1
Introduction 1. The Hebrew Alphabet 2. The Vowels 3. Syllables	3 5 11 21
PART II: NOMINAL & VERBAL GRAMMAR (I)	29
<ol> <li>The Noun</li> <li>The Hebrew Verb</li> <li>The Preterite</li> <li>Nominal Modification (II): Prepositions</li> <li>Commands &amp; Prohibitions</li> <li>Nominal Modification (III): The Construct</li> <li>The Perfect (Qatal, Suffix Conjugation)</li> <li>Nominal Modification (IV)</li> <li>The Participle</li> <li>Pronominals (I)</li> <li>Pronominals (II): Suffixes</li> <li>Stative Verbs &amp; היה</li> <li>The Infinitives &amp; Summary of Qal</li> <li>Questions, Negatives, Numerals</li> </ol>	31 41 55 65 73 79 87 95 103 109 117 127 135
PART III: VERBAL GRAMMAR (II) & READING HEBREW	151
<ol> <li>Other Stems</li> <li>The D-Stems (Piel, Pual, Hitpael)</li> <li>The H-Stems (Hifil, Hofal)</li> <li>The Qal Passive / Identifying (Parsing) Verbal Forms</li> <li>Guttural Verbs</li> <li>Basic Tools</li> <li>Other kinds of Verbal Roots</li> <li>"Pre-reading" Biblical Narrative</li> <li>I-J Verbs</li> </ol>	153 163 173 181 189 195 203 211 221
27 Pre-reading a Riblical Poem	231

viii Biblical Hebrew

	. Hollow (II-7/*) Verbs . The <i>Masora</i>	235 $243$
30.	. I-'/l Verbs	249
31.	. Geminate (ע"ש"ט)Verbs	255
Ar	PPENDICES	263
A.	Supplementary Vocabulary	265
B.	Hebrew-English Glossary	269
	The Most Common "Proper" Nouns	280
C.	Glossary of Morphosyntactical Terms	283
D.	Paradigms	289
E.	Annotated Bibliography	301

## LIST OF ENRICHMENT SECTIONS (AT THE END OF EACH LESSON)

Section	Topic
1.4	Acrostic Poetry
2.8	Implicit/Assumed Information
3.8	The Divine Name
4.11	Hendiadys
5.10	Translation & the Exercises
6.11	Narrative Backbone (& Ancillary Information)
7.11	Directions
8.10	Verbal Euphony in Poetry
9.6	Semantic Clusters
10.8	The Perfect as Performative?
11.8	Reading a Bulla
12.6	Participles & Poetic Compression
13.8	Disjunctives in Poetry
14.8	Ruth 3.16
<b>15.8</b>	Genesis 13.2
16.7	Gerundive Infinitives Construct
17.7	Irrealis
18.8	$Nifal \ { m vs.} \ Hitpael?$
19.8	The Nature of D/Piel
20.8	Modality
21.5	Nominal Formation
22.11	Vocabulary
23.5	Using the Lexicon
24.8	Narrative Aperture
<b>25.10</b>	Pre-reading Ruth 2.1-7
26.7	Participant Reference
27.7	Reading a Poem
28.8	Dating Haggai
29.6	The $Masora\ Marginalis$ to Genesis 37.18-22
30.6	Pay Attention While Reading

### PREFACE

The flood tide of introductory grammars of Biblical Hebrew since c. 1990 raises the question: "Why another?" This grammar exists, first, because I needed a grammar from which to teach that would reflect a discourse- and genre-based understanding of Biblical Hebrew<sup>1</sup>. When the supplementary handouts overtook the regular textbook that I was using, I realized that it would be simpler just to fill in the gaps; this book is the result.

Secondly, students who pursued postgraduate studies encouraged me to persevere in seeking to have it published by reporting that they were better-prepared in Hebrew than their classmates (and even, in some cases, were as well-prepared as their professors). A number of people downloaded earlier permutations from my website (www.fredputnam.org) and reported using it to learn to read Hebrew. The learning and preparation of all of these students was, of course, their own responsibility; I am honoured to have had some part in it.

The positive response of others whom I respect, including linguists, translators, and professors of Hebrew, likewise encouraged me to bring it to fruition.

<sup>1.</sup> Unless otherwise qualified, the terms "Biblical Hebrew" and "Hebrew" refer interchangeably to the language of the biblical text (MT as represented by BHS); "Classical Hebrew" refers to both biblical and epigraphic materials.

### ACKNOWLEDGEMENTS

I am thankful for the suggestions and corrections of many students through the years, especially Linda Dietch (whom I also thank for her marvelous family story in footnote 39), Chris Drager, John Muhlfeld, Abigail Redman, and Robert Van Arsdale; for those offered by Rick Houseknecht of Biblical Seminary and Michael Hildebrand of Toccoa Falls College, both of whom have used this text to teach Biblical Hebrew; and for the extensive editorial help of Julie Devall and Jordan Siverd of Gregorian Publishing (although not even all of these together could catch all of my errors).

Most of all, I thank my wife and our daughters for their patience through the years with "Daddy's writing".

My goal in this, as in all things, is that people of the Book might grow in their ability to read it, and thus to delight in its beauty and truth. *S.D.G.* 

Frederic Clarke Putnam Hatfield, Pennsylvania Epiphany MMX

### ABBREVIATIONS

	BIBLICA	AL BOOKS				Grammar
Canonic	$\mathbf{ally}^2$	Alp	habetically	Verbal Stem		
Genesis Exodus Leviticus Numbers Deuteronomy Joshua Judges 1 Samuel 2 Samuel 1 Kings 2 Kings Isaiah Jeremiah Ezekiel Hosea Joel Amos Obadiah Jonah Micah Nahum Habakkuk Zephaniah Haggai Zechariah Malachi Psalm Job Proverbs Ruth Song of Songs Lamentations Ecclesiastes Esther Daniel Ezra Nehemiah 1 Chronicles	Gn Ex Lv Nu Dt Js Jg 1 Sam 2 Sam 1 Kgs 2 Kgs Is Jr Ezk Ho Jl Am Ob Jn Mi Na Hb Zp Hg Zc Ma Ps Jb Pr Ru SS La Ec Es Dn Ezr Ne 1 Chr	Am Dn Dt Ec Es Ex Ezk Ezr Gn Hb Hg Ho Is Jb Jg Jl Jn Jr Js La Lv Ma Mi Na Ne Nu Ob Pr Ps Ru SS Zc Zp 1 Chr 1 Sam 1 Kgs 2 Chr 2 Sam	Amos Daniel Deuteronomy Ecclesiastes Esther Exodus Ezekiel Ezra Genesis Habakkuk Haggai Hosea Isaiah Job Judges Joel Jonah Jeremiah Joshua Lamentations Leviticus Malachi Micah Nahum Nehemiah Numbers Obadiah Proverbs Psalm Ruth Song of Songs Zechariah Zephaniah 1 Chronicles 1 Samuel 1 Kings 2 Chronicles 2 Samuel	D Dp Dt H Hp N Q Qp Coh F J NC NA P Pr Ptc V 1 2 3 f m p s	piel pual hitpael hifil hofal nifal qal qal passive  Verbal Cohortative Imperfect (yig Jussive Infinitive Cor Infinitive Abs Perfect (qatal Preterite (way waw-consecut  Participle Imperative  Person, (first person (first perso	(doubled stem) (passive doubled stem) (t-prefix doubled stem) (h-prefix stem) (passive h-prefix stem) (n-prefix stem) ("simple" stem) (passive of the "simple" stem)  I Conjugation  atol, imperfective)

<sup>2.</sup> As the books are arranged in Biblia Hebraica Stuttgartensia.

### Introduction

This grammar of Biblical Hebrew, the language of the religious literature of ancient Israel, and the expressive medium of religious texs held dear by those of several of the world's major religions, seeks to inculcate in students the conviction that language makes sense, that the forms of Biblical Hebrew and their functions are not random, but rather motivated by the constraints of their linguistic medium, including both the genre within which they are used and the discourse structures of that genre.

#### **Characteristics**

1. Frequency. As much as possible, those aspects of the language which are most frequent, common, or "usual" are studied before the less common. The verb is presented beginning with the two conjugations (imperfect and preterite) whose parallel morphology (common subject affixes) accounts for more than forty percent of all verbal forms in Biblical Hebrew. Vocabulary is introduced in approximate order of frequency, allowing, of course, for the order of topics. The combined "supplementary" vocabulary lists (Appendix A) and those in the chapters introduce all words used fifty times or more in Biblical Hebrew (approximately 650 words in all). The verbal stems are the exception to this pattern of frequency; I find it more helpful pedagogically to link these by form and function rather than frequency. Furthermore, students find it helpful to interrupt the cascade of weak verbal roots with non-morphological topics in order to allow students time to assimilate the characteristics of each type of root.

There are a number of *statistics* scattered throughout the lessons, such as how often a particular conjugation, stem, or other form occurs. They are not intended to imply or establish a form's relative importance or significance; they are included because students frequently ask how often they can expect to see this or that phenomenon. Most are rounded off to the nearest whole number.

2. Simplicity. First-year students need to learn enough grammar and syntax to get them into the text. Beginning to understand a language comes from extensive interaction with the language as it occurs, not from memorizing paradigms and vocabulary, necessary as that is. This text presents basic grammar as quickly as has proven practical, with the goal that students begin reading the text fairly early in their first semester of study. Noun formation is described very simply, and primarily in terms of recognition. For example, the guttural verbal roots are presented in one brief lesson, rather than a half-dozen lengthy ones.

This is also the reason for offering explanations that are "pedagogical" rather than "technical" or "technically accurate" (e.g., footnotes 20, 34, 80). Most students tend to find technically precise explanations or definitions less than helpful; these explanations offer enough information for them to progress in their understanding without bogging them down in technical detail. The teacher or faculty member can always direct interested students to the appropriate discussions for further information.

3. Continuity with previous language study. Semiticists traditionally arrange verbal charts (paradigms) from the third to the first persons (3rd-2nd-1st [e.g., she/he-you-I]), and pronominal paradigms in the opposite order (1st-2nd-3rd). This is both contrary to the experience of students who have studied other languages in high school or college (where all paradigms are arranged 1st-2nd-3rd person), and confusing to beginning students (who need to remember that the order varies according to the type of paradigm). This text uses the order

1st-2nd-3rd for all paradigms. Students who pursue advanced studies in Hebrew or Semitics will need to orient themselves to the academic paradigms.

4. A linguistic orientation. Explanations in this grammar assume that language in general is an aspect of human behavior. Hebrew was a human language, a form of behavior that—like every other language—can be more or less (and more rather than less) understood by other human beings. This reflects the further conviction that languages—and the utterances in which they are incarnate—thus exist and function within larger societal patterns and systems; each part of any such system must, as much as possible, be understood in relation to the system of which it is a part, upon which it depends, and to which it contributes.

This text therefore aims at inculcating this understanding of language in general, and of Biblical Hebrew as an example of a particular stage of a specific language. Furthermore, since language is an aspect of *human* behavior, Biblical Hebrew is an example of the linguistic behavior of human beings—authors and speakers—in a particular time and place, and therefore must be read as an example of normal human communication, regardless of the speaker's [author's] understanding of his or her mission or purpose in writing, and equally, without regard for the reader's view of the Bible as human or divine (or human and divine) in origin. Biblical Hebrew is not some extraordinary language, chosen for its ability to communicate at or beyond certain levels of human understanding. It was merely one aspect of an everyday human language, and should be read as such.

A specific application of this idea is that verbal conjugations are explained in terms of their function in biblical genres. The string of preterites (*wayyiqtol*, "waw-conversive/consecutive plus imperfect") in a biblical story outlines the backbone of the narrative, or the narrative chain; it is a form with a discourse-level function that is related to the discourse-level functions of verbal conjugations, types of clause, etc.

At the same time, however, I have tried to avoid linguistic jargon and trivia, or at least to explain them when they are introduced. The term "function" tends to replace the word "meaning," and verbal conjugations are explained in terms of their contextual function (rather than "defined" by a list of possible translation values). There is a glossary of terms in Appendix C.

- 5. Exercises. Most of the exercises are biblical texts taken from Biblia Hebraica Stuttgartensia (BHS). In order to allow teachers to assign texts that best suit the purposes and goals of their particular course and program, there are often more exercises than can be completed. [n5.10 explains the purpose and function of the exercises.]
- 6. Appendices. Appendices include supplementary vocabulary lists (above); an alphabetical list of proper nouns (persons and places) that occur fifty times or more in the Hebrew Bible; pronominal and verbal paradigms, including a table of some easily confused verbal forms; a glossary of morphosyntactic terms; and an annotated bibliography.
- 7. Schedule & Workload. This grammar was designed for two semesters (twenty-six weeks). The lessons assume that an average student who follows a normal schedule of eight to twelve hours of study per week in addition to time in class will achieve an average grade in the course.

The lessons introducing the "weak" verbal roots begin in Lesson 24. They are interspersed with lessons on reading biblical genres (25, 27) and the *Masora* (29), because students found it helpful to have "buffers"—time in which to absorb one set of forms before encountering the next.

Students and I have found it practical to work through Lessons 1-22 in one semester, meeting twice per week; in the second semester we alternate studying a lesson with working through an extended biblical text, for example, the story of Abraham ("Additional Resources Online", below). This makes them encounter verbal forms and vocabulary in the text before meeting them "formally" in the grammar, which in turn lets them connect the more abstract presentation with a biblical passage. We also begin reading at sight from the biblical text about one-third of the way through the first semester, usually in an extra "reading session" of 30-45 minutes before or after the official class.

After completing this study, students should be able to develop their understanding of Hebrew grammar and syntax by reading the biblical text with the aid of standard reference works. By the end of their second semester/term of Hebrew, students should have read at *Introduction* xix

- least ten chapters directly from the Hebrew Bible, in addition to many partial and whole verses in the exercises.
- 8. References. References to HBI are to the Hebrew Bible Insert: A Student's Guide to the Syntax of Biblical Hebrew (Putnam 1996), a booklet covering nominal, adjectival, pronominal, verbal, and clausal syntax, the "major" masoretic accents, and verbal paradigms.
- 9. Additional Resources Online. Reading notes on Abraham (Gn 12-25), Ruth (1-4), Jonah (1-4), and other materials may be downloaded without charge from www.fredputnam.org

### Notes for Teachers

- 1. My courses entail many "discussions" or "conversations"—which appear *ad hoc* and *ad lib* to students, but are in fact carefully planned—that would make this work too long, tedious, and "chatty". An example of this is the all-too-brief discussion of vocabulary (Lesson 2), which merely hints at a discussion of lexical and theoretical semantics and translation that resurfaces throughout their first year of study. In order to avoid this tediousness, and to protect other teachers from the need to disavow (at least some of) my idiosyncracies, I leave to you the task of filling in the gaps that are thereby necessarily created. In other words, because schools, teachers, and students are individual, what is effective in the context of a particular course, its teacher, and the curriculum of which they are part may not be in another, as all good teachers know.
- 2. Students and I have occasionally found it helpful to combine the lessons on resources (#23), reading (#25, 27), and the *masora* (#29) in order to fit a changed schedule.

## Part I

## Introduction & Lessons 1-3 Reading & Pronouncing Herrew

This section introduces the writing system of Biblical Hebrew (alphabet, vowels), and how to pronounce words (accent, syllables). It also addresses the nature of vocabulary (gloss and meaning). By the end of these three chapters, you should be able to look at a Hebrew word, spell and pronounce it, analyze its parts (syllables, *dageš*, *šewa*), and recognize more than thirty of the most common words in Biblical Hebrew.

One of the biggest barriers to learning to read Hebrew is moving our eyes from right to left. Indo-European culture assumes a left-to-right orientation that affects our perception and experience of just about everything.

If you are asked to write a comic strip for Hebrew- or Arabic-speaking readers, be sure to put the punch line in the left-most (first, to us) panel!

In the USA, highway signs list the town to the left of the distance, again based on the assumption that people read left to right, and that "where" you are going is more important than "how far"—we don't usually ask "What is forty-three miles from here?" but "How far is it to ...?"

This cultural pattern means that reading right-to-left is a major hurdle for most students—a hurdle that is not merely physical, but mental and emotional—because reading right-to-left *feels* wrong (especially for those who have learned reading techniques such as quickly returning the eyes to the beginning of the next line ... at the *left* margin).

When we add to this the non-alphabetic nature of the vowel symbols, and sounds that are not part of the vocal system of most English speakers, the task becomes daunting. The importance of the material in these opening chapters, and the value of pronouncing Hebrew aloud as much as possible, therefore, can hardly be overstated. Accordingly, you should read the examples in the chapters aloud, and read the exercises aloud, in order to attune both eye and ear to the patterns of Hebrew.

### Introduction

These reformatted biblical quotations<sup>3</sup> illustrate some of the similarities and differences between Hebrew and English, which you will notice as soon as you try to read them.

```
.dg m dg ry dn¤ lpp m b llš lpp ry
                                                    .1
                   o y o ou :a e eo y e :a e eo ou
                sl» knrd slmc rv vg llw א dnא knrd.
                                                    .2
                 O:a :i: :eaou:i :ii a :i:
uoy ssruc tht h א dsruc dn ouy ssslb tht h א dsslb.
                                e:e: a e i e:e:
          a e i e:
           lluf tn אַ s ht ty s ht tn nur srvr ht llא אוו.
                                                    .4
                 o iea e e ea e o:i
                                         :ei e a
                       rp ht srdsnc tht h א dsslb
                                                    .5
                        oo e :ei:o a:e i e:e:
                  tpw dn א nd ts w nlbb f srvr ht b.
                   : е
                              ae oyao :eie y
                        а
```

Although they are certainly not written in Hebrew, these sentences exemplify some of the main differences between Hebrew and English orthography [writing].

- 1. Hebrew is read from right to left.
- 2. Hebrew vowels are written around (mainly below, but also above and beside) the consonants; they are mainly dots (called "points") and dashes that are much smaller than the consonants.
- 3. Words cannot begin with a vowel—there must be a consonant, even if it is silent to our ears (e.g., the  $\aleph$  (*alef*) in these sentences).
- 4. Hebrew has a sign ( ) that shows that there is no vowel between two consonants (e.g., the last vowel point in #4 and #6).

At the same time, however, there are significant differences between this example and Biblical Hebrew (apart from the obvious difference of using English [Latin] symbols):

- 1. The vowels are [much] smaller signs, not part of the Hebrew alphabet (i.e., they are not "letters").
- 2. Biblical Hebrew has no capital letters.
- 3. Biblical Hebrew is punctuated by accent marks that correspond more or less indirectly to English [European] punctuation (see Lesson 25.3).

<sup>3.</sup> P.H. Mason & Hermann Hedwig Bernard, Gently Flowing Waters: An easy, practical Hebrew grammar: with exercises for translation...arranged in a series of letters from a teacher of languages to an English duchess in two volumes: To which is attached Ma'eyney ha-Yesĥū'ah: The fountains of salvation, being a translation, with notes critical and explanatory of Isaiah LIII. Also: Ha-Mafteah, key to the exercises. Vol. 1, Letters I-XV (Cambridge: J. Hall & Son, 1853).

## Lesson 1

### THE HEBREW ALPHABET

The Hebrew alphabet has twenty-two letters, some of which have more than one form. Two letters distinguished only by the position of a dot  $(\mathfrak{V}, \mathfrak{V})$  were a single sign until the Masoretes added the points (lines in Ps 119.161-68, the " $\mathfrak{V}$ " section, begin with both).

Follow your teacher's example	Pronunciation		Trans- literation <sup>4</sup>	Final Form	Form	Name (accent is bolded)
		silent	,		8	$oldsymbol{a} lef$
	boat	b	b		⊇	bet
	vent	v	<u>b</u> /v		ュ	("bait")
	goet	C.	g		ä	<b>gi</b> mel
	goat	g	g/g		٦	<b>gi</b> mei
	door	d	d		Ŧ	$oldsymbol{da}{let}$
	$a_{001}$	u	$\underline{\mathbf{d}}/\mathbf{d}$		٦	aatet
	hope	h	h		ה	he ("hay")
	vent	v	v or w		١	vav/waw
	200	Z	z		7	<b>za</b> yin
	Hugh	$\operatorname{ch}\left(\operatorname{lo}{c}h ight)$	h		Π	het
	title	t	ţ		ಬ	tet
	yet	У	j or y		٦	yod
	keel	k	k		Þ	h a f
	hew	$\operatorname{ch}\left(\operatorname{lo}{c}h\right)$	<u>k</u>	7	Þ	kaf
	liquid	1	1	•	5	$oldsymbol{la}{med}$
	moon	m	m		מ	mem
	night	n	n	1	۲	nun
	sigh	S	s	,	D	$oldsymbol{sa}{mek}$
		silent	4		ע	<b>a</b> yin
	paper	p	p		Ð	pe
	ford	${f f}$	<u>p</u>	٦	Ð	("pay")
	eats	ts	S	Ÿ	צ	<b>ṣa</b> de
	keel	k	q	,	P	qof
	r-right	r (flapped)	r		'n	reš ("raysh")
	sigh	S	ś		Ü	sin ("seen")
	shall	sh	š		שׁ	šin ("sheen")
	, , , , , ,		t		ī.	
	tonight	t	<u>t</u>		ת	tof

<sup>4.</sup> Transliterating represents the sounds of one language with the letters of another. There is no universal transliteration scheme for Hebrew (see Jg 21.25). Once you can read and pronounce Hebrew, you should be able to "read" any transliteration scheme.

This "square script"—in contrast to the cursive found in manuscripts and the "archaic" forms used in inscriptions—was standardized after the invention of the printing press. Adapted from the Aramaic alphabet, this alphabet is found in published Hebrew Bibles and prayerbooks, as well as in academic books and journals. Most of these comments (below) on the shapes of the letters do not apply to extra-biblical inscriptions or original biblical manuscripts (no biblical author would easily recognize these letters!). These comments, some of which overlap, are intended as guidelines, not as rules for memorization.

- 1. Hebrew is written and read from *right to left*. Practice writing and reading the alphabet *in that order*.
- 2. There is only *one* alphabet; i.e., there are no "capital" or "small" letters.
- 3. Like some other Semitic scripts, this alphabet is "consonantal"—i.e., none of the letters of the alphabet directly represent vowels (cf. "a", "e", "i", "o", "u"), although a few consonants could be used to indicate the presence of long vowels.
- 4. The letters listed with and without a dot (ᠫ/੨, ネ/ネ, ¬/¬, Þ/Þ, ¬/¬) are called the begad-kefat letters (¬ÞÞ¬¬ҳҳ), a nonsense phrase made up of the letters themselves (the rabbis were fond of such mnemonic devices). At one time these letters had two pronunciations, distinguished by the presence or absence of the dageš lene, but only ¬¬⟨¬⟩, and ¬¬⟨¬⟩ are distinguished in modern Hebrew. When spelling a Hebrew word with English letters (transliterating), the letter without dageš is either underlined or followed by "h" to show that it is "soft" (e.g., "b/bh", "k/kh", "p/ph").

This difference is sub-phonemic, i.e., it does not distinguish one word from another in Biblical Hebrew. In English, on the other hand, this same difference would be quite meaningful (phonemic): one's response to "Come to su\_\_er!" would probably be affected by whether the middle consonant was f or p!

- 5. Four letters are called "gutturals"  $(\aleph, \Pi, \Pi, \vartheta)$ , so-called because they represent sounds made in the throat (Latin *guttur*).
- 6. Since some pairs of letters *sound alike*, you will need to learn to recognize Hebrew words by both sight and sound, and to distinguish them by sight.

8	ע	silent	
٥	Ü	S	as in sigh
П	٦ ٦	ch or $h$	as in loch, Bach or hew, $H$ ugh
ב	ŗ	v	as in vent
Ð	P	k	as in keel
ಬ	ת ת	t	as in tough

7. Five letters have a special form used only at the end of a word. Four of these *final forms* have "descenders"; note their length relative to other letters.

Initial/Med	Final	Form	
כבד	ב	٦	ארך
מלך	מ		אדם
נביא	3	1	אבן
פלא	Ð	ħ	אלף
צדה	z	ŗ	ארץ

8. Some pairs of letters are *similar* in *appearance*:

		To distinguish them, note the
٦	٦	tittle—the small extension of the horizontal stroke—on dalet and bet
ב	$\supset$	tittle—the small extension of the horizontal stroke—on auter and ber
ה	П	left side—open or closed
	O	lower corners—square or round
ಬ	בז	open at top or bottom
٦	נ	shape of bottom—"arched" or flat
П	ז	shape of left leg—straight or bent; tittle on right side of het
٦	7	shape of top
Z	ע	snape of top
ש	שׁ	dot on left or right; this is a later (medieval/Masoretic) distinction
٦	1	$\check{s}ewa + tittle \text{ in final } kaf \text{ (which also has a longer [wider] top stroke)}$

9. The Dead Sea (Qumran) Scrolls also reveal that Hebrew scribes often inscribed a line onto the parchment, and then suspended the text from the line (rather than resting the letters on the line, as in English). This is why so many letters have a horizontal stroke near the top of the letter, and why Hebrew tends to use descenders rather than ascenders.

Sixteen letters fit within a "square" and several of these are roughly square in appearance, i.e., roughly the same height and width. Listed alphabetically (from right to left), they are:

### אבדהחטכמסעפצרששת

Three non-final forms  $(\ \ \ \ \ \ \ \ \ \ \ \ \ \ \ \ \ \ )$  and the four final forms with descenders (#9, above) differ from the standard in *height*. The non-final forms are:

•	<i>yod</i> is only half of the height and width of the other letters (its top is	ויהי
	even with the others)	.11.1
•	lamed extends above the other letters <sup>5</sup>	לילה
•	qof [and four final forms (#9, above)] extend below the others	מקרא

Five letters are also narrower than the standard *width* (1773). Each is roughly one-half as wide as the square. *Yod* (the "jot" of Mt 5.18), at roughly one-fourth of the square, is the smallest letter in the Hebrew alphabet.

10. The names of the letters are transliterated into English. Disyllabic names are accented on the first syllable (e.g., **a'** lef, **gi'** mel). [Transliteration is usually italicized.]

### $1.2\ Concepts$

acrostic	ascender	descender	medial form	tittle
alphabet	consonant	final form	square script	transliteration

5. In the Dead Sea (Qumran) Scrolls, the height of the ascender on the *lamed* is often greatly exaggerated, so that their location is obvious (also obvious at a glance is whether or not a photograph in a book or article is correctly oriented).

### 1.3 Exercises

- 1. Practice *reciting* the Hebrew alphabet, and *writing* it from right to left, with the final forms following their medial forms.
- 2. Esther 3.13 is one of twenty-six verses that contain every letter in the alphabet. Copy it in Hebrew; practice *spelling* the words by naming the Hebrew letters from right to left (words linked by a horizontal line, called *maqqef*, are considered separate words); and *find* all ten final forms. Which final form does not occur in this verse?

ונשלוח ספרים ביד הרצים אל-פל-מדינות המלך להשמיד להרג ולאבל את-פל-היהודים מנער ועד־זקן מף ונשים ביום אחד בשלושה עשר לחדש שנים-עשר הוא-חדש אדר ושללם לבוז:

- 3. Discuss the significance of Jesus' statement in Matthew 5.18.
- 4. This is an alphabetical list of most of the proper names that occur more than 175 times in Biblical Hebrew ("c", "d", "h" are titles and generic nouns). Write their *English form*, and practice spelling them aloud in Hebrew. Use the references—the first time that name occurs—to check your work.

Example:	נד	"gimel-dalet"	"Gad"		
Gn 25.26	יעקב	m.	Gn 17.5	אברהם	a.
Gn 13.10	ر لـ نـ لـ	n.	Ex 4.14	אהרן	b.
Josh 10.1	ירושלם	0.	Gn 14.20	אל	c.
Gn 32.28	ישראל	p.	Gn 1.1	אלהים	d.
Gn 9.18	כנען	q.	Gn 41.52	אפרים	e.
Gn 29.34	' לוי	r.	Gn 10.10	בבל	f.
Gn 19.37	מוֹאב	s.	Gn 35.18	בנימן	g.
Ex 2.10	משה	t.	Jg 2.13	בעל '	h.
Gn 10.14	פלשתי	u.	1 Sam 16.13	דוד	i.
Gn 12.15	פרעה	v.	Gn 29.35	יהורה	j.
Gn 36.37	שאול	w.	Ex 14.13	יהשוע	k.
2 Sam 5.14	שלמה	х.	Gn 30.24	יוֹסף	l.

- N.B.: When transliterated, some of these will not resemble their English counterparts, for one or more of these reasons. [This grammar uses the "received" transliteration.]
  - a. The "J" that begins many names in English Bibles represents initial "; within names often appears as "i" or merely indicates the presence of a vowel (see, e.g., exercises d, r, u [above]), but there are exceptions (below). This is because Latin used the letter "i" to transliterate (as the corresponding Greek letter *iota* had been used centuries earlier in the Septuagint), and also because the letter "j" was not distinguished orthographically from "i" until the 17th century. The English Bible has inherited the transliteration of biblical names from these two sources. (In some ecclesiastical traditions, for example, "Jesu", representing an older "Iesu" is pronounced "Yesu" or "Yezu".)

<sup>6.</sup> The complete list: Ex 16:16; Dt 4:34; Js 23:13; 2 Kgs 4:39; 6:32; 7:8; Is 5:25; 66:17; Jr 22:3; 32:29; Ezk 17:9; 38:12; Ho 10:8; 13:2; Am 9:13; Zp 3:8; Zc 6:11; Ecc 4:8; Est 3:13; Ezr 7.28; Ne 3.7; 2 Chr 26.11; Dn 2:45; 3:22; 4:20; 7:19 (all Daniel references are in Aramaic). If, however, sin and sin are counted separately there are only fourteen vv. (Dt 4:34; 2 Kgs 7:8; Is 66:17; Jr 22:3; 32:29; Ezk 17:9; 38:12; Ho 10:8; 13:2; Zc 6:11; Est 3:13; Ecc 4:8; Ezr 7:28; 2 Chr 26:11). Two vv. include all five final forms (Ezk 38.12; Zp 3.8).

	"> "j"			¬>"i"	
יוֹמֶךּ	jôsēf	<b>J</b> oseph	יִרבְיָרוּ	yirm <sup>e</sup> yāhû	Jerem <b>i</b> ah
יהודה	$y^e h \hat{u} dar{a}$	$\mathbf{J}udah$	אֵלהים	$^{2}lar{o}h\hat{\imath}m$	$Eloh{f i}m$
אַחיָהוּ	' $^ahayyar{a}h\hat{u}$	Ahi <b>j</b> $ah$	הַלְלוּ־יָה הַלְלוּ־יָה	$hal^el\hat{u}$ -y $ar{a}h$	$Hallelu\mathbf{i}ah$

- b. The gutturals (א, ה, ה, ש) are either ignored when names are transliterated (ביחוֹקאל) > Ezekiel) or represented by a second vowel (אהרוֹן > Aaron), reflecting the transliterations of the Septuagint and Vulgate.
- c. Two forms of *waw* represent long vowels (note the dots):

	1 > "û	"		j > "ô"	
שָׁאוּל	šā'ûl	Saul	יוֹמֵף	jôsēf	Joseph

d. The letter **3** is often represented by "z" in traditional biblical transliteration, by either either *ts* or *s* in academic transliteration.

	¥ > "z"	
צירן	siyyôn	Zion
צרקיהו	$sidqyh\hat{u}$	${f Z}$ edekiah
מַלְכִּי־צֶדֶק	malkî-ṣedeq	$Melchi{f z}$ ede $k$

	<b>v</b> > "s"	
שׁלמה	<i>š</i> <sup>e</sup> lomo	Solomon
ירושָלַם	jerûšālaim	$Jeru\mathbf{s}$ alem

### 1.4 Enrichment: Acrostic Poetry

No one knows why the biblical poets wrote acrostic [alphabetically organized] poems (the most famous is Ps 119); perhaps they were a type or style of poem, like sonnets in English. Other acrostics are, e.g., Lam 1-4 (each chapter), Pr 30.10-31, Ps 9-10 and Ps 37. Psalms 111 and 112 are also acrostics. After the opening "Halleluiah" (1a), each line (not each verse) begins with the next letter of the alphabet:

10 Biblical Hebrew

PSALM 112		Psalm 111	
הַלְלוּ יָה	1a	הַלְלוּ יָה	1a
אַשְׁרֵי־אִישׁ יָרֵא אֶת־יְהוָה	b	אוֹדֶה יְהוָה בְּכָל־לֵבָב	b
בְּמִצְוֹתָיו חָפֵץ מְאֹד:	$\mathbf{c}$	בְּסוֹד וְשָׁרִים וְעֵרָה:	$\mathbf{c}$
נְבּוֹר בָּאָרֶץ יִהְיֶה זַרְעוֹ	2a	וְּדֹלִים מַעֲשֵׂי יְהוָה	<b>2</b> a
דור וְשָׁרִים וְבֹרֶךְ:	b	דְרוּשִׁים לְכָל־חֶפְצֵיהֶם:	b
ָהוֹן־וָעשֶׁר בְּבֵיתוֹ	3a	הוד־וְהָדֶר פָּעֲלוֹ	3a
וְצִּדְקָתוֹ עֹמֶדֶת לָעַד:	b	וְצִּדְקָתוֹ עֹמֶדֶת ֻלָעַד:	b
זָרַח בַּחֹשֶׁךְ אוֹר לַיְשָׁרִים	4a	זֵכֶר עָשָׂה לְנִפְּלְאֹתִיו	4a
חַנּוּן וְרַחוּם וְצַדִּיקּיָּ	b	תַנּוּן וְתַחוּם ְיְהנָה:	b
טוֹב־אִישׁ חוֹנֵן וּמַלְנֶה	5a	אָכֶף נָתַן לִיבאָיו	<b>5</b> a
יְכַלְבֶּל דְבָרָיו בְּמִשְׁפָּט:	b	יוְפֹר לְעוֹלֶם בְּרִיתוֹ:	b
כִּי־לְעוֹלָם לֹא־יִמוֹט	6a	פַח מַעֲשִיו הגִּיד לְעַמּוּ	6a
לְזֵכֶר עוֹלָם יִהְיֶהְ צַּדִּיק:	b	לֶתֵת לָהֶם נַחֲלֵת גּוֹיִם:	b
מִשְּׁמוּעָה רָעָה לֹא יִירָא	<b>7</b> a	מַעֲשׁׁי יָדָיו אֱמֶת וּמִשְׁפָּט	7a
נָכוֹן לִבְּוֹ בָּשֻׁחַ בַּיהנָה:	b	נָאֱמָנִים כָּל־פָּקוּדָיו:	b
סָמוּך לבו לא יִירָא	8a	סְמוּכִים לָעַד לְעוֹלָם	8a
עַר אֲשֶׁר־יִרְאֶה בְצָרָיו:	b	יְעַשׂוּיִם בָּאֱבֶּת וְיָשָׁר:	b
פַזַר נָתַן לָאֶבְיונִיִם	9a	פְּדוּת שָׁלַח לְעַמוּ	9a
צְרְקָתוֹ עֹמֶדֶת לָעַר	b	צָּנָה־לְעוֹלֶם בְּרִיתוֹ	b
קַרְנוֹ תָּרוּם בְּכָבוֹד:	c	קרוש וְנוֹרָא שְׁמוֹ:	$\mathbf{c}$
רָשָׁע יִרְאֶה וְכָעָס	10a	רֵאשִׁית חָכְמָה יִרְאַת יְהנָה	10a
שׁנָּיו יַחֲרֹק וְנָמָס	b	שֵׂכֶל מוֹב לְכָל־עַשֵּׁיהֶם	b
תַּאֲוַת רְשָׁעִים תֹאבֵד:	$\mathbf{c}$	הְהַלָּתוֹ עֹמֶדֶת לָעַר:	$\mathbf{c}$

- 1. Lines in biblical poetry are conventionally referred to by verse number and a letter, so that, e.g., the three lines of v. 10 are referred to as Ps 111.10a, 10b, 10c.
  - a. Which line recurs three times in these two psalms with only the difference of one letter?
  - b. Which lines begin with letters distinguished by only the position of a dot?
- 2. If you have a Hebrew Bible, look at Ps 119.161-168. These eight lines are grouped together under one letter, even though some begin with *sin* and some with *šin*. Which verses begin with which letter? [This incidentally demonstrates that these were originally one letter; the distinguishing dots were added by the Masoretes in the medieval period.]
- 3. The "colon" at the end of each verse (which is actually two "diamonds"—look closely!) is called *sof pasuq*, which means "end of *pasuq*"; *pasuqîm* (plural of *pasuq*) correspond to verses in English.

### Lesson 2

### THE VOWELS

Like English, Hebrew has a full range of vowel symbols. Unlike English, Hebrew vowels are not "letters" (i.e., they are not part of the alphabet) but are small signs placed under, between, or above consonants. The Masoretes—scribes who added the vowel markings—were unwilling to change the consonantal text, and so, apparently following the example of other Semitic languages, devised a system of "dots" and "dashes" to represent the various vowel sounds, which were added to the consonantal text. The vowel points were intended to eliminate ambiguity in pronunciation—all but three points represent only one sound each. [Contrast the variety of sounds represented by "ou" in English: cough, though, rough, through, gouge, etc.] The Masoretes used another set of signs (§2.2) to represent half-vowels (e.g., beautiful), whereas English uses the regular vowel signs (a, e, i, o, u) to represent both full- and half-vowel sounds.

#### 2.1 Full Vowels

#### The Full Vowels

Vowel Class	Name of Vowel	Vowel Point	ロ + Vowel Point	Transliteration & Pronunciation		Length: L(ong)or S(hort)	
A	qameș	т	בָז	mā	father	L	
	$pata\dot{h}$	-	تِ	ma	$\mathbf{rot}$	S	
_	șere-yod	٦	בֵזי	mê	41	т	
${f E}$	șere		בֵּז	mē	they	L	
&	segol	÷	ڎ۪	me	bet	S	
I	ḥireq-yod	٠.	בִזר	mî	mean	L	
	hireq		בָז	mī	mean	L or	
				mi	$\mathrm{b}i\mathrm{t}$	S	
0	ḥolem-waw	ì	בזר	mô		т	
0	holem		בז	mō	moan	L	
&	qameṣ-ḥatuf	т	ڎ۪	mō		S	
U	šureq	٦	בזר	mû	moon	L	
	qibbus	<u>,</u>	ؿ	mū	moon	L or	
		·	•	mu	moot; book	S	

<sup>7.</sup> Pronounciation of vowels, full and half, varies from one teacher to the next according to, for example, which variety of modern Hebrew one prefers. You will need to listen closely to your teacher's example, which may not be quite the same as those listed here.

- 1. The vowel is read *after* the consonant that it is *under* (i.e., that it follows). In other words, the vowel is either below or to the left of its consonant (cf. the first column under "pronunciation").
- 2. A vowel that includes a letter of the alphabet—called a "vowel letter"—(', ', ', ', ', ') is always long.
- 3. Apart from the qualitative distinction between long and short hireq (/ee/ v. /i/), "length" refers primarily to duration (how long the sound of the vowel is maintained) rather than to vowel quality. For example, the difference between \*sureq\* and \*qibbus\* is more like the difference between "boon" and "boot" than between "boon" and "bun" (English long and short /u/). Their tonal quality is the same, but their duration differs (in the English words this is due to the nature of the following consonants).
- 4. Although there are five "classes" of vowels (a, e, i, o, u), the "o/u", and "i/e" vowels are so closely related that they often interchange, leaving three functional classes (a, i, u).
- 5. Some long vowels do not sound like their English counterparts, for example, "long e" sounds like English a as in "way", so check the "pronunciation" column carefully. You must learn their Hebrew sounds and names.
- 6. *Qames* and *qames-hatuf* look alike. *Qames-hatuf* is quite rare, and occurs only in unaccented, closed syllables (Lesson 3, below).
- 7. Patah-yod and qames-yod at the end of a word are both pronounced as the diphthong ai, as in aisle.
- 8. When ¬¬, ¬, and ¬ follow a vowel, but are not themselves followed by another vowel, they are called "vowel letters" or *matres lectionis* ("mothers [i.e., helpers] of reading"). This practice started many centuries before the vowel points were used (c, below). When used as a vowel letter, the ¬¬, ¬, and ¬ are considered vowels, not consonants (e.g., ¬ is referred to as a single unit of spelling: *sere-yod*).

	Vowel Letter or Consonant?	Explanation	Transliteration	Pronunciation	
איש	yod = vowel letter (mater)	yod is not followed by a vowel	îš	eesh	
אִשָּה	he = vowel letter (mater)	he ends the word (is not followed by a vowel)	'nššā	$ishm{a}$	
בַּיִת		d fallowed by a second	bayi <u>t</u>	<b>ba</b> yit	
<u>בַּיִת</u> עַיִן	-yod = consonant	yod followed by a vowel	'ayin	ayin	
_	yod = consonant	yod is the first letter of the word (& followed by a vowel)			
יוֹם	waw = vowel letter (mater)	waw is not followed by a vowel	- yôm	yōm	

- a. When they begin a word, or are followed by a vowel point, they are consonants (not *matres*).
- b. When they are written with the vowel letter (*mater*), they are called "full" (Hebrew *malē*', Latin *plene*, "full").
- c. When *holem* lacks *waw*, and *sere* and long *hireq* lacks *yod*, they are called "defective" (Hebrew *haser*, "lacking").
- d. Forms with and without *matres* are pronounced alike. This discussion may sound excessively technical, but all of these terms are routinely used in commentaries and reference works dealing with the Hebrew text.
- e. Inscriptions show that *matres* were in use by the 10th century BCE, but they were not used consistently. When the Masoretes began to add the vowel points (c. CE 800), they incorporated the vowel letters that were already present in the text into their system, but did not add more vowel letters to the consonantal text, since that would have entailed changing the biblical text. Many words thus occur both with and without a vowel letter.

I.2. The Vowels

f. This lack of standardization also explains why *hireq* and *qibbuṣ* have more than one value. If there was no vowel letter in the text, the Masoretes simply used the "defective" form of the vowel, which is why *hireq* and *qibbuṣ* can be either long or short.

### 2.2 Half-Vowels

Both Hebrew and English have half-vowels, e.g., "i" in "beautiful" and "a" in sofa (in regular conversation, not exaggeratedly, as "bee-yoo-**tee**-ful"). English orthography does not distinguish full and half vowels; the Masoretes distinguished them by using different signs.

The	TT	1£ X7	 ۱

Туре	Name	Sign	Consonant + Sign		Length	Sound
šewa	šewa	:	בְז	$m^{\rm e}$		
a	ḥatef-pataḥ	<del>-</del> :	ភ្ន	$h^a$		7
e	ḥatef-segol	v:	<u>ដ</u>	$\mathbf{h}^{\mathrm{e}}$	– Half	uh
0	ḥatef-qameṣ	т:	<u>ដ</u>	h°	_	

- 1. The *hatef*-vowels combine one of the full vowel signs with vocal *šewa* ( ).
- 2. *Hatef*-vowels mainly occur after the gutturals (below) instead of vocal *šewa*. The *hatef*-vowels are most important when discussing guttural verbs (below).
- 3. The half-vowels all sound alike ("uh", as in "Uh-huh").
- 4. Vocal šewa, which is also a half-vowel, is the first vowel point in the Bible: בְּרֵאשִׁית, "in the beginning" (Gn 1.1). It is also the sound in the first syllable of its own name: sheva. It is thus the almost necessary sound between some combinations of consonants—a sound that is usually ignored in English orthography (cf. the slight separation between, e.g., the first two letters of "break" or "pray").

### 2.3 A Brief History of Hebrew Orthography

Hebrew was first written with consonants and perhaps an occasional vowel letter. This meant that a cluster of consonants was potentially ambiguous. [These examples exaggerate the difficulties, since a word's function is largely determined by the context.]

king, he reigned/was/became king, she reigned, they reigned, queen, one who rules [male or female], "her/his [act of] ruling, Be king!, or to be/come king

As inscriptions show, by the 10th century BCE, *matres lectionis* were being used to indicate the presence of long vowels. This first took place at the end of words, and simplified reading by reducing a word's potential function:

his king, the one ruling him, they reigned, his [act of] ruling, or Reign! (masc. pl.)

her king, queen, she reigned, her [act of] ruling, or Reign! (masc. sg.)

Although many biblical books were written after the *matres lectionis* had begun to be used, spelling was never standardized, and so the *matres* were inserted haphazardly. In the 7th–9th centuries CE, the Masoretes began adding "points" to the consonantal text in order to preserve traditional

<sup>8.</sup> The archaic ("paleo-Hebrew") alphabet did not use final forms; they were, however, in use by the time of the Dead Sea Scrolls.

pronunciation,<sup>9</sup> but they did not attempt to standardize the use of *matres* before adding the vowel points, even though this meant inconsistencies in spelling (they considered the *matres* part of the "consonantal" text). The vowel points eliminated most of the ambiguity:

This overview helps explain the general scholarly freedom to suggest different pointings—repointing a word is not considered to be "changing the text", since the vowel points were not original. It also explains why the same word can be spelled with and without a vowel letter, since the Masoretes were unwilling to add *matres* to the consonantal text.

Biblical texts may be "unpointed", "consonantal" (both without vowel points), or "pointed" (often called "Masoretic"). Pointing is largely restricted to printed (typeset) Bibles and Hebrew prayer-books; Modern Hebrew is largely unpointed.

### 2.4 Regarding Vocabulary

The vocabulary lists include all the words that occur more than fifty times in the Hebrew Bible, except proper names of persons and places (which are listed in Appendix B). Words are introduced very generally in order of descending frequency, so that words that occur more frequently in the biblical text are learned first. A complete Hebrew–English glossary for this grammar appears in Appendix B. Learning vocabulary is a process of familiarization through repetition—some students learn best by repeatedly writing the list until the glosses are learned, others by reviewing them orally or by means of cards (Hebrew on one side, English on the other). It also helps to learn word by a biblical context in which it occurs.

Each list consists of Hebrew words alongside one or more suggested English *glosses* for that word. A gloss is merely a word used to translate a word—it is *not* a definition or meaning. The gloss(es) listed with each word are English words that frequently represent that Hebrew word in translations—they are *not* the word's "basic" or "central" or "real" meaning. Words represent referential ranges, so that many glosses may be appropriate for a given word (although not every gloss will fit every context in which that word occurs).

In general, words have ranges of reference (also called their "semantic range"). The only apparent exceptions are highly technical terms, whether medical (pneumococcys), mathematical (cosine), theological (hypostatic union), etc. <sup>10</sup> The more limited a word's area of reference, the more "technical" or specialized it is, and the more its content is determined by what it refers to. The less specific a term is—the broader its range of reference—the more its content is determined by its context (linguistic, cultural, etc.). "Dog", for example, conveys less information than [is less specific than] "Labrador", and so can fit a larger variety of contexts. The latter expression is limited to contexts that refer to a Labrador (again, unless it is being used metaphorically).

In addition to semantic range, words also have what might be called a "load", as in the expression "a loaded word". "Semantic load" refers to the combination of their denotation ("dictionary meaning") and connotation (associated emotive function). In English, for example, "beefy", "chunky", "heavy", "solid", "big-boned", and "fat" could all be used to refer to a person's build, but many people would consider "solid" a compliment (or at least a polite euphemism) and "fat" a deliberate insult, even though "insulting" is not part of the dictionary's definition. This point probably refers more to issues of translation than to the Hebrew lexicon, since we know the semantic load of words that we use in our own languages far more instinctively than we can know those in another language no longer spoken.

Furthermore, when comparing the vocabularies (lexicons) of different languages, the greater the extent to which words' ranges overlap, the more they appear to "mean the same thing". Since Biblical

- 9. There were several centers of scribal activity, where competing systems of pointing (and thus of pronunciations) developed; this one is called the "Tiberian". Each group of Masoretes was therefore attempting to preserve the pronunciation that it had "received". Nor did the Masoretes consider points to "add to" the biblical text, perhaps because the points do not affect its consonantal shape.
  - 10. Many of these, however, can also be used metaphorically.

I.2. The Vowels

Hebrew is a textual language—i.e., there are no longer any native speakers of Biblical Hebrew—we are left to make educated guesses about the semantic range of some words, and the corresponding semantic range in English. These are "educated" guesses, however, based on its biblical use and the evidence from cognate Semitic languages, such as Akkadian, Ugaritic, and Aramaic, from its use in rabbinic (Mishnaic) Hebrew, and from medieval rabbinic commentators and grammarians.

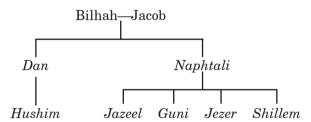
1. Terms of relationship. The following Hebrew terms are usually glossed by the first English term, although their range of application is often much broader, as the second gloss suggests:

ŻΕ	father, male ancestor	אֹהֶל	tent, home
ДΫ	brother, male relative	בַּיִת	house, household
אָחוֹת	sister, female relative	מֶבֶמ	tribe
□8	$mother,\ ancestress$	משפחה	clan, [extended] family
قال	son, descendant; used to address a younger [unrelated] male (e.g., 1 Sam 3.16)	בֶּן אָח	son of a brother (nephew)
בַּת	daughter, female descendant; used to address a younger [unrelated] female (e.g., Ruth 2.8)	בֿן בֿן	son of a son (grandson)

These are the usual glosses because these Hebrew and English words usually refer to the same aspect of reality. In each case, however, the Hebrew terms may also refer to relationships outside the nuclear family. Because parents and their children (the nuclear family) are the usual referents of the English terms, it is tempting to think of the first gloss listed for each term as its "real meaning" and the other gloss as an "extended" or "metaphorical" meaning, perhaps even concluding that every related male, for example, was considered a "brother". We do not know whether or not this was how they thought about these words, since we cannot ask them, and they left no dictionaries. The brief genealogical table of Gn 46.8–27, which describes Jacob's family at their journey to Egypt, illustrates this point. Note the use of the words "son" and "bore" in these verses:

<sup>23</sup> Now the *sons* of Dan were Hushim, <sup>24</sup> and the *sons* of Naphtali were Jazeel, Guni, Jezer, and Shillem. <sup>25</sup>These are the *sons* of Bilhah, whom Laban gave to Rachel his daughter; and she *bore* these to Jacob, all seven lives (Gn 46.23–25).

This diagram shows the generational spread described by "son" in these verses (those called "sons" are in *italics*):



Since Hushim, Jazeel, Guni, Jezer, and Shillem were Bilhah's [and Jacob's] grandsons, *not* her sons, the word [2] cannot have the same reference as "son" in everyday English. Furthermore, the verb glossed "bear/give birth to" ("and she *bore* these to Jacob") cannot have the usual English function of "give birth", but has an "extended" function that is revealed only by the context. Note that the same pattern describes the descendants of Jacob's other three wives (Gn 46.8–27).

Since the range of reference of the usual English glosses is much more restricted than that of the Hebrew terms, the word "son" may be misleading if it suggests a closer genealogical or chronological relationship than the context allows. [On the other hand, English also uses some of these terms generically—"son" and "daughter" can refer to a younger unrelated male or female.]

The tiny lexical base (vocabulary) of Biblical Hebrew (c. 8400 words) means that we have only a very incomplete record of the Israelite lexicon, so that it is difficult to see how Abraham could have used the vocabulary of the OT to ask Sarah, "I'd prefer my steak less well done than last night, but the cakes could be a little softer than yesterday; maybe an oak fire would be better than sycamore. Oh, and could you also mend my favorite robe; that same seam is unraveling. Don't forget to use the green thread—the blue showed up too much last time. And we need to remind the servant girls that they can only wash their hair every new moon due to the drought." Of course he must have been able to say this (or something very much like it), but it is not entirely clear how he would have done so using the resources of Biblical Hebrew.

2. Many common glosses suggested by Hebrew-English reference tools may be traditional, but changes in either our understanding of Hebrew or English usage may mean that that gloss no longer functions accurately. It may even misrepresent the Hebrew. These glosses are sometimes included in the vocabulary lists with "trad." ("traditionally"). For example:

	Traditional Gloss	Potential Gloss(es)	Discussion
ڦ	lest	so that $\dots$ not	<i>Lest</i> is a perfectly good, if uncommon, English word that indicates negative purpose.
כבס	full (wash by treading)	wash	The archaic verb <i>to full</i> (from Latin, <i>via</i> Old French) means to "wash", and is the origin of expression like "whiter than fuller's cloth" (i.e., recently washed).
נַיִן	eye, fountain	eye fount	Fountain normally refers to a stream of water that is mechanically shot into the air or poured out, whereas עַיִּין refers to a natural source of water (as opposed to a well or cistern).
סַפֶּר	book	text scroll document record	Codices ("proto-books") were not in use until the third century CE, so that the rendering "book" for בּסָׁכֵּוּ is culturally misleading. We know that many Iron Age documents, apparently including even legal texts, were written on pieces of broken pottery (shards; called ostraca when written on). [There is a specific term for scroll (בּלִנְלָבוֹן); from the verb בּלֹבוֹן, to roll).]
ילד	bear, give birth	the same	This refers to both immediate birth and to physical <i>ancestry</i> , or "eventual" birth (cf. on Gn 36, above).
צְּדָקָה	righteousness	innocence rightness justness righteousness triumph	Terms built on the root אונר מונר מונר מונר מונר מונר מונר מונר מ

3. It is often easier to explain what a word signifies than it is to give an appropriate gloss in another language, as the discussion of "give birth" shows. If you have studied another language, you may have thought, "There's no way to say that in English", which is, of course, not true. So far as is known, whatever one language can express others can express as well. The difference may be that what one language says in a single word, another can say only with a phrase, a sentence, or even a paragraph.

For example, Lot is called "[Abraham's] brother's son" and David referred to his nephews as "sons of [his sister] Zeruiah", which suggests that Biblical Hebrew lacked a simple lexeme that meant what English means by "nephew". Both Biblical Hebrew and English can refer unambiguously to a sibling's immediate offspring, but Biblical Hebrew lacks a single word

17

that has this function (much as modern English lacks a specific term for the parents of one's son- or daughter-in-law, although there are terms for this relationship in some languages).

#### 2.5 Concepts

full vowel	lexeme	meaning	semantic range
function	lexicon	penult	šewa
gloss	malē' (plene) spelling	range [of reference]	ultima
half (hiatef) vowel	$matres\ lection is\ (sg., mater)$	reference	vowel letter
hiaser spelling			

#### 2.6 Vocabulary

			1			
hand (power, authority)	יד	.9	father; male ancestor	אָב	.1	
	΄τ		fathers <sup>11</sup>	אָבוֹת		
day; when (preceding the infinitive	יוֹם	.10	man (not Mankind/humanity), husband; each (as subject of a plural verb)	איש		
construct [§16.2])			men, husbands	אַנִשִים	.2	
priest	כֹהֵן	.11	men of, husbands of	אַנְשֵׁי		
all, whole; each, every [NB: This is a noun, not an adjective; "all" is an	בָּל	.12	god, God (used of Israel's God and other gods)	אָל	<u>א</u> ל .3	
adjective in English.]	פֿל		gods, God (used of Israel's God and other gods)	אֱלֹהִים	.0	
heart (a person's moral center; often	לַבָב	10	woman, wife	אִשָּה	\$	
used where English uses "mind")	לֵב	.13	wife of	אָשֶׁת	4	
him an an an al	-L.:	.14 בֶּיִלֶּ	women, wives	נָשִׁים	4 ]	
king; monarch	מֶלֶךְ		women/wives of	רָשֵׁי		
(f.) life, self; trad., soul	ڐؙؚ۪ڿؚۛۛۛ	.15	(f.) land, country [of a geo-political region], earth (as in "heaven and earth")	אָׁכֶץ	.5	
servant, slave; someone bound in	:		house, home, household	בַּיִת	.6	
some way to another person, for whom he or she works	עֶבֶר	.16	houses, etc.	בָּתִּים		
(f.) city	עִיר	.17	son, male descendant (cf. בְּנְימִין, Benjamin, "son of [my] right hand")	قرا	.7	
cities	עָרים		word, thing; event, affair, matter	הַבָּר	.8	

- 1. Most words in Biblical Hebrew are accented on the last syllable (שֶׁרִים  $\rightarrow a \cdot \hat{rim}$ ), called the *ultima*.
- 2. Some are accented on the next-to-last syllable ( $\exists de \cdot rek$ ), the penult. 12
- 11. Some plurals with unexpected or unpredictable forms (e.g., אבוֹת, fathers) are listed.
- 12. Di-syllabic (two-syllable) nouns with two seghols (קְרֵבֶּן), sere-seghol (בְּבֶּרָם), "document"), seghol-patah (בָּבֶּרָם), "seed"), two patahs (בְּעַבָּן, "knowledge") are called "segholates", and are accented on the first syllable.

- 3. The terms "ultima", "penult", and "antepenult" (the syllable before the penult) are commonly used in scholarly literature—including some commentaries—that discusses the spelling (pointing) or pronunciation of words; you need to know what they refer to.
- 4. When the penult is accented, you will see a Masoretic accent over the consonant that begins that syllable, either <code>rebia</code> (for full-width letters: e.g., יוֹבֶּיבֶּי; note that it is larger than <code>holem</code>, and centered over the consonant), or <code>zaqef</code> (for narrow letters; e.g., שַׁבַּיבַּי ). Words without these marks are usually accented on the ultima.

#### 2.7 Exercises

- 1. Learn the names and sounds of the full- and half-vowels. Practice writing them with different consonants.
- 2. This list includes all but one of the proper names of people and places that occur between 174 and 77 times in Biblical Hebrew. *Pronounce* and *spell* each name aloud, and *write* them in their English forms, and *identify* each *waw* or *yod* as a consonant or vowel letter (and be able to explain your identification). Use the references (the name's first canonical occurrence) to check your work. Unlike the [alphabetical] list in Lesson I, these are listed in descending order of frequency. For more practice with the alphabet, rearrange the list so that it is in alphabetical order (vowel letters count!).

Example:	יְבוּסִי Jebusite		yod, šewa, bet, šureq, samek, hireq-yod 1st yod = consonant (followed by vowel) waw = vowel letter (not preceded or followed by v 2nd yod = vowel letter (not followed by vowel)	vowel.	)
Gn 17.19	יִצְחָק	.m	Gn 9.18	כְנַעַן	.a
$1~\mathrm{Kgs}~13.32$	שׁמְרוֹן	.n	Gn 10.22	אֲרָם	.b
Nu 26.29	ּוּלְעָד	.0	2 Sam 5.7	צִיּוֹן	.c
2 Sam 3.3	אַבְשָׁלוֹם	.p	Gn 2.14	אַשרו	.d
1 Kgs 11.26	יָרָבְעָם	.q	Gn 41.51 ก	בְזַנַשֶּׁו	.e
2 Kgs 24.11	נְבוּכַדְנֶאצֵר	.r	2 Kgs 23.31 בה	יִרְבְּיִי	.f
Gn 29.32	רְאוּבֵן	.s	1 Sam 26.6	יוֹאָב	.g
Gn 10.16	אֲמֹרִי	.t	Nu 34.20 אֵל	שמו	.h
2 Sam 8.16	יְהוֹשֶׁפְט	.u	2 Kgs 16.20 בָּה	חוֹלוֹ	.i
Gn 30.11	נָּר	.v	ָּקן Jg 18.30 הָן	יְהוֹנָ	.j
Gn 14.14	וָדָן	.w	Gn 19.38	עַמוֹון	.k
Gn 13.18	קברון	.x	Gn 25.30	אֱדוֹנ	.1

- a. Hatef-vowels are usually transliterated in English Bibles as the corresponding full vowel (e.g., אַרוֹם  $\rightarrow$  "Edom"), but not in academic transliteration (e.g., ["edôm"]).
- b.  $\acute{S}ewa$  usually appears in English names as e, although it can also be transliterated as i.
- c. As with the first list of names (§1.3), the transliterated form may not resemble their form in English. This is because their form in English is based on their transliteration in Greek (in the Septuagint), Latin (in the Vulgate), or both.
- 3. Transliterate the first four verses of 1 Chronicles into their English equivalents, and practice reading them aloud. You will need to know two more things: (1) the sign: (sof pasuq, "end of pasuq") marks the end of the verse; and (2) the prefixed to the last word in this verse is a conjunction that can be glossed as "and".

I.2. The Vowels

```
1.1 אָדָם שֵׁת אֱנוֹשׁ:
1.2 קִינָן מַהַלַלְאֵל יָרֶד:
1.3 חֲנוֹךְ מְתוּשֶׁלַח לָמֶךְ:
1.4 נֹח שֵׁם חַם וַיַּפֵּת:
```

Congratulations! You have now read four verses of the Bible in Hebrew! (Only 22,199 to go!)

### 2.8 Enrichment: Implicit/Assumed Information

Notice that the author of Chronicles does not tell us that these are personal names, how they are related (or even *that* they are related), and that he also expects his readers to know that the first nine words outline a single line of descent, but that v. 4 branches from a father to his three sons. In fact, to a reader who knows nothing of Genesis 5 and 6, these verses are gibberish. They demonstrate the principle of *assumed information*—information that a speaker or author does not mention, because he or she assumes that the readers or hearers already know it (both speaker and audience thus "share" the information). Assumed information typifies all communication, but is especially noticeable when the author lived (or lives) in another culture or time.

In much of Western culture, for example, if someone arrived at an early-afternoon meeting and said "Sorry I'm late—the service was slow", most hearers would probably assume a scenario of lunch at a restaurant, including being seated, waiting to order, ordering, eating, paying, etc., none of which need be expressed, since we assume this as part of our own cultural setting. In the same way, the biblical authors never tell us why men tended to meet women at wells (e.g., Gn 24; Ex 2), but assume that their readers know that women drew and hauled water, and—in a culture without plumbing or public water—that an efficient way for a traveler to meet someone from the area was merely to wait at a well, since sooner or later someone would show up. In the same way, many middle- and upper-class North Americans would probably assume that a husband and wife of about the same age met in college, since, in fact, many do meet in college.

Reading 1 Chronicles 1.1–4 shows us that the "Chronicler" (as the author of Chronicles is often called) expected his readers to be familiar with the genealogies of Genesis. He did not expect his work to be read as an independent account of God's dealings with Israel, but as a supplement or parallel to Genesis—Kings. This also explains that when he "ignored" the sins of David and Solomon, or the history of the Northern Kingdom—he was not trying to mislead his readers, but assuming that they knew the rest of the story.

## Lesson 3

## Syllables

The final aspect of pronouncing Biblical Hebrew is to recognize combinations of consonants and vowels as syllables. This primarily entails distinguishing silent from vocal *šewa*, and *dageš lene* from *dageš forte*, which will enable you in turn to recognize a syllable as either open or closed. Although the ability to recognize syllables and identify their type will help you recognize some verbal forms, its main value is enabling you to pronounce Hebrew.

## $3.1\,\check{S}ewa^{13}$

The sign for *šewa* ( ) has at least two functions. It can represent a *half-vowel* (above) or mark the *absence* of a vowel. This section describes how to distinguish these functions.

- a. Vocal *šewa* ( ) is a half-vowel (above), like the "i" in *beautiful*, or the "a" in *sofa*.
- b. Silent *šewa*. When two consonants occur with no vowel between them, the Masoretes inserted *šewa* as a "place-holder". In English, consonants can be placed side by side, as in *placed*, but in Hebrew, every consonant—except the last letter of the word—must be followed by a vowel point. This *šewa* is also called *šewa quiescens*.

N.B.: The three *hatef*-vowels (מַ / מֵ / מֻ ) are always vocal.

There are **three basic rules** for distinguishing vocal and silent *šewa*.

1. If the preceding vowel is short, the *šewa* is silent; if the preceding vowel is long, *šewa* is vocal; *qameṣ |qameṣ hatuf* and *hireq* are ambiguous.

```
after a short vowel יְמְלִיכּוּ yamlik\hat{u} after a long vowel יְמָלִיכּוּ y\bar{e}\check{s}^eb\hat{u}
```

2. *Šewa* after (under) a letter written with *dageš* ("dot") is always vocal; *šewa* before a letter with *dageš* is always silent.

```
after dage\check{s} יפלו yipp^el\hat{u} before dage\check{s} יכתב yi\underline{k}t\bar{o}\underline{b}
```

3. When there are two *šewas* in a row, the first is always silent and the second always vocal (unless they are under the last two letters of a word, where they are both silent).

```
1st silent, 2nd vocal ישׁמָרנּ yišm^er\hat{u} both silent (end of word) ייבר wayy\bar{e}bk
```

These three basic rules will allow you to distinguish most *šewas*; the following guidelines<sup>14</sup> merely amplify them (despite all the rules, there are exceptions and ambiguities).<sup>15</sup>

- 13. This discussion refers only to šewa itself; hatef-vowels are always pronounced.
- 14. Most of these rules were developed by Rabbi Elias Levitas (d. 1549 ce).
- 15. For more information, see Joüon & Muraoka (1991, §§50, 8, 10, 18, 19).

Šewa is vocal when it		
a. follows the first letter in a word	בָרֵאשִׁית	$b^e rar{e}\check{s}\hat{\imath}\underline{t}$
b. follows another $\check{s}ewa$ (except at the end of the word)	ישכזרו	yiš $m^e r \hat{u}$
c. follows any consonant with $dage\check{s}$ (cf. "j")	יכַפּרוּ	$y^e \underline{k}app^e r\hat{u}$
d. follows the first of two identical consonants	רובומו	$r$ ô $m^e m \hat{u}$
e. follows any syllable with a long vowel	ישבו	$yar{e}\check{s}^e\underline{b}\hat{u}$
f. precedes a $b^e gad - k^e fat$ letter <b>without</b> $dage \check{s}$ (a tendency, not a rule)	ישבר	$yar{e}\check{s}^e\underline{b}\hat{u}$
Šewa is silent when it		
g. precedes another šewa (cf. "b", "k")	ישִׁכִּזרוּ	$yi$ š $m^e r\hat{u}$
h. follows a guttural consonant	יהוה	yihye
i. follows the last letter of a word (cf. "k")	הַלַּך	$har{a}la\underline{k}$
j. precedes dageš (cf. "c")	יכתב	yi <u>k</u> tō <u>b</u>
k. follows $both$ of the $last\ two$ letters in a word (both $\check{s}ewas$ are silent, and the consonants are pronounced as a cluster; cf. "b", "g")	ַנִיִּבְרְ כָּתַבְתְ	kā <u>t</u> a <u>b</u> t wayyē <u>bk</u>

Most of these "rules" merely invert another rule (cf., e.g., "b", "g", "k"), but allow you to examine a given *šewa* from more than one vantage point, as this table demonstrates:

בְּרֵאשִׁית	vocal	under first letter of word (a) [and thus does not follow a short vowel (#1)]; follows <i>dageš</i> (c)	
יִשְׁבְזרוּ	1st: silent 2nd: vocal	follows short vowel (#1); precedes another šewa (g) follows another šewa (b)	
תַּכְתִב	silent	follows short vowel (#1); precedes dageš (j)	
רוֹכְזִכזוּ	vocal	between two identical consonants (d); follows long vowel (e)	
יִשְׁבוּ	vocal	follows long vowel (e); precedes $b^e gad \cdot k^e fat$ letter without a $dage \S(f)$	

## 3.2 Dageš

- 1. Dageš lene. When the Masoretes pointed the text, they distinguished the pronunciation of six letters (\(\mathbb{Z}\) \(\mathbb{Z}\) \(\mathbb{D}\) \(\mathbb{D}\) as either "hard" or "soft". Although we explain this as the difference between "b" (\(\mathbb{Z}\)) and "v" (\(\mathbb{Z}\)), or "p" (\(\mathbb{D}\)) and "f" (\(\mathbb{D}\)), it may have been more like the difference between, e.g., the "p" in "pit" and "tip" (hold your hand in front of your mouth). This is a difference in sound (ph/p), but not in function (i.e., if you say "pit" with a big puff of air it still refers to a hole in the ground, a seed, etc.). The same is true of dageš lene—whether a consonant is hard or soft, the word is the same.
- 2. Dageš forte. Instead of writing a doubled letter twice (e.g., supper), Biblical Hebrew writes it once, with dageš forte ("strong dageš") to show that it is doubled. A letter with dageš forte is therefore a doubled letter (although this rarely affects our pronunciation apart from the begad-kefat letters). In transliteration, letters with dageš forte are written twice:

אשָה	'iššā	"woman, wife"
יפל	$yippar{o}l$	"he will fall" (" falls")
אכזי	ʻimmî	"my mother"

- 16. Dageš forte both doubles and "hardens" the beged-kefet letters.
- 17. Five letters do not double: א, ה, ה, ש, ה.

a. Like a doubled consonant in English, the first of the doubled consonants indicated by *dageš forte* closes one syllable and the second opens the next syllable:

b. Also like a doubled consonant in English (and unlike *dageš lene*), *dageš forte* affects the word's function:<sup>18</sup>

supper super dinner diner 
יְּבְלְתִּי 
I am great 
I made [someone or something] great

- c.  $Dage\check{s}$  in a non- $b^egad$ - $k^efat$  letter can be only forte. In a  $b^egad$ - $k^efat$  letter, however,  $dage\check{s}$  can be either forte, showing that the letter is doubled, or  $dage\check{s}$  lene ("weak dot"), which means that the letter is merely "hard" (but not doubled). [Since they cannot double, the gutturals and  $\neg$  rarely occur with  $dage\check{s}$ .]
- 3. There are four basic rules for distinguishing *dageš forte*:

Dageš is always forte when it			
1. is in a non- $b^e gad$ - $k^e fat$ letter	קצים	ḥiṣ · <b>ṣîm</b>	arrows
$2.\ follows\ a\ full\ vowel\ (long\ or\ short)$	עַתְּה	ʻa $t\cdot oldsymbol{tar{oldsymbol{a}}}$	now
Dageš is always lene when it			
3. follows <i>šewa</i>	מִשְׁתֵּה	$mi\check{s}\cdot oldsymbol{te}$	feast
4. begins a word <sup>19</sup>	רָבָר דָבָר	$da\cdot oldsymbol{var}$	word, thing

N.B.: Identifying the type of  $dage\check{s}$  is challenging only when  $dage\check{s}$  occurs in a  $b^egad\text{-}k^efat$  letter.  $Dage\check{s}$  in a letter following  $\check{s}ewa$  is always lene (the  $\check{s}ewa$  is always silent);  $dage\check{s}$  after any full vowel is always forte. Neither  $dage\check{s}$  follows a hatef-vowel.

## 3.3 Identifying Syllable Boundaries

- 1. Every syllable in Biblical Hebrew begins with a consonant, except the conjunction when it has the form 1 (below).
- 2. Every syllable in Biblical Hebrew contains one—and only one—vowel, which may be either a full or a half vowel;<sup>20</sup> the number of vowels in a word determines the number of syllables.

- 18. The Hebrew examples are part of the verbal system (below).
- 19. There is one exception to this that we need not worry about.
- 20. Grammarians disagree on the nature of *šewa*. Some (e.g., Blau, Lambdin, Seow) agree with this statement. Others (e.g., Kelley, GKC [§26m]) explain the consonant with a half-vowel as the first part of the syllable of the following full vowel, since, in this theory, every syllable must have a full vowel. On the other hand, Joüon-Muraoka (§27c, da) finds a single *šewa* with three functions. No explanation yet accounts for every *šewa* (nor did the Masoretes explain their use of *šewa*).

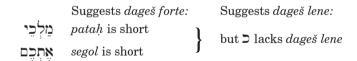
3. There are two types of syllables in Biblical Hebrew. *Open* syllables consist of a consonant + vowel (CV); *closed* syllables consist of consonant + vowel + consonant (CVC).<sup>21</sup> The nature of the syllable, and whether or not it is accented, then determine the length of its vowel.

When a syllable ends in	it is:	and its vowel is:	
a vowel, vowel letter, 🛪	open	long (rarely short)	
a consonant (including $\overline{\sqcap}$ )	closed	short (if the syllable is unaccented) $or$ long (if the syllable is accented)	

- 4. Therefore ...
  - a. any consonant except ℜ (and ¬ without mappiq) may close a syllable
  - b. in the middle of a word a consonant must be either doubled by a *dageš forte*, or followed by silent *šewa* in order to close a syllable
  - c.  $\sqcap$  can close a syllable only when written with mappiq ( $\sqcap$ -), which occurs only at the end of a word
- 5. As in English, a double letter (with *dageš forte*) closes one syllable and opens the next (above).

$$supper \ sup \cdot per$$
 אַשָּׁה 'iš ·  $ar{s}ar{a}$  woman, wife בְּחִי  $bit \cdot t\hat{\imath}$  my daughter  $yip \cdot par{o}l$  he will fall יִּפְּלֵא  $yip \cdot par{a} \cdot lar{e}$  it is marvelous  $kip \cdot par{e}r$  he atoned יפל  $vay \cdot yar{o}' \cdot mer$  [and] he said

6. Some syllables seem to be both open and closed. A short vowel precedes *šewa* (like a closed syllable), but is followed by a *begad-kefat* letter without *dageš lene* (as though the *šewa* were vocal). Some grammarians call this *šewa media* (i.e., "middle"), others say that this apparent anomaly reflects the history of the language, rather than a particular pronunciation. See footnote 15 (above). For example:



#### 3.4 Furtive Patah

When a word ends in a strong guttural  $(\pi, \Pi, \Sigma)$  that is *not* preceded by an a-class vowel (patah or qames), the Masoretes wrote patah between the final vowel and the final guttural. This patah furtivum ("furtive") was written slightly to the right to show that it is pronunced after the non-a-vowel and before the guttural. [This is all much easier to illustrate than explain!] These words thus appear to have two consecutive vowels, but the furtive vowel was used only as a signal to listeners that the word ended in a guttural, not with the long vowel.

wind, breath; spirit

 $r\hat{u}^a h$ 

```
friend, neighbour, companion
                                   3.5 Concepts
Adonai (§3.8)
                generic noun
                                long vowel
                                               short vowel
                                                                         vocal šewa
closed syllable
                dageš lene
                                mappiq
                                               silent šewa
                                                                        YHWH (§3.8)
dageš forte
                furtive patah
                                open syllable
                                               Tetragrammaton (§3.8)
```

21. Each has various sub-types, which we leave to the reference grammars (see Bibliography).

### 3.6 Vocabulary

mountain; mountain range, hill country, high country (especially in contrast to valleys; cf. Jg 1.19)	26. הַר	humanity, humankind, man; Adam (cf. אישׁ)	18. אָּדָם
dwell, live, settle; sit; stay, remain	.27 ישב	brother, male relative	19. אָּח
eye; well, water-source (cf. En-gedi [עֵין־נְרָי] "the well of the kid")	.28 עַיִן	eat, devour, consume	.20 אכל
face, presence (always plural)	.29 פָּנִים	say, speak; think	.21 אמר
stretch out, reach; let go, send [away]	30. שלח	daughter, female descendant (cf. Bathsheba [בַּת־שֶּבַע] "daughter of an oath", or "seventh daughter")	.22 בַּת
name, fame, reputation	.31	daughters	בָּנוֹת
hear, listen (שׁמע + בְּקוֹל , hear the voice of ≈ obey)	32. שׁמע	people [group], nation, folk	.23 גוי
year (cf. אָשֶׁ הַשְּׁנָה, Rosh hashanah,	33. שָׁנָה	(f.) road, way, path, journey; custom	24. לֶּכֶךְ
"the head of the year" [New Year])		come, go, walk, travel; a general term for travel/motion	25. הלך

## 3.7 Exercises

1. Identify each *dageš* as either *forte* or *lene*, and each *šewa* as silent or vocal. Be prepared to explain how you determined your answer.

כַּבֵּר	.k	אַנִשִים	.a
כהן	.1	אִשָּה	
ځږد	.m	בְּטֶּׁרֶם	.c
בֿפֿב	.n	בַּיִת	.d
	.0	⊑ا	.e
מִלְחָמָה	.p	דְבַר	.f
מֶלֶךְ	.q	דָבָר	.g
מֹמְפָּמ	.r	הָם	.h
נאָם	.s	֖֖֝֝	.i
עֲלֵיהֶם	.t	ַוּאׁמֶר	.j

- 2. Divide each word into syllables, and identify (the chart format is optional)
  - a. each **syllable** as open or closed
- b. each vowel as long, short, or half

c. each *dageš* as *forte* or *lene* 

d. each **šewa** as silent or vocal

Example:	֖֖֖֖֖֖֖֖֖֖֖֖֖֖֖֖֖֖֖֖֖֖֖֖֖֖֖֖֖֖֖֖֖֖֖֖֡					תִּכְתְּבוּ		
Syllables	רוּ	. E	בֿפ	•	בוּ	ڬ	نادّ	
Open/Closed	0	О	С	0	0	О	С	
Vowel length	L	Н	S	Н	L	Н	S	
Dagešōt		forte				lene	lene	
Šewas		$vocal^{22}$	vocal			vocal	silent	

22. Dageš forte technically represents two of the same letter, separated by [an invisible] silent šewa. This method of analyzing dageš forte is extremely artificial, and for pedagogical purposes only. The first of the doubled letter closes a syllable, and second opens the next syllable. Do not supply the "invisible" silent šewa that is "between" the doubled letters.

26 Biblical Hebrew

מִלְחָמָה	f.	בְּטָּׁרֶם	a.
מִשְׁבָּׁיתֶת	g.	רְבַר	b.
مشقم	h.	ڎۣ۫ڗڐ	c.
נאָם	i.	בַּבֵּד	d.
תשעים	j.	לילה	e.

After you have done this, practice pronouncing these and the rest of your vocabulary.

#### 3.8 Enrichment: The Divine Name

Most English Bibles distinguish "the Lord" (small capital letters) from "the Lord" (capitalized first letter). This distinguishes the personal *name* of God ("the Lord") from the generic noun or *title* that means "lord" or "master", referring to both humans ("my master") and God ("the/my Lord").

	Hebrew	Pronunciation	Interpretation
The Tetragrammaton ( $tetra$ "four" + $gramma$ "letter") is the personal name of God.	יהוה		
For unknown reasons (although we might speculate that it was in order to avoid breaking the commandment of Ex 20.7), the divine name (יהוה) was read as though it were pointed with the vowels of אָרֹנָי.	+ יהוה vowels of אֲדֹנָי	Adonai (usually)	"Lord"
This yielded a form (הְּהָהְה) that came to be misread as "Jehovah" (which is not a biblical word or name). [The initial <i>hatef-patah</i> was written as <i>šewa</i> under the - `.]	יְהֹנָה		(c) 7 In
Some read the form as אָשֶׁשֶׁ (i.e., "the Name" in Aramaic), although many read the Tetragrammaton as though it were מַשֵּׁחַ, "the Name" in Hebrew.	יהנָה	Adonai	"the Lord" "my Lord" "my Master"
The original pronunciation of the divine name was thus lost.	<b>*</b> :		
Some clues to its pronunciation • In the Psalter, Exodus (twice) and Isaiah (three times), the first syllable of the divine name is used as a shortened form of the whole:	וָה		
whole. בְּלְבֹּיְהָ (e.g., Ps 150.1, 6), which suggests the pronunciation of the first syllable.	Ť	Yah	
• Greek texts occasionally transliterate [and abbreviate] the divine name as $I\alpha\omega$ , which suggests a pronunciation like $Yahweh$ (- $\omega$ - to approximate the sound of 1).	Ιαω		
The orthography is thus often restored as (using Masoretic pointing).	יַהְנֶה or יַהְנֵה	Yah · <b>veh</b>	3 ms <i>hifil</i> imperfect of היה: "he causes to become/happen"

Regardless of the exact history of its pronunciation (which is largely conjectural), the main point is that the Tetragrammaton, Yhwh, is a personal or proper name (not a title), whereas אַרֹּדְיֹם (Lord, Master) and אֵלְהִים (God) are common nouns that were used as titles for the true God. When we realize that the term glossed as "the Lord" is a proper name we can better understand the constant reference to "the Lord your God" (which often seems tautologous—who else would be God?), which

would have reminded Israel that Yhwh was the God to whom Israel owed covenantal fealty, not Molech, Dagon, Baal, or מאַלהים, "God", or אֵלהִים, "our God" by their worshippers).

יהוה אֱלֹהֶיךְּ	Yhwh your God (Dt 6.1)
יהוה הוא הָאֱלֹהִים	Yhwh is God [i.e., not Baal] (1 Kgs 18.39); probably in the sense: Yhwh is the [true] God!
וִידַעְתֶּם כִּי־אֲנִי יהוה:	" and that you may know that I am Yhwh."
וַיָּבֹא מֹשֶׁה וְאַהֶרוֹן אֶל־פַּרְעֹה וַיּאֹמְרוּ אֵלְיוּ	So Moses and Aaron went to Pharaoh and said to him,
פּה־אָמַר יהוה אֱלֹהֵי הָעִבְרִים	"Thus says Yhwh, the god of the Hebrews:" (Ex $10.2b-3a$ ).23
נְאָם יהוה לַאדֹנִי	Yhwh's declaration to my master/lord: (Ps 110.1)
פֿה אָמַר אָרנַיִך יהוה וֵאלֹהַיִּךְ	Thus says <i>your master</i> , <i>Yhwh</i> , even <i>your god</i> : " (Is 51.22)

- 1. When it immediately follows or precedes the term יהוה (Lord, Master), יהוה is pointed with the vowels that correspond to אֲלֹהִים so that it would be read as 'Elohim rather than 'Adonai (thus avoiding the reading 'Adonai 'Adonai). This occurs about three hundred times in Biblical Hebrew.
- 2. Since the potential abuse of the name of God is a grave concern to many, some journals and books do not spell it out (e.g., as "Yahweh"), even when citing a biblical text in which it occurs (the journal or book might be thrown in the trash or otherwise treated callously, thus dishonoring "the Name"). Instead, they may follow the scribal practice of abbreviating it as ", or transliterate it without vowels ("Yhwh" or "Yhwh"), or both.
- 3. Although the reasoning that led Israel to avoid or stop pronouncing the divine Name may have been (or at least sound) superstitious, its origin was positive—the desire to obey the commandment and avoid the curse. This was a "hedge" about the law: something that is never pronounced cannot be abused or misused. Some scholars suggest that the pronunciation of the Name was never known to any but the priests, and perhaps even passed from one high priest to the next, but there is no biblical evidence to support this theory.
- 4. The frequent use of these two terms to refer to the same God occasioned a great deal of discussion through the ages. Some rabbis suggested that יהוה refers to God in his covenantal, relational rôle, whereas אַלהִים points to his godhood and power, and that the compound form (one half of its occurrences are in Gn 2–3) deliberately identified the creator God of Genesis 1 (only אלהים as the covenantal and relational God (יהוה) of the rest of the book of Genesis.
- 5. These are not, of course, the only divine names or titles in Scripture, but they are by far the most common.

<sup>23.</sup> The point of Ex 10.2b-31 is that both Israelites and Egyptians [Pharaoh] will realize that the plagues that are afflicting Egypt are the work of the God of the Hebrews (i.e., Yhwh), not of some other god (cf. Ex 20.2).

# Part II

## Lessons 4–17 Nominal Grammar Verbal Grammar (I)

This section introduces the forms of the noun and basic [strong] verb, and how they function in phrases, clauses, and sentences (morphosyntax), so that when you finish of these lessons, you should be able to read nominal phrases and verbal and non-verbal clauses.

You should be able to recognize and interpret the forms of the noun, adjective, pronouns (independent and suffixed), and basic verb, and in the exercises you will have read a number of clauses and phrases of Biblical Hebrew, so that the basic aspects of phrasal and clausal syntax should have become relatively familiar.

More specifically, you should be able to identify nouns as definite or indefinite; to identify which noun an adjective is modifying, whether or not that adjective is attributive, predicate (or substantive, if no noun is present); to recognize and identify construct chains as primarily subjective, objective, or adjectival; to identify (parse) verbal forms of the qal stem of the basic verb; and to identify the constituent elements of compound forms (e.g., a "word" made up of conjunction + preposition + article + noun).

Some of these concepts—e.g., nouns and verbs themselves, singular, plural, conjunctions, the imperative—will be familiar from English and other languages, even though their forms are quite different in Hebrew. Other aspects of these chapters—e.g., person, gender, number of verbal forms—will be familiar to students of languages which mark verbal forms to show agreement with their subjects. The construct—Hebrew's way of showing the "of" relationship between substantives—will be largely unknown to most students, although its function is the same as "of" in English (along with some other common English syntagms).

These lessons also introduce the concept of "discourse"—that words function (have "meaning") primarily in context, and that their context is not primarily the individual clause or sentence, but the entire story, sermon, poem, etc. in which they occur.<sup>24</sup> In fact, we will see that grammar (the combination of words and their forms to create meaningful texts) normally functions at the level of the paragraph (story, etc.) as well as within clauses and sentences.

Finally, because all languages are individual, some aspects of Hebrew, such as word order, as well as the non-semantic signals of clausal function (i.e., the distinction between conjunctive and disjunctive clauses, and the significance of that difference) will be entirely new ground for nearly all students.

The "enrichment" paragraphs in these lessons are extremely important, as they illustrate and apply the exegetical significance of the lessons. They are integral to the grammar, not merely "extras".

24. The term "discourse" refers to the entire episode, whether that is a story (narrative), a set of instructions, a declaration about future events (prophecy), poem, conversation, &c. "Discourse" can also refer to the entire world within which the episode occurs or is described (the "universe of discourse").

## Lesson 4

### THE NOUN

Many languages, like English, depend on endings, word order, or both to show a word's function in a sentence or clause, and to show the functional relationships between words. English adjectives, for example, usually come between the article and the noun that they modify (e.g., "the *red* book", "a *wise old* prophet"). A word's function or role in English is normally indicated by its position in the sentence:

- a. The hungry man ate an apple.
- b. A hungry apple ate the man.

Since word order in English is usually subject-verb-object (SVO), these sentences differ in function, even though all six words are identical (counting "a/an" as two forms of one lexical item).

Another way to show both function and association is to put an ending on a word—called an *inflection*<sup>25</sup>—different endings indicate the word's rôle in the sentence and the functional relationships between words in a clause. In the previous sentences, for example, we know that "hungry" describes "man" in a, but that it describes "apple" in b, since adjectives in English precede the word that they modify. Many languages, however, use fairly sophisticated inflectional systems to show agreement, or *concord* between words. Greek, Latin, and German, for example, use sets of endings called "cases" to indicate the rôle that different words play in the sentence (e.g., the nominative and accusative indicate the subject and object, respectively).

Endings may also indicate "gender" to show which words modify (or are modified by) other words. In French, for example, many adjectives add the letter "e" to the end of the lexical form when they modify feminine nouns. "Inflected" languages—in which endings show the function of and relationship between words (the case and gender + number, respectively)—often do not depend on word order to show syntax as heavily as does English. English, for example, uses gender only with third person pronouns ("his", "she", "its"), and only nouns are inflected for number (by the addition of the suffix "-s"), which means that word order is crucial to function in English (as the above sentence illustrates).

Although Hebrew nouns, adjectives, and verbs are inflected, sentences in Hebrew prose have a fairly restricted word order (although not nearly as rigid as word order in English). Inflection in Hebrew shows how words are related, but not syntactical function (as, e.g., subject or object). Nominal endings indicate *gender* (masculine, feminine) and *number* (singular, plural) in order to show *concord* between words, revealing which words "belong together".

## 4.1 Gender

Every content word (noun, finite verb, pronoun, adjective, participle)<sup>26</sup> in Biblical Hebrew belongs to one of two classes, called "masculine" and "feminine". Grammarians assign gender based on the gender of any verbs and adjectives that modify the word, and of pronouns that refer to it; i.e., feminine nouns are only modified by feminine adjectives and referred to by feminine pronouns,

<sup>25.</sup> To "inflect" is to "bend", the term reflects the view that the endings are "bent" forms of the lexical, or "regular/straight" form.

<sup>26.</sup> A language's lexicon (the list of all the words in that language) can be crudely divided between *content words* (verbs, nouns, adjectives, adverbs) and *function words* (everything else).

and *vice versa* for masculine nouns. Pairs of words that refer to *animate* objects reflect so-called *natural* gender:

Masculine Nou	ns	Feminine Nouns		
man, husband	איש	אשה	woman, wife	
bull, ox	פּֿר	פַּרָה	cow	
$(male)\ lamb$	בַבֵּס	כִּבְסָה	ewe (female) lamb	
king	מלך	מַלְכָה	queen	
son	בּוֹ	בַּת	daughter	
brother, [male] relative	ПŘ	אַחוֹת	sister, [female] relative	
father,ancestor	אָב	¤ ⊠	$mother,\ ancestress$	

Nouns that are feminine tend to end in either  $\pi$ - or  $\pi$ -. Masculine nouns can end in any letter of the alphabet, but tend *not* to end in  $\pi$ - or  $\pi$ -. Although endings are clues to a noun's gender, they are only secondary clues, since we can be confident of a noun's gender only if it occurs as the subject of a verb, if it is modified by an adjective, or if it is referred to by a pronoun. The gender of words that are never modified in these ways cannot be identified with certainty; their apparent gender is assigned based on their endings. Adjectives and participles, on the other hand, always have the ending that matches the gender [and number, below] of the word that they refer to or modify.

#### $4.2 \, Number$

Number is the other part of the concord system of Biblical Hebrew. In addition to suggesting gender, every noun's ending indicates whether the noun refers to one or more than one, and, together with its gender, shows which words modify it. Again, as with gender (above), the number of an adjective or participle is determined by the word that it modifies or refers to, so that the reader or hearer can track how words in the clause or phrase relate to each other.

4.3 The Forms of the Noun

	Singular		<b>P</b> 1	lural
Masculine	D1D <sup>27</sup>	horse or	סוסים	horses
Mascallic	0 10	$horse\ of$	סוּמֵי	horses of $^{28}$
Feminine	סוּסָה	mare		
	סוּכַת	mare of	- סוסות	mares or
	מַלְכוּת	kingdom or kingdom of	_	mares of

- Masculine singular nouns are considered unmarked—i.e., they normally have no special ending.
- 2. Feminine singular nouns are considered *marked*, since they usually end in either הַ, -, or הַ-, although some are unmarked (e.g., אָרֶץ, city; מָיר, land).
  - a. The construct singular ending  $(\Pi_{-})$  and the plural ending  $(\Pi_{-})$  replace the final  $\Pi_{-}$ .
  - b. If the lexical form ends in ה-, the singular has only one form (e.g., מַלְכוּת); the plural ending (הֹיִי) follows the ה-.
- 3. Masculine plural nouns usually end in either <code>[]</code> or <code>]</code> -. These endings are added directly to the end of the singular form. The *only* function of the ending <code>[]</code> is to signal that a noun is both *plural* and *construct* (the "of" function; see Lesson 9).
- 4. Feminine plural nouns usually end in ה' (occasionally in ים or ים -).
- 27. Although סוס and סוס are related, they are considered separate nouns.
- 28. Hebrew uses a form called the "construct" to indicate the "of" relationship (Lesson 9).

II.4. The Noun 33

5. Although most nouns follow the paradigm above, the plural of some cannot be predicted from their singular. ["Irregular" plurals are listed with their singulars in the vocabulary lists.]

father (m.)	אַב	אָבות	fathers
man (m.)	איש	אַנִשים	men
woman (f.)	אשָה	נַשִּׁים	women
house (m.)	בַית	בָתים	houses
daughter (f.)	בַּת	בָנוֹת	daughters
city (f.)	עיר	עַרים	cities

Endings therefore merely *suggest* a noun's gender—they do not determine it. Nouns in the vocabulary lists that end in  $\overline{a}$ - or  $\overline{a}$ - are feminine, and other nouns are masculine, unless marked with "f." or "m."

fathers	אָבוֹת	father	אָב	masc. sg. noun with "fem." plural
hands [dual]	יָדֵים	hand	ئِ٦	fem. sg. noun not in $\overline{\ alpha}$ - or $\overline{\ alpha}$ - with masc. plural
women	נָשִׁים	woman	אִשָּה	fem. sg. noun with "masc." plural
lands	אֵרֶצוֹת	land	אֶכֶץ	fem. sg. noun not in $\overline{a}$ - or $\overline{a}$ - with fem. plural

There are, however, tendencies in the gender of nouns. For example, parts of the body (e.g., דָר, hand; בְּׁבֶל, foot/leg; יְרוֹעֵל, arm/shoulder) are feminine (although שִׁר, breast is masculine!). Tools or objects that people use (e.g., בְּוֹלְת, sword) also tend to be feminine.

#### 4.4 Dual

Biblical Hebrew also uses a *dual* ending (Di-; accented on the penult) to refer to things that occur in pairs (e.g., parts of the body), or with units of measure to indicate two of that unit (e.g., "two hundred", "two thousand"). It shows that such things were thought of primarily in pairs, even though they are usually glossed as simple plurals ("feet", "wings", not "two feet", "two wings").

Singul	ar		Dual		
ear	אזן	אָזנֵים	ears	אַזנֵּי	ears of
hand	تَلِّ	יַבים	hands	ידיי	hands of
nose	ቫጷ	אַפַּים	nostrils	•	
foot	בֹגַל	רַגִּלַיִם	feet	רַגְלֵי	feet of
palm	حَالً	כַפַּים	palms	כַפּי	$palms\ of$
sandal	נַֿעַל	נַעֲלַיִם	sandals	נעלי	$sandals\ of$
wing	בָנֶךּ	כְנָפַים	wings	כַנפי	wings of
year	שַׁנָת	שֶׁנֵּיִם	two years	•	
hundred	מַאָה	מתים	$two\ hundred$		
thous and	אָלֶךּ	אַלְפַּיִם	$two\ thousand$		

A few other words have dual form, but lack any obviously dual quality or function:

ירושַׁלַם	Jerusalem	בַֿזיִם	water
מצרים	$Egypt^{30}$	שַבַּיִּם	sky, heaven

<sup>29.</sup> If a noun never occurs as the subject of a verb, *and* is never modified by an adjective or participle, lexicographers assign its gender based on its endings.

<sup>30.</sup> Egypt was divided into "Upper" and "Lower" Egypt, but this does not seem to be the reason for the form of its name.

34 Biblical Hebrew

#### 4.5 Nominal Modification (I): The Article

To specify or *modify* something is to identify it more closely in order to narrow the field of possible referents. For instance, the main difference between "Please get a book" and "Please get the big tan book that is on the table" is that the second is more specific—the [a particular book, not just any book] big [not small or medium] tan [not red, yellow, blue, etc.] book that is on the table [not on the shelf, floor, etc.]. The adjectives "big" and "tan", and the relative clause "that is on the table" all modify the word "book".

Please get a book.
 ... the book
 ... my book
 ... my tan book
 ... my small tan book
 ... my small tan book that is on the table
 ... my small tan book—my copy of The Princess and Curdie—that is on the table

Thus, to modify nouns and other substantives, English uses the definite article (2), possession (3; either pronominal ["my", "her"] or nominal ["Susan's", "the prophet's"]), adjectives (4–5), relative clauses (6), apposition (7), and other means. In this example the phrases grow increasingly specific, so that (7) virtually assures us of getting the right book.

Like many languages, English uses these means of modification in virtually any combination, e.g., "a book that is on the table" (relative clause), or "my copy of *The Princess and Curdie*" (possession and identification). The complexity or fulness of a description is determined by the redundancy factor of language. That is, speakers and authors tend to include as much information as necessary for effective communication. This is not an absolute value, and may apply more to casual conversation than to formal communication. On the other hand, authors who overestimate readers' knowledge may write what they think is clear, but their readers may not understand (or may misinterpret) what they are trying to say.

Hebrew can also modify nouns by attaching, for example, the article, some prepositions, and possessive pronominal forms directly to the noun (rather like the -s plural in English).<sup>32</sup> This first section describes the article, followed by a description of the most common conjunction.<sup>33</sup>

## 4.5.1 The Article: Function

The article in Biblical Hebrew corresponds roughly to English "the"; Biblical Hebrew has no indefinite article.<sup>34</sup> Words with the article are *articular*; words lacking the article are *anarthrous*. Articular nouns are grammatically "definite" and anarthrous nouns are often "indefinite", but Biblical Hebrew also has several other common ways to show a word's definiteness or indefiniteness (e.g., the "construct", below). Since English and Biblical Hebrew use their articles differently, articular words in the biblical text are not necessarily glossed using an English definite article.

- 31. The linguistic tendency toward efficiency explains why we rarely speak like sentence (7). If there were no other book nearby, we might say only, "Please get my [or even "the"] book", since that would communicate enough information.
- 32. Biblical Hebrew also modifies nominal function by means of separate words, such as prepositions, adjectives, relative clauses, the construct chain (the "of" relationship), nominal apposition, and hendiadys.
- 33. A conjunction links lexemes, phrases, or clauses; it does not "modify" a noun. It is included here for pedagogic reasons.
- 34. The actual situation is slightly more complicated. Generic English nouns (e.g., "cow", "house", "son"—i.e., not proper names) must be modified by either an article ("the", "a/an") or a possessive (e.g., "her", "our", "their"); since they are not used "absolutely", the sentence \*Shepherd saw dog is "ill-formed" (both nouns require an article). Biblical Hebrew, however, has no word(s) whose function is limited to that of "a/an", although the word "one" (תְּהַא) occasionally fills that rôle.

II.4. The Noun 35

That a word is indefinite does *not* mean that it is non-specific. For example, the phrase "a dog" in the sentence "She saw a dog" refers to a *specific* dog (the dog that she saw), even though the word "dog" is grammatically *indefinite*. Because Biblical Hebrew and English differ in their use of the article, words that are anarthrous in Hebrew often end up being definite in English. This is especially common in biblical poetry, where the article is relatively infrequent, but also occurs in prose.<sup>35</sup>

#### 4.5.2 The Article: Form

The article consists of a syllable prefixed to a word: • ☐ (he-patah plus dageš forte in the first letter of the word; the size of the dageš forte is deliberately exaggerated). This combination of patah + dageš forte is sometimes called the "pointing of the article" when it occurs at the beginning of a word. The article in Hebrew has only one form (i.e., it is not inflected for gender or number); apart from doubling the first consonant, it rarely affects the form of its word (#3, below).

1. This chart lists words with and without the article (the transliteration shows the doubling).<sup>36</sup>

[a] king	$mele\underline{k}$	טָלֶר	הַפָּּלֶךְ	$hammele\underline{k}$	the king
years	$\check{s}\bar{a}n\hat{\imath}m$	שָׁנִים	הַשָּׁנִים	$ha$ š $ar{s}$ ā $n$ $\hat{i}m$	the years
[a] name	$\check{s}ar{e}m$	שם	השם	$ha$ šš $ar{e}m$	$the \ name$

2. When a word begins with a  $b^e gad - k^e fat$  letter,  $dage \check{s}$  lene "becomes" the  $dage \check{s}$  forte of the article:

$$[a]\ house$$
  $bayit$   $\underline{b}$   $\underline{c}$   $\underline{c}$ 

3. The article affects the form of a few words (in addition to doubling the first letter) in which a short vowel in the lexical form "lengthens" to *games* when the article is added:

box (ark)	אַרוֹן	הָאָרוֹן	$the\ box\ (ark)$
land, earth	אֶרֶץ	הָאָרֶץ	$the\ land,\ earth$
garden	<u>آ</u>	תַבָּן	$the\ garden$
mountain,hillcountry	הַר	הָהָר	$the\ mountain,\ hill\ country$
festival	דוג	ۺڗۮ	$the\ festival$
people, nation	עַם	הָעָם	the people, nation
bull	פַר	הַפַּר	$the\ bull$

- 4. In two situations the first letter of the word does not double, so that the pointing of the article is *not* ¬ (*he-patah* followed by *dageš forte*):
  - a. Words that begin with yod or mem followed by vocal šewa.

Judahites	$y^e h \hat{u} d \hat{\imath} m$	יהודים	הַיְהוּדִים	$hayh\hat{u}d\hat{\imath}m$	$the\ Judahites$
kings	$m^e lar{a}k \hat{\imath} m$	מלכים	המלכים	$ham^e lar{a}k \hat{\imath} m$	the kings

- 35. The opposite is also true. For example, the subject of Genesis 14.13a is an otherwise unknown fugitive, who is identified with the article: רַבְּלִים רַיִּבֹא הַפְּלִים וֹיָבֹא הַפְּלִים The fugitive came and reported to Abram ... (Gn 14.13). To identify him in English, however, as "the fugitive" could mislead casual readers or hearers, who would conclude—based on their experience of English—that the article means that he was mentioned before this point in the story.
  - 36. Transliterations are illustrative (pedagogical) rather than technically precise.

b. Words that begin with a guttural (ע ה ה א) or reš (ה).37

hill country har הָּהְ hāhār the hill country cities 'ārîm ערים ערים he'ārîm the cities

5. These are all of the possible forms [pointings] of the article:

before words beginning with all letters except $\aleph$ , $\sqcap$ , $\sqcap$ , $\square$ , $\sqcap$	הַבַּיִת הַפֶּּלֶךְ	the house the king
before $\Pi$ , $\Pi$	הַחֵב	$the\ sword$
1.0 44/ 41 ) 1.9	הַמִּרֵגִּלִים	$the\ spies$
before -(2) (sometimes) and -!	הַיהוּדִים	the $Jews$
before - (vocal šewa)	הַנְעָרִים	$the\ youths$
	הָאִישׁ	the man
before -K, -7, and (usually) -Y	הַעִיר הַעִיר	the city
•	ָּהָר <b>א</b> ש	the head
before –∏	הַחַכַם	the wise man
before unaccented -7	הֵהַרִ <b>י</b> ם	the mountains
before unaccented - "	הֶעָ <sup>ֶׁרִי</sup> ם	the cities
	before ה, ה before בָּי (sometimes) and בְי before בְּי (vocal šewa) before בּי, -ה, and (usually) -י before –ה, and (usually) -י before –ה, before –ה,	before ח, ה בּמְרֵנְגִלִים before - יְ (sometimes) and יְ בְּמְרַנְגִלִים before - יְ (vocal šewa) יְנָ- vocal šewa) יָנ בּוֹנְעָרִים before - אָ- , and (usually) - יִנ בְּמָעִרִים before - אָ- , and (usually) - יָנ בְּמָעִרִים before - הָּרָאִשׁ before unaccented - הָּ

N.B.: You do not need to memorize this list, or the table in #5; the main point is to recognize a word as *anarthrous* or *articular*.

## 4.6 The Conjunction waw (-1)

Conjunctions are particles or function words that *join* words, phrases, or clauses (cf. "*juncture*", "*junct*ion"). English has a multitude of conjunctions, many of which also specify the relationship between the clauses or phrases as contrast ("but"), alternatives ("or"), concession ("although"), etc. Hebrew has a number of conjunctions, but the most common by far is the letter ", which is prefixed to the first word in the clause or phrase.

#### 4.6.1 Function

36

The conjunction waw (also pronounced vuv) shows, for example, that clauses are related, but it does not imply anything about how they are related. The function of the waw depends entirely on the relationship between the two clauses which it joins. It therefore can represent the function of nearly any English conjunction, such as "and", "but", "or", "because", "so that", "although". None of these represent its "real" or "literal" function. On the other hand, these glosses are not equally permissible—or even possible—in a given context. The first step in interpreting any waw is to understand the content of the clauses that it joins so that we can determine their relationship.

1. Vocal *šewa* usually links the conjunction to its word; adding the *waw* to a word does not affect the word itself (apart from the usual loss of initial *dageš lene* due to the vocal *šewa* under the conjunction):

<sup>37.</sup> On gutturals see §22.1; their lack of doubling is their only characteristic that affects the article (for doubling, see §3.2b).

2. The vowel under the conjunction may be affected by the first letter of the word. When prefixed to a word beginning with a *bilabial* ("two lips") consonant (☐ ☐ ☐), or to a word that has *šewa* as the first vowel, the conjunction becomes *šureq* (3). This is the only time that a Hebrew syllable begins with a vowel.

a house	בַּיִת	וֹבַית	and a house
transgression	פַשַע	רפַשַע	or a transgression
$a\ proverb$	מַשַל	ובושל	even a proverb
from the king	מֵהַמֵּלֵךְ	וּבֵּוֹהַבַּּוּלֵךְ	and from the king
their names	שמותיהם	ושמותיהם	but their names

 $4.6.2 \, Form$  These are all of the possible forms (pointings) of the conjunction waw:

Conjunction	Prefixed to	Ex	amples
-]	all words except the following	וְיִשְׂרָאֵל	and Israel
	words beginning with ${s}ewa$	וּנְעָרוֹת	or maidens
-7		וּבֶּנֶד	and a garment
	words beginning with コロロ	וּמַלְכָּה	or a queen
	words beginning with hatef-patah	וַחֲלוֹם	but a dream
-1:	certain verbal forms	וַיִּכְתֹב	[and] he wrote
	יהוה	וַיהוה	and Үнwн
ڗ۪-	words beginning with hiatef-segol	וָאֱמֶת	and truth
- <u>J</u>	אֱלהִים	וֵאלהִים	and God
-j	words beginning with	ויהוּדָה	and Judah
	words beginning with hatef-qames	ַוְעֲנִי	and affliction
_	manda harianina mikh an assantad millahla	ָנָאָָרֶץ	and earth
- 1	words beginning with an accented syllable	וָלַיְלָה	and night
	a verbal form (all 1cs preterites)	וָאֶכְתֹב	[and]Iwrote

N.B.: You need not memorize this chart. The point is that any form beginning with a waw begins with the conjunction, no matter how the waw is pointed.<sup>38</sup>

<sup>38.</sup> About ten nouns in Biblical Hebrew begin with waw; none occurs more than 9 times; most occur once. No lexical item begins with -3.

## 4.7 Compound Forms ("Words")

A single form (word) can thus be comprised of several elements, such as the conjunction, article, and noun (always in that order). The goal is to be able to identify the components of the compound form on the right:

noun	article + noun	conjunction + article + noun
בַּיִת	הַבַּיִת	חָיִבַּקוֹ
$a\ house$	the house	and the house
טָּלֶךְ	הַבָּּיֶלֶךְ	וְהַבָּּוּלֶךְ
a king	the king	or the king
נַשִּׁים	הַנָּשִׁים	וָהַנָּשִׁים
women	the women	or the women

## 4.8 Concepts

affix	bilabial	form	modification/modify	preposition
anarthrous	conjunction	function	noun	qal
article	context	gender	number	separable
articular	dual	inseparable	plural	singular
aspect	feminine	masculine	[nominal] prefix	

## 4.9 Vocabulary

			lord, master	אָדוֹן	
altar; place of sacrifice	מָזְבֵּחַ	.43	(my) [divine] Lord, Master (note the ending)	אֲדוֹנֶי	.34
water; מֵי waters of	בַּזִיִם	.44	tent; dwelling / home	אֹהֶל	.35
judgment, justice; justly; custom	تشقم	.45	fire	אש	.36
cross over, pass through/by; trespass	עבר	.46	the (for other forms, see §4.5.2(5))	• ਯੂ	.37
long/remote time (i.e., time			and, but, or, even,	- ]	
without visible or imaginable end); $age[s]$ (trad. "forever")	עוֹלָם	.47	- ] before words that begin with D, D, D or have initial vocal šewa	- 1	.38
stand (stop; stay (in place))	עמד	.48	sword, dagger, knife	ָּהֶרֶב הָרֶב	.39
army host military duty of the			YHWH (proper name)	יהוה	
army, host; military duty; cf. the phrase יהוה צְּבָאוֹת Yhwh [of] hosts	נְבָא	.49	YH (proper name; shortened form)	יָה יָה	.40
1. 1. 1. (0			sea; בְּנִים seas; בּנִים the sea; west	יָם	.41
head, top, peak (of mountain); beginning (cf. #16)	ראש	.50	take, get, acquire; buy; marry (a wife)	לקח	.42

#### 4.10 Exercises

Grammatical exercises are generally designed to help you to learn to see contextual examples of patterns so that you can begin to recognize them as they occur in the biblical text, not with the goal of assigning precise or exact functions to words, phrases, etc. The point of these particular exercises is that you learn to recognize some nominal affixes—the plural nominal endings, article,

and conjunction waw—and to identify the vocabulary form of nouns when combined with these affixes.

1. Provide a gloss for each noun, identify its gender and number, and write out its lexical [vocabulary list] form.

.a	אָבוֹת	(Ex 34.7)	.h	מָזִבְּחוֹת	(2  Kgs  21.3)
.b	איש	(Nu 31.53)	.i	נביאי	נְבִיא prophet (1 Kgs 18.4)
.c	אַנָשִׁים	(2 Sa 7.14)	.j	נִבְשׁוֹת	(Lv 27.2)
.d	בָנוֹת	(Ezk 14.16)	.k	נַשִּׁים	(1 Kgs 11.1)
.e	בָנים	(Hos 11.10)	.1	עָרֵי	(Ps 69.36)
.f	בָתים	(Ex 1.21)	.m	רוחות	(Ps 104.4)
.g	הַרִים	(2 Kgs 19.23)	.n	שָׁבֵּזִי	(Ps 148.4)

2. Provide English glosses for these phrases. Be prepared to analyze and explain their elements (e.g., the spelling of the article or conjunction). If a word has more than one gloss translate it both ways (e.g., איש as both "husband" and "man"); Give the lexical form of words that do not have their lexical form. Note the hints on the left.

night לַילָה	יום וָלַילָה	.i	אָדֶם וֵאלֹהִים	.a
שׁר noble	הַבָּּעֶלֶךְ וְהַשְּׁרִים	.j	איש ואשה	.b
נְבִיא prophet	הַנְּבִיאִים וְהַנָּוֶלֶךְ	.k	חַבַית	.c
	עָרים וְאַרצות	.l	וְהַבַּׁיִת	.d
	הֶעָרִים וְהֶהָרִים	.m	בָּנִים וּבָנוֹת	.e
	הֶעָרִים וְהַבָּתִּים	.n	הָהָר וְהֶהָרִים	.f
מִלְחָמָה war	שָׁלוֹם ומִלְחָמָה	.0	פֹהָנִים וּמְלָכִים	.g
heaven(s), sky	הַשָּׁמַיִם וְהָאָּרֶץ	.p	בָּסֶף וְזָהָב	.h

4.11 Enrichment: Hendiadys

Hendiadys (Greek for "one through two") is the name given to two words that can be linked to refer to a single entity. A common hendiadys, שָׁבִּיִים נְאָּרֵץ —heaven and earth, refers to the entire created order (perhaps what we call the "universe"), for which there is no specific lexeme in Biblical Hebrew.

Jonah used a unique hendiadys to tell the sailors that he feared [served] "Yhwh, the god of heaven, who made the sea and the dry land" (אַרַדְּבֶּּעָהָ (Jon 1.9)). Since the sailors wanted to get from the sea onto dry land (1.13), Jonah's way of identifying the creator was crafted to catch their attention! And it worked, as their response shows: a great fear (1.10), duplicated after they throw Jonah into the sea (1.16).

The satan [accuser] tells Yhwh to afflict Job himself (rather than merely destroy his property and family), by saying "Only put forth your hand and strike his bone and his flesh [אֶל־עַצְבֹוּ וְאֶל־בְּשֶׁ בְּוֹלְ וְאֶלֹר - עַצְבְּוֹל וְאָלֹר - עַצְּבְּוֹל וְאָל בּוֹל וְאָלְר - עַבְּבְּוֹל וְאַל בּוֹל וְאָל בּוֹל וְאָל בּוֹל וְאַל בּוֹל וְאָל בּוֹל וְאָל בּוֹל וְאָל בּוֹל וְאָל בּוֹל וְאָל בּוֹל וְאָל בּוֹל וְאַל בּוֹל וְאָל בּוֹל וְאַל בּוֹל וְאָל בּוֹל וְאָל בּוֹל וְאַל בּוֹל וְאָל בּוֹל וְאָל בּוֹל וְאָל בּוֹל וְאָל בּוֹל וְאַל בּוֹל וְאָל בּוֹל וּאָל בּוֹל וְאָל בּוֹל וּאָל בּוֹל בּיִיבְּינְבְּיִילְיִים בְּעִבְּיִים בְּיִבְּיִים בְּיִבְּיִים בְּיִבְּיִים בְּיִבְּיִים בְּיִבְּיִים בְּיִבְּיִים בְּיִים בְּיִבְּיִים בְּיִים בְּיִים בְּיִבְּיִים בְּיִיבְיִים בְּיִבְיוֹים בּיוֹים בּיוֹים בּיוֹל בּיִים בְּיִבְיִים בְּיִים בְּיִיבְיִים בְּיִים בְּיִבְיִים בְּיִים בְּיִי

Hendiadys is also a *verbal* function, when two verbs describing the same event or when one verb modifies the following verb. In 1 Kgs 17.20, the two verbs (... בַּיֹּאַמֵּר ... מַנִּיּאָכָא ... שַּׁיִּבְּא בּער ) must refer to the same event since calling and speaking are not discrete acts (i.e, to call is to speak).

```
אליהוה וַיּאמַר יהוה אֱלֹהָי And he called to Yhwh, and said "Yhwh my God, ..." (1 Kgs 17.20)
```

Occasionally as many as three verbs describe one event; the combination in Jg 9.7 suggests that Jotham was probably shouting so that the rulers of Shechem could hear him from atop Mount Gerizim:

```
And he lifted his voice and called and said to them "Listen to me, ..." (Jg 9.7)
```

## Lesson 5

## The Hebrew Verb<sup>39</sup>

The verb may be thought of as the "motor" of the sentence: it makes the sentence "run" or "go". It does this by identifying what the subject of the sentence did, or by describing the subject itself.<sup>40</sup>

- a. Moses wrote Psalm 90.
- b. Moses was humble.

Sentence (a) tells us what Moses did (it identifies a deed that he performed), but does not describe him; sentence (b) describes Moses himself, without telling us anything about what he has done. Both functions can be combined in a single sentence, which can be either *compound* (c) (i.e., two or more *parallel* clauses) or *complex* (d) (i.e., at least one clause is *subordinate* to another):

- c. Moses was a humble man, and he wrote Psalm 90.
- d. Moses, who was a humble man, wrote Psalm 90.

Since English is a "slot" language in which a word's function is determined by its position, we normally recognize the verb in an English clause or sentence by its *position*—the verb is the word following the subject (which is the first word or group of words in the sentence).

- e. The *bears* killed forty-two men.
- f. The Levite bears the ark.

In (e) the word "bears" is the subject (since it begins the sentence and is preceded by the article "the"), and "killed" is the verb. In (f), however, "bears" is a verb, identifying or naming what the Levites (the subject) did to the ark. In either case, we know that "killed" and "bears" are the predicates of their respective sentences because they follow their subjects.<sup>41</sup>

In (a) through (f), as in languages in general, the verbs define or describe the subject or its action(s). Verbs are therefore part of the *comment* of their clause.

A clause consists of a *topic* (or "subject") and a *comment* (or "predicate"). In sentence (a), "God" is the topic and "created heaven and earth" is the comment (it describes an action of the subject). A sentence always consists of at least one clause, although a clause may not be a complete sentence. All three of the following sentences represent "complete" thoughts, but the thought represented by (h) is "more complete" than that in (g), and (i) is the most complete of the three. Only (g) consists of a single clause.

- 39. Much of the rest of this book addresses the functions and forms of the verb in Biblical Hebrew, not because verbs are somehow more fundamental or basic or "important" than nouns, but because the verbal system is the most complex aspect of Hebrew grammar.
  - 40. This distinction between action and state is discussed further below (§15.1).
- 41. We sometimes recognize that a word is the verb because of its context, not because of its form or syntax:
  - a. "Bank!" the flight instructor screamed.
  - b. "Bank" was his laconic reply to "Where are you going?"
  - c. "Bank ahead" called the lookout on the riverboat.

Linda Dietch, a former student, told me that this example reminded her "... of my dad's answer when I asked why he wasn't around when my mom went into labor with my older brother: 'I fell at the bank.' He fractured a vertebrae in his back and so he and my mom were hospitalized at the same time. My sympathy turned to irritation when I learned that he had fallen out of a tree stand at a river bank. He went on a hunting trip, leaving my mom alone when she was 8.5 months pregnant with their first child!".

- g. Job was patient.
- h. Job was patient, even when he was tested.
- i. Job was patient, even when his flocks and herds were stolen, his servants and children killed, and he himself afflicted with boils.

Like nouns, verbs in Biblical Hebrew are inflected for several reasons: (1) to indicate that the form is a verb; and (2) to show the person, gender, and number (§5.1.3) of the noun(s) that it modifies (its "subject"). Their inflection also indicates (3) the general function or nature of the clause (especially in narrative); and (4) the general time frame of the event or state that they describe. Verbal affixes (the "bits and pieces" that inflect the form) can be prefixed or suffixed to the verbal root (§5.1.1).

Verbal inflection is therefore part of the concord system (§4.1–2), since its affixes indicate its subject (the word that it modifies or comments on), and the relationship between the event or state that it describes and those described by verbs in other clauses. English has lost most of its inflectional system; only third person singular forms are inflected by adding "s" ("I/you/we/they sing" vs. "he/she sings").

#### 5.1 *Form*

In discussing the verbal conjugations (Lessons 5, 6, 8, 10, 12, 13), "stems" (Lessons 18–21), and weak verbal roots (Lessons 24, 27, 28, 30, 31) the term "diagnostic" refers to those few vowel points (including *dageš*) that enable us to distinguish one form from another, or to determine the stem and root of a particular form. This is one aspect of a verb's *morphology*, or "shape", which is created by its subject affixes (§5.1.1) and by the vowel points that the Masoretes added to the consonantal text to tell readers how to read a particular form. We have already looked at the basic morphology of the noun (e.g., endings for gender and number); now we turn to the morphology of the verb in Biblical Hebrew.

## 5.1.1 Subject (PGN) Affixes

Verbs modify their subjects by identifying what the subject is or does. In English the verb follows the subject (word order again), but Hebrew verbs have affixes (prefixes and suffixes) that agree with the person, number, and gender of the subject.

1. The *person* [**P**] of the verb (first, second, third) shows the relationship of the speaker or narrator to the action or state described by the verb:

Person	The speaker/narrator		
1st	describes himself as doing the action, or as existing in the state described by the verb	"I know" "I thought"	"We see" "We went"
2nd	$\dots$ directly $addresses$ (speaks to) the subject of the verb	"You know" "You thought"	"You see" "You went"
3rd	$\dots$ talks or writes $about$ the subject of the verb	"He knows" "They thought"	"She sees" "He went"

2. The verb's *gender* [**G**] (masculine, feminine) and *number* [**N**] (singular, plural) agree with the number and gender of its subject, so that the form of the Hebrew verb is sufficient to identify its subject (unlike the verb in English, which requires an explicit subject).

The three features of person-gender-number [**PGN**] are indicated by the form of the verb itself, whereas the subject of an English sentence is always a separate word, either a noun ("Moses", "a servant") or pronoun ("he", "they"). The subject in Hebrew *may* be expressed by a noun or pronoun, but the narrator's decision to identify the subject by using a separate word (whether it is a proper name or a common noun), phrase, or clause is one of the ways that he shapes the story.

Furthermore, although "he went" in English describes the action of one male ("he"), the form of the English verb ("went") tells us nothing about its subject. The verb in Hebrew, however, identifies its subject as singular or plural, masculine or feminine, and first, second, or third person. Although "you" is completely ambiguous in English (singular? plural? male? female?), there is a specific

Hebrew verbal form for each 2nd person number-gender combination (2ms, 2fs, 2mp, 2fp), all of which are represented by "you" in contemporary English.

The range of subjects to which a given verbal form may refer is thus modified by verbal suffixes and prefixes—affixes attached to the end and beginning of the verbal root (below)—so that the verb agrees with the person, gender, and number [**PGN**] of its subject. There are two main sets of verbal PGN affixes, one for each of the two main sets of conjugations.

#### 5.1.2 Verbal Root

Every verbal form consists of a set of consonants called the "verbal root". The root usually has three, but sometimes two (rarely four) of these consonants, which we will call "radicals". 42 Verbal roots have been abstracted by grammarians from the forms of the verb. 43

```
קּוֹשֵּׁלְתִּי I ruled/reigned בְּוֹשֵּׁלְתִּי Rule! (masc. sg.)
He shall rule/reign הַבּוֹשְלִים Those (masc. pl.) who rule ...
He ruled/etc. הְנִשִּׁילוּהוּ They caused him to rule
```

When early grammarians recognized that these and other forms share the consonants ביש"ל, and that they all refer in some way to "rule", "govern[ment]", "dominion", etc., they concluded that these three consonants—in this order—were the "root" of a verb משל "rule/govern", as well as the root (or source) of nouns referring to rule or government. Since many roots in the Semitic languages—including Biblical Hebrew—have three radicals, the Semitic languages are said to be "triradical".

Many lexical tools (lexicons, theological wordbooks and dictionaries, concordances, etc.) list both verbal forms and nouns under the verbal root that they are either "derived from" or "related to" (e.g., these nouns that contain משׁל and refer to governance are listed after the verbal root).

```
rule, dominion, realm, kingdom
רוֹשֶׁל rule, dominion; authority (2x)
רוֹשָׁל rule, dominion; ruler
```

In order to use any of these tools you must know whether it lists words alphabetically or by root, and be able to identify the putative "roots" of nouns, since the nouns will be listed under [after] the verbal forms.

#### 5.1.3 Conjugation

Hebrew verbs have two main sets of forms—the *perfect* (which has a more or less unique set of PGN affixes) and the *imperfect* (which "shares" PGN affixes and other characteristics with other conjugations). The main difference between these two main sets of conjugations<sup>44</sup> is that the perfect uses PGN *endings* to agree with the subject, whereas the imperfect uses PGN *prefixes and endings* to agree with the subject. The perfect is thus also called the "suffix conjugation" and the imperfect is called the "prefix conjugation". Their functions also differ (below). Although it is tempting to describe or think of these as tenses, they are not as fundamentally time-oriented as Indo-European tenses; any connotation of "tense" in Biblical Hebrew depends more heavily on the surrounding context and syntax than in, for example, English.

Some conjugations in Biblical Hebrew, such as the preterite and imperative, have a single or primary function—to narrate a series of past events and to give commands, respectively. The perfect and imperfect, on the other hand, have various functions, depending on, for example, whether or not they have a prefixed conjunction (-1). And some—more specifically, the imperfect—also has other functions that are discerned largely from their context, such as when the imperfect functions as a third-person "imperative", as in "He should/ must/ought to ..."

- 42. The term "radical" refers to the consonants of the verbal root (Latin radix, "root").
- 43. Some grammars and most lexicons use the "root" sign (\(\rho\)) when they discuss verbal roots.
- 44. The term "conjugation" is more neutral than either "tense" or "aspect", both of which are potentially misleading with regard to Biblical Hebrew.

Finally, the descriptions of the functions of the various conjugations in this book refer primarily to their function in biblical *narrative* or *instructional* discourse.<sup>45</sup>

#### 5.1.4 Stem (binyan)

There are eight main ways of constructing verbal forms in Biblical Hebrew in order to show the type of action being described by the verb. The medieval grammarians referred to these combinations of vowels and affixes as binyanîm ("buildings"), since they were "built" on or from the root; today called "stems". [see §18.1]<sup>46</sup>

In form, some stems have a doubled middle radical (piel, pual), some have stem prefixes (hifil, hofal, nifal), one has both (hitpael), and one has neither (qal). Note that all of these names, except for "qal" have the letters "p" or "f" and "l". This is because the early rabbinic grammarians used the verbal root פֿעל pl ("do, make") as their paradigm verb, following the example of the Arabic gramarians.

Where English uses pronouns, helping verbs, and prepositions to show the type of action described by a verb ("David *hid* the sword", "David *hid* [*himself*]", "David *was hidden*", "The sword *was hidden by David*"), Hebrew shows the *function* of the verbal form by, e.g., doubling the middle letter of the verbal root, and varying the forms and vowels of the prefixes.

Doubled II-radical		Prefix		Both		Neither	
Piel	משל	Hifil	המשיל				
Pual	משל	Hofal	המשל	Hitpael	התמשל	Qal	משל
		Nifal	נמשל				

We begin with the qal (Q)<sup>47</sup> stem, since more than two-thirds of all verbal forms in the Bible are in the qal. The word "qal" means "light"; qal is the only stem that has no stem prefix (its only prefix is the subject [PGN] prefix in imperfect and preterite), and no doubled letters (in the strong verb).<sup>48</sup>

## 5.2 The Imperfect

The prefix conjugation—the "imperfect"—primarily describes events or states that are either present or future to the time of the speaker. It therefore tends to be more frequent in direct quotations and poetry than in narrative. (Biblical Hebrew rarely anticipates events, whereas anticipation is not infrequent in English, as in "He would soon discover …".) It is therefore unlike the English imperfect (or the French *imparfait*), which refers to a continuous action in the past (e.g., "He was walking")—the Hebrew imperfect does not refer to the past.<sup>49</sup>

#### $5.2.1 \, Form$

The imperfect<sup>50</sup> uses *prefixes* and some *suffixes* to show the person, gender, and number of its subject. Every form of every imperfect has a PGN prefix; half of the forms also have endings. The affixes of the imperfect are:

- 45. In biblical poetry, conjugations seem to be used more for poetic reasons than for any temporal reference.
- 46. They can also be called "constructions" or "patterns". In some languages the term "stem" refers to the "unchangeable" part of a verbal or nominal form. In Semitic studies the three radicals are called the "root"; the verbal stems (combinations of vowels, prefixes, and doubling) are built "on" or "from" those roots.
- 47. The name of the stem sounds like "Cal" (a nickname for "Calvin"), not *kwal* (unlike English "q", Hebrew p does not require a following "u").
  - 48. This means that doubling is not a sign of the *qal*, as it is of some other stems (below).
  - 49. This statement refers primarily to biblical narrative, not to poetry.
- 50. The imperfect is also called "yiqtol" (the 3ms form of the qal imperfect of the verb qtl, "kill"), or the "prefix conjugation" (since every form has a prefix). The name "imperfect" reflects the view that it describes action that was yet-to-be-complete.

Person	Gender	Singular		Plur	al	
1st	Common		- 8	I	- 1	We
_	Masc.		- <b>1</b>	_ 17	J - II	_ 17
2nd	Fem.	٦.	- <b>1</b> 7	<sup>–</sup> You	ת - נָה	<sup>-</sup> You
	Masc.		_ "	He/It	י - ו	
3rd	Fem.		٦ -	She/It	ת - נָה	<sup>–</sup> They

- 1. Two sets of forms (2ms/3fs, 2fp/3fp) are identical, and can be distinguished only by context.
- 2. The dash (-) represents the consonants of the verbal root, which either follows, or is "surrounded by" the PGN affix.
- 3. A form with a *yod* prefix is always *masculine*.
- 4. The six forms with a In prefix all require endings, context, or both to distinguish their PGN.
- 5. These affixes *must be memorized*, since they are used in the imperfect and preterite<sup>51</sup> of all verbs, and the second-person endings are used in the imperative of all verbs.
- 6. Although the subject prefix is always followed by a vowel, none is listed here because the prefix vowel varies from stem to stem.

#### 5.2.2 Qal Imperfect

The term qal (related to the verb  $\neg qll$ , "be light, slight, trifling") means "light", and was used because the qal lacks the doubling and prefixes (or both) that occur in the other stems (Lessons 18–21). The term " $qal^{52}$  imperfect" refers to a particular combination of three elements: the radicals of the verbal root, the PGN affixes of the imperfect, and the vowels that characterize the qal imperfect, a combination that yields the following paradigm:

Person	Gender	Singular		Plu	ral
1st	Common	אֶמְשׁל	I $rule$	נְנְזִשׁל	We rule
	Masc.	תִּמְשׁל	***	תִּבְישְׁלוּ	
2nd	Fem.	תִּמְשְׁלִי	— You rule	תִּמְשׁלְנָה	– You rule
3rd	Masc.	יִמְשׁל	He rules	יבְזשְׁלוּ	<i>m</i>
	Fem.	תִּמְשׁל	She rules	תִּמְשֹׁלְנָה	<sup>–</sup> They rule

- 1. The vowel for the *qal* PGN prefixes is *hireq* (except 1cs—remember the close relationship between the *i/e* vowels). Two other stems also have *hireq* as their prefix vowel (*nifal*, *hitpael*, <sup>53</sup> Lessons 18, 19).
- 2. The first radical (*not* the PGN prefix) is followed by silent *šewa*.
- 3. The vowel after the second radical in the *qal* imperfect is often *holem* (all forms except those with a vocalic ending). Because this vowel helps distinguish one stem from another, it is often called the "stem" or "theme" vowel.
- 4. Verbs that have a guttural (אַ, אָ, א) as their second or third radical (e.g., שמע, שמע, שמע, שמע) usually have patah as their theme vowel. This patah is the only difference between these verbs and משל.
- 51. The *preterite* is the conjugation that identifies the "main storyline" of biblical narratives (Lesson 6).
- 52. It is also called "G" for *Grundstamm* (German: "basic stem").
- 53. The names of the stems reflect the verbal root פֿעל ("do, make"), which was used as the paradigm verb by the early Jewish grammarians. The names (which are the 3ms perfect of פֿעל for each stem) are often written with a sign for 'ayin: nif'al, hitpa'el to show the presence of the middle radical. This is left out for the sake of simplicity.

Person	Gender	Singular		Plu	ral
1st	Common	אָשְׁמַע	אָשְׁמֵע I hear		We hear
	Masc.	תִשְׁבֵוע		תשְׁבְוֹעוּ	
2nd	Fem.	תִשְׁמְעִי	- You hear	הִשְׁמַעְנָה	<sup>—</sup> You hear
	Masc.	יִשְׁכַוּע	He hears	יִשְׁכְזִער	<i>m</i>
3rd	Fem.	תִשְׁבֵוע	She hears	הִשְׁכַוּעְנָה	– They hear

5. Verbs with א as their third radical (III-א verbs) have *qames* where שמש has *pataḥ*, because the א cannot close the syllable (e.g., אַנְיְצָא , אָנִיְצָא , etc.). Since the א is silent, it is not followed by silent *šewa*, the second syllable is open, and the vowel is long.

Person	Gender	Singular		Plu	ıral
1st	Common	אָמְיִצָּא	I find	נטָצָא	$We \ find$
2.1	Masc.	עלמגא	- II C: I	תִמְצְאֵר	- II C: 1
2nd	Fem.	תִמְצְאִי	<sup>—</sup> You find	תִּמְצָאנָה	<sup>–</sup> You find
	Masc.	יִמְצָא	He finds	יבְזְצְאַר	
3rdğ	Fem.	עֹלוּגֹא	She finds	תִּמְצָאנָה	They find

#### 5.2.3 *Function* (*HBI* §2.2.2)

The function of the imperfect depends on its context, especially on the genre (literary type) of material, and sometimes on whether or not the conjunction (-1) is prefixed to the form. In the lengthy narratives of Genesis, for example, the imperfect is relatively infrequent, whereas it is by far the most frequent verb form in Leviticus (most of which is instruction, commandment, and prohibition, with little narration).

1. The imperfect usually occurs in direct or indirect quotations,  $^{54}$  and generally refers to *future* or *present* events.  $^{55}$ 

```
בּל־הַשֹּׁמֵע יִצְחַק־לִּי:

Everyone who hears will laugh for me (Gn 21.6).

"... and the older shall serve the younger" (Gn 25.23).

He said, "I will redeem" (Ru 4.4).

This is my covenant which you shall keep (Gn 17.10).
```

It occurs in both main and secondary clauses, as in Gn 17.10. "This is my covenant" is the main clause—it is the primary part of the sentence—and the relative clause (introduced by the relative \(\text{NW}\)) is secondary or supplemental to it.

- 2. The following list of functions of the imperfect is not meant to intimidate beginning students, but rather to arm you against simply equating the imperfect with the [English] future by demonstrating some of the variety of expression possible within a single conjugation. When beginning your study of Hebrew, assume that an imperfect verb refers to the present or future, unless a modifying particle occurs, or there is enough context to show that it has
- 54. An indirect quotation reports what someone said, thought, or felt, and is usually introduced by "that": "He said *that* she had finished". A direct quotation would be: "He said, 'She finished'." Indirect quotations also occur with verbs of perception (e.g., "see", "hear"), and emotion (e.g., "fear", "rejoice").
- 55. Since those have not yet occurred, they may be called *irrealis* ("not real"). This does not mean that the events will not happen, merely that they had not happened as of the time of the quotation.

some other use (or your teacher directs you otherwise). You will find this list more helpful when you begin reading the biblical text.

a. The imperfect occurs in conditional sentences, generally preceded by אָם לֹא (if) or אֹם (if not; also with אוֹלַי, perhaps):

```
אַם־ינְאָלֵךְ טוֹב יְנְאָל "If he will redeem you—good, let him redeem.

אַם־לֹא יַחְפֿץ לְנָאָלֵךְ "But if he is not pleased [willing] to redeem you ..." (Ru 3.13).

"If you will redeem, redeem! But if he will not redeem" (Ru 4.4)
```

b. The imperfect can be negated by  $\aleph^{\flat}$  or  $\aleph^{\flat}$  (both  $\approx not$ ). Depending on the context, a negated second person imperfect may express a *prohibition*:<sup>56</sup>

```
"... we will not go down, for the man said to us,

"You shall not see my face ..." (Gn 43.5).

He said, "Do not send" (2 Kgs 2.16).

"You shall not murder" (Ex 20.13).

"You shall not steal" (Ex 20.15).
```

c. When it is not first in its clause, the imperfect may be modified by a particle:

d. When the imperfect occurs with the conjunction (1) it *always begins* its clause, is usually followed by its subject, and generally refers to the future. It seems to imply that the imperfect is closely linked to the preceding verb (which is often an imperative or another imperfect). Many times the verb merely describes the next in a logical or chronological sequence of events, but, depending on the *context* and on the *relationship* between the function ("meaning") of the verbal roots, this syntagm may also imply purpose or result.

```
"Let us make mankind ... so that they may rule ..." (Gn 1.26).

יוֹרְהוֹ בְּדְנֵת הַיָּם (Gn 1.26).

"Perhaps God will save us, so that we do not perish" (Jon 1.6).

"הוֹרָהוֹ וְלֹא נִמוּת הַשְּׁלְהִים לְנוֹ וְלֹא נִמוּת (Gn 43.8).
```

3. Hebrew lacks forms that correspond to what are called "helping", "auxiliary", or "modal" verbs (e.g., "may, might, will/would, shall/should, ought"). <sup>57</sup> Imperfect forms can apparently serve any of these functions, but the nuance of any given imperfect form is open to debate (see the examples above). This is especially clear in biblical poetry, where a single form might be rendered as either "May Yhwh bless you" (precative—a prayer), "Yhwh blesses [is blessing] you" (present indicative), or "Yhwh will/shall bless you" (future). Even published translations differ, and their renderings tend merely to follow tradition. For now, unless the context demands a modal interpretation, we will use the simple present or future to represent the imperfect (unless the context, especially a particle, indicates that the verb is functioning modally, as in Gn 17.18).

<sup>56.</sup> The imperative (Lesson 8) in Biblical Hebrew is used only for positive commands, not for prohibitions.

<sup>57.</sup> The verbal root יכל, glossed as "[be] able", "can", or "could", is introduced with the infinitives (below).

<sup>58.</sup> The distinction between "will" and "shall" is complex, but this grammar uses "will" in the first person for simple futurity, and "shall" for intent, determination, or choice. In the second and third persons, "shall" is much stronger than "will" (e.g., "You shall not steal"). In American English, at least, this distinction is largely lost. "Shall" is viewed as more "correct" or "formal"; emphasis tends to be by means of vocal stress ("You will not get any dessert!").

... הַאַּשֶּׁה הָאָשֶׁה הוּ The woman said ... "From the fruit of the trees of the garden we may eat" (Gn 3.2)

"My two sons you may put to death ..." (Gn 42.37)

"If only Ishmael might live before you!"

(Gn 17.18; ל, if only)

4. This brief discussion of conjugational function shows that, as in vocabulary (Lesson 2), so in grammar, there is no direct or one-to-one correspondence between Biblical Hebrew and English (i.e., they are non-isomorphic). The function of a given form depends on a complex interplay of its lexical function, the genre in which it occurs, and the content of its immediate and larger contexts (perhaps especially, its relationship to the preceding clause). The verbal conjugation therefore has no "basic", "fundamental", or "central" function in the other language. This in turn implies that no word or form has a "literal" function in another language (again, especially when the languages are as varied in form and function as Biblical Hebrew and English).

## 5.3 The "Sign of the Object"

Hebrew uses a particle to point out the *definite direct object* of the verb. The particle אָת (or סכנור occurs only before definite direct objects (in Ex 34.13, the object precedes the verb).

```
יה אָשְׁלַח אָת־עֲבְדֵי אֵלֶיךְ ... ... I will send my servants to you ... (1 Kgs 20.6) ..., and their Asherahs you shall cut down (Ex 34.13)
```

## 5.4 Maqqef

A horizontal line ( ¯ ), written evenly with the top horizontal stroke of, e.g., ¬ (¬¬) can link two or more words into a single accentual unit, so that they are pronounced as though they were one form (although they are still separate "words"). This is especially common when the first consists of a single syllable, such as the sign of the object (Ex 34.13, above).

בְּל־אֵּלֶה all these בּן־אֲחִינֹעָם son of Ahinoam עַל־הָּעִיר against the city

## $5.5\ Parsing\ Verbs$

To parse is to identify the "parts" (Latin: *pars*) of a thing. Parsing verbal forms allows us to check our understanding of a form, since our ability to understand it depends on identifying or recognizing it accurately. Parsing a Hebrew verb entails identifying the following elements or "parts" (some do not yet apply):

Lexical form The radicals of the verbal root

 ${\bf Gloss(es)} \qquad \qquad {\bf One} \ {\bf or} \ {\bf more} \ {\bf of} \ {\bf the} \ {\bf glosses} \ {\bf linked} \ {\bf to} \ {\bf its} \ {\it lexical} \ {\it form}$ 

PGN The person, gender, and number of the subject form (e.g., 3fp)

Stem For now, we are studying the *qal* 

Conjugation E.g., imperfect, preterite, imperative, perfect

Prefixes There are only four possibilities for this column: the conjunction waw, the

interrogative -7 (§18.1.2), inseparable prepositions (Lesson 7), the article

(only on participles [Lesson 12])

Suffixes This refers only to the PGN of pronominal suffixes (Lesson 14; not the

PGN of the subject)

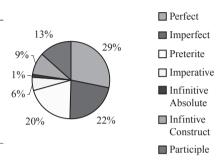
The "parsing form" at the end of this lesson may be reproduced and used throughout your studies.

#### 5.6 Frequency

The occurrence and distribution of the conjugations vary widely, the perfect and infinitive absolute being the most (29%) and least frequent (less than 1%), respectively. The conjugations are not distributed evenly through the Bible; e.g., imperatives (positive commands) are more frequent in the poetic books (Pss) than in, for example, the specifically "covenantal" books (Ex, Lv, Dt).

More than one-fifth (22%) of all verbs in Biblical Hebrew are imperfect. Together with the preterite (Lesson 6), *two-fifths of all verbal forms* (42%) use the same set of subject [PGN] affixes.

Conjugation	Occurrences	% of Total
Perfect	21032	28.4%
Imperfect	16110	21.8%
Preterite	14977	20.3%
Imperative	4270	5.8%
Infinitive Absolute	796	1.1%
Infinitive Construct	6985	9.4%
Participle	9787	13.2%
Total	73957	



## 5.7 Concepts

affix	dynamic equivalence	interlinear	parse	radical
aspect	function	maqqef	person	root
comment	functional equivalence	modification	PGN	stem
conjugation	gender	morphology	predicate	subject
context	imperfect	number	prefix	topic
diagnostic			qal	translate/translation

## $5.8\ Vocabulary$

rule, reign	משל	.59	no, not	אַל	.51
tree (sg. & coll.), wood	עץ	.60	One form with two functions:	אָת	
			the preposition <i>with</i> ; direct object marker (not translated)	ֿאֶת־	.52
voice, sound	קוֹל	.61	go down, descend	ירד	.53
(f.) breath, wind, spirit	רוּחַ	.62	utensil, tool; <sup>59</sup> container, pot	בְּלִיּ	.54
cultivated ground (trad. "field"); contrast בַּוֹרְבָּר	שָׂרֶה	.63	no, not	לא	.55
official; leader, ruler	שַׂר	.64	war, battle	מִלְחָמָה	.56
heaven(s), sky	שָׁבַּיִיִם	.65	be[come] king; reign, rule (as monarch, king)	מלך	.57
watch, guard, keep, protect	שמר	.66	place	נָקוֹם	.58

#### 5.9 Exercises

1. After learning the PGN affixes of the imperfect and the 3ms qal imperfect of משׁל, gloss these clauses in English, using the simple future, and parse the verbs.

2. After reading the "enrichment" section (below), prepare an interlinear version of these clauses and sentences, and be ready to discuss the task of representing one language by another.

2 Sam 14.16	יִשְׁמַע הַפֶּּׂלֶךְ	.a
Ps 121.7; ¬- your (m.s.)	יִשְׁמֹר אֶת־נַפְּשֶׁדְּ	.b
upon, over	הָמְשְׁלִי עַל־הָעִיר	.c
upon, over עַל	יִמְשְׁלוּ הָאֲנָשִׁים עַל־הָאָׁרֶץ	.d
David; עַל over, upon (prep.); בול all of	יִמְלֹךְ הָוִד עַל־כָּל־הָאָרֶץ	.e
בְּרִית, covenant; בְּרִית with you (m. pl.)	אֶכְרֹת בְּרִית אָתְּכֶם	.f
Ex 20.13; רצח murder	לא תִּרְצָח	.g
Ex 20.15; גנב steal	לא תְנָנב	.h
[the] voice of	יִשְׁמְעוּ הַבָּנִים וְהַבַּת אֶת־קֹל־הָאֱלֹהים	.i
בְּרִית (see "f", above)	תִּזְכְּרִי אֶת־הַבְּרִית	.j
Is 30.21; מַאַבֶּיך and your ears; מַאַבֶּיך from behind you	דָבֶר מֵאַחֲכֶיף הָשְׁלַיִּנְה דָבֶר מֵאַחֲכֶיף	.k
קרב approach, come near [be] near; אֵל to (prep.)	יִקְרָבוּ אֶל־הַמָּזְבֵּחַ	.1
שר שווי write; אֵל all of; אֵל to, unto (prep.)	תִּכְתֹב אֶת־כָּל־הַדְּבָרִים אֶל־הָעָּבֶד	.m

#### 5.10 Enrichment: Translation & the Exercises

Translation from one language [and therefore one culture] into another raises a host of questions which we will not attempt to answer. One of the foremost questions is whether the translator is primarily responsible to the original text or to the audience for which the translation is intended. Does the translation primarily face the original or the reader(s)? The answer to this question determines many of the differences between the so-called "dynamic" or "functional equivalence" versions and the more-or-less "literal" versions.

The exercises in an introductory grammar afford us an opportunity to practice recognizing grammatical forms and their function, and to check our identification and understanding by representing them in English. In other words, the goal is *not* "translation" as we often think of it—rendering or representing a passage written in one language (in this case, Biblical Hebrew) by means of a fluid passage in another language (e.g., English). Especially in later lessons, where the exercises consist of biblical passages, such "fluent" translations often merely show that we are familiar with one of the standard English versions (or that we checked our work against theirs!). In fact, without first-hand speakers to interview, no one knows Biblical Hebrew well enough to produce a "polished" or "smooth" translation without a great deal of guesswork, much of which merely reflects the "received" or traditional translation or interpretation.

Furthermore, the goal of exercises should reflect our overall reasons for studying Biblical Hebrew—that we learn to read the biblical text as carefully as possible, that we be able to understand and evaluate translational choices made by the various versions in English (and, possibly, other languages), and that we be able to evaluate the comments in published tools (commentaries, lexical aids, etc.). We are not trying to see "more deeply" into the text, but to make sure that we are actually reading the text, rather than skimming across its surface, basing our "understanding" on what it says (and does not say), rather than on what we have heard said about it.<sup>60</sup>

Therefore, your primary goal in rendering the clauses, phrases, sentences, and verses into English should be to represent what is in the Hebrew text—to prepare an "interlinear"—that will provide a basis for studying the Hebrew text and looking at other versions. Your "translation" of the exercises should, therefore, be fairly "literal", even "wooden"—it is actually a *gloss*, not a translation—rather than free and impressionistic (see the discussion of "gloss" in terms of vocabulary in Lesson 2). This does not not mean that it should be unintelligible (e.g., following Hebrew word order rather than English); your work should be well-formed English. Free and impressionistic versions are the appropriate fruit of much study and interpretation, *not* for this point in your Hebrew career.

This list of "rules" for glossing Biblical Hebrew into English are merely suggestions—feel free to use or modify them in ways that are most fruitful for the specific goals of your own studies.

- 1. Every element is verbally represented in English; every English element represents an element in the Hebrew text.
- 2. Words in English that correspond to elements of compound forms in Hebrew are linked by dashes (e.g., וֹאֹמֵר, and-he-says).
- 3. Each Hebrew lexeme is rendered by the same English lexeme (e.g., ארץ is rendered by land; by who/that, הנה by behold, and by and). 61
- 4. Synonyms are distinguished (e.g., -ל to, לי unto).
- 5. The object marker את is indicated by "[o]" or the like.
- 6. Linking words that are necessary for sensible English (e.g., relative pronoun, article, copula) are added in brackets [is], italics, or <u>underlined</u>.
- 7. Only proper names (persons, places) are capitalized.
- 8. Only two punctuation marks are used:
  - a. "!" indicates that the verb that it follows is an imperative (#16b).
  - b. "?" indicates the presence of the interrogative prefix (-\tau).
- 9. In longer passages, verse numbers are minimized (verse divisions and numbers were not original).
- 10. Rules for the construct (Lesson 9):
  - a. Words in construct are indicated by "-of" as the last element in their English word-group.
  - b. All elements of a construct are visually linked by en-dashes (i.e., the-house-of-the-king).
  - c. Words that are construct to a definite form are represented with the definite article "the".
- 11. Verbs are rendered as "he" and "she" for 3ms and 3fs, respectively, regardless of the "gender" of their subject in English, e.g., *and-[o] the-city she-was-captured*.
- 12. The translation of *hifil* verb forms (Lesson 20) includes the word "cause" if the form is causative.
- 13. Verbal forms are rendered as consistently as possible:
  - a. imperfects as future: *I-will-[future*]
  - b. preterites as past: and-she-[past];
  - c. imperatives are immediately followed by an exclamation point (e.g., Go! to the land ...).
- 60. This is not meant to denigrate the use of commentaries and other exegetical tools, but merely to suggest that if our primary obligation is to the text, we ought to be sure that our primary interaction is *with the text*.
  - 61. The latter is not "who" or "that", but the combined form "who/that".

52 Biblical Hebrew

These rules probably sound great—after all, don't we want to get as "close" to the original as possible? Here's the result for Jonah 1.1–3:

:וְהָי דְבַר־יהוה אֶל־יוֹנָה בֶּן־אֲמִתַּי לֵאמֹר:

And-he-was the-word-of Yhwh unto Jonah the-son-of Amittai to-say

:יַבֶּלְתָה רָעָתָם לְפָּנִיי פִּי־עָלְתָה רָעָתָם לְפָּנָיי פִּי־עָלְתָה רָעָתָם לְפָּנָיי 2

Rise! Go! unto Nineveh the-city the-great and-call against-her for she-has-gone-up their-evil before-me

3 נַיַּקָם יוֹנָה לִבְרֹחַ תַּשִּׁישָׁה מָלִּפְנֵי יהוה וַיִּרֶד יָפוֹ וַיִּמְצָא אָנָיָה בָּאָה תַּרְשִׁישׁ

 $\label{thm:condition} And \mbox{-he-rose Jonah to-flee Tarshish-ward from-before Yhwh and \mbox{-he-went-down Joppa and-he-found ship going Tarshish}$ 

נַיָּתֵן שָּׁכָרָה נַיֵּרֶד בָּה לָבוֹא עִמַהֶם תַּרְשִׁישַׁה מִלְפִנִי יהוה:

And-he-gave her-fare and-he-went-down in-her to-go with-them Tarshish-ward from-before  $Y_{\rm HWH}$ 

Carefully following the rules yields a text that is neither Hebrew nor English ("Heblish"?); if it communicates meaning to anyone, he or she will *already know Hebrew* and so can reconstruct the Hebrew text behind our "translation".

Although we might think that such a version demonstrates our knowledge of Hebrew and our faithfulness to the Hebrew text, it actually shows that we don't understand how language works. The first priority of any attempt to communicate is *to communicate*, and this rendering of Jonah communicates little. Since most users of this grammar know the story of Jonah, as well as English, we can figure out what is going on in the "Heblish Version", even though it is not normal English. In order to test our understanding of Hebrew, therefore, we need to render the Hebrew text into "good"—or at least "normal"—English (since it was written, as far as we know, in "good" ["normal"] Hebrew). For example:

YHWH's word came to Jonah son of Amittai, saying, "Get up and go to the great city of Nineveh, and call out against her that<sup>62</sup> their wickedness has come up into my presence."

But Jonah rose to flee to Tarshish away from Yhwh's presence. He went down to Joppa, found a ship going to Tarshish, paid its fare, and went down into it to go with them to Tarshish away from Yhwh's presence. (Jonah 1.1–4)

Whether or not this is the best possible translation of these verses into English is beside the point at the moment. It certainly *communicates* more to the reader than the "inter-linear" version, and so—from that point alone—is more "successful".

<sup>62.</sup> Ambiguities are one of the delights of translation. In this case, the word כָּי can introduce either the reason for Jonah's mission ("since", "because", "for"), or the content of his message ("that").

# Parsing Form

	Parsing Form								
Lexical Form	Gloss	P/G/N	Stem	Conjugation	Prefix	Pronominal Suffix	Key		
							Lexical Form: the vocabulary form of the word		
							Gloss: of the lexical form		
							<b>P/G/N:</b> person (1,2,3), gender (m, f), & number (s, p)		
							Stem: qal (Q), qal passive (Qp), nifal (N), piel (D), pual (Dp), hitpael (Dt), hifil (H), hofal (Hp)		
							Conjugation: perfect (P), imperfect (F), preterite (Pr), imperative (V), cohortative (C), jussive (J), participle (Ptc), infinitive construct (NC), or infinitive absolute (NA)		
							Prefix: The conjunction, article, [prefixed] preposition, & interrogative —h are the only possibilities for this column)		
							Pronominal suffix: P/G/N of pronominal suffix		
							N.B.: The last two columns (prefixes, pronominal suffixes) are only used if these elements are present. Lexical form, gloss, stem, & conjugation are required for all verbal forms. Infinitives have no P/G/N.		
							-		

# Lesson 6

## THE PRETERITE

Languages tend to use one particular verbal conjugation for the "main sequence" of events in a story ("narrative"). In Biblical Hebrew that form is the *preterite* (which means "past"), the conjugation that identifies the main sequence of events in a biblical narrative. <sup>63</sup> In telling a story, English uses the simple past for the sequence of events, as in this example (the preterites are in *italics*).

George *walked* toward the cliff, wondering what had happened to his friends. Standing on the edge, he *gazed* down its face, looking for some sign of them, but no one was there. He *sighed*, *put* his hands to his mouth, and *shouted* yet again. There was still no answer, but then something far below him *moved* on the face of the cliff.

The main storyline consists of five events: George walked, gazed, sighed, put, and shouted, and something moved. The other verbal forms ("wondering", "had happened", "standing", "looking", and "was"), also identify events (or non-events), but do not describe the *next event* on the storyline. Both "wondering" and "standing" tell us that George was doing two things at the same time (wondering as he walked; standing as he gazed). "Looking for" modifies "gazed", narrowing its focus (no pun intended) to tell us that George was not merely admiring the scenery. The three verbs "sighed", "put", and "shouted" identify a sequence of actions (and perhaps, by their close proximity, suggest that they were executed rapidly and without interruption). The form "had happened"—an example of the English "past perfect"—refers to something that occurred before George walked toward the cliff. Both occurrences of "was" are negated ("no one", "no answer")—they are examples of *irrealis*, giving the reader information about something that did not occur.

It may be helpful to think of a story as made up of a number of *threads*, <sup>65</sup> each of which keeps track of a certain type of information. The thread provided by pronouns is obvious in the sentences above: "his", "he", and "him" enable the narrator to refer to George without repeating his name (just as "them" refers back to "his friends"). <sup>66</sup> Another thread is the simple past tense that outlines the story (George walked, gazed, sighed, put, and shouted, and [then] something moved).

```
... בְּיָרֶץ הְעֶבֶּר And the servant ran ... (Gn 24.17a)
... בְּיֹאִינִי And he said, "Let me swallow ..." (Gn 24.17b)
... בוֹאמֵר שׁתָה הַנְמִיאִינִי And he said, "Drink ..." (Gn 24.18a)
```

- 63. Although the existence of a preterite "conjugation" in Biblical Hebrew is debated, this grammar uses the term to refer to the past narrative *function* of these verbs, rather than to their form, since this form and function are so closely related in Biblical Hebrew (avoiding the debate about the existence of the preterite as a morphological class).
- 64. Of course, the narrator decides how to express this simultaneous action. How would the story change if it read "Walking toward the cliff, George wondered ..." In this case, "wondered" is the main narrative verb (preterite), modified by "walking". The biblical narrators made the same choices, as we shall see.
  - 65. This is not the same as the literary term "narrative thread", which refers to a story's basic plot.
  - 66. Pronouns have a similar function in Biblical Hebrew (see §13.1.2).

The preterite (= "past") in Biblical Hebrew (also called "wayyiqtol"<sup>67</sup>) is also a thread—a cohesive device that links an event to the preceding event. The preterite in Biblical Hebrew thus has the same function as the italicized verbs in the "story" (above)—it tells the reader that the event that it describes was the next event in the story (see §6.10).

Verbal PGN is a cohesive device in Biblical Hebrew that enables us to track verbal subjects. In Gn 24.17, for example, the second verb יַלְּאָבֶּוֹר, and he said, is 3ms. Since it has no expressed subject, and has the same PGN as the preceding verb, they have the same subject, but מול מול and she said, is 3fs, which tells us that Rebecca (already introduced in the story) answered the servant's request. Furthermore, since they are described by three consecutive preterites, readers will assume that these events are consecutive and consequentially related.<sup>68</sup>

#### 6.1 *Form*

The PGN afffixes of the preterite are the same as those of the imperfect. The only difference between their forms is that the preterite is always preceded by waw followed by patah with a dageš forte in the PGN prefix (this is sometimes called the "pointing of the article" ( 1), since it has the same vowel and doubling), so that the PGN prefix is doubled by the dageš forte (except the guttural -N [1cs: "I"]). The result of this combination of the conjunction, pointing, and prefix is the following set of subject affixes, which is unique to the preterite (cf. the PGN prefixes of the imperfect, §5.2.1).

Person	Gender	Sin	gular	Plur	al	
1st	Common	- %]	$I \dots$	- 11	We	
2nd	Masc.	- พิ	You	ា - ភាฏ	3.7	
	Fem.	וַת - וַי	— 10 <i>u</i>	ַ וַתּ - נָה	– You	
3rd	Masc.	ַרָּל -	$He/It \dots$	וַר - וּ	— They	
	Fem.	- הַוַ	$She/It \dots$	וַתּ - נָה		

- 1. Apart from the prefixed waw and dages forte the forms of the preterite are identical to those of the imperfect.
- 2. Every form that begins with waw followed by a letter with dages (or waw + qamesi followed by 'alef') is preterite.

# 6.1.1 The gal preterite of משל

Person	Gender	S	ingular		Plural	
<b>1</b> st	Common	רָאֶּמְשׁל	I ruled/reigned	רַנְּבְיִשׁל	We ruled/reigned	
2nd	Masc.	וַתִּבְּוֹשׁל	77 7 1/ .	וַתְּבְּוֹשְׁלֹוּ		
	Fem.	וַתִּבְּוֹשְׁלִי	You ruled/etc.	וַתִּבְישׁלְנָה	You ruled/etc.	
3rd -	Masc.	וַיִּבְּוֹשׁל	He ruled	וַיִּבְוֹשְׁלֹר		
	Fem.	וַתִּמְשׁל	She ruled	וַתִּמְשֹׁלְנָה	They ruled	

- 67. The term "wayyiqtol" transliterates the 3ms form of the qal preterite of the verb בְּלֵל (בַּיְלֵל). This conjugation is also called "imperfect plus waw-consecutive" and "imperfect plus waw-conversive", which reflect views that the waw either "converted" the function of the imperfect from present-future to narrative, or showed that its event was "consecutive to" or "consequent upon" the preceding event. All of these terms are used by various authors and resources.
- 68. Other cohesive devices are temporal and locative expressions (e.g., אָּ, "then", בּיּוֹם, "today"; בּיִּלֹם, "there, in that place").

1. Note the difference in form (the vowel under the conjunction) and function between the imperfect (Dt 10.2) and preterite (Jr 32.10) of the same verb:

 $and\ I\ will\ write\ on\ the\ tablets\ the\ words$  מול  $(Dt\ 10.2);\ 1cs\ Q\ F\ +w$  and  $I\ wrote\ in\ the\ document\ (Jr\ 32.10);\ 1cs\ Q\ Pr$ 

2. When the verbal PGN is 1cs ("I"), with the guttural prefix **x**, the *waw* is followed by *qameṣ*, and there is no *dageš forte* in the **x**, since it is a guttural, and so does not double (cf. Jr 32.10, above):

ואשלח את־משה ואת־אהרן and I sent Moses and Aaron ... (Jos 24.5); 1cs Q Pr

3. As with the imperfect, preterites of II- and III-guttural and III- $\aleph$  verbal roots<sup>69</sup> have an a-vowel after the second radical instead of *holem*.

קרא לך בְּשְּמֶךְ and I called you by your name (Is 44.4). 1cs Q Pr
And David heard and sent Joab (2 Sam 10.7) 3ms Q Pr (both)

4. Because only four consonants function as prefixes in the preterite, all preterites begin in one of six ways—there are no exceptions—regardless of the vowel following the prefix.

- %] - %]	1cs preterite: $I$	- 31	1cp preterite: we
	2ms/2fs/3fs preterite: you, she	רה -	9
- <b>1</b> 1	2/3fp preterite: they	- יָיַ	3ms/p preterite: he, they

N.B.: In parsing the preterite, there is no need to specify the conjunction in the "prefix" column, since the term "preterite" assumes the prefixed waw. Your teacher may want you to spell this out.

Lemma	Lexical Form	Gloss	P/G/N	Stem	Conjugation	Prefix
רַיִּבְזשׁל	משל	rule, reign	3ms	Q	Pr	

### 6.2 I-N Verbal Roots

- 69. On this terminology, see §6.2 (below).
- 70. There are a few examples of preterites without prefixed waw.
- 71. The Roman numeral "I" refers to the position of the 'alef as the first radical of the verbal root. The same pattern can also refer to the second (II) and third (III) letters in the verbal root. These terms (I-, II-, III-) will be used without further comment.
- 72. Other verbal roots begin with  $\aleph$ , but their forms follow the pattern of the "guttural" verbal roots (Lesson 22).

Verbal Root	Gloss	Occurrences
אמר	say, speak	5000+
אכל	eat, consume, devour	827x
אבד	perish; stray	191x
אפה	bake, cook	54x
אבה	desire, be willing, agree	25x

1. Their prefix vowel in QF and Pr is holem; there is no šewa under the N, which is silent.

נאכל	$We\ [shall]\ eat$	$1\mathrm{cp} \; Q \; F$
וַתֹּאמֶר	You/She said	2ms/3fs Q Pr
וַיּאכִּזרוּ	They said	3mp $Q$ $P$ r
נאבד	We [shall] perish	$1 \mathrm{cp} \ \mathrm{Q} \ \mathrm{F}$

2. In 1cs qal imperfect and preterite the 1cs prefix ( $\aleph$ ) assimilates with the first radical, so that only one  $\aleph$  is written:

3. The main reason for introducing this set of verbal roots at this point is so that we can use in the exercises. Here is its paradigm for the qal preterite:<sup>73</sup>

Person	Gender	Sing	gular	Plural	
1	Common	וָאֹבַזר	I said	וַנֿאמֶר	We said
2	Masc.	וַתֹאמֶר	- You said	וַתֹּאמְירוּ	You said
	Fem.	וַתֹּאנְזְרִי	- Iou saia	וַתֹּאמַרְנָה	
	Masc.	וַיּֿאמֶר	He said	וַיּאכִזרוּ	They said
3	Fem.	וַתאמֶר	She said	וַתאמַרנָה	They said

N.B.: אמר is so frequent that the clause יהוה  $Y_HWH$  said represents one-half of one percent of all the words in Biblical Hebrew (יַּאמֶר alone occurs nearly 2000 times).

The introduction to this chapter said that the preterite identifies the main storyline of the narrative; this is its main function, but it also has other—much less frequent—functions.

#### 6.3.1 Narrative "backbone"

The preterite describes a series of events in the main flow of a narrative (also called the "main sequence" or "backbone" of the narrative). Preterites are usually translated with the simple past. Each preterite always begins its clause, so that the string of preterites describes the string of past events (see also the examples above) [all of the verbs in these examples are Q Pr]:

73. The paradigm for the qal imperfect of אמר is nearly identical to this paradigm of its preterite.

```
and they proclaimed a fast and put on sackcloth (Jonah 3.5) בְּיִּכְרְאוֹ־צוֹם וַיִּלְבְּשׁוּ שַׂקִּים and the king swore [an oath] and said ... (1 Kg 1.29) ... בְּשִּׁבְּעֹ הַמֶּעֶׁךְ נַיּאמָר הַמוּלֵם בַּסֵפֶּר נָאָּחְתֹם and I wrote in the document, and I sealed [it], ... and I weighed the silver with scales (Jr 32.10).
```

Tracing the string of preterites in Gn 1 reveals the prominence of divine speech in creation (these are only the last few verses of the creation story):

```
... ביֹאכֶּור אֱלֹהִים and God said ... (Gn 1.26)
... ביִּבְרָא אֱלֹהִים אֱת־הָאָרָם and God created human beings, ... (Gn 1.27)
and God created human beings, ... (Gn 1.27)
and God blessed them
and God said to them (Gn 1.28b)
... ביֹאכֶּור לְהָהַם אֱלֹהִים
and God said ... (Gn 1.29)
and God saw everything ... (Gn 1.30)
```

Calling the "preterite chain" the narrative "backbone" does not mean that events described by preterites are the only events—or even "essential" or most important events—of the story. <sup>74</sup> It *does* mean that in the narrator's mind, the events described by these verbs comprise the main sequence, or flow, of the narrative. As you might expect from its function, the preterite is far more common in books that are largely narrative (e.g., Gn, 1–2 Sam, Est) than in books that are mainly covenantal (e.g., Lv, Dt) or poetic (e.g., Jb, Pss, Pr, SS). In 1 Sam 3.4–5, the string of preterites outlines a series of events (the speeches introduced by "[and] he said" are brief):<sup>75</sup>

```
יַּהְרָא יְהוָה אֶל־שְׁמֵוּאֵל Yhwh called Samuel
: יַּהְרָא יְהוָה הְנֵנִי and he said, "Here I am!" (1 Sam 3.4)

He ran to Eli

and he said, "Here I am, because ..."

But he said, "I did not call ..."

אביר לא־קרָאתִי So he went

ביִּשְׁבָּב:

and he lay down (1 Sam 3.5).
```

This string of preterites extends (with interruptions, see §6.6, §6.10) through the rest of the chapter (and the rest of Samuel<sup>76</sup>). When first reading a biblical narrative, a helpful first step is to identify the preterites, since they normally yield the [bare] outline of the story (see Lesson 25).

## 6.3.2 Narrative Summary

Although each preterite in a string usually describes the next event in a series, a preterite may also summarize an entire sequence of events, usually at the end of a larger discourse. This function can be recognized by *content* of the preterite clauses, and the relationship between the events that they describe. "God humbled" (Jg 4.23) summarizes the events of Jg 4.13–22, whereas the next preterite (4.24) describes a further event that had begun on the same day.

<sup>74.</sup> For example, in any story, *what* is said is as important as *that* something was said (e.g., the content of the initial divine speech (Gn 1.26) is crucial, although its content is not "on" the storyline).

<sup>75.</sup> Note the context-dependent renderings (or non-rendering) of the initial waw.

<sup>76.</sup> The books of 1-2 Samuel, 1-2 Kings, 1-2 Chronicles, and Ezra-Nehemiah each form a single book in the Hebrew Bible.

60 Biblical Hebrew

יַּכְנַע אֱלֹהִים בַּיּוֹם הַהוּא אֵת יָבִין מֶּלֶּדְ־כְּנָעֵן So on that day, God humbled Jabin king of Canaan before the sons of Israel (Jg 4.23), and the hand of the sons of Israel grew continually harsher against Jabin king of Canaan until they [had] destroyed Jabin king of Canaan (Jg 4.24).

# $6.3.3\ Past\ Perfect$

A preterite can apparently refer to an event that took place before the previous event. This function is discernable only from context. Although YHWH might be repeating himself, in the context, Ex 4.19 seems to refer back to 4.11–12; it seems unlikely that Laban interrupted Jacob and Leah's wedding night (Gn 29.24).

אני יהוה אָל־מֹשֶׁה Now Yhwh had said to Moses ... (Ex 4.19) איני אָמֶר יהוה אָל־מֹשֶׁה Now Laban had given her Zilpah his maid— קלאָה בְתוֹ שִׁפְחָהוֹ (Gn 29.24)

## 6.3.4 Compound Reference

Consecutive preterites can describe a single event. In Ru 1.9 and 14, the three women wept aloud ("lifted their voices and wept"), which we might call "compound" or "multiple" reference:

And they lifted their voices and wept (Ru 1.9) וּמְשֵּאנָה קוֹלָן וַתְּבְּכִּינָה And they called to Lot and said ... (Gn 19.5)

#### 6.4 Word Order

Although there is some variety in the order of elements in preterite clauses, *every preterite begins a new clause* (as the above examples illustrate), which can be called a "preterite clause". *Nothing*—adverb, subject, object, negative, prepositional phrase—precedes the preterite. After the preterite the order is generally **subject—object**(s) (direct or indirect); **adverbial** expressions are usually clause- or sentence-final. This structure of main narrative clauses is the main reason that Hebrew is often referred to as a **V-S-O** (verb-subject-object) language.

#### 6.5 The Imperfect & Preterite

The imperfect and preterite together "cover" all of the verbal "tenses" and many of the verbal "moods" used in English:

Imperfect (contextual)	Present
	Future
	Modal (may/might, should, ought, etc.)
Preterite	Past Narrative (the main line of events)

- 1. They do not directly correspond to what we think of as "tenses", "moods", or "aspects", since their function depends on the type of material—the *genre*—within which they occur, so that this chart applies primarily to their function in *narrative*, not to their use in poetry, legal or instructional materials, or other genres.
- 2. The imperfect can also be preceded by the conjunction waw, which means that you will need to distinguish these forms from the preterite; the clue is the pointing under the waw:

```
conjunction + 3ms Q imperfect (present/future) and he shall rule conjunction + 3ms Q preterite (narrative past) and he ruled conjunction + 1cs Q imperfect (present/future) and I shall rule conjunction + 1ms Q preterite (narrative past) and I ruled
```

## 6.6 Disjunctive Clauses (HBI §3.2.2)

Since the preterite names consecutive narrative events, other information (e.g., flashbacks, contemporaneous action) is contained in clauses that begin with waw followed by "something-other-than-averb". This information is often parenthetic, adding information to the narrative about a character or circumstance that the reader needs to understand the story. It may also contrast two characters or their circumstances, or introduce a new character to the story, or describe something that did not happen (a negative clause).

Disjunctive clauses in narrative may be non-verbal, have a perfect or a participle as predicate, or an imperfect with a modifying adverb. Genesis 12.6b, for example, heightens God's promise in the next clause (12.7) by telling the reader that the promised land was not uninhabited:

```
:וְהַכְּנַעֲנִי אָז בָּאָרֶץ (now the Canaanites were then in the land) (Gn 12.6b) י... to your seed I shall give this land." (Gn 12.7)
```

The syntax of the disjunctive clause (w + subject ["the Canaanites"]] means that this is not the next event in the story (the Canaanites were [already] in the land), but it contains information crucial to the story.

Furthermore, the disjunctive syntax of this clause derives from—and is determined by—its function in the story; the word order is not merely another way of saying "the same thing". In other words, a disjunctive clause is a signal that its contents do *not* describe the next event in the story (whether it is a positive or negative statement). Furthermore their syntax does not *of itself* indicate the function of a disjunctive clause; it merely indicates its non-sequentiality. [See §6.11.]

## 6.7 Frequency

About one-fifth (20%) of all verbal forms in the Bible are preterites, but this frequency is much higher in narrative than in poetry. In Genesis (for example) more than two-fifths of all verbs are preterite, but in the Song of Songs less than one percent are preterite.

## 6.8 Concepts

clause	disjunctive [clause]	narrative	perfect	VSO
waw-consecutive	flashback	narrative backbone	pluperfect	wayyiqtol
waw-conversive	genre	parenthetic information	preterite	word order
diagnostic(s)				

# 6.9 Vocabulary

bread, food	בָּחֶם לֶחֶם	.75	enemy	אויב	.67
wilderness (uncultivated or "unclaimed" land)	בִּרְבָּר	.76	(I) also, even, all the more (cj.) (II) nose, nostril; anger (n.)	ቫጅ	.68
clan, extended family (smaller than a tribe)	מִשְׁפָּחָה	.77	covenant, treaty, agreement	בְּרִית	.69
serve (cf. נֶּבֶּרֶ)	עָבַד	.78	flesh, meat; humanity (as "flesh")	בָּשָׂר	.70
time (i.e., a particular moment)	עת	.79	month, new moon	הֹרֶשׁ	.71
do something [good or bad] for/to [someone] (trad. "visit")	פָּקד	.80	be[come] strong; sieze, grasp, hold onto	لأآط	.72
flock (sheep, goats)	צאן	.81	evening	עֶּׁרֶב	.73
$approach, come/draw\ near$	קָרַב	.82	cut [off]; with בְּרִית as object, make a treaty	בָּרַת	.74

## 6.10 Exercises

1. After studying the PGN affixes of the preterite and the 3ms qal preterite of משל, represent these clauses in English using the simple past ("He said") for the preterite and simple future ("He will say") for the imperfect. Parse the verbs.

וַיִּמְלֹדְ שָׁאוּל	.g	וְתִכְרְתִי	.d	וַתִּבְיִשְׁלוּ	.a
וְיִבְּזִלְכוּ	.h	וַתִּכְרְתִי	.e	רָאֶשְׁכַוע	.b
וַתִּקְרבִי	.i	וַתִשְׁבֹּוֹרְנָה	.f	וַיִּשִׁלְחוּ	.c

2. Gloss these clauses and sentences in English, parsing the verbal forms. Remember that the purpose of the exercises is primarily to understand why the text means what it does.

2 Kgs 20.8; אֵל to; Hezekiah; Isaiah	.a וַיֹּאמֶר חִזְקְיָהוּ אֶל־יִשׁעְיָהוּ
Gn 21.27; שֵׁנֵיהֶם they both [the two of them]	b. וַיִּכְרְתוּ שָׁנֵיהֶם בְּרִית:
Jg 12.7; ພັພູ່ six; Jephthah; Israel	c. וַיִּשְׁפֹּט יִפְּתָּח אֶת־יִשְׂרָאֵל שֵׁשׁ שָׁנִים
2 Sam 20.22; אין head of; בן son of; Sheba, Bichri	d. וַיִּכְרְתוּ אֶת־רֹאשׁ שֶּׁבַע בֶּן־בִּכְרִי
Ex 6.5; זכר remember; בְּרִיתִי my [final ' -] covenant	e. וָאֶזְפֿר אֶת־בְּרִיתִי: <sup>77</sup>
2 Sam 11.3; - לְּלֵי for the; שוֹר seek; David	וַיִּשְׁלַח דָּוָד וַיִּדְרשׁ לָאִשָּׁה וַיֹּאמֶר
Jg 2.5; ¤♥ there, in that place	g. וַיִּזְבְּחוּ־שֶׁם לֵיהוָה:
$\operatorname{Jg} 2.2;$ יוֹשֶׁב you (mp); יוֹשֶׁב inhabitant (ms Q Ptc); אָרֶץ this (modifies אֶרֶץ)	וּ וְאַתֶּם לֹא־תִכְּרְתוּ בְרִית לְיוֹשְׁבֵי הָאָרֶץ הַוֹּאת.h
2 Kgs 24.6; שבקיו lie down, sleep; שבקיו with; אַבקיו his fathers; אבקיו his son; Jehoiakim, Jehoiachin	i וַיִּשְׁפַב יְהוֹיָקִים עִם־אֲבֹתָיו וַיִּמְלֹדְ יְהוֹיָכִין בְּנוֹ

<sup>77.</sup> The two "diamonds" mark the end of a biblical verse (sof pasuq, "end of pasuq").

```
Ps 59.1; בְּיִשְׁמְרוּ אֶת־הַבַּיִת לַהְמִיתוֹ , to kill him (put him to death) בַּיִּשְׁמְרוּ אֶת־הַבַּיִת לַהְמִיתוֹ .i <math>Jg 20.27; שׁאל ask; - \varphi often introduces the object of בְּיִייִשְּׂרָאֵל בַּיהוָה sons of Jg 9.18; הרג kill (Q Pr; the guttural (ה) affects בַּיִיוֹ אֶת־בָּנָיוֹ his sons .l
```

# 6.11 Enrichment: Narrative Backbone (& Ancillary Information)

Tracing preterite and disjunctive clauses in a narrative reveals its skeleton (the preterites) and information that the author considered "ancillary" to the storyline (disjunctive clauses). In 1 Samuel 3, for example (next page), the first three verses contain seven disjunctive clauses and two secondary (parallel) clauses, which together set the stage (or background) for the rest of the story (disjunctive clauses are in *italics*):

```
Now the young man Samuel was serving YHWH in
                                                      והנער שמואל משרת את־יהוה לפני עלי 1a
Eli's presence,
                                                              וּדְבַר־יהוה הָיָה יָקָר בַּיָּמִים הָהֵם b
but Yhwh's word was rare in those days—
no vision was breaking through. [parallel clause]
                                                                                c אין חַזוֹן נִפְּרָץ:
                                                                               ניהי ביום ההוא 2a
Then one day
                                                                             ועלי שכב במקמו b
when Eli was sleeping in his place
                                                                             רות בהות נעינו החלו כהות c
(now his eyes had begun to be dim-
                                                                              d לא יוכל לראות:
he could not see), [parallel clause]
                                                                        ונר אלהים טֵרֵם יִכְבֵּה 3a
and the lamp of God had not yet gone out,
                                                                    ושמואל שכב בהיכל יהוה
and Samuel was sleeping in YHWH's temple, where
the ark of God was,
```

Following these introductory—scene-setting—disjunctive clauses, the *events* of the specific story begin with the preterites in verse 4 (preterites are in **bold**):

```
לישְמוּאֵל 4a וַיִּקְרָא יהוה אֵל־שָׁמוּאֵל
Yhwh summoned Samuel
                                                                                           b ויאמר הנני:
and he said, "Here I am".
                                                                                         וירץ אל־עלי 5a
And he ran to Eli
                                                                             לי בי־קראת לי b
and he said, "Here I am, for you called me."
                                                                         ביאמר לא־קראתי שוב שכב c
But he said, "I did not call. Go back to sleep."
So he went and he lay down.
                                                                         ניּפֶף יהוה קרא עוֹד שְׁמוּאֵל 6a
ניָקם שְׁמוּאֵל
ניָלֶך אֶל־עֵלִי
ניֵלֶך אֶל-עַלִי
And YHWH called Samuel again,
And [so] Samuel got up,
[and he] went to Eli,
                                                                             לי הַנְנִי כִּי־קֶרָאתָ לִי d
and he said, "Here I am, for you called me."
But he said, "I didn't call, my son. Go back to sleep."
                                                                     פ וַיֹּאמֶר לֹא־קרַאתִי בְנִי שוּב שְׁכַב e
```

Calling the information in verses 1–3 "background" does not mean that this is unimportant or non-essential to the story. It does mean, on the other hand, that these clauses "set the stage" for the sequential events, which begin in verse 4.

After Samuel goes twice to Eli the author finally explains why Samuel did not recognize YHWH's voice, setting off his explanation syntactically in a disjunctive clause (waw + noun):

```
(Now Samuel did not yet know Yhwh, הוֹבֶע אֶת־יהוֹה פֿער אָרוּ וְבַע אֶת־יהוֹה אַ מִרְטַ יְבַע אֶת־יהוֹה פֿער מוֹנִלְה אֶלִיו דְבַר־יהוֹה: 7a nor had Yhwh's word yet been revealed to him)
```

The author used disjunctive clauses (w + a noun ["Samuel"] (7a) and w + adverb ["not yet"] (7b)), to tell readers that these clauses will describe events or situations that do **not** follow **sequentially** the events just described (see §6.6 (above)). Furthermore, because these statements are negative, they "describe" *non-events* (*irrealis*), or things that did not happen and which therefore are not (and cannot be) part of the storyline (since they hadn't yet occurred), but their information is crucial to the reader's understanding of the sequence of events in the story. They answer a question that would probably occur to most readers, namely, how Samuel could be serving Yhwh (3.1) and not recognize his voice. Having given the reader this needed information, the preterite chain then resumes the narration of the sequence of events:

And Yhwh again called Samuel a third time

and he got up and he went to Eli

and he said, "Here I am, because you called me"

and Eli discerned that Yhwh was calling the young man.

And Eli said to Samuel ...

8a

8b

8c

8c

8d

8d

# Lesson 7

# Nominal Modification (II): Prepositions

Prepositions precede (are *pre-positioned* to) other words in order to show their *function* or *rôle* in the clause or phrase. In English, for example, the difference in function between "George went *to* the store" and "George went *from* the store" is determined by the prepositions "to" and "from", which indicate which way George went relative to the store. Prepositions thus modify a noun's *syntagmatic function*, rather than its reference (which is modified by the article (§4.3), construct (Lesson 8), adjectives and the relative particle (Lesson 11). Prepositions in Biblical Hebrew do not affect the form of the word that they modify (remember, there are no "case endings" in Hebrew). There are three types of prepositions in Biblical Hebrew:

- 1. *inseparable*—the prepositions -2, -2, and -5 are always prefixed to the word that they modify (like the conjunction -1)
- 2. separable—the preposition מָן may be either separate from or prefixed to the word that it modifies
- 3. *separate*—most prepositions in Biblical Hebrew are separate words (as are prepositions in English)

## 7.1 The Inseparable Prepositions

The prepositions  $\neg \exists$  (in, with, against),  $\neg \exists$  (like, as, according to, about [approximately]), and  $\neg \exists$  (to, for, at, belonging to), are always prefixed to the word that they govern, becoming the first syllable in the word (cf. the conjunction  $\neg \exists$ ).

1. If the word is anarthrous, the preposition is prefixed using vocal  $\check{s}ewa$  (but if the first vowel in the word is  $\check{s}ewa$ , they use hireq).

$a\ house$	בַּיִת	בִּבַיִת	in a house
$a\ king$	טָּלֶךְ	בְּנֶילֶךְ	like a king
$a\ woman$	אִשֶּׁה	לְאִשֶּׁה	to/for a woman
garments	בנדים	בבנדים	in/with garments
young men	נערים	כנערים	like young men

2. The first letter of a word that begins with a  $b^e gad - k^e fat$  letter loses  $dage\check{s}$  lene, since the preposition is followed by a [half-] vowel:

3. If the first letter of the word has a *hatef*-vowel, the preposition uses the full vowel that matches the half-vowel:

$$an \ ark/box$$
 אַרוֹן  $a \ box$  ("in the box" = בַּאַרוֹן (בְּאַרוֹן  $a \ box$ ) אויל  $a \ fool$  to  $a \ fool$ 

4. When they are added to an *articular* word, these three prepositions *replace* the -¬¬ of the article, but *not* its pointing (hence the importance of being able to recognize the article's pointing). These three are the *only* prefixes that replace the -¬¬ of the article:

	A	rticular		Aı	narthrous
the house	הַבַּיִת	בַבַּיִת	in the house	בִּבַיִת	in a house
$the\ son$	הַבֵּן	בֿבֿן	like the son	ַ בָּבֵן	like a son
$the\ woman$	הָאִשָּׁה	לָאִשָּׁה	$\it to/for\ the\ woman$	לאשה	$to/for\ a\ woman$

5. When they are added to the name and titles of God (below), their vowel is sere (with אלהים) or patah (with יהוה and יהוה):

God	אֱלהִים	לאלהים	$for\ God$
$\mathbf{Y}_{\mathrm{HWH}}$	יהוה	בַיהוה	in Yhwh
$the\ Lord$	אַדֹני	לַאדֹנֵי	$for/to\ the\ Lord$

6. When the *conjunction* is prefixed to a word with an inseparable preposition (-ב -ב -כ), it is simply added in front of the preposition (-ב and -ב will lack *dageš lene*):

- 7. The prepositions (c. 20,000x) and (c. 15,700x) account for well more than half of all prepositions in Biblical Hebrew. There are several reasons for their frequency:
  - a. -5 often indicates an [indirect] object, much like English "to" or "for":

b. The preposition -5 is also one of several ways in which Biblical Hebrew indicates *possession*; the -5 is prefixed to the "owner". The context determines whether the syntagm corresponds to a phrase "an X of Y" ("Y's X") or clause ("Y has/had an X"). This is how Hebrew shows that the owner is a particular person, and implies that he or she has more than one:

נָבִיא לַיהוה	a prophet of $\mathit{YhWH}$ (1 Kgs 18.22); (implication: Yhwh has more than one prophet)
בִּזְיְבזוֹר לְדָוִד	a psalm of David (Ps 3.1); (implication: David wrote more than one psalm)
וּלְרבְקָה אָח	Now Rebekkah <i>had</i> a brother (Gn 24.29); (implication: Rebekkah had more than one brother)

- c. The preposition -> frequently shows purpose or result, much like English "to", in the sense of "in order to" or "so that" (Lesson 16).
- d. The preposition -\(\sigma\) has a wide range of functions, as its glosses suggest (e.g., *in*, *with*, *by*, *on*, *against*), and is also used to form temporal clauses (as is the preposition -\(\sigma\); Lesson 16).

## 7.2 The Separable Preposition (מַוֹּרָ)

1. The preposition לָּקְ, "from", can be prefixed to its noun, or written as a separate word. When separate, it is usually linked to the word that it governs with maqqef:

$a\ house$	בַית	בָּיָת	$from\ a\ house$
$the\ son$	הַבֶּן	מְןֹ־הַבֵּן	$from\ the\ son$
the woman	האשה	מן־האשה	from the woman

2. Like the inseparable prepositions (-ב, -ב, -ב, -ב), ווא is often joined to the word that it governs, becoming its first syllable. When this happens, the nun of מן assimilates completely to the first letter, which therefore doubles, so that the nun shows up only as a dages forte in the first letter. This assimilation is called nunnation. In the first example, \*minbáyit > mibbáyit (\* means that the form is hypothetical; > means "developed into").

$a\ house$	בַּיִת	מִבַּיִת	from a house
a son	ڌڙ	מִבֵּן	$from \ a \ son$
a king	בולד	ממלך	from a king

3. This means that we now know three causes of doubled letters:

The word's spelling: מְּשֶׁה a woman/wife
The article: מְבֶּבְ the son
Nunnation: קְבָּבְ from a king

N.B.: You should **always ask why a letter is doubled**, since this often helps identify the word's lexical form, or distinguish the elements of a "compound word" (below).

4. Since  $re\check{s}$  and the gutturals  $(\aleph, \pi, \pi, \varpi)$  do not double, appears as -i (remember that the i/e vowels are closely related) when it is joined to a word beginning with one of these letters:

a woman מֵאְשָׁה אִשָּׁה from a woman a city בֵועִיר עִיר from a city a land בַוּאָרֵץ אָרֵץ from a land

5. Since מֹן does not replace the -ה of the article, but is prefixed to it, siere also joins נון to articular words:

the house מֵהַבִּית הַבּיִת from the house the woman מֵהָאשָׁה הָאשָׁה from the woman the king מֵהַמֵּלֵך הַמַּלֵך from the king

## 7.3 Summary: Compound Forms

A substantival form (one "word") can thus consist of as many as four elements: a noun plus up to three prefixes (conjunction, preposition, article [and always in that order]).<sup>79</sup> This chart shows how

78. In assimilation one consonant becomes exactly like another—usually the one after it. In English the prefix in- ("not") assimilates to the first letter of words beginning with m, r, l (e.g., immobile, irreplaceable, illegal), but not to the first letter of every word (cf., e.g., inviolate). Note that assimilation produces a doubled letter in English as well as in Biblical Hebrew.

68 Biblical Hebrew

they are combined; you should learn to "take apart" the forms listed on the right by identifying their elements:

Conjunction	+	Preposition	+	Article	+	Noun
וַלַבַּיִת		לַבַּיִת		הַבַּיִת		בַּיִת
and to the house		to the house		$\it the\ house$		$a\ house$
וּמֵהַמֶּלֶךְ		מַהַמֶּלֶךְ		הַמֶּלֶךְ		מֶלֶךְ
even from the king		from the king		the king		a king
וְכָאִיש		כָאיש		הָאִיש		איש
or like the man		like the man		the man		a man

# 7.4 Independent ("Separate") Prepositions

All other Hebrew prepositions are separate words, although they are often connected to their noun by maqqef. Those that end in a long vowel (e.g., לְּבָנֵי ) often cause an initial  $b^egad$ - $k^efat$  letter in the following word to lose  $dage\check{s}$  lene.

a house	בַּיִת	חַבַּׁיִת הַבַּיִת	under the house
his father	אָבִיו	תַׁחַת־אָבִיוּ	in his father's place
$a\ house$	בַּית	לְפָנֵי־בַּיִת	before/in front of a house
the king	הַמֵּלֵךְ	לפני-הַמֵּלֵך	before   in the presence of the king
Dan	ָּרָן · · ·	עַר־הָן	as far as Dan
$the\ Jordan$	הַבַּרָבֵן הַבַּירבון	עבר־הַיַּרדֵן	beyond the Jordan
Moses	משה	אַל־משֵה	$to[ward]\ Moses$

## 7.5 Syntax

Hebrew prose often repeats the preposition before each element of a multiple object, and uses the conjunction between prepositional phrases. Since this repetition is normal, it is most likely non-emphatic.

בֵּין בֵּית־אֵל וּבֵין הָעָי	between Bethel and Ai (Gn 13.3); not "[right
	smack dab] between both Bethel and Ai"
מָדֶן וְעַד־בְּעֵר שֶׁבַע	$from\ Dan\ to\ [as\ far\ as]\ Beersheba\ (1\ Sam\ 3.20)$

#### 7.6 Direction / Goal

Hebrew indicates that an action or event is directed to or toward a person, thing, or location in three different ways: (1) lexically, by prefixing a *preposition* (e.g., אוֹ) to the object (§7.4); (2) morphologically, by suffixing the letter ¬- to the object (§7.6.1); and (3) contextually (§7.6.2).

# 

A suffixed  $\pi_{\tau}$  - on some words indicates the direction or goal of verbs of motion—where the subject of the verb is going:

וַיָּקָם וַיָבֹא הַבַּיְתָה	and he got up and went to the house $(2 \mathrm{~Kg~} 9.6)$
וַיָּשָׂב יוֹסֵף מִצְרַיְמָה	and Joseph returned to Egypt (Gn 50.14)
וַיִּפְרשׁ כַּפִּיו הַשְּׁמִימָה	and he spread his hands $toward\ the\ sky\ (2\ { m Ch}\ 6.13)$
וַיַּסוּרוּ שַׁמַּה	and they turned aside to that place (Jg 18.15)

<sup>79.</sup> We will see another combination—but still a maximum of four elements—when we discuss pronominal suffixes.

Since Ugaritic<sup>80</sup> suggests that this is a remnant of an accusative case ending,<sup>81</sup> it has come to be called "accusative ¬¬-". Unlike prepositions, the accusative ¬¬- occurs on only a few words, the most frequent of which are listed here.<sup>82</sup>

### 1. *Nouns* (common and proper)

<b>Lexical Form</b>	With A	Accusative/Directional <b>□</b> -	$\mathbf{Frequency}^{83}$	
			Locative	Total (c.)
אֶכֶץ	אַרצָה	$to[ward]\ the\ ground$	87x	2500x
מִּצְרַיִם	מִצְרַיְמָה	to[ward] $Egypt$	29x	680x
בַּיִת	הַבַּיִתָה	$to[ward]\ the\ house$	20x	2000x
הַמִּרְבָּר	הַמִּרבָּרָה	$to[ward]\ the\ wilderness$	18x	270x
ָּהָר <u>ָ</u>	הָהָרָה	$to[ward]\ the\ mountain/hill\ country$	14x	550x
שָׁמַיִם	הַשָּׂמַימָה	$to[ward]\ heaven/the\ sky$	12x	420x
שָׁאוֹל	שָאוּלָה	to Sheol	10x	65x
עִיר	הָעִירָה	$to[ward]\ the\ city$	9x	1090x
בַּיִת	בַּיִתָה	$to[ward]\ the\ house,\ inward$	8x	2040x
יָרוּשָׁלַם	ירושֶׁלַימָה	$to[ward]\ Jerusalem$	5x	640x
שַׁעַר	<b>ַ</b> שְׁעְרֶה	$to[ward]\ the\ gate$	4x	360x

#### 2. Locatives

Lexical Form		With Accusative/Directional ☐-		Frequency	
				Locative	Total
there	ښם	שָׁמָה	$to[ward]\ there/that\ place$	142x	831x
where?	78	אנה	to where?	39x	42x

#### 3. Direction (see §7.11)

Lexical Form		•	With Accusative/Directional <b>⊼</b> -	Frequency	
				Locative	Total
sea; west	יָם	יָּמָּה	$to[ward]\ the\ west\ (sea); we stward$	64x	392x
north	צַפון	צַפֿנַה	$to[ward]\ the\ north; northward$	53x	153x
east	קַדֵם	בַּרמָה	$to[ward]\ the\ east; eastward$	26x	86x
south; Negev	נגב	נגבה	$to[ward]\ the\ south\ (Negev);\ southward$	29x	110x
south	תימן	תימנה	southward	13x	24x

#### 7.6.2 Directional Objects

In addition to prepositions and the directional  $\pi$ -, the place toward which someone is moving may simply be named, and the "movement to [ward]" understood from the combination of a verb

- 80. The "Semitic" languages are spoken by the people groups traditionally identified with the "sons of Shem" listed in Gn 10. They are commonly divided between Eastern (Akkadian, which includes the dialects of Assyria and Babylonia) and Western (Ugaritic; Aramaic, Canaanite [of which Hebrew, Moabite, Edomite, &c. are dialects]; Arabic, and Ge'ez [Ethiopic]). Comparative linguistics is the study of the links between related languages, and uses one language to explain features of another.
  - 81. Like the rest of the Semitic family, Hebrew certainly had case endings early in its history.
- 82. Although the statistics show that the directional  $\vec{n}$  is relatively infrequent (e.g., "to[ward] the house" is expressed some 130 times with the preposition  $\vec{n}$ , but only twenty-eight times with the directional  $\vec{n}$ -), there are many forms with directional  $\vec{n}$  in Biblical Hebrew, which means that you will need to recognize them.
  - 83. Occurrences of the directional form and total occurrences of the word are listed on the right.

70 Biblical Hebrew

of motion and the name of the place. Objects may also indicate a location rather than a direction (2 Sam 11.9).

י... בוּיְּקְרָא לְרְחֵל וּלְלֵאָה הַשְּׁדֶה אֶל־צֹאנוֹ:... ... and he summoned Rachel and Leah to the field, to his flock (Gn 31.4)

דוֹיִהְאָרֶץ הַהִּוֹא יָצָא אַשׁוּר From that land he went out to Ashur (Gn 10.11)

עוֹיִהְאָרֶץ הַהִּוֹא יָצָא אַשׁוּר Uriah slept at the door of the king's house (2 Sam 11.9)

... and go down to the threshing floor (Ru 3.2)

N.B.: These are *not* three different functions, merely different ways of realizing the same function.

## 7.7 Prepositional Clauses

Hebrew rarely uses the verb "to be" for clauses that describe the location of a person or thing. Instead, Biblical Hebrew simply juxtaposes the noun and prepositional phrase, leaving the time frame ("tense") to be inferred from the context:

בּרְדִּיךְ בְּמִרְבֵּר־זִיףְ David [was] in the wilderness of Ziph (1 Sa 23.15)
and Jotham, the king's son, [was] over the palace (2 Kg 15.5)
and Yhwh's glory [was] over the temple (2 Ch 7.3)
now the Canaanites [were] then in the land (Gn 12.6)

## 7.8 Concepts

accusative	directional	preposition
assimilation	inseparable preposition	prepositional phrase
comparative linguistics	locative	Semitic
compound form(s)	nunnation	separable preposition

## 7.9 Vocabulary

gift, offering, tribute	בִּזְנְחָה	.92	behind, after (locative & temporal)	אַחַר אַחֲבִי	.83
to, as far as; until, while	עַר	.93	to, toward	-אֶל	.84
leave, forsake, abandon	עָזַב	.94	cubit; forearm	אַמָּה	.85
on, upon, over; against; concerning	עַל	.95	in, with, by, on, against,; when, while (with inf. const.)	-구	.86
with	עם	.96	between	בֿין	.87
innocent, just; righteous (adj.)	צַדִּיק	- 07	on behalf of, about; away from; behind	בַעַר	.88
innocence; right eousness  (n.)	نپرح	.97	like, as, according to; about, approxi-		
lie down, sleep; have sexual relations with	بَقُرَد	.98	mately (with numbers); when, while (with inf. const.)	<b>-</b> Ş	.89
under, beneath; instead of, in place of <sup>84</sup>	ַהַ <u>ת</u>	.99	to, for (indicates indirect object); have (showing possession)	<b>-</b> -ှ	.90
			from, out of; some of; than (in comparisons)	בִּזך	.91

<sup>84.</sup> For example, Josh 6.20 says that Jericho's wall fell down הַּחְהֶּה, "under itself" ("in its own place"), straight down on its foundation.

## 7.10 Exercises

1. When you have studied the inseparable prepositions and מָן, and can recognize the presence of the article, identify the elements of these forms and provide English glosses for them.

ומֵהַבַּיִת	.e	וְעַל־הַמִּזְבֵּחַ	.c	וּלְבֵן	.a
ולאנשים	.f	מכהו	.d	ומההרים	.b

2. Represent these *phrases* and *clauses* in English, parsing the verbal forms.

1 Sam 3.15; אָקְל morning; Samuel	וַיִּשְׁפַב שְׁמוּאֵל עַד־הַבּּקֶר	.a
Dt 7.2; בְּׁהֶם for/with them	לא־תִּכְרֹת לָהֶם בְּרִית	.b
Gn 13.4; אָר call; מְלֵא the name of; מְלֵא there; Abram	יַּיְקְרָא שָׁם אַבְרָם בְּשֵׁם יהוה:	.c
Dt 10.2; בתב write; לוֹחַ tablet	וְאֶכְתֹּב עַל־הַלָּחֹת אֶת־הַדְּבָרִים	.d
Josh 8.5; אָני I; אַני nation, people; אָטֶר who (relative particle); אוֹזי with me	וַאָּנִי וְכָל־הָעָם אֲשֶׁר אִתִּי נִקְרַב אֶל־הָעִיר	.e
Lv 9.8; מוט slaughter; עֵנֶל calf of; חַטָּאח sin-offering; Aaron	וַיִּקְרֵב אַהֶרֹן אֶל־הַמִּוְבֵּח וַיִּשְׁחֵט אֶת־עֵגֶל הַחַטָּאת	.f
Jg 20.27; אָשׁ ask (middle-guttural verbs have a hiatef-vowel rather than šewa; an initial begad-kefat letter following a word ending in אין -, ין -, or ין - often lacks dageš lene)	וַיִּשְׁאֶלוּ בְנֵי־יִשְׂרָאֵל בַּיהוָה	.g
2 Chr 2.16; ¬₽▷ count; Solomon	וַיִּסְפּר שְׁלֹנוֹה כָּל־הָאֲנָשִׁים	.h
Gn 1.5; אור <i>call, name;</i> אור light	וַיִּקְרָא אֱלֹהִים לָאוֹר יוֹם	.i
Ex 18.24; קוֹל voice of; אוֹתנוֹ his father-in-law; Moses	וַיִּשְׁמֵע מֹשֶׁה לְקוֹל חֹתְנוֹ	.j
Josh 24.25; עַם nation, people; הווא that; Joshua	וַיִּכְרֹת יְהוֹשֻׁעַ בְּרִית לָעָם בַּיּוֹם הַהוּא	.k
1 Kgs 2.10; יין - $his$ (the -'- shows that the noun is plural); David	וַיִּשְׁכַּב דָּוִד עִם־אֲבֹתָיו	.1
Ex 2.24; בְּלֶּקְתְּם their [בּ, - 3 mp] groaning, complaint, lament; וכר his covenant; זכר remember; את has both functions in this verse	וַיִּשְׁמֵע אֱלֹהִים אֶת־נַאֲקֶתָם וַיִּזְכֹּר אֱלֹהִים אֶת־בְּרִיתוֹ אֶת־אַבְרָהָם אֶת־יִצְחָק וְאֶת־יַעֲלִב:	.m

#### 7.11 Enrichment: Directions

As the Abram/Abraham stories progess, the divine promises become increasingly specific. Yhwh first promised to *show* Abram a "land" (Gn 12.1), then that he would *give* "this land" to his descendants (Gn 12.7). In Gn 13.14–15, he tells Abram that what he can see "from the place where [he was] standing", using the cardinal directions with the accusative  $\overline{n}$ - to identify the general extent of the now-promised land, which he declares that he will give to *both* Abram and his descendants.

ינְּהָה וְנְהָּה וְנְהָה וְנִהְה וֹנְהָה וְנִהְה וֹנְהָה וֹנְהְה וֹנְה וֹבְּה וֹנְה וֹיִים ה וֹיִים הוֹים הוֹים

What we cannot tell from the story is the extent of the land that Abram could see, since we do not know (1) where he was standing; or (2) the precise topography of his day.

In the ancient Near East [ANE], orientation was toward the east (cf. Lat. orient); yāmîn could mean either "right side", "right hand", or "south". In the northern hemisphere today we "orient" ourselves and our maps to the north, which reflects magnetic means of direction-finding (e.g., lode-stones, compass). Without such tools, sunrise functioned as the primary directional indicator.

South	North	West	East		
רָבִזין	שְׂמֹאוּל	אָחוֹר		מֶדֶם	Jb 23.8–9
			יְרוּשָׁלַם מִקֶּדֶם	עַל־פְּנֵי	
		וָיָפָּוּה		מִזְרָחָה	Zc 14.4
נֶגְבָּה	צָפוֹנָה				

Job says that God and his work cannot be found in any direction (Jb 23.8–9), but whether he refers to the cardinal directions (east, west, north, south) or his own point of view ("in front", "behind", "on [my] left", "on [my] right") is unclear, since all four words can have both frames of reference.

In Zc 14.4, the Mount of Olives is said to be "facing" Jerusalem "on the east"; when it splits "from sunrise [east] to the sea [west]", its two halves will move "northward" and "toward the Negev [south]" (all four forms have "directional"  $\pi$ -).

# Lesson 8

## COMMANDS & PROHIBITIONS

The imperfect conjugation can function modally with the sense of "should" or "must" (Lesson 5); the *imperative* conjugation is used for positive commands. Eake the imperative in English, which has only an implicit subject ("Go to bed!"), commands in Biblical Hebrew rarely name the subject. Like the imperfect and preterite, however, the imperative in Biblical Hebrew identifies the gender and number of its subject, using the PGN *endings* (only) of the second person imperfect.

#### 8.1 Form

The imperative occurs only in the second person, and uses the subject [PGN] endings of the imperfect *without* the subject prefixes.

Person	Gender	Singular	Plural
2nd	Masc.	no ending or $\vec{\Pi}_{\tau}$ -	٦ -
	Fem.	٠	- נָה

## 8.2 The Qal Imperative

When the affixes of the imperative and the vowels of the qal imperative are added to the verbal root, the paradigm of the qal imperative is:

Person	Gender	Sing	gular	Plu	ral
2nd	Masc.	מְשׁלְ מִשְׁלָה	Rule!	בזשְלוּ	Rule!
	Fem.	בִושְׁלִי		מְשֹׁלְנָה	

- 1. The *hireq* under the first radical with vocalic endings avoids consecutive vocal *šewas* (when the prefix is removed from the imperfect, the *šewa* under the first radical becomes vocal).<sup>86</sup>
- 2. It is not uncommon for the 2ms imperative to have the ending  $\lnot$ , which, in the qal, yields a form that looks just like 3fs qal perfect (בְּשֶׁלָּה), and can be distinguished from it only by the context.
- 3. As in the imperfect and preterite, II- and III-guttural verbal roots form their imperative with *pataḥ* rather than *ḥolem*; III-**×** roots have *qameṣ*.

<sup>85.</sup> Imperatives are relatively infrequent, accounting for only about one in twenty of all verbs in Biblical Hebrew. Although we might expect to see them in the covenantal "legal" books, they are proportionately most frequent in Psalms (12% of all verbs), Song (11%), Jeremiah (7%), and Isaiah (7%); cf. Leviticus (2%) and Deuteronomy (4%).

<sup>86.</sup> This explanation is pedagogical, not technical.

Person	Gender	Singu	ılar	Plur	al
2nd	M	שְׁבַוּע	לוֹגֹא		
	Masc.	שָׁמְעָה	מָצְאָה	שׁבְּוֹער	מצאו
	Fem.	שׁכְועִי	מִצְאִי	שְׁבַּוֹעְנָה	מְצָאנָה

### 8.3 Function (HBI $\S 2.2.4c$ )

1. Positive *commands* use the imperative.

74

2. Prohibitions (negative commands) are formed with the imperfect (not imperative) negated by אָל or אָל. There may be a slight tendency for prohibitions with אָל to be more universal or permanent than those with אַל (which would then refer to an immediate or specific situation), but this must be determined for each case; it is not a general rule.

```
ביל הְּנְנֹב:

Do not steal (Ex 20.15).

Do not cross over against me (Nu 20.18).

Do not call her name Sarai (Gn 17.15).

Do not bury me in Egypt (Gn 47.29).

But my son do not take back there (Gn 24.9).
```

# 8.4 Other Volitional Verbs

The term "volitional" refers to speech in which the speaker asserts his or her will (volition) toward another person. The imperative (above) is the most obvious form of volitional speech, but not all declarations of a speaker's will are directed to the hearer. Some may indirectly command another person ("He should ...", "Rebecca ought to ...", "Let Ezra do it" [not in the sense of "allow" or "permit"]), or summon a group (of which the speaker is part) to do something ("Let's ...", "We should ...").

#### 8.4.1 Cohortative (HBI §2.2.4a)

The first person forms of the imperfect can show *volition*—the subject's determination to do something. This is technically another modal use of the prefix conjugation, although this form can occur with an added  $\vec{a}$ . It is parsed in the conjugation column as "c" (for "cohortative").

7701 110 7177 77771	You and I will make a covenant (Gn 31.44)
נְכְרְתָה בְרִית אֲנִי נָאָתָּה	or "We—you and I—will make a covenant"
ואָשְׁלְחָה סֵפֶּר	I $will\ send\ a\ letter\\ (2\ Kgs\ 5.5)$
נִשְׁלְחָה אֲנָשִׁים לְפָנֵינוּ	We $will\ send\ \mathrm{men}\ \mathrm{before}\ \mathrm{us}\\ (\mathrm{Dt}\ 1.22)$
נִזֹבְחָה לַיהנָה:	We will sacrifice to Yhwh (Ex $5.17$ )

When it occurs with the conjunction after another cohortative, imperfect, or imperative, the cohortative may be *telic*, showing purpose or result; this is determined by the context and the relationship between the functions of the two verbs:

```
תְּהִי אָלָה ... וְנַכְּרְתָה בְּרִית עִפָּדְ:
קרָא נָא נַם לְחוּשֵׁי ... וְנִשְׁמְעָה מַה־בְּפִיו
... וָנַפִּילֵה גוֹרַלוֹת וָנֵרְעַה ...
```

Let there be an oath ...
that we *may make* a covenant with you (Gn 26.28)
Call Hushai ..., *that we may hear* (2 Sam 17.5)
... we'll cast lots *so that we may know* ... (Jn 1.7)

#### 8.4.2 *Jussive* (HBI §2.2.4b)

In the third person the prefix conjugation can also have volitional force, which is called *jussive* (Latin *jussus*, a command). This functions rather like a third person imperative, that is, "Let him ..." in the sense of "He should/must/ought ...", <sup>87</sup> but probably *not* with the sense "Allow him to ...". Because there is no special form <sup>88</sup> for this function, grammarians differ on which verbs are jussive and which are not, especially in biblical poetry; in Gn 41.35, for example, Joseph is offering Pharaoh advice, so the verbs are probably jussive:

```
"Let them gather all the food ... and let them store grain ..." (Gn 41.35); i.e., "They should ..."

"Let the Hebrew hear!" (1 Sam 13.3); i.e., not permission, but exhortation.

"May he guard your life or He shall guard your life (Ps 121.7)
```

## 8.5 The Volitional Particle (אנ)

The imperative, cohortative, and jussive may be followed by the particle אַ (with or without maqqef). Although אַ is often translated "please", or "I pray" (in the archaic sense of "ask"), its function seems to be inconsistent, which means that its function is not clear. A verb followed by אַ יָּ, however, is always volitional. When a volitional verb is negated, it may be preceded by אַ יֹר נַאַ or אַ יֹר נַאַ :

```
ישְׁמְעוּ־נָא הַחֲלוֹם הַזָּה אֲשֶׁר חְלֶמְתִּי: "Hear this dream which I dreamed (Gn 37.6).

They said to him, "Say 'Shibbolet'" (Jg 12.6).

He said, "Do not abandon us, 89 ..." (Nu 10.31).
```

# 8.6 The Volitional Summary Particle (וְעַתָּה) (HBI §3.3.8)

The particle בְּחָה) (וְשַׁהָּה traditionally, "And now") usually introduces an imperative, cohortative, or jussive, which directs the hearer to pursue a course of action based on the preceding discourse. Volitional forms occur frequently without וְשַׁהְּה but you should expect to find a volitional verb (negative or positive) after שְּׁהָה whenever you come across it. When it occurs without a volitional form, it functions as a temporal particle, "now". Note that the volitional form is often *not* the following word; additional information or reasons can precede the command or declaration of intent.

```
אַכַּוּע בְּקְלִי אַנֵּזע בְּקְלִי Now therefore, my son, listen to my voice (Gn 27.8)
יַעַהְה יְנְבֵּל נָא פֿחַ אֲדֹנָי Now therefore, let the power of my Lord be great (Nu 14.17)
Now therefore, write this song (Dt 31.19)
אורני הַפֶּעֶרָה הַוֹּאַת Now therefore, let my lord the king hear (1 Sam 26.19)
```

- 87. Since Biblical Hebrew does not use helping verbs to show what is called "mood", the choice of which helping verb to use in English reflects the translator's interpretation.
- 88. The imperfect and jussive can be distinguished in a *few* types of verbal roots because their vowels differ (below).
- 89. Pronominal objects are always attached to either the verb itself or, as here, the direct object marker itself (אָרָנוּ < אָרִוּרּ אַרִוּרּ).

# $8.7\ Concepts$

cohortative command

imperative jussive

prohibition volitional

# 8.8 Vocabulary

love, loyalty, kindness (trad. "lovingkindness")	ָּיָמֶר	.108	stone (cf. אֶבֶן הָעָיֶה, Ebenezer, "the stone of help"; 1 Sam 7.12)	אָּבֶן	.100
possess, subdue; dispossess [someone] (hifil)	ירש	.109	ground (cf. Gn 2.7)	אֲדָמָה	.101
silver	ָּבֶּׁכֶּף	.110	boundary; territory (i.e., land inside a boundary)	וְבוּל	.102
write	כתב	.111	blood	רָם	.103
night (m.)	לֵילָ לַיִּלָה	.112	gold	זָהָב	.104
something appointed (place, time); season	מוֹעֵד	.113	remember	זכר	.105
work, deed, thing done (m.)	מַעֲשֶׂה	.114	seed (sg. & coll.)	ֶּלֶרֵע <u></u>	.106
untranslatable particle indicating volition (trad. "please"); follows imv., coh., juss.	, ئ	.115	strength; army; wealth	חַׁיִל	.107

#### 8.9 Exercises

After learning the forms of the *qal* imperative, gloss the clauses, parsing the verbs. Since the imperative is always second person, you can simply label the PGN by gender and number (e.g., "ms" or "fp"). N.B.: Not all verbal forms in these biblical quotations are imperative.

1 Kg 20.39	וַיּאמֶר שְׁמֹר אֶת־הָאִישׁ	.a
Ru 3.13; עַד until; בֿקר morning	:שֶׁכְבִי עַר־הַבּּקֶר	.b
Gn 45.17; אֶּהֶידְ your [ק- 2ms] brothers; Pharaoh, Joseph	וַיּאמֶר פַּרְעֹה אֶל־יוֹסֵף אֱמֹר אֶל־אַחֶידְּ	.c
Ex 20.15; גנב steal	לא תְנָנב:	.d
Pr 5.7; וְעַהָּה (see §8.6); לי to me; Jehoshaphat	וְעַתָּה בָנִים שִׁמְעוּ־לִי	.e
1 Kgs 22.5; בּרוֹם seek, search; בֶּלֶּבֶ king of; בַּיוֹם today; בְּיוֹם word of	וַיֹּאמֶר יְהוֹשֶׁפָט אֶל־מֶלֶךְ יִשְׂרָאֵל דְּרָשׁ־נָא כַיּוֹם אֶת־דְבַר יְהוָה:	.f
Pr 3.1; בני my son (vocative); חוֹרְחִי my teaching; שכח forget	בְּנִי תּוֹרָתִי אַל־תִּשְׁכָּח	.g
Ex 16.9; אָרָת assembly of; לְפְנֵי before, in the presence of	וַיֹּאמֶר מֹשֶׁה אֶל-אַהֶרֹן אֱמֹר אֶל-כָּל-עֲדַת בְּנֵי יִשְׂרָאֵל קִרְבוּ לִפְנֵי יְהוָה	.h
Dt 5.28; קוֹל the sound of; דְרֵיכֶם your words	וַיִּשְׁמַע יהוה אֶת־קוֹל דִּבְרֵיכֶם	.i
Ex 8.21; קרא אָל ק call to, summon; קרא אָל go (2mp Q V of קרא; sacrifice; בין - your (2mp); Pharoah, Moses, Aaron	וַיִּקְרָא פַּרְעֹה אֶל־מֹשֶׁה וּלְאַהֲרֹן וַיֹּאמֶר לְכוּ זִבְחוּ לֵאלֹהֵיכֶם בָּאָרֶץ:	.j

Dt 9.7; שׁכח forget	k. זְכֹר אֵל־הִשְּׁפַּח
Josh 9.6; לָל for [with] us	וֹ וְעַחָּה פִּרְתוּ־לָנוּ בְרִית:
2 Kgs 4.36; אֶל call to, summon; Gehazi, Shunar	mite וַיִּקְרָא אֶל־נִיחֲזִי וַיֹּאמֶר קְרָא אֶל־הַשָּׁנַמִּית. m
$\operatorname{Hg} 2.11;$ טאל $ask$	ים שְאַל־נָא אֶת־הַכּּהָנִים .n
Gn 27.43; • - my (1cs)	י וְעַחָּה בְנִי שְׁמֵע בְּלְלִי 0.
Dt 6.4; אֱלֹהֵינוּ our [ז] - 1cp] god; אֶּחָד one	:שְׁמַע יִשְׂרָאֵל יְהוָה אֱלֹהֵינוּ יְהוָה אֶחָר:

## 8.10 Enrichment: Verbal Euphony in Poetry

The first eight lines of Psalm 100 contain seven commands: "Shout ...! Serve ...! Enter ...! Know ...! Enter ...! Thank ...! Bless ...!" Even though Hebrew poetry does not use rhyme, the repeated PGN affix  $\neg$ - on the string of 2mp imperatives links this series of commands by both form and sound (imperatives are *italicized*). Nearly every line in the psalm (after the title [1a]) begins with a word ending in -u, and several (2a-b, 4a-b) end with a word that begins with the preposition  $\neg$  (with). Read these lines aloud until you can begin to hear their repeated sounds.

Shout to Yhwh, all the earth;	הָרִיעוּ לַיהוָה כָּל־הָאָרֵץ:	<b>1</b> b
Serve Yhwh with joy;	עברו אָת־יהנה בְּשִׂמְחָה	<b>2</b> a
Come before him with a glad shout;	באו לְפָנָיוֹ בִּרְנָנָה:	<b>2</b> b
Know that Yhwh is God.	דעו כִּי־יְהוָה הוֹא אֱלֹהִים	3a
Enter his gates with thanks,	באו שְעָרִיוֹ בְּתוֹדָה	4a
His courts with praise,	חַצֵּרֹתָיוֹ בִּתְהִלָּה	<b>4b</b>
Thank him,	הודו לו	4c
Bless his name;	בָּרֶכוּ שְׁמוֹ:	<b>4d</b>

Reading the Hebrew text reveals effects such as this aural repetition (which is invisible in English), so that we can enjoy both what they said and how they said it.

# Lesson 9

## Nominal Modification (III): The Construct

The English word "of" signals many relationships, including possession ("the sword of Goliath"), relationship ("son of David"), and modification ("an altar of gold"). These can also be signalled by the "possessive 's" ("God's kingdom", "the scribe's son") or an adjective ("a golden altar"), or even by juxtaposing two nouns ("a stone wall").

Hebrew expresses these relationships with the construct chain, in which each word is "linked to" the following word. Words are said to be in either the "construct" or "absolute" state. Nouns thus have one of two states:<sup>90</sup> they are either "absolute" (from Latin, meaning "unconnected" or "independent") or "construct". About **one-third** of all nouns in Biblical Hebrew occur in the construct state.

#### 9.1 The construct Chain

To modify (in language) is to restrict. A major way to modify a word's referent in English and Hebrew is by means of the "of" relationship. Consider, for example, "the girl's book", "the author's book", and "his book". In each case the words before "book" restrict what "book" can refer to. In order to show this relationship, Biblical Hebrew places two or more substantives side-by-side in a sequence of words called a *construct chain*, in which each word is linked to the following word by the "of" relationship:

1.	אַבִּי מֵׁלֵךְ	a father of a king or a king's father
2.	אַבִי הַנֵּוֹלֵךְ	the father of the king or the king's father
3.	בַת הַמֵּלֵךְ	the daughter of the king or the king's daughter
4.	ספר הַתּוֹרָה	the document of the teaching/law
5.	בֵית מֵלֵך הָאָרֵץ	the house of the king of the land
6.	בֵית מֶלֶךְ ישֶׁרָאֵל	the house of the king of Israel

- 1. Each noun is *in construct* to the *following* word.
- 2. The order is not arbitrary, and may not be changed (e.g., #1 cannot mean "a father's king").
- 3. The last word in a construct chain is in the absolute state. 91 The vocabulary form of a noun is also its form in the *absolute*.
- 4. A construct chain therefore consists of a series of words, each of which (except the last) is modified by the rest of the series.

#### 9.1.1 Forms

- 1. Masculine singular and feminine plural nouns have the same endings in both states. Feminine singular and masculine plural nouns, however, have separate endings for absolute and construct. The ¬- of the fem. construct singular and the ¬- of the plural replaces the ¬- of the singular; if the absolute ends in ¬-, the absolute and construct singular endings are the
- 90. Unfortunately, the words "construct" and "absolute" can refer to a word's *function* (i.e., "linked" or "independent") or its *form* (since the construct spelling of many words differs slightly from their absolute [lexical] form). You will need to note which sense applies.
  - 91. We shall note the single exception to this when we discuss pronominal suffixes (Lesson 14, below).

80 Biblical Hebrew

same. The  $\square$ - of the masculine plural absolute drops off, and the form has *sere* instead of *hireq*, as in the following table. 92

Singular			Plı	ıral
	Absolute	Construct	Absolute	Construct
Masc.	Did horse	ond horse of	horses סוסים	לומי horses of
Fem.	מוּסָה mare	מוּסַת mare of	מוסות mares	סוסות mares of

2. Even if the ending is the same (as in ms and fp), the vowels of words in construct often differ from their lexical form, since the accent changes [lessens] slightly when a word is in construct.

Singular				P	lural			
	Absolute Construct		Absolute		(	Construct		
Mass	בַֿיִת	house	בֵית	$house\ of$	בָּתִּים	houses	בָּתֵי	$houses\ of$
Masc.	ڌڙ	son	څار	son of	בָנים	sons	בְנֵי	sons of
	אשָה	wife	אַשֶּׁת	wife of	נָשִׁים	wives	נְשֵׁי	wives of
Fem.	בַּת	daughter	בַּת	$daughter\ of$	בָנוֹת	daughters	בְנוֹת	daughters of

3. This does not apply to long internal vowels (cf. ס٩٥, above), i.e., those written with a *mater* (which are thus called "unchangeably long"):

	Sin	gular	Plu	ral
	Absolute	Construct	Absolute	Construct
Masc.	man איש	שיש man of	men אַנשִׁים	men of
Fem.	עיר city	עיר city of	ערים cities	ערי cities of

4. Three fairly common nouns form their construct singular by adding ' - (ברי - has the same form in both states):

		Singula	ar		Pl	ural	
Al	osolute	C	onstruct	Abs	solute	Con	struct
ŻΕ	father	אֵבִי	father of	אָבוֹת	fathers	אַבוֹת	$fathers\ of$
ПŘ	brother	אַחי	$brother\ of$	אַחִים	brothers	אַחֵי	$brothers\ of$
פַּת	mouth	פִּי	$mouth\ of$			•	
פרי	fruit	פַרי	fruit of				

5. The construct singular of nouns with two vowels with either waw or yod between them "collapses" or "simplifies" into a single long vowel ( $-awe- > -\hat{o}-$ ; and  $-ayi- > -\hat{e}-$ ):

5	Singular	Plu	ral
Absolute	Construct	Absolute	Construct
death מֵוֶת	מוֹת death of		
house בית	house of	houses בָּתִים	houses of
פיין eye; spring	עין eye/spring of 93	עינים eyes	עיני eyes of

<sup>92.</sup> The following paradigms list the singular and plural forms for each word—regardless of the point being illustrated—as they occur in Biblical Hebrew. If a form is not listed, it does not occur.

<sup>93.</sup> עין is the first part of the names of many water sources, e.g., עין־גְּרֵי (En-gedi) "Well of [the] Kid".

#### 9.1.2 Syntax

1. Although the form of a word often signals that it is in the construct, the primary signal of a construct chain is an *uninterrupted series of two or more substantives*, the last of which is often definite, being either an articular noun or proper name.<sup>94</sup>

```
the stars of the sky

לבי הַשְּׁבַּׁיִם

the son of David, David's son

לבי יְהוּדְה

the cities of Judah, Judah's cities

the daughters of Zelophehad, Zelophehad's daughters

the altar of gold, the golden altar
```

2. The definiteness of the *last* element in a construct chain determines the definiteness or indefiniteness of *every* element in that chain. If the last element is definite, the entire chain is definite; if it is indefinite, then the entire chain is indefinite. A substantive can be definite because it is articular, or because it is a proper name, or because it is construct to another word that is definite.

a man's son	בֶן אִיש	בֶּן הָאִישׁ	the son of the man, the man's son
houses of a city	בָּתֵי עִיר	בָּתֵי הָעִיר	the houses of the city, the city's houses
a king's song	שִׁיר מֵלֵך	שיר דָוִד	the song of David, David's song

- 3. On the other hand, some words in construct with a definite noun may be definite, but are not exclusive. The phrase הוֹעֶבַת יהוה, an abomination of Yhwh, for example, describes many things in Scripture, none of which is "the [implicitly: only] abomination of Yhwh".
- 4. Nothing can come between words in a construct chain except the locative ¬- without breaking the chain. This includes prepositions and the conjunction ¬, which can only be prefixed to the first word in the chain.
- 5. Articular words, proper names (and substantives with a pronominal suffix, below) cannot occur within a chain. When they occur, the construct chain ends. Since they are all definite, they make the entire chain definite. This means that the first noun in a construct chain cannot have the article or be a proper name.<sup>95</sup>
- 6. Each word in a construct "belongs to" the next word. This is never reversed. בּוֹכְבֵי הַשֶּׁמֵים (the first example above) cannot mean "the sky of the stars".
- 7. Most construct chains have either two or three parts (as above), but construct chains can [rarely] have as many as six elements (six-element chains are extremely rare<sup>96</sup>). In these examples, English words linked by dashes represent a single Hebrew form:

לפני כַּל־קהַל עַרַת בְּנֵי יִשְׂרַאֵּל	in-the-presence-of all-[of] the-assembly-of the-congregation-		
	of the-sons-of Israel (Nu 14.5)	[six elements]	
וָאֶל־כָּל־מִשְׁפַּחַת בֵּית־אֵבִי אִמּוֹ	and-to all-[of] the-clan-of the-house	hold-of the-father-of his-	
	mother (Jg 9.1)	[six elements]	
לְכָל־עַבוֹדַת מִשְׁכַּן בֵּית אֱלֹהִים	for-all-[of] the-labour-of the-tabern	acle-of the-house-of God	
· v: · (-:·: +:	(1 Ch 6.33; cf. 1 Ch 28.13, 20)	[five elements]	
מִסְפַּר יִמֵי־חַנֵּי הֵבְלוֹּ	the-number-of the-days-of the-life-o	f his-vanity [his vain life]	
: v: -: -	(Qo 6.12)	[five elements]	

<sup>94.</sup> Or a noun with a pronominal suffix (Lesson 14).

<sup>95.</sup> The apparent exception to this, the phrase יהוה צְּבֶאוֹת (traditionally rendered "Lord of hosts" but now "Sovereign Lord" [NIV] or the like), may be probably more apparent than real. It occurs fifteen times in the form הוה אַלהֵי צַבְאוֹת, "Yahweh, God of hosts" (e.g., 2 Sam 5.10; 1 Kgs 19.10, 14; Ps 89.9), which may suggest that הוה צַבְאוֹת is a shortened form of the same phrase. It also occurs six times as may not, therefore, be in construct to אַלהִי צַבְאוֹת, but rather in apposition to an implicit [culturally understood] אֵלהִי צַבְאוֹת On the other hand, however, הוה צַבְאוֹת may be a true exception.

<sup>96.</sup> In Nu 14.5, the form לְּבֶּנִים is a compound preposition the second element of which is בָּנִים, face, presence; in Jg 9.1, the last form is compounded from אָר mother, and ז-, his.

#### 9.1.3 Function

Construct chains are functionally *attributive*—they modify a word by limiting its range to the "of" term. "Brother", for example, could refer to many males; "brother *of David*" limits the potential referents to seven. This modification often shows possession, but it can also carry any of several nuances, such as those identified for "of" in English, or the genitive in Greek or German.

Construct chains have three primary functions: objective, subjective, or adjectival. For example, "the love of God" can refer to one's love *for God* ("God" is the object of the love) or God's love *for someone/thing* ("God is the subject of the love); "the word of Yhwh", on the other hand, refers consistently to a message from Yhwh (Yhwh is the source of the message).

Possession—a common function of the construct—is an example of the subjective function, so that "Goliath's sword" refers to "the sword that Goliath has (had/owns/uses/etc.)". The following list of functions of the construct is not meant to suggest that the biblical authors chose to use a particular "type" of construct (any more than we think about "which" function of "of" we are using). It merely illustrates the types of relationships that the construct can indicate.

Since the entire chain cumulatively modifies the first word, *only the first word* in a construct chain can be the subject, object, or indirect object of a clause, or the object of a preposition. This will become increasingly clear as you read more Hebrew.

1. *Possession*. The item named by the first word belongs to the second.

2. Attribution. The second word modifies the first, and is often glossed like an adjective. This type of construct chain often has a pronominal suffix (Lesson 14) on the final word (the in Ps 2.6).

```
בּחְבָּח בּּזְהָב the gold altar or the altar of gold (Nu 4.11)

my holy mountain or the mountain of my holiness (Ps 2.6)
```

3. Relationship. The construct chain describes people who are related to one another.

4. *Definition*. Generic terms are often defined more closely by a proper name:

5. The noun לם—"all, every, each" is in construct to the noun that it modifies. Its construct form is בַּל (with or without maqqef):

A construct chain is either entirely definite ("the servant of the king", "the city of David") or entirely indefinite ("a servant of a king"). To show possession when the owner is specific but the thing possessed is not ("a servant of the king", "a prophet of  $Y_{HWH}$ "), Hebrew prefixes the preposition  $(cf. \S7.1)$  to the "owner". The context determines whether the construction is a phrase "a X of Y" ("Y's X") or clause ("Y has/had an X"). This often implies that a person had more than one prophet, psalm, &c.

קביא לֵיהוה a prophet of Yhwh (1 Kgs 18.22)

a psalm of David (e.g., Ps 3.1)

Now Rebeccah had a brother (Gn 24.29)

ולנעמי מידע לאישר Now Naomi had a relative by [or of] her husband (Ru 2.1)

#### 9.3 Concepts

absolute attributive; attribution modification; to modify possessive state adjectival construct (chain) objective relationship subjective

### 9.4 Vocabulary

prophet	נָבִיא	.125	love, like; desire (cf. Amnon, 2 Sam 13)	אָהַב	.116
inheritance, property	נֿװַלָּה	.126	(f.) mother; ancestress	□%	.117
young man <sup>97</sup>	נַעַר	.127	gather, take in	אָסַף	.118
guilt, trespass, sin	98 עָרֹן	.128	chest, box; ark (of the covenant)	אֲרוֹן	.119
inward part	פֶּרֶב	129	garment, clothing	בָּנֶד	.120
inside, within	בְּלֶּרֶב	125	morning	בֹּקר	.121
foot, leg	ڔۛ۬ڐ۪ڂ	.130	glory, honor, wealth	כָבוֹד	.122
peace, health, welfare	שָׁלוֹם	.131	camp, army	מַחֲנֶה	.123
teaching, instruction (trad., "law")	תוֹרֶה	.132	messenger (מֵלְאָבֶר, Malachi, "my messenger"); angel	בַּוּלְאָך	.124

#### 9.5 Exercises

Gloss these phrases and clauses, parsing the verbal forms, and identifying any construct chains. Use the "rules" for glossing the construct (Lesson 5):

- 1. Words in construct are indicated by '-of' as the last element in their English word-group.
- 2. All elements of a construct are visually linked by em-dashes (i.e., the-house-of the-king).
- 3. Words that are construct to a definite form are represented with the definite article "the".

<sup>97.</sup> This word can focus on age ("youth", "young man"), especially when opposed to "elder" or "aged" (e.g., Ex 10.9; Dt 28.50; Josh 6.21; 1 Sam 17.33,42; 2 Kgs 4.29 ... 35; Is 3.5; Est 3.13), but can also reflect social standing; for example, it identifies an especially trusted or personal servant, such as one who accompanies his master on an errand or journey (e.g., Gn 22.3,5,12,19; Ex 33.11; Jg 7.10; 9.54; 19.3,9 ..., 19 [N.B.: distinguished from other (previously unmentioned) servants!]; 1 Sam 14.1,6; 16.18; 20.21,35 ...; 25.5,8 ...; 2 Kgs 4.19,22,24,25; 5.20; 6.15,17; Ru 2.5,6; Est 2.2; 6.3,5), to an heir (e.g., Gn 25.27; 34.19; 37.2; 41.12; 2 Sam 18.5,12 ...), or a young man who is in some way "special" (e.g., Jg 13.5,7,8 ...; 17.7,11 ...; 1 Sam 1.22,24 ...;2.11,13 ...; 3.1,8; 4.21; 9.3,5 ...; 16.11; 1 Kgs 11.28; 1 Chr 12.28). Some occurrences, by modifying it with "small" or "little" seem to encompass both (e.g., Jg 8.20; 1 Sam 20.35; 1 Kgs 3.7 (cf. 1 Ch 22.5; 29.1); 2 Kgs 5.14). The narrative sometimes includes the age of the עובר (e.g., Gn 37.2 (17 years); 2 Chr 34.3 (16 years; cf. 34.1)). Calling someone a thus often implies that he is a person of rank or relative importance.

<sup>98.</sup> The Masoretes pointed this word with what looks like two consecutive vowels. It is pronounced, however, as though a waw preceded the holem:  $a \cdot w \hat{o} n$  (i.e., according to its theoretical spelling: עַנוֹן).

ת הַכּּהֵן i לְכָל־אַנְשֵׁי־יְהוּדָה	e. בֵּית בְּנֵי אֵשֶׁו	בַּת מֶּלֶךְ	.a		
יַבן לְדָוִד 🛈 😅	f. רוח אֱלהים	בֵּית בֶּן הַבָּּעֶלֶדְ	.b		
ר עָרֵי יִשְׂרָאֵל .k	g שְׁמוֹת בְּנֵי־דְוָ	נְבִיאֵי יהוה	.c		
ן. בֶּן־אִשָּׁה מִן־בְּנוֹת דָן.	h. מִבְּנוֹת הַמָּּלֶךְ	מַלְבֵי יִשְׂרָאֵל	.d		
Josh 10.6; Gibeon, Joshua	יְהוֹשָׁעַ אֶל־הַפַּּחֲנֶה־	וַיִּשְׁלְחוּ אַנְשֵׁי נִבְעוֹן אֶל	.a		
Ex 10.7; אֶלְיו <i>to him</i>	<sup>ئ</sup> در	וַ אמְרוּ עַבְדֵי פַּרְעֹה אֵיִּ	.b		
Gn 46.19; Rachel, Jacob, Joseph, Benjamin	בן ובְנְנָמָן:	בְּנֵי רָחֵל אֲשֶׁת יַעֲקֹב יוֹ	.c		
Ex 24.8; הְנֵה here is; Moses	בְּרִית	וַיֹּאמֶר מֹשֶׁה הָנֵה דַם־הַ	.d		
א נֵתֶר פּתוּבִים (קרוּבִים יְתָּר פּתוּבִים יִרְבְעָם בְּתוּבִים יִשְּׂרָאֵל: near the end; Jeroboam, Israel					
Ex 6.25; אָלֶה רָאשׁי אֲבוֹת הַלְוִיָּם לְמִשְׁפְּחֹתָם: $according\ to;\ (name);$ בוֹת הַלְוִיָּם לְמִשְׁפְּחֹתָם: $-their\ (3\ mp);\ Levites$					
2 Kgs 14.16; אַבֹּתְיוֹ his fathers; מחַבֶּר and he was buried; אוֹב his son; הַחְחָיו in his place; Jehoash Samaria, Jeroboam	,	וַיִּשְׁכַּב יְהוֹאָשׁ עִם־אֲבֹתָי עם מַלְכֵי יִשְׂרָאֵל וַיִּמְלֹן	.g		
Josh 13:23; ניִהי $and\ it\ was\ (3\ \mathrm{ms}\ \mathrm{Q}\ \mathrm{Pr}\ ,$ היה; Reuben Jordan	, וְדֵרְבֵּן	וַיְהִי נְּבוּל בְּנֵי רְאוּבֵן דַ	.h		
Gn 16.7; מצא <i>find</i> ; Hagar	ָדְנָר	וַיִּמְצָא מַלְאַךּ יְהוָה אֶת	.i		
1 Sam 4.4; טָלה people; שָׁלה to Shiloh;		וַיִּשְׁלַח הָעָם שׁלֹה	.j		
וְיִּשְׂאוּ and they took; בְּיִּשְׂאוּ there (+ בִּוֹן)	רִית־יְהוָה צְּבָאוֹת	וַיִּשְׂאוּ מִשָּׁם אֵת אֲרוֹן בְּ			
Nu 3.21; מֵלֶה הֵם these [are]; Gershonites	וֹרְבָּר:	אֵלֶה הֵם מִשְׁפְּחֹת הַגַּרְעׁ	.k		

# 9.6 Enrichment: Semantic Clusters

You now have a large enough Hebrew vocabulary that you will begin to find it helpful to group and learn words by their semantic domain—their shared "area of reference". Here are few examples, taken from the vocabulary in Lessons 2–9 (numbers are the number of the lesson):

Human relationships (fami	ly)			Human relationships/rôles (societ	y)	
father; male ancestor		אָב	2	lord, master	אַדוֹן	4
brother, male relative		אַח	3	humanity, humankind, man; Adam	אָדֶם	3
man, husband; each		איש	2	enemy	אויב	6
$(f.)\ mother; ancestress$		¤¤	9	people [group], nation, folk	בּרֹי	3
woman, wife		אשָה	2	priest	כֹהֵן	2
women, wives		נַשִּים		king, monarch	בּוּלַךְּ	2
$son, male\ descendant$		چَا	2	messenger; angel	מַלאָר	9
daughter, female descendant		בַּת	6	rule, reign	בּוֹשֵׁל	5
daughters		בַנוֹת		servant, slave	עָבֶר	2
$clan, extended\ family$		מִשְׁפַּחָה	3	official, leader, ruler	שַׁר	5
Parts/Aspects of the Body/I	Person			Terms that Refer to Deity		
heart	לַבָּב	לֵב	2	(my) [divine] Lord, Master	אֲדוֹנֶי	4
(f.) life, self		נפש	2	god, God	אל	
eye [water-source, well]		עַין	3	gods, God	אֱלהים אֱלהים	2
face, presence		פַנים	3	YHWH (proper name)	יהוה	
head, top, peak		ראש	4	Yah (proper name)	יָה יָה	4
voice, sound		קוֹל	5			
(f.) breath, wind, spirit		רוּתַ	5			
$(II) \ nose, \ nostril; anger \ (n.)$		ቫጅ	6			
foot, leg		ڔۛڎ۪۬ڂ	9			

Seeing how terms are related to each other will help you remember their gloss(es), since you will learn them according to their semantic function, rather than merely in isolation. As you learn more words, a semantic "map"—cross-referenced lists or diagrams that link words by function or reference—will also help you realize the [sometimes slight] differences between apparent synonyms, although this often comes only by studying the occurrences of a pair (or set) of closely related words to see how each one is used.

# Lesson 10

# THE PERFECT (QATAL, SUFFIX CONJUGATION)

The imperfect primarily refers to the present or future, and the preterite explicitly narrates series of events. Both are "prefix" conjugations. The other main verbal paradigm of Biblical Hebrew, the "perfect", has an extremely broad set of functions that are both temporal—ranging from pluperfect (in, e.g., narrative flashbacks) to simple past, present, and even future—and volitional (especially as imperative). The main distinction in form between the imperfect and preterite, on the one hand, and the perfect, on the other, is that the perfect uses a unique set of PGN affixes—all of which are suffixes (hence "suffix conjugation")—to refer to the person, gender, and number of its subject. Its other name, qatal, reflects the 3ms qal perfect of אמלים, "kill", a common paradigm verb.

The perfect is the most frequent conjugation in Biblical Hebrew. More than one-quarter (28%) of all biblical verbs are perfects.

10.1 *Form* 

The perfect<sup>99</sup> uses *suffixes* to agree with the person, gender, and number [PGN] of its subject.

Person	Gender	Singular	Plural
1st	Common	קי - <i>I</i>	1) - we
2nd	Masc.	ŋ - you	المار - الأص
2na	Fem.	n - you	יי you הון -
0 1	Masc.	he/it	
3rd	Fem.	$\Pi_{\tau}$ - $she/it$	1 - they

- 1. The 3ms perfect has no ending; it is the lexical (or "vocabulary") form of the verb.
- 2. Second person endings all consist of \( \bar{n} + \text{vowel point}, \) as does 1cs.
- 3. The šewa of the 2fs perfect ending is silent; this is the only time that a Hebrew word ends with two consonants (see "Dageš, šewa, & Syllables", Lesson 3): בְּשֵׁלְהַ ≈ mašalt.
- 4. The 3fs (¬ -) and 3cp (¬-) endings consist of a vowel.
- 5. The 2mp (מַה) and 2fp (הַן) endings consist of a closed syllable.
- 6. The third person plural ("they") is called "common" (as are both first person forms) because the same suffix (1-) is used for subjects of either gender.
- 7. These endings are used throughout the perfect of all verbs (the only difference is the loss of *dageš lene* in the  $\square$ -endings of some forms of the verb), and so *must be memorized*.

<sup>99.</sup> The perfect is also called "qatal" (= 3ms qal perfect of the traditional paradigm verb) or "suffix conjugation".

Person	Gender	Sin	ngular	Pl	ural
1st	Common	מַשַּׂלְתִּי	I $ruled$	בַּזשֵּׁלְנוּ	We ruled
2nd	Masc.	ۻۛۺٙڂ۪ؗٮڟ	You ruled	בְּישַׁלְתֶּם	You ruled
2110	Fem.	בָושַׁלְתְ	100 / 000	מְשַׁלְתֶּן	1007000
3rd	Masc.	בָּוֹשֵׁל	He ruled	جوزور کے <del>ہ</del>	They ruled
oru	Fem.	מַשָּׁלָה	She ruled	ا الله ١٠	iney ruteu

# 10.2 The Qal Perfect

The slight vocalic differences under the radicals of the verbal root reflect the nature of the ending (whether an open or closed syllable or a vowel) and are fairly consistent throughout the entire verbal system, not just the qal perfect. You do not need to memorize these guidelines, but they may help you find your way around the verbal paradigms.

- 1. If the PGN ending *begins with a consonant* (all except the third person forms), there is silent *šewa* after the third radical (i.e., before the ending), and the second radical's vowel is *pataḥ* (-ʊ̞-).
- 2. If the ending is a *closed syllable* (2mp, 2fp), the second radical has *pataḥ*, and the vowel after the first radical is a half-vowel (šewa [-12]).
- 3. If the ending is a *vowel* (3fs, 3cp), the second radical has vocal *šewa* (-\mathbb{V}-).
- 4. If the ending is a closed syllable (2mp, 2fp) or vowel (3fs, 3cp), it is accented; otherwise, the accent falls on the antepenultimate [next-to-last] syllable. This is part of the reason for the variations in the vowels within the verbal root.
- 5. The perfect may describe a simple past event ("I ruled"), ingression ("He began/came to rule"), or ongoing action ("She was ruling").

קוֹשֵלְתוּ 
$$m\bar{a}\cdot \check{s}al\cdot t\hat{\imath}$$
 קּוְשֵּלְתוּ  $m\bar{a}\cdot \check{s}al\cdot n\hat{\imath}$  קּוְשֵּלְתִּי  $m^e\cdot \check{s}al\cdot tem$  קּוְשֵּלְתִּן  $m^e\cdot \check{s}al\cdot tem$  קּוְשֵּלְתִּן  $m\bar{a}\cdot \check{s}al$  קּוְשֵּלְתִּן  $m^e\cdot \check{s}al\cdot ten$  קּוִשֵּלְתִּן  $m\bar{a}\cdot \check{s}al$  קּוִשֵּלְתִּן  $m\bar{a}\cdot \check{s}al\cdot ten$  קּוִשֵּלְתִּן  $m\bar{a}\cdot \check{s}al\cdot ten$  קּוִשֶּלָת  $m\bar{a}\cdot \check{s}^e\cdot l\hat{u}$ 

## 10.2.1 Stative Verbs

88

Some verbs have either *sere* or *holem* after the second radical in the 3ms *qal* perfect (the lexical form). The rest of their forms are like משל. These verbs describe a state or condition, and are called "stative" verbs (Lesson 15). The most common stative verbs in Biblical Hebrew are:

נָדל	be[come] large, great	מָלֵא	be[come] full
isi	$be[come] \ old$	קדש	be[come] holy, set apart, reserved
מָהֹר	$be [come]\ ceremonially\ clean,\ pure,\ acceptable$	קרב	be[come] near, close
೫ದಿದೆ	$be [come]\ ceremonially\ unclean,\ impure$	רָחֹק	$be[come]\ distant, far$
כָּבֵד	$be [come]\ heavy, important; we althy$	שָׁלֵם	be[come] whole, complete, healthy, at peace

## 10.2.2 III-ℵ Verbs

Verbs that end in  $\aleph$  (III- $\aleph$  verbs) look slightly different because "syllable-final"  $\aleph$  becomes silent and cannot close the syllable ( $\S 6.2$ ). Their forms differ from those of משל (above) and other strong verbs in three ways.

- 1. They lack silent  $\check{s}ewa$  after the  $\aleph$ , which functions as a reminder of historical spelling (cf. the now-silent e in English, which was pronounced in Chaucer's day).
- 2. Since the second syllable is thus open, they have *qames* after the second radical rather than patah (§22).
- 3. Since the *qames* after the second radical therefore precedes the ending, the  $\neg$  of the second person endings lacks *dageš lene* (and 2fs lacks the final silent *šewa*).

Person	Gender	Singular		P	lural
1st	Common	נְיצָאתִי	I found	מָצָאנוּ	We found
2nd	Masc.	בָּיצָאתָ	You found	מְצָאתֶם	You found
2na	Fem.	מצאת נוצאת		מִצָּאתֵן	10a jouna
0.1	Masc.	מַצַא	$He/It\ found$		<i>m</i>
3rd	Fem.	טָּצְאָה	$She/It\ found$	ָנְיצְאָרָ	They found

4. In most other III-guttural verbal roots, 2fs qal perfect has two patahs (note the accent).

The function of the perfect is heavily contextual. It depends primarily on the *genre* or literary type of the discourse within which it occurs. Its function also reflects the content of its clause and its relationship to the surrounding context, as well as the action or state described by the verbal root itself. A primary factor in its temporal and modal function is syntactical—whether or not it occurs with the prefixed waw (-).

1. Without the conjunction, the perfect nearly always refers to the past in narrative—either the simple past ("he saw"), continual past ("he was seeing"), perfect ("he has seen") or pluperfect ("he had seen"). The function is controlled by the context. In narrative, the perfect tends to be preceded by another word, either a subordinating conjunction such as לא , the relative (אַשֶׁר), or, in a disjunctive clause (§6.6, and below), by its subject, object (Gn 42.4), prepositional phrase (2 Sam 5.5), or a negative (%).

בְּחֶבְרוֹן מָלַךְ עַל־יְהוּדָה וּבִירוּשָׁלַׁםִ מָלַךְעַל כָּל־יִשְׂרָאֵל וִיהוּדָה:	In Hebron <i>he reigned</i> over Judah, and in Jerusalem <i>he reigned</i> over all Israel and Judah (2 Sam 5.5).
וְאֶת־בּנְיָמִין אֲחִי יוֹסֵף לֹא־שָׁלַח יַעֲקֹב	(Joseph's brothers went down [preterite]), but Benjamin, Joseph's brother, Jacob <i>did not send</i> (Gn 42.4)
ַוַהֲדֵר שָׁמֵע בְּמִצְרַיִם פּי־שׁכב דוד עם־אבֹתיו	Now Hadad $heard$ in Egypt that David $slept$ with his fathers (1 Kgs 11.21)

This function of the perfect is especially common in *disjunctive clauses* (§6.6, §6.10), which describe events that happened alongside or before the preceding preterite (a flashback), contrast or compare two events (Gn 1.5), or inject a non-event (i.e., with a negative) into a string of preterites (Jg 11.17).

וַיִּקְרָא אֱלֹהִים לָאוֹר יוֹם וְלַחֹשֶׁךְ קֵרָא לָיְלָה	God called [preterite] the light "Day", and the darkness <i>he called</i> [perfect] "Night" (Gn 1.5).
וְלֹא זָכְרוּ בְּנֵי יִשְׂרָאֵל אֶת־יְהוָה	but the sons of Israel $did$ not remember Yhwh (Jg 8.34)
וַיִּשְׁלַח יִשְׂרָאֵל מַלְאָכִים אֶל־מֶלֶךְ אֱדוֹם וְלֹא שָׁמֵע מֶלֶךְ אֱדוֹם וְנַם אֶל־מֶלֶךְ מוֹאָב שָׁלַח וְלֹא אָבָה	Israel sent [preterite] messengers to the king of Edom, but the king of Edom <i>did not listen</i> , and also to the king of Moab [they] <i>sent</i> , but he <i>did not agree</i> (Jg 11.17).

100. This discussion refers primarily to narrative and instructional biblical prose.

The disjunctive clause shows that the event that it describes is *not necessarily* the next event in the story. Its relationship to the storyline (simultaneous, overlapping, antecedent [flashback], proleptic, etc.) must be determined by the relationship of its *content* to its *cotext*.<sup>101</sup> This is an especially common function of the perfect in biblical narrative.

This does *not* mean that events described in disjunctive clauses are insignificant or less important, but rather that they stand outside the main sequence (often like a "by the way" comment in English), telling the reader something that he or she either will need to know in order to fully understand something that is going to be described in the narrative.

From another perspective, non-events (*irrealis*) are often just as important as events, so that we should always ask why the narrator is telling us that this or that *didn't* happen.

2. Stative verbs (§15.1) may describe either a past or present state, condition, or situation in the perfect, including verbs that describe an emotion, thought, perception, or condition. Their function is determined by the syntax and context; 2 Sam 7.22 is a direct quotation; Dt 34.9 is a disjunctive clause.

```
אָדְנִי יְהוָה You are great, Lord Yhwh (2 Sam 7.22)
אין בּוְלַתְּ אָדְנִי יְהוֹה חַבְּמָה Now Joshua ben Nun was full of a spirit of wisdom (Dt 34.9)
```

3. Any perfect with a prefixed -1 begins a clause, and is often followed by its subject or object. This tends to occur in direct quotations (within either narrative or prophecy), where the perfect tends to refer to the present or future, and may function as a series of instructions (Lv 3.8), predictions, or commands (Ru 3.2). Again, the nuance depends heavily upon the literary genre and immediate context.

```
... יַּסְכֵּוְךְ אֶת־יָדוֹ עַל־רֹאשׁ וּ He shall lean his hand on [its] head, ...

מחל אחל אחל יו, and the sons of Aaron shall sprinkle its blood (Lv 3.8).

אוֹן בְּלֵוּ אֲהַרֹן אֶת־דְּכֵוּן שִּׁמְלֹחֵיךְ עָלַיִּךְ שְׁלַיִּרְ עָלַיִּרְ עָלַיִּרְ עָלַיִּרְ הַנָּיִ וְשַׂמְּחְ שִׁמְּלֹחֵיךְ עָלַיִּרְ שִׁמְלֹחֵיךְ עָלַיִּרְ שִׁמְלֹחֵיךְ עָלַיִּרְ מוּל אָרִיְרָתְּ הַנֹּכֶן שִׁמְלֹחֵיךְ עָלַיִּרְ מוּל אָרִיְרָתְּ הַנֹּכֶן אָת־אַבֹּתְיִךְ שָּׁתְּיִבְּתְּיִּרְ שָּׁתְּרִבְּתְּיִּרְ אָת־אַבֹּתְיִךְ שִּׁלְאוּ יָבִיִּרְ וְשָׁכַבְתָּ אֶת־אֲבֹתֶיִךְ When your days are full [complete], and you lie down with your fathers, ... (2 Sam 7.12).
```

The predicate of a disjunctive clause that interrupts a sequence of waw + perfect clauses may be *imperfect* or *imperative*. This often happens within a series of instructional or imperatival w + perfects, and reflects the non-instructional line of the disjunctive clause.

```
אמו בְּמַיִם בְּתְבֶּוֹ וְרְחָץ בַּמַּיִם And its inner part and legs he shall [must] wash with water (Lv 1.9)

And the fire of the altar shall [must] be kept burning on it (Lv 6.2 [ET 6.9]<sup>102</sup>)
```

# 10.4 The Imperfect, Preterite, & Perfect

As this chart suggests, a verb's conjugation in Biblical Hebrew narrative is primarily related to the function of its clause within a particular genre, and the relationship of the contents of the clause to the main line of that genre. These are not absolute rules: for example, an imperfect may begin a prophetic discourse, as may a participle (not listed), a perfect may introduce a series of preterites, &c. Within direct quotations, any verbal conjugation may be used.

<sup>101.</sup> The terms "context" and "cotext" are often distinguished. "Cotext" refers to the surrounding *words*, and "context" to the entire sociological and conceptual "world" within which the discourse occurs ("context" in this sense can also be called the "universe of discourse").

<sup>102.</sup> This nomenclature is the normal way of indicating different verse numberings between the Hebrew and English text (ET); it means that Leviticus 6.2 in the Hebrew text is 6.9 in the English Bible (Leviticus 6.1 in Hebrew is 6.8 in the English text).

Conjugational Functions	Primary <b>Temporal</b> Reference	Prin Main "storyline"	nary <b>Function</b> "Added" information  (disjunctive clauses)	Subject person gender number
preterite	past	narrative	·	
waw + perfect	present-future-modal	instruction prophecy		any
perfect	past		narrative	
imperfect	present-future-modal		instruction prophecy	
cohortative imperative jussive	future	commands (used in direct quotations)		1st only 2nd only 3rd only

# 10.5 Concepts

antecedent	cotext	genre	perfect	qatal
content	disjunctive clause	instructional material	performative	stative verb
context	flashback	narrative	proleptic	suffix conjugation

# 10.6 Vocabulary

tribe; rod, staff (m.) <sup>103</sup>	מַמֶּה	.141	perish	אָבַד	.133
people [group], nation	עַם	.142	ear	אֿזָן	.134
text, document; <sup>104</sup> writing(s)	מַפֶּר	.143	cattle; animals	בְהֵמָה	.135
friend, companion	רֵעַ	.144	master, owner, husband, Baal	בַֿעַל	.136
lip, language; edge, shore	שָׂפָה	.145	herd (large cattle, such as donkeys, camels, cows, horses)	בָּקר	.137
tribe; rod, staff	מֶבֶט	.146	be, become (often introduces the result), happen, occur	הָיָה	.138
swear [an oath] (N only)	שָׁבַע	.147	palm of hand, sole of foot	تِا	.139
judge (vb.)	ಧಾರ್ಹ್ಗ	.148	command[ment], order	מִצְנָה	.140

103. The noun מַּשֶּׁבֵּ refers to a tribe slightly more frequently (196/248 = 79%) than מַשֶּׁב (143/193 = 74%). אוֹשֶׁב is more common in Ex & Nu, whereas מַשְּׁב is distributed more widely and evenly, as this table shows (statistics are for these books, not total occurrences):

	בַּוּמֵה					מֶבֵט	
	staff	tribe	other			staff	tribe
$\mathbf{E}\mathbf{x}$	20	6		26	4	1	3
Nu	5	103		108	8	1	7
Dt					19		19
$\mathbf{J}\mathbf{g}$					16	1	15
Sam	2			2	18	3	15
Kgs		2		2	13		13
$\mathbf{Pss}$	1		1	2	11	9	2
Pr					8	8	

104. "Book"—the traditional gloss for אָבֶּיב is misleading; codices, the forerunners of bound volumes—"books" as we think of them—were not used until the second century ce. A אָבֶּיב could be written on nearly any material (e.g., a broken piece (sherd) of pottery (writing makes it an ostracon), a piece of papyrus or parchment, a clay tablet). The noun בְּלֵּב (related to the verb בְּלֵּל to roll") refers explicitly to a "scroll", although it is relatively infrequent in Biblical Hebrew (21x) compared to אָבֶּיב (185x).

### 10.7 Exercises

After learning the PGN subject endings of the perfect, parse and gloss (using the simple past) these forms.

וַנְּקְרַב	.i	מָצָאת	.e	אָבַדְתִּי	.a
קרַבְנוּ	.j	ישפטר	.f	וַתְמְצָא	
ושְׁבַּיִרְתֶּן	.k	קֶרַבְנוּ	.g	קָרָאתָ	
שָׁפִמר	.1	וַיִּיזְכֹּר	.h	וַתִּקְרָא	.d

1 Kgs 2.12; פֶּסֶא seat, throne; אָבִיי his father; Solomon, David

Dt 28.47; ק- your (2 ms); הַחְהָ joy, rejoicing, happiness

2 Sam 19.12; David, Zadok, Abiathar

Jg 6.10; י - my (1cs); שׁמוע בְּקוֹל listen to the voice of (obey) ...

Ps 47.9 (each line is a clause); און הושל his [ז- 3ms] holiness

2 Chr 21.12; ¬-your (2ms); Jehoshaphat; Asa

2 Sam 22.22; ליי for, that, because; שוֹי be wicked; act wickedly; here מן against; '\_ - my

Ne 1.7; P⊓ statute, rule, regulation

Ex 2.20; לְנַוֹה זָה his [ו- 3ms] daughters; לָנָוֹה זָה Why?

Ps 119.55; ק- your (2ms); הוה (vocative); ignore the final  $\tau$  - on נאָשְׁבִּוּרָה

Dt 6.5; ק- your (2ms); אוֹ strength, might, power

Dt 31.12; לְמַעַן so that, in order that; ירא learn; במור car; בין car; שמר c

- ישָׁל מָה יָשַׁב עַל־כָּסָא דָוִד אָבִיו .a
- לא־עָבַרְתָּ אֶת־יהוה אֱלֹהֶיךְ בְּשִׂמְחָה.b
- י וַהַפֶּלֶךְ דָּוִד שָׁלַח אֵל־צָדוֹק וִאֵּל־אֵבְיָתָר.c
  - ולא שמעתם בקולי: .d
  - e מָלַךְ אֱלֹהִים עַל־גּוֹיִם אלהים ישב על־כּסא קדשו:
  - לא־הָלַכְהָ בְּדַרְכֵי יְהוֹשֶׁפָּט אָבִיף f וּבְדַרְכֵי אָסָא מֵלֶדְירָהוּדָה:
    - g כִּי שָׁמַרְתִּי דַּרְכֵי יהוה ולא רשעתי מאלהי:
  - h. וַלֹא־שַׁמַרנוּ אָת־הַמְצִוֹת וַאָּת־הַחָקִים.h
- i. וַיּאמֶר אֶל־בְּנֹתִיו לָמָה זֶה עֲזַבְתֶּן אֶת־הָאִישׁ
  - יהוה זַבְרְתִּי בַלַּיְלָה שִׁמְּדּ יהוה וַאָּשְׁמָרַה תּוֹרַתֵּדְּ:
  - יְאָהַבְתָּ אָת יהוה אֱלֹהֶיף בְּכָל־לְבָבְף .k
- לְמַעַן יִשְּׁמְעוּ וּלְמַעַן יִלְמְדוּ
   וְיָרְאוּ אֶת־יהוה אֱלֹהֵיכֶם
   וְשַׁמֵרוּ לַעֲשׁוֹת אַת־כֵּל־דָּבְרֵי הַתּוֹרֵה הַוֹּאַת:

# 10.8 Enrichment: The Perfect as Performative?

A performative is a verb that accomplishes or realizes the act that it describes, so that to say, e.g., "I *promise* that ..." is to make the promise—no further action is required (cf., e.g., "I *declare* ...", "I *announce* ...", "I *claim* ..."). A crude test of a performative is whether or not the word "hereby" can be inserted into the statement, as well as such functional tests as whether or not the speaker has the authority to accomplish the act that he or she is naming.

A common example of a performative in the prophetic literature is the formula "Thus says Yhwh" (בוֹה אָמַר יהוה), so that although אָמֵר is 3 ms qal perfect, it refers to the following quotation, rather than to a past speech.

The performative function may also explain statements with a perfect as predicate, especially divine pronouncements, such as the promise of the land to Abram [sic]:

To your seed I [hereby] give this land (Gn 15.18)

Why does this statement use the perfect, since the former promises (Gn 12.7; 13.15, 17), use the imperfect to refer to a clearly future event (Abram does not yet have any heirs to whom the land might be given)? One explanation is that the performative function is better suited to the divine self-malediction in the covenantal ratification ceremony (Gn 15.17).

In Gn 17.5, two verbal clauses—with a imperfect (יְּקְרֵא) and waw + perfect (יְקְרָא)—referring to the future, precede a perfect (נְתַּתִּיךְ). The content and context of the divine promise suggest that this is a performative, especially since Abram [now Abraham] was not yet a "multitude of nations", and would not even be a father for some time (the verse is divided into clauses).

ין לא־יִקְרֵא עוֹד אָת־שִׁמְדְּ אַבְּרָם "And your name shall no longer be called 'Abram', but your name shall be 'Abraham', because I [hereby] make you a father of a multitude of nations" (Gn 17.5).

The possibility of performative functions here and in other places again cautions us against assuming a simple relationship or equation between verbal conjugations—or verbal function—in Biblical Hebrew and other languages.

# Lesson 11

# Nominal Modification (IV)

# 11.1 Adjectives

### 11.1.1 Form

Adjectives in Hebrew use the same endings as the noun. The lexical form of the adjective is masculine singular. The endings are added to the lexical form, unless it ends in  $\exists$  -, in which case the gender-number endings replace  $\exists$  - (e.g.,  $\exists$  ). Endings often affect the word's vocalization.

Gender	Singular	Plural	
Masc. Fem.	מוֹב	מובים	good
	מוֹבָה	מובות	
Masc. Fem.	נָּדוֹל נִדֹלה	נְדֹלִים גדלות	large, great
	т:	:	
Masc.	יָפֶּה	יָפִים	handsome, attractive;
Fem.	יָפָּה	יָפות	beautiful

Adjectives use the endings that agree with the *grammatical gender* of the word that they modify, so that their endings do *not* always match the ending of the noun that they modify. This is especially true for feminine nouns that do not end in ¬-, ¬-, or ¬¬- (plural). When an adjective modifies a collective noun (e.g., ), it may agree with its grammatical number (and be singular), or with the noun's collective sense (and be plural).

אִשָּׁה יָפָּה סוסים טובים	a beautiful woman good horses	Both nouns have the form (ending) associated with their genders, so the adjectives and nouns have the same endings.
עָרִים נְּדוֹלוֹת יָד חֲזָקָה נָשִׁים יָפּוֹת	great cities a strong hand beautiful women	All three nouns are feminine (despite their form); so the adjectives have the feminine ending.
עם נָרוֹל הָעָם הַהֹלְכִים	a great people [nation] the people who walk (Is 9.1)	Both adjectives agree with the noun, one with its grammatical number, the second with its collective sense.

### 11.1.2 Function

Adjectives in Biblical Hebrew have three functions, which are indicated by 1) whether or not the adjective and its substantive agree in *definiteness*; 2) the *word order* of the adjective and

substantive; and 3) the immediate *syntax*. The three functions may be called *attributive*, *predicate*, and *substantive*.

1. An *attributive* adjective and its noun agree in definiteness—both are either definite or indefinite—and form a noun phrase, like an adjective in English:

2. A *predicate* (or "verbal") adjective and its noun form a non-verbal clause, glossed using a form of "to be". The adjective is usually indefinite, the noun definite, but both may be indefinite, especially in poetry. The adjective, which *predicates* something about the noun, may precede or follow it.

3. When there is an adjective but no noun, the adjective "becomes" a noun—it is *substantive* (or "nominal"), and may function as a noun or as a relative clause. Indefinite substantive adjectives occur much more frequently in poetry than prose. Some adjectives occur so frequently as substantives that they can be considered nouns (e.g., more than 90% of the occurrences of [7], "old", are substantive, hence the gloss "elder"). An adjective in a construct chain is always substantive (Pr 15.28; Ex 12.21).

4. When both noun and adjective are indefinite (as is fairly common in poetry), the adjective's function must be determined from its context. For example, when the modified noun is the subject or object of a clause or sentence ("The great king went to war"), or object of a preposition ("for the great king"), then the adjective is attributive. When the noun and adjective form their own clause ("The king is great"), the adjective is predicate.

	Adjective with Noun		
	<b>Indefinite Noun</b>	<b>Definite Noun</b>	
Predicate	טוֹב כָּזְלֶךְ כָּוֶלֶךְ טוֹב A king is good. <sup>106</sup>	טוֹב הַפֶּּוּלֶךְ The king is good.	
Attributive	מַלְפָּה טוֹבָה a good queen <sup>107</sup>	הַמַּלְכָּה הַטּוֹבָה the good queen	

<sup>105.</sup> It may seem that we are *adding* "is", "was", &c. to the text. Not so. The predicate translation renders the Hebrew text according to the requirements of English syntax and grammar. Some translations (e.g., KJV, NKJV, NAS) italicize words to show that there is no form in the Hebrew text that directly corresponds to that English term. It is unfortunate that this practice gives the appearance of "adding to" to the text.

<sup>106.</sup> When an anarthrous adjective follows an indefinite noun, the context—the clausal syntax—determines whether the adjective is predicate or attributive. Hence מֶּלֶכֶּוֹ מוֹכ could be either a good king or a king is good.

<sup>107.</sup> See the preceding note.

	Adjective without Noun			
	<b>Indefinite Noun</b>	<b>Definite Noun</b>		
	מוֹב	הַמוֹב		
	a good one/person/man	the good one/person/man		
Substantive	he who is good / whoever is goo	od / [the /any] one who is good		
Substantive	מוֹבַה	הַמוֹבוֹת		
	a good woman	the good women		
	$she\ who\ is\ good$	the women who are good		

5. English adds "-er" to an adjective to show comparison ("taller", "holier") or uses the adverb "more" ("more wise", "more sure"). There is no comparative form in Biblical Hebrew, which compares two things by using the preposition זָל to introduce the thing to which something is being compared (the word introduced by "than" in English comparison). Comparative adjectives are always predicate.

```
... but a fool's wrath is heavier than both (Pr 27.3)

... and a poor [man] is better than a man of a lie [liar] (Pr 19.22)

Yhwh is greater than all gods. (Ex 18.11)

... for [they—i.e., the people] are stronger than we (Nu 13.31)
```

6. The "comparative *min*" also occurs with stative verbs, where the subject of the verb is compared to someone/thing else (1 Kgs 10.23).

```
בּינְבַּל הַמֶּלֶךְ שְׁלֹמֹה מִכֹּל מֵלְכֵי הָאָבֶיץ And King Solomon became greater than all the kings of the land ... (1 Kgs 10.23)
```

7. The word כל, all, is a noun in Hebrew; it therefore does not agree with the noun that it modifies, but usually occurs in construct with it as בל, all of, each of, every ... (more than 4000x). With pronominal suffixes (Lesson 14) it is written בל (c. 200x). When it [occasionally] occurs with the article, it refers to "everything" (i.e., "the whole [thing]"; 2 Sa 19.31; cf. Lv 1.9, 13; more than one-quarter of the occurrences of הַבֹּל are in Ec).

8. The word מאר, very, much, can strengthen adjectives and verbs, and so is often called an "adverb". מאר is not inflected for gender or number. It comes at the end of the phrase or clause, following the word that it modifies. [N.B.: מאר is strengthened by repetition (Nu 14.7).]

9. Adjectives follow construct chains; they do not interrupt them.

```
בּל־מַעֲשֵׂה יְהוָה הַנָּדל all of the great work of Yhwh (Dt 11.7 \parallel Jg~2.7) These are the last words of David (2 Sam 23.1)
```

108. The "x" is shorthand for "times" or "occurrences" [in Biblical Hebrew]. This means "two hundred times".

## 11.1.3 The Most Common Adjectives

This lists by frequency all adjectives used 50 times or more in Biblical Hebrew (\* indicates those which occur often or primarily as substantives).

רַע	bad, evil, disastrous (661x);		
רָעָה	fem. as subst.: disaster, tragedy, evil, wickedness	רָחוֹק	far, distant (85x)
מוֹב	good, pleasant; happy [of the heart] (612x)	קרוֹב	near(78x)
רַב	much, many (475x)	עָני	*afflicted, distressed, poor (76x)
צַדִּיק	just, innocent, righteous~(206 x)	בות	dead (72x)
יַבן י זבן	*old (187x); $elder$	זַר	$strange, different, illicit\ (71x)$
אַתֶר	another, other (166x)	בִּסִיל	*stupid, dull, insolent (70x); fool
חַכַם	wise, skilled (138x)	מלא	full (67x)
קרוש	$holy, set\ apart\ (115x)$	אָבִיוֹן	*poor (61x)
בּוֹעֲמ	few; subst.: a little (96x)	חָזָק	hard, strong~(56x)
חַלַל	dead, killed (94x); subst.: the dead	קטון	small, little, in significant~(54x)
שַׁהֹוֹר	clean, pure (94x)	חַרַשׁ	new (53x)
הָ <b>נְיִי</b> ם	whole, complete, entire, blameless~(91x)	שְׁנְא	worthless (52x); in vain (adverb); subst.: worthlessness
ಭ್ಲ೫	[ceremonially] unclean, impure (88x)	אַחֲרוֹן	behind, last (50x)

### 11.2 The Relative Particle

A relative clause modifies a noun or substantive by *relating* something about it. English relative clauses are introduced by a relative pronoun ("who", "which") and follow the word that they modify—"the prophet *who said*". Hebrew relative clauses are introduced by the relative 7 (more than 5500 times in Biblical Hebrew).

1. Like the relative pronoun in English, אש"ר normally follows the word that it modifies:

```
... the affliction of my people who are in Egypt (Ex 3.7)

הַפְּלְכִים אֲשֶׁר בִּנִצְּרְיִם ... the kings who were on the north in the hill country (Jos 11.2)

: בעז אֲשֶׁר מִבְּישְׁרָאֵל אֲשֶׁר מִבּישְׁרָאֵל וּ ... Boaz, who was from Elimelek's clan (Ru 2.3)

: שׁבִּישְׁרָאֵל אֲשֶׁר עִם־שָׁאוּל וְיוֹנְהָן:

: with [the] Israel[ites] who were with Saul and Jonathan (1 Sam 14.21)
```

- N.B.: English allows "implicit" relative clauses—i.e., those that do not begin with a relative pronoun, such as "the kings from the north" instead of "the kings who were from the north". In biblical narrative, however, relative clauses are nearly always explicit (written with אַשָּׁיִבּער).
- 2. When a relative clause modifying a "locative noun" ends with בְּשֶׁ, "there", the combination בַּשֶּׁ ... אָשֶׁ often functions as a relative locative adverb (בַּשֶּׁ ... אָשֶׁ, "where"):

```
י וְּשֶׁר־שָׁם בְּנֵי יִשְׂרָאֵל ... in the land of Goshen, where the sons of Israel [were], ... (Ex 9.26)

מָן־הַבָּּוְלוֹם אֲשֶׁר־אַתָּה שָׁם "... from the place where you are ..." (Gn 13.14)

י ווו Yhwh's temple, where the ark ... was (1 Sa 3.3)
```

3. When this type of relative clause describes a person, group, or thing, it is usually predicate ("who/which was/were/is/etc. there"):

```
ישׁם: ... the Amorites who were there (Nu 21.32)
```

4. The compound form בְּשִּשֶׁר (בְּאַשֶּׁר + בְּאַשֶּׁר) is a comparative particle, "as, just as," that often precedes a verb (especially verbs of command, instruction, etc.); following the introductory particle ירהי it is often temporal in the sense of "when":

```
יוְשָּהְ יְהְוָה לָהֶם כַּאֲשֶׁר עְשָּה Yhwh shall do to them just as he did ... (Dt 31.4)

As the proverb of the ancients says, (1 Sam 24.14)

Now when Samuel was old, ... (1 Sam 8.1)
```

N.B.: Biblical Hebrew has three syntagms that correspond roughly to the relative clause in English: (1) clauses introduced by the particle אָשָׁיָּג; (2) clauses formed by a substantive adjective (§11.1.2); and (3) clauses formed by a substantive participle (§12.2). Although these sound the same when rendered into English, the אַשָּׁיִג clause modifies a noun; the substantival adjective and participle have no noun to modify.

### 11.3 Non-verbal Clauses

A clause is a group of words that makes a *comment* (the predicate) about a *topic* (the subject). Although the word "predicate" is often used casually to refer to verbs, a predicate can be nearly any part of speech or connected group of words (syntagm). A clause can be a sentence, or merely part of a sentence (e.g., relative clauses, above). In these two examples, David is the subject; the rest of the clause tells us something about David:

a. David *wrote many songs*.
b. David *was a mighty warrior*.
ascribes an action to David (something that he did)
explains who/what David was (what kind of warrior he was)

Hebrew clauses that sound like (a) are *verbal* clauses (a verb is the main part of the predicate), but clauses like (b) tend to be *non-verbal*, with either a predicate adjective (Ex 9.27), noun, prepositional phrase, or adverb as the predicate. We will consider a clause non-verbal when it lacks an imperfect, preterite, perfect, imperative, predicate participle (Lesson 12), or infinitive (Lesson 16). We will also consider the more specific word in a non-verbal clause to be the subject, with (1) proper names and definite nouns more specific than generic nouns; (2) personal pronouns more specific than proper names and definite nouns; and (3) demonstratives more definite than personal pronouns.

```
איריק יהוה הַצַּדִּיק Yhwh is the righteous one (Ex 9.27)

ו אַנִי יהוה

ו אַ יהוה הַצַּדִּיק

I am Yhwh (Ex 6.2); pronoun as subject

אָחִי הוּא

he is my brother (Gn 20.5); pronoun as subject

Elisha said to them, "This is not the way,

nor [אֹן and not] is this the city. ..." (2 Kgs 6.19)
```

A clause is either syndetic (linked to its preceding cotext by a conjunction) or asyndetic (lacking a conjunction; these are relatively infrequent in biblical narrative). Disjunctive and preterite clauses are by definition syndetic, as is any other clause beginning with waw. Other types of clauses are also syndetic, such as those that begin with subordinating particles, such as לְּמַעֵּךְ, אֲשֶׁרְ, כִּי etc. It is not the first word or form that determines that a concatenation of words is a clause, however, but the presence of a topic and a comment.

# 11.4 Nominal Apposition

Nouns can also be modified by other nouns. In *apposition* one noun follows another, but they do not form a construct chain (since the first noun is usually definite, it cannot be in construct). If the first noun is a generic term (e.g., "the king"), the apposed noun is usually a personal name. If the first noun is a personal name, the second usually identifies him or her by office, position, or relationship (i.e., the aspect of that person that is contextually appropriate). A major clue to the presence of apposition is that proper names and definite nouns do not occur in construct:

(a)	הַבֶּּעֶלֶךְ הָוִד	King David (2 Sa 3.31; Samuel-Kings uses this syntagm)
(b)	דָוִד הַמֶּלֶךְ	King David (1 Ch 26.26; Chronicles uses this syntagm)
(c)	יְהוֹשֶׁעַ בִּן־נוּן	Joshua son of Nun (Ex 33.11)
(d)	שָׂרַי אֵשֶׁת אַבְרָהָם	Sarai, Abram's wife (Gn 16.1)
(e)	רָוִר עָבֶר יהוֹה	David, the servant of Yhwh (Ps 36.1)
(g)	רות הַמּוֹאֲבִיָּה אֵשֶׁת מַחְלוֹן	Ruth, the Moabitess, Mahlon's wife (Ru $4.10$ )
(f)	בָרוּךְ בֶּן נֵרִיָּהוּ הַסֹפֵּר	Baruch, son of Neriah, the scribe (Jr $36.32$ )

In (c) – (e), a construct chain is apposed to the proper name; in (f), a second apposition ("the scribe") further describes Baruch; in (g), a second apposition, which is also a construct chain describes Ruth as "Mahlon's wife". Understanding this requires reading the string of words to see how they are related to each other, as well as general knowledge of biblical context. These examples also illustrate the frequent interdependence of construct chains and apposition.

# 11.5 Concepts

adjective	attributive	comment	relative	substantive
apposition/apposed	clause	predicate	$\operatorname{subject}$	topic

# 11.6 Vocabulary

copper, bronze	נָהֹשֶׁת	.158	other, another (adj.)	אַחֵר	.149
service, servitude, labour, work	ַעבורָה עבורָה	.159	who, which, what, that; when	אֲשֶׂר	.150
mouth	פֶּה		[just] like, as; when	בַּאֲשֶׁר	150
mouth of (construct)	Ė	160	large, big, great (adj.); be/become large, great (st. vb.)	נָדוֹל	.151
holiness, "apartness"	לָרֶשׁ	1.01	old; elder (adj.); be/become old (st. vb.)	isi	.152
holy, sacred (adj.) <sup>109</sup>	קרוש	—.161	good (adj.); be/become good (st. vb.)	מוֹב	.153
much, many (adj.)	רַב	.162	honest, upright, right (adj.); thus, so (adv.)	ڌا	.154
bad, disastrous; evil, wicked (adj.)	רַע	.163	before (temporal & locative), in the presence of, in front of	לִ <b>פְנֵי</b>	.155
bad, disastrous, evil, wicked (adj.)	רָשָּׁע	.164	wadi (temporary stream or its valley; rarely perennial stream, e.g., Jabbok)	נַֿחַל	.156
		105	horse, stallion (m.)	סוּס	157
gate (of a city)	שַעַר	.165	mare	סוּסָה	.157

### 11.7 Exercises

1. After studying the forms of שָׁבֶּה ,נְּדוֹל ,שוֹב (\$11.1.1), gloss these phrases and clauses, parsing any verbal forms. Be prepared to explain their structure and the function of the adjectives.

הַאִּישׁ הַנָּרוֹל אֲשֶׁר בַּשָּׂדֶה	.g	נָּדוֹל הָאֱלֹהִים	.d	a. הָאִישׁ הַמוֹב
הָעִיר בַּמִּדְבָּר קְטַנָּה	.h	הֶעָרִים עַל־הֶהְרִים	.e	b. הָאִשָּׁה יָפָה מְאֹר
זקן אַבִי הַכֹּהַן	.i	הבקר אשר על-ההרים	.f	c. האיש אשר בבית

<sup>109. &</sup>quot;Holy" and "sacred" are synonyms with different histories: "holy" comes from Old English  $h\bar{a}lig$ , "sacred" from Latin sacrare.

2. Gloss these phrases and clauses, parsing the verbs and identifying the function of any adjectives.

Ps 145.9; remember that 55 is a noun

a. טוב יהוה לַכּל

Jon 1.10; איר fear, be afraid; ירא fear (noun); an object from the same root as its verb is called a "cognate accusative", which is a common syntagm in Biblical Hebrew

b. וַיִּירְאוּ הָאֲנָשִׁים יִרְאָה נְּדֹלְה

Is 6.3; מְלֹא this [one]; אָבֶא host, army; מְלֹא fulness, that which fills (n.m.); וֹדְבוֹרְא, glory+his [Your gloss should differ from most English versions.]

י וְקַרָא זֶה אֶל־זֶה וְאָמֵר קרוש קרוש קרוש יהוה צְבָאוֹת מִלֹא כַל־הַאָּרֵץ כָּבוֹרוֹ:

Jg 19.20; the last word is a quotation

d. ויאמר האיש הזקן שלום

2 Kg 18.28; Assyria

פּור שָׁמָער שָׁמָער הַבֶּר־הַמֵּלֵךְ הַנָּרוֹל מֵלֵךְ אַשׁוּר .e

2 Sam 4.11; הרג innocent; בְּדִיק house+his; בְּיִר bed+his

אָנָשִׁים רְשָׁעִים הָרְגוּ אֶת־אִישׁ־צַּדִּיק בְּבֵיתוֹ על־מִשְׁכַבוּ על־מִשְׁכַבוּ

1 Kgs 8.3; לְיֵבְאוֹ they [m.p.] went; ווְיְטְאוֹ they carried

g נַיָּבֹאוּ פֿל זִקְנֵי יִשְׂרָאֵל נַיִּשָּׁאוּ הַכּהַנִּים אָת־הַאָּרוֹן:

Pr 14.19; שׁחוּ they bow (down); יֹבְּנֵי in the presence of; רְעֵּע / רַע bad, evil, wicked; the verb is elided from the second line

ו. שַׁחוּ רָעִים לִּפְנֵי מוֹבִים. וּרשׁעים על־שערי צדיק:

Lv~11.45; וְהְיִיהֶם and you [m.p.] shall be; אָני I; because, for (that)

i. וָהָיִיתֵם קַדֹשִׁים כִּי קַדושׁ אָנִי:

Jr 7.9; אַחֶרי after

ים אַחָרִים אָחָרִי אָלהִים אָחַרִים j אשר לא־ידעתם:

2 Chr 2.4; בוֹנֶה I; בוֹנֶה building (a participle functioning as a predicate adjective); I- our

ג וְהַבַּיִת אֲשֶׁר־אֲנִי בוֹנֶה נָדוֹל k פי־גדוֹל אלהינוּ מפּל־האלהים:

2 Chr 18.30; Aram; צְּוָה [he] commanded; בְּבָּב chariot; אָב saying; אָבָר אָב Do not fight; בי but; לבָּד לְבָר מוֹץ (him alone)

וּמֶלֶךְ אֱרָם צוּוָה אֶת־שָׂבִי הָרֶכֶב לֵאמֹר
 לא תּלְחֲמוּ אֶת־הַקְמוֹ אֶת־הַנְּדוֹל
 פי אם־את־מלד ישראל לבדו:

Josh 10.2; מַמְלֶּכֶה one of; מַמְלֶּכָה kingdom; אוֹת she, it; הְ- her, its; שמדוסר; Gibeon, Ai

שִיר גְּדוֹלֶה גִּבְעוֹן בְּאַחַת עָבֵי הַפַּמְלֶכָה
 וְהִיא גְדוֹלֶה מִן־הָעֵי
 וְכֶל־אַנָשֵׁיהָ גְּבֹּרִים:

## 11.8 Enrichment: Reading a Bulla

This is a greatly enlarged drawing of a *bulla*, the clay impression of a seal; the original is thumbnail-sized.



לברכיהו בנ נריהו הספר of Berechyahu ben Neryahu the scribe or (using more familiar forms of the names): Belonging to Baruch son of Neriah the scribe (cf. Jr 36.32)

This is a greatly enlarged copy of a typical *bulla*, with an inscription consisting of the owner's name (with *lamed* of possession), followed by "son of", his father's name, and his occupation. The appositions between "Baruch" and "son of Neraiah" on the one hand and "the scribe" on the other, identify both men by their fathers' names and their occupation or position in society. The *bulla* is thus the owner's "signature".

- 1. Both names end in -yahu, a variant of -yah that occurs in Biblical Hebrew. [Jeremiah's name occurs with both endings: יְרְמִיָה (8x; only in Jr 27.1–29.1) and יְרְמִיָה (>110x; in the rest of the book; never in 27.1–29.1).]
- 2. Since the names of the father and son, as well as the occupation, match the biblical references, this particular bulla most probably records the personal seal of the scribe named Baruch ben Neraiah who worked for Jeremiah, and would have been affixed to documents (long since deteriorated) that he wrote, transcribed, or witnessed.
- 3. The same form of personal identification was in use long before the Israelite monarchy and the period of the canonical prophets. In Josh 1.1, Joshua is identified as מָשֶׁרֶת מֹשֶׁרָת מֹשֶׁר , Joshua son of Nun, servant of Moses; Joshua—not his father—was Moses' assistant; Baruch was a scribe, according to the information on this bulla.
- 4. This bulla appeared on the antiquities market without any reference to its provenance. This means that its interpretation lacks the controls that its discovery *in situ* (in place) would have provided, such as depth, occupational or destruction layer, etc.
- 5. You can find more information on the paleo- or archaic Hebrew (Canaanite) alphabet at many sites on-line.

# Lesson 12

### THE PARTICIPLE

The verbal system of Biblical Hebrew includes forms that are called both "participles" and "verbal adjectives", since they are based on verbal roots and are functionally adjectives. Unlike English participles (forms that end in "-ing"), Hebrew participles can be identified by their vowels, a prefixed -in most verbal stems), 110 and syntax. More than one-tenth (about 13%) of all verbal forms in Biblical Hebrew are participles. They are especially common in biblical poetry.

### 12.1 Form

All participles are inflected for gender and number in order to agree with the word that they modify. They use the same endings as adjectives and nouns. Like adjectives, participles agree with the *grammatical* gender of the word that they modify. The *qal* has two participles—active and passive.

		Qal Active	Participle	Qal Passive	Participle
		Singular	Plural	Singular	Plural
Masc.	abs. const.	בזשׁל	מֹשְׁלִים מֹשְׁלֵי	בָּזשׁרּל בִזשׁרּל	בְזשׁוּלִים בְזשׁוּלֵי
Fem.	abs.	מֹשֶׁלֶת מֹשְׁלָת	בזשְׁלוֹת	בְזִשׁוּלָה בְזִשׁוּלַת	מְשׁוּלוֹת

- 1. The *qal active* participle always has an o-vowel (holem or holem-waw) after the first radical.
- 2. The *qal passive* participle always has a *u*-vowel (*šureq*, rarely *qibbus*) after the *second* radical.
- 3. Unlike the other verbal conjugations, participles can be articular. Like the infinitive construct, they can occur with prepositions and pronominal suffixes (Lesson 14).

## 12.2 Function (HBI n2.2.5)

The participle in Biblical Hebrew is an adjective, with the same functions as the adjective—attributive, predicate, and substantive. The rules for identifying participal function are the same as for the adjective (§11.1.2).

1. *Attributive*, or *adjectival* participles usually follow, and agree in definiteness with the word that they modify. Although they are attributive, their verbal nature means that they can be glossed in several ways, often as relative clauses (cf. Pr 8.34; Dt 1.38); for example, Is

<sup>110.</sup> The term "stems" refers to various patterns of vowels and prefixes used to modify the function of the verbal root (Lesson 18).

<sup>111.</sup> There are about thirty-five feminine construct qal participles in Biblical Hebrew; few of these are strong verbal roots. The most frequent occurs in the phrase יְבַת הְלֶב וּדְבַשׁ, "flowing with milk and honey" (20x; always fsc Q Ptc from the root אוֹר, "flow").

40.3 could also be rendered "a voice which was calling, ..." Their temporal reference (past, present, future) is entirely contextual:

```
אַשְׁרֵי אָדָם שֹׁמֵעַ לִּי How happy is the man who listens to me, ... (Pr 8.34)

A voice calling, "In the wilderness ..." (Is 40.3)

Joshua son of Nun, who stands before you (Dt 1.38)

judgment that is written (Ps 149.9)

Shallum ..., the keeper of [who keeps or the one who keeps] the garments (2 Kgs 22.14)

He sent away the people who had carried the tribute (Jg 3.18)
```

2. Predicate, or verbal participles may precede or follow the word that they modify; the words disagree in definiteness. In narrative, predicate participles tend to occur in disjunctive clauses, where they function much like finite verbs. A predicate participle is technically "tenseless"—its temporal reference depends on the context, as does its nature as simple or continuous action. Note that the last five examples in this list occur in disjunctive clauses (§6.6):

אַלהִים מֹשֵׁל בִּיַעַקֹב	God rules in Jacob (Ps 59.14)
צִּרְקָתוֹ עֹטֶדֶת ֹלָעֵר	His righteousness $stands$ for ever (Ps 112.9)
והם לא יָדעוּ כִּי שׁמֵע יוֹמֶף	But they did not know that Joseph was listening (Gn 42.23)
וַעַתַלֹיָה מֹלֵכָת עַל־הָאָרץ:	Now Athaliah $was \ ruling$ over the land $(2 \ \mathrm{Kg} \ 11.3)$
וּפְלִשְׁחִים עֹמְדִים אֶל־הָהָר מִזֶּה	Now the Philistines <i>were standing</i> on the hill on this side (1 Sam 17.3)
וּמַלְפַּת־שְׁבָא שׁמַעַת אֶת־שֵׁמַע שְׁלֹמֹה	Now the queen of Sheba $heard$ the report of Solomon (1 Kgs 10.1)
וְהִיא יֹשֶׁבֶת בִּירוּשָׁלַחִ	Now she $lived$ in Jerusalem (2 Kgs 22.14)

Depending on the context, and the semantic *load* of the verbal root, a predicate participle following הַנָּה or הַנָּה may suggest the speaker's sense of immediacy:

```
קביה שְׁמֵים הֵדְשִׁים הַדְשִׁים הַרְשִׁים הַעְּשִׁה הָבְּר בְּיִשְׂרָאֵל I am doing [about to do] a thing in Israel (1 Sa 3.11) וְהָנֵה אָנֹכִי יֹבֵר אֲלֵיך וֹבֵר אֵלֵיך וֹבֵר אֵלֵיך וֹבֵר אֵלֵיך וֹבִר אֵלֵיים הַבְּישִׁרְאֵל I am going to come down [coming] to you (1 Sa 10.8)
```

3. When there is no substantive for the participle to modify, it is "its own noun", and thus *substantival* (nominal), glossed by a pronominal relative clause ("he who ...", "the one who ...", "whoever ... ", etc.). As Jos 2.24 suggests, all participles in construct chains are substantive.

```
א יְהְנְהְ בְּיָשְׁרוֹ יְרֵא יְהְנָה Whoever walks in his honesty fears Yhwh (Pr 14.2)
איהוה שׁמְעֶרֶ "Yhwh is the one who watches you [ = "your watcher"] (Ps 121.5)
אָרֶץ All the inhabitants of the land (Jos 2.24)
```

4. Some verbs occur primarily as substantive participles (e.g., the verbal root איב occurs 281 times; all but two are substantive participles). Words listed as nouns that have the vowel pattern o-e (i.e., holem - sere) are qal participles that were used primarily as substantives (e.g., holem; שׁפֵּט, scribe).

```
דְּבֶּרְ אָּלְכִי נֹתֵן אֶת־אֹּיְבְךְ בִּיְדֶּךְ I am about to give [predicate ptc.] your enemy into your hand (1 Sam 24.4)
```

5. Since they are *verbal* adjectives, participles can govern direct and indirect objects. They also occur with pronominal suffixes (Lesson 14); the suffix may indicate pronominal possession or it may identify the [pronominal] direct object of the action described by the participle:

ו שׁמִּוֹרֶךְ: שׁוֹכֵזר יְשֹׁרָאֵל: ... שׁוֹכֵזר יְשֹׁרָאֵל: ... שׁוֹכֵזר יְשֹׁרָאֵל: He who watches you ... he who watches Israel (Ps 121.3b, 4b)

I am Yhwh, [he] who heals you (Ex 15.26); or your healer

# 12.3 Concepts

active nominal participle predicate verbal adjectival attributive passive substantive

# 12.4 Vocabulary

there is/are (opposite of אָנין/אָנין)	רֵשׁ	.175	ram	אַיִל	.166
death; מוֹת, death of	בָּיוֶת	.176	choose (the preposition - a often introduces its object)	בָּתַר	.167
in front of, before, opposite	נֶגֶר	.177	mighty man, warrior	וְבּרַר	.168
work, occupation	מְלָאכָה	.178	generation, life-span	דור	.169
count; write, record	סָפַר	179	seek, inquire (cf. מַּדְרָשׁ)	דָרַש	.170
scribe, secretary, recorder (ms Q Ptc)	ספר	179	kill	דָרַג	.171
opening, entrance	<b>פֶּ</b> תַח	.180	sacrifice (n.)	<u>וֶּבֶת</u>	.172
ask [for], request	הָאַל	.181	outside (noun and prep.); street	חוץ	.173
oil (usually olive oil)	שָׁמֶן	.182	wisdom, skill	חְכְמָה	.174

### 12.5 Exercises

After learning the forms of the *qal* participle, *gloss* these phrases and clauses, *parsing* the verbs, and *identifying* each participle's function as either attributive, predicate, or substantive (adjectival, verbal, nominal).

2 Chr 22.12; Athaliah	וַעֲתַלְיָה מֹלֶכֶת עַל־הָאָרֶץ:	.1
Is 9.1; בְּלְנְזֶּוֶת they saw (3cp Q P); צַּלְכָזְּוֶת death-shadow; נגה it shined; על + (their/them) + עֲלֵיהֶם	הָעָם הַהֹּלְכִים בַּחֹשֶׁךְ רָאוּ אוֹר נָּדוֹל ישְׁבֵי בְּאֶרֶץ צַלְטָוֶת אוֹר נָנָה עֲלֵיהֶם:	.2
Ps 59.14b; וְיִרְעוֹ and they will know (3 mp QF); אָפָס end; Jacob	וְיֵדְעוּ פִּי־אֱלֹהִים מֹשֵׁל בְּיַעֲקֹב לְאַפְּסֵי הָאָרֶץ	.3
1 Sam 3.3; בּיכָל temple; שָׁן there, in that place; Samuel	ּוּשְׁמוּאֵל שׁכֵב בְּהֵיכַל יְהוָה אֲשֶׁר־שָׁן אֲרוֹן אֱלֹהִים:	.4
Ps אבר (Ps 147.3; שבר break) אבר	הָרֹפֵא לִשְׁבוּרֵי לֵב	.5
Ec 7.15; 기 + 구구 보 + 그-, in + righteousness + his	וַשׁ צַהִּיק אֹבֵד בְּצִדְקוֹ	.6
Ps 58.12	יֵשׁ־אֱלֹהִים שֹׁפְּטִים בָּאָרֶץ:	.7

Gn 25.28; four names!	ַנַיֶּאֱהַב יִצְחָק אֶת־עֵשָּׁו וְרִבְקָה אֹהֶכֶת אֶת־יַעֲלְב:	.8
Ps 75.8	פִּי־אֱלֹהִים שׁפֵּט	.9
Ps 106.3; עשה אַשְׁרֵי (trad., blessed); עשה do; קיקה righteousness, innocence; עָדָקָה time	אַשְׁרֵי שֹׁלְוְרֵי מִשְׁפְּט עשֵׁה צְדָקָה בְּכָל-עֵת:	.10
1 Sam 18.16; אוֹה he; איַ ms Q Ptc < צ' go out, leave; אַבְּ ms Q Ptc < אוֹב come/go in; בוּקני + before + them; David	וְכָל־יִשְׂרָאֵל וִיהוּדָה אֹהֵב אֶת־דָּוִד פִי־הוּא יוֹצֵא וָבָא לִפְנִיהֶם:	.11
Jg 4.4; בְּהֹיא she; עֵת that; עֵת that; עַת time; Deborah, Lapidot	וּדְבוֹרָה אָשֶּׁה נְבִיאָה אֲשֶׁת לַפִּידוֹת הִיא שֹפְטָה אֶת־יִשְׂרָאֵל בָּעֵת הַהִּיא:	.12
Jr 22.11; אָבְי + לּאָבְי father + his; Shallum; Josiah; Judah	פֹה אָמַר־יהוה אֶל־שַׁלָּם בֶּן־יֹאשִׁיָּהוּ מֶלֶךְ יְהוּדָה הַמֹּלֵךְ תַּחַת יֹאשִׁיָּהוּ אָבִיו	.13
Lv 14.47; בגד + יו 'he will wash; בגד + יו 'he will wash; בגד + יו garments + his (suffixed to a plural noun; cf. #6)	וְהַשֹּׁכֵב בַּבַּיִת יְכַבֵּס אֶת־בְּנָדִיוּ וְהָאֹכֵל בַּבַּיִת יְכַבֵּס אֶת־בְּנָדִיוּ:	.14
1 Sam 17.3; מָלֶן + חֲה on one [this] side (תַּן + חֲה) Philistines	וּפְּלִשְׁתִּים עֹמְדִים אֶל־הָהָר מִזֶּה וְיִשְׂרָאֵל עֹמְדִים אֶל־הָהָר מִזֶּה	.15
Jr 23.2; לֶבֶן therefore (בְּלֹי, בְּן); ליבֶן concerning; both participles are from the root רעה shepherd, tend (the mp ending "replaces" the final $\overline{a}$ - of the root)	לָבֵן כֹּה־אָבֵּר יהוה אֱלֹהֵי יִשְׂרָאֵל עַל־הָרֹעִים הָרֹעִים אֶת־עַמִּי	.16
Ps 107.2a; גאל <i>redeem</i>	יאמָרוּ נְאוּלֵי יהוה	.17

### 12.6 Enrichment: Participles & Poetic Compression

Participles are especially common in the book of Proverbs, probably because they allow highly compressed syntax, perhaps also to impart a "timeless" and "universal" air to the sayings. In Pr 17.9, for example, the use of four participles allows the proverb to be compressed into only eight words:

```
אָהֶבְקשׁ אָהֲבְה מְּהַבְּשׁע מְבַקּשׁ אַהְבָּה Whoever conceals a transgression seeks love; יְשׁנֵה בְּדָבָר מַפְּרִיד אַלּוּרָ:

And whoever repeats a matter separates a friend [friends] (Pr 17.9)
```

At times, however, compression can be confusing. How should we read these lines? Which is primary—seeking or concealing, repeating or separating? Since our experience suggests that talking about offenses can destroy relationships, but that this is not the only reason for relationships to fail, we would probably read Pr 17.9b as suggested above (rather than "Whoever separates friends repeats a matter").

In 17.9a, however, either participle could be read as the subject, so that an alternative interpretation (and translation) would be "Whoever seeks love conceals a transgression". This line may even be deliberately ambiguous, written in order to allow or even encourage both understandings. The decision to *gloss* it in one way or the other, however, is essentially arbitrary, since either participle can be predicate or substantive.

Word order is not always a reliable guide to syntax or function, especially in biblical poetry, so that we must reflect on the content of the proverb in order to translate it appropriately.

In Pr 12.1a, however, the parallelism helps us determine that the first participle is the subject (substantive) and the second the predicate, since the predicate is elided from the second line, and since "loves discipline" parallels "hates correction", we follow the first reading:

```
אהב הוּסָר אהב דְּעַת Whoever loves discipline loves knowledge; :ושׁנא תוֹכחת בער: And whoever hates correction [loves] stupidity (Pr 12.1)
```

It may seem that we have merely read the Hebrew as though it followed English word-order, but our interpretation (and therefore translation) is actually based on the parallels between the two lines. The general principle here is the frequent omission [elision] of the predicate from the second of two parallel lines of biblical poetry.

Two passive participles (Lesson 19) allow even greater compression in Pr 27.5—only five words:

```
בה מאָהָבה מְּמְבָּה מִיּבְה מִיּבְה מִיּבְה מִיּבְה מִיבְּה מִיבְּיה מִיבְּיה מִיבְּה מִיבְּה מִיבְּיה מִּיבְּיה מִיבְּיה מִיבְיה מִיבְּיה מִיבְּיּים מִיבְּיה מִיבְּיה מִיבְּיה מִיבְּיה מִיבְּיים מִּיבְּיּים מִיבְּיּים מִיבְּיּים מִיבְּיּים מִּיבְּיּים מִּיבְּיּים מִיבְּיּים מִּיבְּיּים מִיבְּיּים מִיבְּיּים מִּיבְּיּים מִיבְּיּים מִּיבְּיּים מִּיבְּיּים מִּיבְּים מִיבְּיּים מְיבְּיבְּיּים מְיבְּיבְּיּים מִיבְּיבְּיּים מְיבְּיבְּיבְּים מְיבְּיבְי
```

This could also be rendered so that the English syntax corresponds to the Hebrew:

Better a rebuke revealed than love concealed.

Nothing is gained beyond (perhaps) a certain "poetic" feel due to the rhyme of "revealed" and "concealed"; both renderings are as compressed as English allows. Or, if we wanted to add a poetic structure that is not present in the Hebrew sentence, we could invert the order of the last two words so that we read **noun** – adjective … adjective – **noun**, creating a grammatical chiasm, but this may be overly clever.

Better a *rebuke* revealed than concealed *love*.

# Lesson 13

# Pronominals (I)

One challenge in writing or speaking is keeping track of who is acting or speaking, and whether or not this is a new person or someone already mentioned in the discourse. Another challenge is to write so that the result "holds together", or is "cohesive". Pronouns are a *cohesive* device (§6), a linguistic "glue" that binds together a discourse. English tracks clausal subjects pronominally (e.g., "Then *he* went ..." or "After *she* had taken ..."), rather than by repeating the subject's name. Pronouns are thus called "anaphoric" (Greek *ana*, "above"), since they usually refer *back* to someone or something previously mentioned (traditionally called the "antecedent"). 112

Biblical Hebrew has two sets of pronouns—individual words, called "independent pronouns", and suffixes, called "pronominal suffixes" (Lesson 14). Both sets are inflected for person, gender, and number to link them to their "antecedent".

Independent personal pronouns identify the subject of the clause; these "subject" pronouns, however, are not merely cohesive—they also function on the level of discourse, a "higher-level" function that explains why Biblical Hebrew has independent subject pronouns alongside the PGN of the finite verb. [§13.1.2]. The third person independent pronouns (along with a few other forms) also function as demonstrative adjectives ("this", "these", "that", "those").

*Pronominal suffixes* show pronominal possession ("my", "her", "their"), indicate the pronominal objects of verbs and prepositions, and the pronominal subjects of the infinitive construct (§16.1.1).

# 13.1 Independent Pronouns

Pronominal forms in Biblical Hebrew have person, gender, and number. Independent pronouns usually identify the subject of their clause; about 20% of all independent personal pronouns occur with the conjunction waw as part of the first form in disjunctive clauses (w + pronoun).

### 13.1.1 Form

Person	Gender	Singular			Plural		
1st	common	אָנֹכִי	אָנִי אָנֹכִי		נַרְנּרָ	אַנַחְנוּ	we
	masc.		אַתָּה			אַתִּם	
2nd	fem.	אַתְ		you		אַתֶּן	you
	masc.		הוא	he, it	הַם	הַמָּה	th an
3rd	fem.	הָוא	הָיא	she, it		הַנָּה	they

<sup>112.</sup> Pronouns can be cataphoric, referring to something that follows ("Although he awoke early, John ...)"; this function is rare in Biblical Hebrew.

<sup>113.</sup> Apart from commands, English sentences have explicit subjects, either nominal or pronominal (English also uses a "dummy" subject, as in "It's raining" and "There's one in here"). Independent subject pronouns in Biblical Hebrew often "sound" redundant (or "emphatic") to English readers when they occur alongside a verbal form that indicates the PGN of its subject. They are not actually redundant, because: (1) all communication is as efficient as possible (superfluity is only apparent, never real); and (2) their function is related to the larger context in which they occur, including the genre and the relationship of their clause to the preceding clause. This will become more clear as you begin to read the biblical text.

1. The basic form is distinct for each person; gender and number is distinguished by the end of the form:

Person	Form	
1st	- 38	I, we
2nd	- সঙ্গ	you
3rd	- T	he, she, it, they

- 2. The "double forms" differ primarily in frequency and distribution:
  - a. אָנֹכִי (1cs) is more than twice as frequent (803x) as אָנֹכִי (c. 350x), but in some biblical books one form dominates, for example

	אָנֹכִי	אַני
Dt	55x	6x
Ezk	1x	155x

- b. The longer 1cp form (אַנַחנּג, "we") occurs about 115 times in Biblical Hebrew, the shorter form (נַחָנּג) only six times.
- c. The longer 3mp form (הֶּנְּהָה, "they") is slightly more frequent (c. 55%) than הֵה; as with 1cs (אָני/אָנִכי), they are not distributed evenly:114

	הַמָּה	הַם
Gn	4x	17x
$\mathbf{E}\mathbf{x}$	5x	17x
Lv	1x	18x
Ps	25x	3x
Ezk	57x	$8x^{115}$

d. "She/It"—הוא (3fs written with -w-)—is "normal" in the Torah, but is written דוא in the rest of the Bible. 116

# 13.1.2 *Function (HBI §1.5.1)*

- 1. An independent pronoun *always* means that you are looking at a *clause*, whether or not the pronoun comes first in the clause.
- 2. Independent personal pronouns usually identify the *subject* of a verbal or non-verbal clause ("I", "she", "we"). They do *not* show pronominal possession (e.g., "my", "your") or the pronominal objects of verbs or prepositions (e.g., "him", "for them"). The examples illustrate its use with various types of predicates—a noun (Gn 3.19; Ex 6.2), adjective (Ezk 42.14), finite verb (Gn 41.15), and participle (Nu 33.51):

```
קּיִר אַפְּר אַהְה For you are dust, ... (Gn 3.19)

ווא בי יהוה אַני יהוה I am Yhwh (Ex 6.2).

קי-קּרֶשׁ הַנְּישׁ הַנָּה For they [fp] are holy (Ezk 42.14).

And I heard about you ... (Gn 41.15)

When you cross the Jordan ... (Nu 33.51)
```

- 114. When two 3mp pronouns occur in the same v., both forms may be used (7x), although both are repeated in some vv. (7x) הַמָּה 7x).
- 115. In Ezekiel, the clause בֵּית מָרֵי הֵמָה/הָם, for they are a rebellious household, occurs seven times, six times with הַבָּו as the subject, once with הַב
- 116. The 3fs form איז—with yod—occurs ten times in the Torah out of more than 150 occurrences in those books.

Independent pronouns also occur in non-verbal clauses, apparently signaling the non-verbal predication:

יהוה הוא הָאֱלֹהִים Yhwh [—
$$he$$
] is [the] God! (1 Kg 18.39). For the goodness of all of the land of Egypt [ $it$ ] is yours (Gn 45.20).

4. Independent pronouns often occur with the conjunction -¬, creating a disjunctive clause (§6.6). After a conversation between Joseph and his brothers, the narrator finally explains why Joseph's brothers thought that they were secure in talking in front of him (Gn 42.23). The added information of Jg 11.39 makes the virginity of Jephthah's daughter explicit.

The change of subject that is often signalled by an independent pronoun may also imply a contrast between the events or actions described by two clauses, especially when a disjunctive clause begins with w + pronoun (cf. 2 Chr 13.11 (Exercise #16)). The contrast is thus appropriately signalled in English by rendering the conjunction as, for example, "but", "now", "but as for her".

Although the contrasting clause—"every great matter they shall bring to you"—is left out of Exercise #6 (Ex 18.22), the disjunctive clause that ends the sentence again signals a contrast, here by beginning the clause with the object (waw + non-verb) rather than the subject.

5. The only affix that can be attached to the independent personal pronouns is the conjunction -...

### 13.2 Demonstratives

Demonstratives *point out* or *point to* a person or object ("this", "that", "these", "those"), and can be thought of as making an articular word even more definite or specific (contrast "this scroll" with "the scroll").

# $13.2.1 \, Form$

	Gender	Sing	ular	Plu	ral
	masc.	וַה		7	
"Near"	fem.	זאת	this	אֵלֶה	these
	masc.	הוא	_	הַמָּה	
"Far"	fem.	הִיא	that	הַנָּה	those

The paradigm of the demonstratives overlaps the paradigm of the personal pronouns (above). The "far" demonstratives are the same as the third person personal pronouns. They are demonstrative primarily when they are attributive (§13.2.2(5), below).<sup>117</sup>

### 13.2.2 *Function (HBI §1.5.2)*

- 1. Since demonstratives are essentially adjectives, they can be either predicate or attributive. Unlike adjectives, they are not substantive.
- 2. Like adjectives, demonstratives agree with the grammatical gender and number of the word that they modify.

117. Their discourse functions may differ, but there is little functional difference between "That is the king" and "He is the king".

3. When they are *predicate*, (1) demonstratives are *anarthrous*; (2) they tend to *precede* the word that they modify; and (3) they are usually the *subject* of the clause ( $\overrightarrow{h}$ ), the second demonstrative in 2 Kgs 6.19, occurs eleven times in Biblical Hebrew):

```
את הָאָרֶץ This is the land (Nu 34.2) היא הְּעִיר הַגְּּרֹלָה That [it] is the great city (Gn 10.12) אַלֶּה שְׁמוֹת These are the names (Ex 1.1) ביאטר אַלְשָׁע לא זֶה הַהֶּרֶךְ Elisha said to them, "This is not the way, nor is this the city. ..." (2 Kgs 6.19)
```

4. Attributive demonstratives follow the word that they modify, and are articular:

5. An articular "third person pronoun" is therefore actually an attributive demonstrative:

```
in those days (Jr 3.16)<sup>118</sup> בְּיָמִים הַהֵּמְּה
א בְּעֵת הַהוּא at that time (Nu 22.4)
העיר הזאת this city (Gn 19.20)
```

6. Usually the demonstrative immediately follows the noun that it modifies. If the noun is modified by an adjective (or is in construct), the attributive demonstrative follows the entire phrase, after any adjectives, or after the final word of the construct chain, or both. In Gn 2.12, the adjective after the attributive demonstrative is predicate:

```
this great thing (1 Sa 12.16)

הַּבְּרַ הַנְּדוֹל הַאָּת this great evil (Gn 39.9)

Just as I brought upon this people all this great disaster (Jr 32.42)

and the gold of that land is good (Gn 2.12)
```

# 13.3 Interrogative Pronouns

Biblical Hebrew uses two *uninflected* interrogative pronouns to ask questions about persons ("who?", "whom?") and things ("what?" "how?"). Both are normally "fronted"—they begin their clause.

### 13.3.1 The Interrogative מי

The uninflected interrogative מי, "who", is always definite, and always asks about a person.

1. If there is no verb, מֵי is usually the subject of a non-verbal clause (but cf. Ru 2.5, #3, below):

```
יה בְּרְעֹה מִי יְהוָה Pharaoh said, "Who is Yhwh, ...?" (Ex 5.2)

"Who are you (m.p.)?" (Jos 9.8)

"Who are these men ...?" (Nu 22.9)

"Whose daughter are you?" (Gn 24.23)

"Who did this thing?" (Jg 6.29; cf. Jg 15.6)

"Who has heard [such a thing] as this?

Who has seen [such things] as these? (Is 66.8)
```

118. The phrase "[in] those days" accounts for nearly three-quarters of all occurrences of the 3mp demonstrative.

2. When מי is the object of the verb, it has the sign of the object, but still begins the question (and is rendered "whom"):

```
אֶת־מִי תַעֲבֹדוּן "Whom will you serve?" (Jos 24.15)
אַת־מִי אָשְלַח וּמִי יֵלֶדְ־לָנוּ "Whom shall I send, and who shall go for us?" (Is 6.8)
```

3. also functions as the object of prepositions (in Ru 2.5, the ל shows possession):

```
אַחֵבי מִי יָצָא מֶלֶךּ יְשְׂרָאֵל After whom has the king of Israel gone out? (1 Sam 24.15)

To whom does this young woman belong?" (Ru 2.5)
```

# 13.3.2 The Interrogative מה

The uninflected interrogative מָּה, "what", is always *indefinite*, and does *not* refer to persons. If there is no verb, מוֹה is the subject of a non-verbal clause.

1. מה also occurs in indirect questions:

```
They did not know what it [was] (Ex 16.15)
```

2. מָה may also ask "why", often in combination with לָמָה) or לָמָה, "for what?"):

```
קה אַנְחְנוּ ישְׁבִים פֿה "Why are we sitting here ...?" (2 Kgs 17.3)

"Why didn't you come to me?" (Nu 22.37)

And David said to Saul,

"Why do you listen to men's words, ...?" (1 Sam 24.10)
```

3. אָה is spelled with three different vowels, depending on the first letter of the following word; there is no difference in function:

#What? מָה What? מַה What? מַה What?

# 13.4 Frequency

There are 8,629 independent pronominal forms in Biblical Hebrew:

Personal (subject) 5,001 Demonstratives 2,651 Interrogative 977 (קוֹה (554x), מָר (423x))

## 13.5 Concepts

antecedent demonstrative interrogative pronoun cohesion independent pronoun pronominal subject

# $13.6\ Vocabulary^{119}$

Person	Gender		Singu	ılar		Plura	al		
1st	common	I	אָנֹכִי	אני	.191	we	נַחִנּר	אַנַחְנּר	.183
O d	masc.	you		אַתָּה	.192	you	•	אַתֶּם	.184
2nd	fem.	you		אַת	.193	you		אַתֶּן	.185
	masc.	he, it		הוא	.194	they (3 mp pers. pron.); those (mp dem.)	הֵם	הַמָּה	.186
3rd	fem.	she, it	הָוא	הָיא	.195	they (3fp pers. pron.); those (fp dem.)		הַנָּה	.187
		Who?		בִזר	.196	this (ms dem. pron.)		וַה	.188
		What?	מַה־	מָה	.197	this (fs dem. pron.)		זאת	.189
				בֶּיה		these (cp dem. pron.)		אֵלֶה	.190

# 13.7 Exercises

After learning the personal and interrogative pronouns, and the demonstratives, gloss these clauses, parsing any verbal forms.

Ex 6.8	אָנִי יהוה	.1
Gn 29.4; Haran; the last two words are a quotation	ַנַּאבְזְרוּ בֵזחֶרֶן אֲנָחְנוּ:	.2
1 Sam 4.18; אַרְבָּעִים 40	וְהוּא שָׁפַט אֶת־יִשְׂרָאֵל אַרְבָּעִים שָׁנָה:	.3
Ps 110.4; דְּרֶתִי order of; Melchizedek	אַהָּה־כֹהֵן לְעוֹלָם עַל־הִּבְרָתִי מַלְכִּי־צֶּדֶק:	.4
$ m Jr\ 29.20$	וְאַהֶּם שִׁמְעוּ דְבַר־יהוה	.5
Gn 42.23; Joseph	וְהֵם לֹא יָדְעוּ כִּי שֹׁמֵעַ יוֹסֵף	.6
Ex 18.22; על time (in the sense of measured, or passing time); מון small; on the second clause, cf. §13.1.2(4)	ְוֹשָׁפְטוּ אֶת־הָעָם בְּכָל־עֵת וְכָל־הַדָּבָר הַקְּטֹן יִשְׁפְּטוּ־הֶם	.7
Ru 3.9; Ruth; יאל redeemer (ms Q Ptc < גאל, redeem)	וַיּאמֶר מִי־אָתּ וַתֹּאמֶר אָנֹכִי רוּת כִּי גֹאֵל אָתָה:	.8
Ps 115.18; ברך bless; מַתָּה now; הלל praise (D); Yah	וַאָּנַחְנוּ נְבָרֵךְ יָהּ מֵעַתָּה וְעַר־עוֹלָם הַלְלוּ־יָהּ:	.9
Is 14.13; ק- your (m.s.); הַשָּׁמֵים assumes "to"; עלה go up, ascend; מְמַעַל above	וְאַתָּה אָמַרְתָּ בִלְבָבְךּ הַשָּׁמַיִם אֶעֱלֶה מִפַּּזעַל	.10
1 Chr 17.16; יהוה אלהים is vocative; ביתי my house	וַ אֶּמֶר מִי־אֲנִי יהוה אֱלֹהִים וּמִי בֵיתִי	.11
Dt 10.10	וְאָנֹכִי עָמַדְתִּי בָהָר	.12

2 Chr 13.11; מְשְׁבֶּׁזְרֶת observance (cognate accusative); אור -נוד; אור him (direct object) [cf. §13.1.2(4)]	שׁמְרִים אֲנַחְנוּ אֶת־מִשְׁמֶרֶת יהוה אֱלֹהֵינוּ וְאַתֶּם עֲזַבְתָּם אתוֹ:	.13
Jg 8.23; אַלֶהֶם to them (m.p.); Gideon; בְּנָם over you; בְּנָם my son	וַיֹּאמֶר אֲלֵהֶם גִּדְעוֹן לֹא־אֶמְשׁל בָּכֶם וְלֹא־יִמְשׁל בְּנִי בָּכֶם יהוה יִמְשׁל בָּכֶם:	.14
Ho 2.10; נְחַתִּי I gave; לְה to her; קירוש grain; תִירוש new wine	וְהִיא לֹא יָדְעָה כִּי אָנֹכִי נָחַתִּי לָה הַדָּגָן וְהַתִּירוֹשׁ	.15
1 Kgs 2.22; וַיַּעֵן and he answered (3ms Q Pr < ענה answer); Solomon; Abishag; Shunamite; Adonijah; מְלוֹּכָה than I (comparative use of מִלוֹּ	וַיַּעַן הַפֶּעֶּךְ שְׁלֹמֹה וַיֹּאמֶר לְאִמּוֹ וְלָמָה אַתְּ שׁאֶלֶת אֶת־אֲבִישֵׁג הַשֻּׁנַמִּית לַאֲדֹנִיָהוּ וְשַׁאֲלִי־לוֹ אֶת־הַמְּלוּכָה פִּי הוּא אָחִי הַנָּדוֹל מִפֶּנִי	.16

# 13.8 Enrichment: Disjunctives in Poetry

The discussion of disjunctive clauses (§6.6) is usually limited to biblical prose, but it also applies to biblical poetry. A common poetic signal of a shift in perspective is a line beginning with waw + an independent pronoun (or a substantive), especially 1cs (referring to the poet) and 2ms (referring to Yhwh). Note the contrasts in the following verses (participants are in bold; w + pronoun is in italics):

יהוה מָה־רַבּוּ צָרָי	YHWH, how my enemies have increased;
רַבִּים קָמִים עָלָי:	Many rise against me;
רַבִּים אֹמְרִים לְנַפְּשִׁי	Many say about me,
אַין יְשׁוּעָתָה לּוֹ בֵאלהִים	'He has no salvation in God'.
וְאַתָּה יהוֹה מָגִן בַּעֲדִי	But you, Үнwн, are a shield on my behalf—
כְּבוֹדִי מֵּוִרִים רֹאשִׁי:	My glory, and the one who raises my head $(Ps\ 3.2-4)$ .
פֶּן־יֹאמֵר אֹיְבִי יְכָלְתִּיוּ	Lest my enemy say, 'I have overcome him!'
צָרַי נָגִילוּ כִּי אֶמוֹמ:	My foes exult when I fall.
וַאָּנִי בְּחַסְרָךְ בְטַחְתִּי	But I trust in your love;
יָגַל לִבִּי בִּישׁוּעֶתֶךְ	My heart exults in your salvation;
אָשִׁירָה ליהוה כִּי נָּמַל עָלָי:	I will sing to Yhwh, for he has done good for $\boldsymbol{me}$ (Ps 13.5–6).
נַפְשֵׁנוּ כְּצִפּוֹר נִמְלְטָה מִפַּח יוֹקְשִׁים	Our soul like a bird has been delivered from the birders' snare;
הַפַּח נשָבַר וַאַנַחָנוּ נִמְלְטִנוּ:	The snare is broken, but we are delivered (Ps 124.7).

<sup>120.</sup> The contrast in this v. is *not* signaled by the use of different conjugations. Instead, the waw + non-verb (in this case, the independent pronoun) makes this a disjunctive clause, to which the choice of conjugation is subordinate. Contrast is a function of the difference in *content* between the clauses.

# Lesson 14

# Pronominals (II): Suffixes

Independent "subject" pronouns indicate the subject of their clause. In order to show pronominal *possession*, and verbal and prepositional pronominal *objects*, Biblical Hebrew attaches "pieces" of the independent pronouns to substantive and verbal forms. Like the independent pronouns, these suffixes are inflected to agree with the person, gender, and number of their antecedent. There are 45,590 pronominal suffixes in Biblical Hebrew (*versus* about 8,629 independent pronominal forms).

14.1 *Form* 

Person	Gender	Singular	Plural	
1st	com.	• my, me	n our, us	
0.1	masc.	7-	- כֶּם	
2nd	fem.	your, you	your, you	
		ו - ה'	- הֶם	
	masc.	וו - הוו - his, him, its		
3rd		[סור] poetic]	their, them	
	fem.	ᠬ᠂ ᠘ her, its	ੀਹ −	
		Ţ-	<b>)</b> , -	

- 1. There are no *cases* in Biblical Hebrew (unlike, e.g., Greek, Latin, German), so that the form of the suffix is the same regardless of its function, which is determined entirely from its context.
- 2. There is no difference in function between different forms (i.e., all forms listed under 3ms refer to "he", "him", or "his").
- 3. מו (3ms) occurs only in poetry; או (3ms) occurs on verbs.
- 4. Pronominal suffixes are added to nouns as follows:
  - a. Suffixes are added directly to masculine and feminine singular nouns, sometimes with a helping vowel. When a feminine noun ends in ה-, the ה- is replaced by ה- (the feminine singular construct ending), and the suffixes are added to the form with ה- (הוֹרָהִי < הוֹרָהִי < הוֹרָהִי < הוֹרָהִי < הוֹרָהִי < חוֹרָהי < אוֹרָהי < אוֹרְהי < אוֹרָהי < אוֹרְהי < אוֹרְהי

Absolut	e	Construct		Construct + suffix
son	בֿוֹ	څا	בָּנִי	my son (2 Sam 19.1)
	,	, ,	בַּנֵךְ }	your (fs) son (2 Kgs 6.28)
			בַּנֵה	$her  ext{ son } (2  ext{ Kgs } 4.6)$
city	עיר	עיר	لإندا	his city (2 Sam 17.23)
land	אָרֵץ	אָרֵץ	אַרצֵנוּ	$our\ \mathrm{land}\ (\mathrm{Jos}\ 9.11)$
maid/servant	שפחה	שפחת	שפחתך	your maid/servant (1 Sam 1.18)
teaching	תורה	תורת	תורתי	my teaching (Is 51.7)
mistress/lady	וְּבִירָה	וְּבֶּׁרֶת	וְבַרְתָּה	her mistress (Ps 123.2)

b. When suffixes are added to *plural* nouns, there is a '- between the noun and the suffix; some forms are found only on plural nouns:

Person	Gender	Singular	Plural
1st	com.	- my, me	ינר - our, us
2nd	masc.	٦٠,	יכֶםיכֶם
	fem.	your, you	your, you
3rd	masc.	ין - his, him, its	ַיהֶם their, them
	fem.	ָיהָ - her, its	יֶּהֶן

- 1) *Masculine plural* nouns drop the final  $\square$  of their ending and add the suffixes after the '- of the plural.
- 2) Feminine plural nouns add -'- after their plural (חֹ-) ending, and before the suffix (בְּנוֹתֵיכֶם > בְּנוֹתֵיכֶם , your [masc pl] daughters). The third plural suffixes בּ and ן , however, can are added directly to the plural ending (בַּנוֹתַם).

words	דְבָרִים	דִבֵרי	דְבָרֶיךְ	your  (ms) words (Josh 1.8)
sons	בָנִים	בְנֵי	בַּנֶּידָ	her sons (Is 66.8)
days	רַבִּים	יבוי	רַבְיר	his days (Jb 14.5)
garments	בְנָדִים	בִּנְדֵי	בְּנָהֶיךְ	your garments (1 Kg 22.30)
lands	אַרצות	אַרָצוֹת	בְאַרצוֹתָם	$in\ their\ (mp)\ lands\ (Gn\ 10.5)$
daughters	בנות	בנות	בנותיכם	your (mp) daughters (Ezr 9.12)

c. The 1cs suffix ('-') is added to plural nouns with the vowel *pataḥ*, which is the only difference between "my" used with singular and plural nouns.

Absolute			Construct + Suffix		
horse	סוּס	סוּסִי	my horse		
horses	סוסים	סוּסֵי	my horses		
son	בֿן	בְּנִי	my son (Pr 3.1)		
sons	בָנִים	בַּבַּנֵיי	$my~{\rm sons}~(1~{\rm Sam}~12.2)$		
daughter	בַּת	בַּתִּי	my daughter (Ru 3.16)		
daughters	בָנוֹת	בְּנוֹתֵי	my daughters (Ru 1.11)		

- d. Suffixes are added to the *construct* form of the noun. We may therefore say that a noun with a pronominal suffix is in construct *to the suffix*, and that the pronominal suffix is the last "element" or "member" of the construct chain (even if it is a chain of only one "form", composed of two elements).
- 5. Pronominal suffixes are also used to show the pronominal object of a *preposition*. They are combined with prepositions in one of three ways:
  - a. Suffixes are added *directly* to  $\beth$  and  $\Lsh$  (their paradigms are identical, apart from the preposition; different glosses illustrate the variety of the prepositions' function):

1st		בִּי	by me	לָנוּ	to us
2nd	m.	<b>ڄ</b> اڄ	to you (ms)	בַּכֶם	with you (mp)
zna	f.	ڂۣڮ	$against\ you\ (fs)$	ڔٛڿڔ	for you (fp)
0.1	m.	לוֹ	for him	בָהֵם	in them (mp)
3rd	f.	בָּה	with her	לָהֶוֹ	to them (fp)

b. Singular suffixes and 1cp are added to ביו and to some forms of מם with a "helping" syllable:

1st		כַמוֹנִי	like me		כַמוֹנוּ	like us
2nd		בַמוּך	like you (ms)		בָּבֶם	$like\ you\ (\mathrm{mp})^{122}$
0 1		בָּמוֹתוּ	like him		כָּהֵם	$like\ them\ (mp)$
3rd		בָּמוֹהָ	like her		בָּהַן	like them (fp)
1st		בִובָּינִי	from me		כִזכָּונר	$from \ us^{124}$
2nd		כִוכִיך	$from\ you\ (ms)$		מָכֶם	$from\ you\ (mp)$
2na	מ בומר		from you (fs)		$from\ you\ (fp)$	
3rd		כזכונר	$from \ him^{123}$		מהם	$from\ them\ (mp)$
		מִפֶּנְה	from her		מֶהֶן	$from\ them\ (fp)$
1st	124 מָדִי	עפוי	with me		125 עַבְּוֹנר	with us
2nd		עִנִּוּך	$with \ you \ ({\rm ms})$		עמָבם	with you (mp)
2na		ענור	$with \ you \ (fs)$		126	
0 1		עבור	with him	עמַם	עמַהם	$with\ them\ (mp)$
3rd		עמָה	with her		127	

6. Most prepositions add suffixes by means of a *yod* between the preposition and suffix, so that the suffixes look like those added to plural nouns (each line in this example uses a different preposition, and glosses of the prepositions are varied to show use):

1st	לְפָנֵי	in my presence	לִפְנֵינוּ	before us
2nd	אַלֶּיךְ	to you (ms)	אֲלֵיכֶם	to you (mp)
	עָלַיִּךְ	against you (fs)	עֲלֵיכֶן	concerning you (fp)
3rd	אַחֲרָיו	after him	אַחֲבִיהֶם	after them (mp)
	תַּחְתֶּיהָ	under her/it	תַּחְתֵּיהֶן	under them (fp)

N.B.: The noun אֵל, god/God occurs only with the 1cs suffix (אֵל, my God); all other suffixes are added to the construct of אֵלהִים, your God). The preposition אֵלאָעָל uses patah to link the 1cs suffix (אֵלי, to me); all other forms have yod, as in the paradigm.

<sup>121.</sup> The preposition - does not occur with 2nd person feminine suffixes.

<sup>122.</sup> מוכם occurs once (Jb 12.3).

<sup>123.</sup> The 3ms and 1cp suffixes with און (both are בולים) can be distinguished only by context.

<sup>124.</sup> Be careful not to confuse this with forms of the verbal root עמד stand.

<sup>125.</sup> Cf. עמנו־אל God [is] with us ("Immannuel" (with and without maggef; e.g., Is 7.14; 8.8, 10).

<sup>126.</sup> The preposition Dy does not occur with 2nd person feminine plural suffixes.

<sup>127.</sup> The preposition Dy does not occur with 3rd person feminine plural suffixes.

The key to analyzing a compound form is to know the pronominal suffixes and the vocabulary (which will let you identify the central lexeme (content word)).

	וּבְבֵיתִי	and in my house (Is 3.7)			
٠			-בֵית-	-ڄِ-	-7
1cs suffix			noun	prep.	cj.
	פִּרְבָרֶיךְּ	according to your words	(1 Kg 3.12)		
₹-	_^_		-דבר-	-⊃	
2ms suffix	plural		noun	prep.	
	בְּבָנֵינוּ	with our sons (Ex 10.9)			
-נר	_>_	(supply the final nun)	-בנ-	-⊇	
1cp suffix	plural		noun	prep.	
	ובִבְנוֹתֵינוּ	and with our daughters	(Ex 10.9)		
-נר	_7_		-בנות-	-خ-	-7
1cp suffix	plural		noun	prep.	cj.
i	מִמְקוצותִיהֶם	$from\ their\ troubles\ (Ps\ 1$	07.6, 13, 19	, 28)	
-הֶם	_>_		-מקוצות	-בָּז[ן]-	
3mp suffix	plural		noun	prep.	

14.2 *Function* (*HBI* §1.5.1*b*)

1. Pronominal suffixes are added to nouns with all of the nuances of the construct chain (possession, relationship, etc.):

```
אַ דְּבֶּרֵיךְ your (ms) words (Josh 1.8) source: words spoken by "you"

אַ אָרָיִיךְ your (ms) words (Josh 1.8) relationship: sons born to her

אַ יָּבְיִין your (ms) garments (1 Kg 22.30) days during which he lived

אַ יַּבְיִין your (ms) garments (1 Kg 22.30) ownership: garments owned by "you"

in their lands (Gn 10.5) ownership: lands lived in by "them"
```

2. Because pronouns are definite, pronominal suffixes make the word to which they are suffixed definite as well, and end the construct chain. Every word with a pronominal suffix is therefore both *construct* and *definite*. In 1 Sam 26.19, דַּבְּרֵי is construct to the 3ms suffix:

```
יְשְׁמֵע־נָא אֲדֹנִי הַבּּּוֹלֶךְ "..., may my master the king hear the words of his servant (1 Sam 26.19)

אח דְּבְרֵי עַבְּדֵּוֹ הַבְּּוֹלֶיוּ his hands and his feet (Jg 1.6); two construct chains in your days (Jl 1.2)
```

3. Pronominal suffixes indicate the *objects* of prepositions:

```
ולאמֶר לְהֶם He said to them, ... (Gn 9.1)

אמר לְהֶם And you shall say to him ... (Ex 9.13)

He sent to me for my wives and for my sons and for my silver and for my gold; and I have not withheld [anything] from him (1 Kgs 20.7).

אמר נוֹתְרוּ אַחֲבִיהֶם בָּאָבֶץ

און And Amasa went in before them (2 Sa 20.8)
```

4. Pronominal suffixes indicate the *object of a verb*, either by being suffixed directly to the verbal form, or by being suffixed to the sign of the object. The form of the sign of the object often changes to ¬¬× when a pronominal suffix is added (§14.4).

```
... then you shall serve us (1 Sam 17.9).
י אַתְנוּ:
י אָתְנוּ:
י אַתְנוּ:
י אַנוּ:
י אַתְנוּ:
י אַתְנוּ:
י אַתְנוּ:
י אַתְנוּ:
י אַתְנוּ:
```

```
: כִּי־לִּי כָּל־הָאָרֶץ: "... for all the earth is mine" (Ex 19.5).

She said to him "Father, ..." (Jg 11.36)

אַבִּי אָבֶיר אָבָי אָבִי אָבִי אָבִי אַבִּי אַבְּיוֹ אָבִי אַבִּי אַבְּיוֹ אָבִי אַבִּי אַבְּיוֹ אַבִּי אַבְּיוֹ אַבְיּוֹ אַבְּיוֹ אַבְיוֹ אַבִּי אַבְּיוֹ אַבְּיִ אַבְּיִוֹ אַבְּיִ אַבְּיִ אַבִּין אַבִּי אַבְּיִם אַבְּיִשׁרוֹן אַבּיי אַבִּיי אַבִּי אַבְּיִבּין אַבְּיִי אָבִי אַבִּיי אַבִּיי אַבּיי אַבְּיִי אַבִּיי אָבִיי אָבִיי אָבִיי אַבִּיי אַבִּיי אַבִּיי אַבִּיי אַבִּיי אָבִיי אָביי אָביי אָבִיי אָביי אָבִיי אָביי אָ
```

6. Prepositions rarely occur with the relative (מְשֵׁלֵא Instead, the preposition that functions with מְשֵׁל falls at or toward the end of the relative clause, with a pronominal suffix that agrees in person, gender, and number with the word being modified by the מְשֵׁל clause. [The suffix will be, e.g., fp when the referent is cities (Gn 19.29), ms when it is man (Gn 41.38; Jos 8.24).] In a similar way, when מִשֵּׁל refers to a place, מֵשׁל, there, comes at the end of the clause (Jg 19.26).

```
י... the cities in which Lot lived (Gn 19.29)
יות אָשׁר־נְשֵׁב בְּהֵן לוֹט:
יות אַלְּהִים בּוֹ:
יות אָשׁר רוּחַ אֲשֶׁר רוּחַ אַלְהִים בּוֹ:
יות אוֹי אַשֶּׁר רוּחַ אַשְׁר רְּרָפִּוּם בּוֹ וווי in the wilderness into which they had pursued them (Jos 8.24)

She fell at the door of the man's house where her master was (Jg 19.26)

אַשֶּׁר־אֲדוֹנֶיִהְ שָׁם where her master was (Jg 19.26)

And I will stand beside my father in the field where you are (1 Sam 19.3)
```

# $14.3\ Definiteness$

Comparing the article, construct, and pronominal suffixes reveals that Biblical Hebrew has three ways to indicate that a substantive is definite:

1. *Proper* nouns [names] and *pronominals* are definite, since they refer to a specific person or place:

```
קּוָד David הוּא he, it, that (when articular) קּוָד Abraham הַבְּרוֹן Who? הוּ they, those (when articular)
```

2. Articular common substantives are definite:

```
the house לַכּהֵן to/for the priest אַחַרִי-הַפּוּלְחָמָה after the battle
```

3. Words in *construct* to something that is *definite*, that is when the construct chain ends in: a) a proper noun:

```
בית אַבְרָהָם Abraham's household (Gn 17.23)
בּן־דָּוִד
David's son (2 Sam 13.1)
the men of Judah (2 Sam 2.4)
```

128. Contrast the routine and common use of relative pronouns as the objects of prepositions in English.

b) an articular substantive:

```
all the utensils of the Tabernacle (Ex 27.19)

קל־כְּלֵי הַמִּשְׁבָּן

from the eyes of the assembly (Lv 4.13)

the word of the man of God (1 Kg 13.4)
```

c) a pronominal suffix or ביי:

N.B.: A word with a pronominal suffix is both *construct* and *definite*, and the suffix ends a construct chain and makes the entire chain definite. A substantive plus pronominal suffix is thus a miniature construct chain of two elements contained in one form.

## 14.4 Verbs with Pronominal Objects

Biblical Hebrew indicates pronominal objects either by suffixing the pronominal to the object marker (§14.2.4), or by attaching the suffix directly to the verbal form itself.

### 14.4.1 Form

1. The pronominal suffixes that are attached to verbs are much like those used on prepositions, nouns, infinitives construct, participles, and the sign of the object (above), and can be suffixed to any conjugation except the infinitive absolute (Lesson 16). Like most Hebrew pronouns, they are inflected for person, gender, and number. The variation in some forms depends on whether the verb ends in a consonant or vowel (e.g., 3fs).

Person	Gender	Singular	Plural		
1st	common	י - me, to me	ij - us, to us		
2nd	masc. fem.	¬ - you, to you	- چتا you, to you		
3rd	masc.	הוי - הוי him, to him	□ - □, - <sub>them</sub> ,		
	fem.	न - her, to her	1 - to them		

2. A few pronominal suffixes have an alternate form, with *nun*—which is often assimilated—between the suffix and the verbal form. This paradigm lists all the forms of this type of suffix that occur in Biblical Hebrew. In this form, the 3ms and 1cp suffixes are identical, and can be distinguished only by the context.

Person	Gender	Singular	Plural
1st	common	- پۋە	7 <b>3</b> , -
2nd	masc.	7	-
01	masc.	- پوټ	-
3rd -	fem.	- ֶּנְּה	-

3. The combination of a pronominal suffix and verbal form means that any form that ends with  $-uh\hat{u}$  (either  $-i\pi$ ) or  $-i\pi$ ) is a masculine plural verbal form (the first -u) with a 3ms suffix  $(-h\hat{u})$ :

ינְאָבּה יִּמְצֵא לֶכֶם If you seek him, he will be found by you, but if you abandon him, he will abandon you (2 Ch 15.2).

They will swallow him (Ho 8.7)

### 14.4.2 Function

1. Pronominal suffixes identify the *pronominal object* of the verb:

... and he sent him from the valley of Hebron (Gn 37.14)

: בְּישְׁלְחֵהוּ מֵעֲטֶק חֶבְרוֹן

י... and you shall anoint him" (Ex 29.7)

and they did not kill them (Josh 9.26)

י... lest we burn you ..." (Jg 14.15)

Judge me, Yhwh, according to my innocence (Ps 7.9b)

"... for my people have forgotten me ..." (Jr 18.15a)

2. When *parsing* a verb with a pronominal suffix, use the "suffix" column to identify the person, gender, and number of the suffix (e.g., 3fp):

Lemma	Lexical Form	Gloss	PGN	Stem	Conj.	Suffix
מַפְמֵנִי	שפט	judge	2ms	Q	V	1cs
הַרָגוּםא	הרג	kill	Зср	Q	P	3mp

### 14.5 Concepts

definiteness pronominal possession pronominal object pronominal suffix

## 14.6 Vocabulary

<ul><li>cherub (perhaps a winged bull with human head)</li></ul>	כְרוּב	.205	door [way]	<u>הָּלֶת</u>	.197
other side; region beyond [sthg.]	עָבֶר	.206	knowledge, understanding	דַעַת	.198
power, strength	עז עָז	.207	slaughter; sacrifice	ίζπ	.199
rebellion, revolt; transgression	چָּשַׁע	.208	tumult, uproar; crowd, multitude	הָמוֹן	.200
be satisfied, satiated	שָׁבַע	.209	arm, forearm; strength	זְרֹוֹעֵ	.201
in this way/manner, thus, so	כֿה	.210	fat	ָּחַלֶּב	.202
in front, east; eastward	בָּרֶם בַּרְמָה	.211	be pleased [with], delight [in] (st. vb.)	חָפֵּץ	.203
bull, young bull; steer	שוֹר	.212	male offspring/child female offspring/child	נֶּלֶד יַלְדָּה	.204

#### 14.7 Exercises

1. After learning the pronominal suffixes, gloss these clauses, and be prepared to explain their structure and function. Clauses d-i can be checked against the biblical references.

Nu 22.9	מִי הָאֲנָשִׁים	.g	2 Sam 12.7	אַתָּה הָאִישׁ	.d	a. יהוה נֶּולֶךְ עַמּוֹ
Ru 2.5	לְמִי הַנַּעֲרָה הַוֹּאת	.h	Est 7.5	מי הוא	.e	b. הוא אישָה
Is 41.13	אני יהוה אלהיך			מה זאת	.f	c היא אשתו

2. Before glossing these phrases and clauses, circle or mark the pronominal suffixes, and identify their person, gender, and number.

Gn 31.44; בְּרְתְה is cohortative; עֵד testimony, witness	נְכְרְתָה בְרִית אֲנִי נָאָתָּה וְהָיָה לְעֵד בֵּינִי וּבֵינֶדְ:	.a
2 Sam 5.7; David	:היא עיר דָּוִד	.b
Jos 5.2; עֵל time; Joshua	בָּעֵת הַהִּיא אָמַר יְהוָה אֶל־יְהוֹשָׁעַ	.c
1 Kgs 13.26; the last three words are a quotation	וַיֹּאמֶר אִישׁ הָאֱלֹהִים הוּא	.d
Gn 29.4; Haran (place name); the last two words are a quotation	וַיֹּאמְרוּ מֵחֶרָן אֲנָחְנוּ:	.e
2 Kgs 10.13; Jehu, Ahaziah; Judah	וְנֵהוּא מָצָא אֶת־אֲחֵי אֲחַזְיָהוּ מֶלֶדְ־יְהוּדָה וַיֹּאמֶר מִי אַתֶּם וַיֹּאמְרוּ אֲחֵי אֲחַזְיָהוּ אֲנַחְנוּ	.f
Jg 2.2; ישֵׁב inhabitant	וַיֹּאמֶר [לָהֶם] וְאַתֶּם לֹא־תִּכְרְתוּ בְרִית לְיוֹשְׁבֵי הָאָרֶץ הַזֹּאת וְלֹא־שְׁמֵעְתֶּם בְּלְלִי	.g
Gn 27.32; בְּלֵר <i>first-born</i> ; Isaac, Esau	וַיֹּאמֶר לוֹ יִצְחָק אָבִיו מִי־אָתָה וַיֹּאמֶר אֲנִי בִּנְךּ בְּלַרְךּ עֵשָׂו:	.h
Ps 22.7; תוֹלַעֵת <i>worm</i>	וְאָנֹכִי תוֹלַעֵת וְלֹא־אִישׁ	.i
Jos 20.6	וְיָשֵׁב בָּעִיר הַהִּיא	.j
Gn 11.31; コマラ daughter-in-law (the people identified by the three proper names] are direct objects of "Terah took"); Abram, Lot, Haran	אֶת־אַבְרָם בְּנוֹ וְאֶת־לוֹט בֶּן־הָרָן בֶּן־בְּנוֹ וְאֵת שָׁרֵי כַּלָּתוֹ אֵשֶׁת אַבְרָם בְּנוֹ	.k
Dt 5.5	אָנֹכִי עֹמֵד בֵּין־יהוה וּבֵינֵיכֶם בָּעֵת הַהִּוא	.1

#### 14.8 Enrichment: Ruth 3.16

In Ruth 3.7, Ruth, in obedience to Naomi, went to the threshing floor, and, after he fell asleep, lay down at Boaz's feet. When he awoke in the middle of the night,

Boaz knew that the person lying beside him was female (and therefore used the fs pronoun), but could not identify her.

After Ruth made her request known to Boaz, she slept, but he awakened her early in the morning so that she could get back to the privacy of Naomi's home without anyone knowing that a woman had been at the threshing floor (3.14). Ruth left the threshing floor while it was still dark enough that the two of them could not recognize each other (3.14).

When she arrived at Naomi's house in Bethlehem, Naomi asked:

"Who are you, my daughter?" (Ru 3.16)

This is often glossed with a question that asks about the plan's success, for example, "How did it go, my daughter" (NAS, NIV; cf. ESV). The question, however, shows that even Naomi—who was certainly expecting Ruth, and who would have recognized her better than anyone else in Bethlehem—could only tell that it was a younger female (hence "my daughter"), not that she was Ruth.

The parallel between Naomi's question and Boaz's (3.9) implies that when Ruth arrived home it was still [nearly] as dark as midnight. The author recorded this question in order to assure readers that Boaz's plan had succeeded—that Ruth's visit to the threshing floor remained secret, since she arrived at Naomi's house while it was still too dark for anyone to identify her (cf. 3.14), even if they had recognized that she was a woman.

# Lesson 15

## STATIVE VERBS & היה

Languages in general have two major types of verb: stative (or static) and dynamic (sometimes called "fientive"). Stative verbs describe their subject's state or condition, rather than an action, and are therefore intransitive (do not govern direct objects); the closest parallels to stative verbs in English are the verb "to be" with a predicate adjective (He was old) and the verb "become" (He had become unclean).

Dynamic verbs—which we have been studying since Lesson 4—describe events or actions, including any type of movement. Dynamic verbs are therefore active, but not necessarily transitive, since they do not necessarily occur with what we think of as direct objects ("He ran home" means "He ran to his house").

#### 15.1 Stative Verbs

Stative verbs in Biblical Hebrew describe their subject's condition or state—the way things are or were—and so are usually glossed with forms of "to be" or "to become". The forms of "be" that are used to render stative verbs do not have the same function as the forms of "be" found in passive clauses in English.<sup>130</sup>

1. The ball was thrown. passive 2. The ball was red. stative

The ball was polished. passive (if "polished" is a participle) or stative (if "polished" is an adjective, as in "It was a polished ball.").

וְעֶגְלוֹן אִישׁ כָּרִיא מְאֹד יִהִי שֵׁם יהוה מְבֹרָךְ Now Eglon was a very fat man (stative; "fat" is an adjective)

May Yhwh's name be blessed ... (Ps 113.2; passive)

These are the most common stative verbs in Biblical Hebrew.

כָבֵד	be heavy, wealthy	נַבַה	be high, exalted
מַלא	be full	נַרל	be large, great
קרש	be holy	<u>וקן</u>	$be\ old$
קרב	be near	שָׁהֹר	be clean, pure
רַחֹק	be far, distant	ממא	be unclean, impure

#### 15.1.1 Form

- The lexical form of most stative verbs (3ms qal perfect) has a vowel other than patah after the second radical: either holem (ברל, be[come] large/great) or sere (שֶׁמָא, be[come] unclean).
- Apart from this difference, the paradigm of the stative verbs is the same as that of משׁל in the perfect; strong stative verbs tend to have patch after the second radical in the imperfect and preterite. [N.B.: Many of these forms do not occur in Biblical Hebrew.]

<sup>130.</sup> For the various passive and reflexive functions, Biblical Hebrew uses different forms of the verb, called "stems" or binyanîm (Lessons 18-21).

Qal Perfect (בול be large, great)

128

Person	Gender		Singular		Plural
1st	Common	דַלְתִּי	I was/became great	נָדַלְנוּ	We were/became great
2nd	Masc. Fem.	בַלְתְּ בַלְתְּ	You were/became great	וְבַלְתֶּם וְבַלְתֶּן	You were/became great
3rd	Masc. Fem.	דל דלה דלה	He was/became great She was/became great	נָּדְלוּ	They were / became great

*Qal Imperfect/Preterite* (¬⊃⊃ *be heavy, wealthy, important*)

Person	Gender		Singular		Plural
1st	Common	אֶכְבַּד	I was/became wealthy	נלבֿב	We were/became important
2nd	Masc. Fem.	תִּלְבַּד תִלְבַּדִי	You were/became heavy	תִּלְבַּדְנָה תִּלְבַּדְנָה	You were/became wealthy
3rd	Masc.	יִכְבַּד	He was/became heavy	יִכְבְּדוּ	They were/became heavy
3ra	Fem.	עַלְבַּד	She was/became important	תִּכְבַּדְנָה	They were toccume nearly

 Qal Imperative (ฃ¬¬ be holy)

Person	Gender	Sin	gular	Plı	ural
0 1	Masc.	קדש	D 1 1 1	קדשו	D 1 1 1
2nd	Fem.	קִרשִׁי	Be holy!	קרשנה	Be holy!

3. The 3ms *qal* perfect (lexical form) of many stative verbs is identical or nearly identical to the ms form of the adjective of the same root, e.g.:

large, great	נָּדל	נָדל	be large, great
old	זַקו	זַבון	$be\ old$
strong	חַזָּק	חַזַק	$be\ strong\ (also\ fientive: hold,\ seize,\ grasp)$
$[ceremonially]\ clean$	טָהר	غدر	be [ceremonially] clean
unclean	ಭಜ್ಞ	ಭಜ್ಞ	$be\ [ceremonially]\ unclean,\ impure$
heavy, wealthy	כָּבֵד	בָבר	be heavy, wealthy
full	מָלא	בָּולא	be~full

4. On the other hand, only one form of a stative verb looks like the adjective: **3ms** *qal* **perfect** is exactly like the **ms** form of the adjective. In all other forms, the stem (or "theme") vowel—the vowel after the second radical—varies according to the type of PGN ending, just as in the fientive [action/dynamic] verbs (as the above paradigms show). In the adjectives, however, the vowel does *not* change:

## **Adjectival Forms**

	Singular	Plural		Singular	Plural	
Masc.	קרב	קרבים	near,	כָּבֵד	כְבֵדִים	heavy,
Fem.	קֿרֹבָה	קרבות	close	בְּבֶרָה	כְּבֵדוֹת	honored

#### 15.1.2 Stative Verbs & Time

Stative verbs can refer to the *present* even when their form is the perfect conjugation, in the sense that they describe a condition that characterizes the subject. This same "presentness" is part of the

function of the perfect of a number of verbs of thought, emotion, and perception (e.g., אהב , אהב ), especially when they occur within quotations. In Ezk 22.4, they might be rendered as "you are ..." or "you have become ..."

בְּדָמֵךְ אֲשֶׁר-שָׁפַּכְתְּ אָשַׁמְתְּ וּבְנִלּוּלַיִךְ אֲשֶׁר-עָשִׁית טָמֵאת	because of your blood which you shed, you are guilty, and because of your deeds which you have done, you are unclean (Ezk 22.4)
יֹאמַר הָעֶבֶד אָהַבְתִּי אֶת־אֲדֹנִי אֶת־אִשְׁתִּי וְאֶת־בָּנָי	$\dots$ the servant shall say, 'I love my master, my wife, and my children' (Ex 21.5)
אֱדֹנִי הַמֶּלֶךְ לֹא יָדְעְתָּ:	my master, O king, you do not know (1 Kgs 1.18)
ַניאמֶר הַמֶּלֶךְ אֶל־שִׁמְעִי אַתָּה יָדַעְתְּ אַת פָּל־הָרָעָה אֲשֶׁר יָדַע לְבָבְךְּ	The king said to Shimei, "You know all the evil which your heart knows," (1 Kgs $2.44$ )

15.2 Fientive [Dynamic | Action] Verbs

Dynam	ic Verbs (transitive)	Dynamic Verbs (intransitive)		
אָהַב	love	עָבַר	cross over, pass by/through	
אָכַל	eat, devour, consume	הָלַךְ	go, walk	
אָבור	say, speak	יָרֵד	$go\ down,\ descend$	
יַרַש	possess, dispossess	-,,,,	ramain ait acttle atau	
ڎؚڗڎ	write, inscribe	ישַב	remain, sit, settle, stay	
<u>څ</u> رکے لیے	reign [as king] (also stative: be king)		Some verbs can be either dynamic or stative in qal:	
מָזַב	forsake, abandon, leave	لأزط	be strong (also dynamic: hold, seize, grasp)	
עָכַור	stand, stop, stay			
شِحِد	lie down, sleep			
שָׁכַזע	listen, hear; obey			
שַׁמַר	guard, watch, keep			

#### 15.3 The Verb היה

Although the function of "being" is often implicit (cf. predicate adjectives, participles, and adverbial functions), the verb הַנָּה is usually glossed as "be" or "become" (the latter especially when followed by כֹוֹי.

#### 15.3.1 Forms of היה

Because היה ends in a vowel letter rather than a consonant, its forms are not like those of the verbs that we have studied to this point. The primary difference is that the final  $\pi$ - disappears whenever there is an ending (and in the preterite when there is no ending). [III- $\pi$  verbs (היה and other verbs like it) are discussed in Lesson 25.] is so important to the structure and message of Hebrew narrative that we introduce it here. The chief characteristic of III- $\pi$  verbs is that the final  $\pi$ - (which

is a vowel letter, not a radical) disappears before PGN endings in all forms. It is replaced by a *yod*, which is a vowel letter for either *hireq* or *sere*:

## Qal Perfect of היה

Person	Gender	Singular		Plı	ıral	
1st	Common	דְּיִּיתִי	I was	דֶלִינוּ	We were	
2nd	Masc.	הָיִּיתָ	17	הַיִּיתֵם	77	
	Fem.	הָיִית	You were		You were	
3rd	Masc.	הָיָה	He was		TI	
	Fem.	הָיְתָה	She was	דָיוּ	They were	

- 1. The vowel letter yod (as part of hireq-yod) "replaces" the final vowel letter  $\pi$  before consonantal endings (endings that begin with a consonant).
- 2. The 3fs ending  $\pi\pi$  "replaces" the final vowel letter  $\pi$ -.
- 3. The 3cp vocalic ending 1- "replaces" the final vowel letter 7.
- 4. Because they are preceded by a vowel, the  $\overline{n}$  of the PGN endings does not have *dageš* lene.
- 5. The sign—means that this form does occur in the Bible.

#### Qal Imperfect of היה

Person	Gender	Singular		Plural		
1st	Common	אֶהְיֶה	I am/shall be	נְהְיֶה	We are/shall be	
2nd	Masc.	תִּהְיֶה	You are/shall be	תִּקִיוּ	Vou and Johall ha	
2na	Fem.	תִּהְיִי	Tou are / shall be	תִּהְיֶינָה	You are/shall be	
0.1	Masc.	יָהְיֵה	He is/shall be	יִדְיוּ	m	
3rd	Fem.	תִּהְיֶה	She is/shall be	תְּהְיֵינָה	They are/shall be	

- 1. The vowel letter yod replaces the final vowel letter  $\pi$  before consonantal endings (2/3fp).
- 2. The vowel before the final  $\vec{a}$  is segol (this is only for forms without PGN endings).
- 3. The vocalic endings '- (2fs) and '- (2/3mp) "replace" the final vowel letter 7.

#### Qal Imperative of היה

Person	Gender	Sing	gular	Plu	ıral
0 1	Masc.	הֵיה	D.1	הַיר	Be!
2nd	Fem.	הַרָּר	Be!		

## Qal Preterite of היה

Person	Gender		Singular	Plural		
1st	Common	וָאֱהְי	[And] I was	וַנְּהִי	we were/became	
On d	Masc.	וַתְּהִי	way ware / backrea	וַתִּקִיוּ	way wana / baagma	
2nd	Fem.		you were/became	וַתִּהְיֶּינָה	you were/became	
3rd	Masc.	וַיְהִי	he was/became	וַיִּדְיוּ	<i>41</i>	
əra	Fem.	וַתְּהִי	she was/became	וַתִּהְיֶּינָה	they were / became	

Final  $\overline{a}$ - drops off in the preterite, so that forms without PGN endings end in *hireq-yod*.

Do not confuse forms of the *Tetragrammaton* (on left) with היה (on right).

		Forms of היה	1
	הָיָה	He was [became]	3ms Q P
יהוה	יִהְיֶה	$He\ will\ be[come]$	3 ms Q F
יהוה (Yhwh)	יהי	Let him [it] be[come]!	3 ms Q J
(IIIWII)	ידיר	They will be $[come]$	3mp Q F
יהנה	וְהָיָה	And he will be[come]	3 ms Q P + waw
(and YHWH)	וַיִהי	And he was [became]	3ms Q Pr

- 1. In the *imperfect*, the vowel after the second radical of היה is segol.
- 2. In the *preterite*, the final  $\pi$  (a vowel letter) drops off; the prefix is not doubled due to the following  $\check{s}ewa$ .

N.B.: You do not need to memorize these paradigms, but you will need to be able to recognize and identify the forms of היה.

#### 15.3.2 Functions

The verb היה is usually glossed as "be", "become", "happen", or "come to pass". Its function is larger than the English verb "to be", which primarily links a topic with its [adjectival, nominal, or adverbial] comment (e.g., "Goliath was large", "Goliath was a giant", "Goliath was in front of the Philistine army").

The primary distinction in the function of היה is between the 3ms forms and the other forms of Since the non-3ms forms are more easily explained, we discuss them first.

1. All forms of היה can link the subject and predicate; the conjugation of היה indicates the general temporal frame of the clause.

```
דרייהן הם וְּמְמֵאִים יִהְיוּ לֶּכֶם:

They are unclean, and they are/shall be unclean for you (Lv 11.35) [both clauses have predicate adjectives]

Yhwh's hand was against them (Jg 2.15)

As I was with Moses, I shall be with you (Jos 1.5)

The kingdom was mine (1 Kgs 2.15)
```

2. Furthermore, with an expressed (nominal, substantive) subject, היה is the predicate of a stative clause to which it adds explicit temporal information (past for the preterite and perfect, and present or future for the imperfect and w+perfect). This is not primarily a static description, but often signals some sort of change in the subject's condition or state, and therefore a turn in a story. It thus often marks the beginning of a narrative segment, as these examples illustrate:

וַיִהִי אוֹר	and there was light (Gn 1.3)
וַיְהִי עֶּׁרֶב וַיְהִי בֹּקֶר	There was a morning and there was an evening, (Gn 1.5); or "A morning was and"
וַיְהִי רַעַב בָּאָּבֶץ	There was a famine in the land (Gn 12.10; Ru 1.1); or "A famine came upon the land"
וַיְהִי יְהוָה אֶת־יְהוֹשֻׁעַ וַיְהִי שָׁמְעוֹ בְּכָל־הָאָרֶץ:	Yhwh $was$ with Joshua, and his fame $was$ in all [i.e., throughout] the land (Jos 6.27)

3. When a 3ms form of  $\pi$  without an expressed (nominal, substantive) subject opens a narrative, the 3ms preterite and w + perfect tend to signal a temporal or locational shift in the flow of events which is identified in the next two or three words. Either an *infinitive* 

> construct (below) with a preposition will follow the form of היה, or a temporal phrase, with a preposition and one or more nouns.

> a. If the form is ייהי (3ms qal preterite of היה), it opens a section of a past narrative built on a series of preterites (*italicized* in both passages):

יַנְיהִי בְּעֵת הַהָּוֹא וַיֹּאמֶר אֲבִימֶלֶּךְ So at that time, Abimelech said (Gn 21.22) ווְהִי בַּיָּמִים הָהֵם וַיִּגְבָּל מֹשֶׁה וַיֵּצֵא Now in those days, Moses grew up, and he went out to his relatives, and he saw their burdens, and he saw a man ... (Ex 2.11)

b. The form וְהַנֶּה ( $waw + 3ms \ qal \ perfect \ of$ ) is either the predicate of a simple clause, or it introduces a series of instruction or prophecy outlined by a series of waw + perfects. This form therefore occurs primarily within direct quotations, rather than on the main storvline of the narrative.

יָהְיָה שִׁמְךְהָם Your name  $shall\ be\ Abraham\ (Gn\ 17.5)$  אַרָּהָם הַנִּיכֶם הַנְּיֵכֶם הַ יִּאַמְרְהָּם When your sons say to you ..., you

shall say (Ex 12.26-27)

may be followed by a temporal particle, such as כ" ("when" in this context), which in turn is then followed by one or more verb(s) in the imperfect, preterite, or waw + perfect conjugations; ויהי is rarely followed by these particles.

אַמַר פַּרְעֹה וְאָמֵר When Pharaoh summons you and says ... (Gn 46.33) וְהָיָה כִּי־יַחְטָא וְאָשֵׁם וְהַשִּׁיב When he sins and is guilty and returns ... (Lv 5.23)

- The combination of a form of היה followed by the preposition ל has two predominant functions: possession and change in status.
  - The combination can indicate possession (the "possessive" use of  $\d$ ), with a temporal nuance added by the conjugation of היה.

ויהיילו צאן ובקר ... and he had flocks and herds (Gn 12.16)

b. It can also indicate a *change* in its subject's *status* or *condition*. The - indicates what the subject has "become" (or, in the future, "will become").

בּיְהִי הָאָדְם לְּנֶפֶשׁ חַיְה: The man became a living being (Gn 2.7) It shall be a sign of a covenant (Gn 17.11)

These functions can be combined when two words are introduced by —one indicates the new "owner", and the other the subject's new status.

... and she became his wife (Ru 4.13); "a wife of נְתְהִי־לוֹ לְאִשָּׁה ... and he became her son (Ex 2.10)
... and they shall be[come] my people (Jr 31.33)
Hebron became the inheritance of Caleb son of Jephuneh the Kenizzite (Jos 14.14)
שַּנַחְנוּ נִהְיָה לַאִּדֹנִי לַעֲבָּדִים:
We shall be[come] my lord's slaves (Gn 44.9) ... and she became his wife (Ru 4.13); "a wife of his"

## 15.4 Frequency

Some forms of  $\pi$ -by far the most common verb in Biblical Hebrew (c. 3500x), are extremely frequent in the Bible:

הָיָה	$He\ was\ [became]$	3 ms Q P	1022x
וְהָיָה	$He\ will\ be[come]$	3 ms Q P + waw	776x
וַיִהִי	He was	3 ms Q Pr	396x
יְהְיֶה	$He\ will\ be[come]$	3 ms Q F	334x
יהיו	They will $be[come]$	3mp Q F	130x
יהי	Let $him\ [it]\ be[come]!$	3 ms Q J	75x

## 15.5 Concepts

dynamic	intransitive	status, change of
fientive	static	transitive
	stative	

## $15.6\ Vocabulary^{132}$

be/become full (st. vb.); full (adj.)	מָלֵא	.221	$if, then; \square \aleph \dots \square \aleph \approx either \dots or$	Βķ	.213
[a] few, little (adj.)	לותה	.222	be/become high, exalted (st. vb.)	נָּבַה	.214
be/become holy; restricted in use (st. vb.)	לבה	.223	[ceremonially] clean, pure (adj.)	מָהֹר	
be/become far, remote, distant (st. vb.)	רָתַק	004	be/become [ceremonially] clean, pure (st. vb.) <sup>133</sup>	טָהֵר	.215
far, remote, distant (adj.)	רָחֹק	224	be/become [ceremonially] unclean, impure (st. vb.); unclean, impure (adj.)	ಭಜ್ಞ	.216
call, invite, summon; name; read; proclaim [This overlaps with קרה (Lesson 21).]	ςς×	.225	be able [to] (st. vb., often with infinitive construct, $\S16.2.6c$ ); overcome, prevail (over)	יָכֹל	.217
near, close (adj.); be/become near, close, approach (st. vb.)	קרוֹב קרב	.226	fear, be afraid of (thing or person introduced by אָת, מִּפְנֵי, מִן (st. vb.)	יָרֵא	.218
be/become whole, complete (st. vb.)	שָׁלֵם	.227	be/become heavy, severe; honored, wealthy (st. vb.); heavy, severe; etc. (adj.)	בָּבֵד	.219
			for, because; that; but; since, while; when, if [N.B.: These glosses do not exhaust its function, but will suffice for the purposes of this grammar.]	פִּי	.220

## 15.7 Exercises

When you have reviewed the forms and function of היה, gloss these clauses, parsing all verbal forms.

Ps 104.1b; אָר ניאָל very, much	1. יהוה אֱלֹהֵי נָּדַלְתְּ מְאֹד
Ex 3.5; הלם [to] here	2. ויאמר אל-תקרב הלם

<sup>132.</sup> This list includes all stative verbs with strong verbal roots that occur fifty times or more in Biblical Hebrew. Stative verbs from other root types will be introduced later.

<sup>133.</sup> About one-half of the occurrences of both מהל and ממא are in Lv.

134

```
ועלי זקן מאר
1 Sam 2.22; Eli
                                                                                                           .3
                                                   ויאמר הנה־נא זקנתי לא ידעתי יום מותי:
Gn 27.2; מוֹת is construct singular of
                                                                                                           .4
                                                              וַתִּשְׁמָא הָאָרֶץ וָאֶפְּלְּד עֲוֹנָה עָלֶיה
וַתַּקָא הָאָרֵץ אָת־ישָׁבִיהָ:
Lv 18.25; אָרָאוֹ and it vomited (3fs Pr);
                                                                                                           .5
ישב inhabitant (ms Q Ptc)
                                                                    ויהי בימים ההם ויגדל משה
                                                                                                           .6
Ex 2.11; Moses
                                                                                                           .7
                                                      ואַברַם כַּבַד מאד בַּמַקנה בַּכַּסף ובַזַהַב:
Gn 13.2; מֹקנה property; Abram
                                                                                                           .8
2 Sa 20.17; האתה (2ms pronoun with
                                                                    וִתְּקָרָא אָשָׁה חֵכָמָה מִן־הָעִיר
interrogative -ה) Is it you?; אנזה [female]
                                                                                  אמרו־נָא אָל־יואב
servant; Joab
[each line is a separate clause]
                                                                                    קְרַב עַר־הֵנָּה
וַאֲרַבְּרָה אֵלֶיך:
                                                                                        נַיִּקרַב אֵלֵיה
                                                                       וַתֹּאמֶר הָאִשָּׁה הַאַתָּה יוֹאָב
                                                                    ַנַּאמֶר אָנִי
נַתֹּאמֶר לוֹ שְׁמַע דִּבְרֵי אֲמָתֶךְ
נַלֹּאמֵר שׁמֵע אָנֹכִי:
                                                     ויאמר להם פרו ורבו ומלאו את־הארץ:
Gn 9.1 (||<sup>134</sup> Gn 1.28); שברה be fruitful; רבה
multiply (both are 2mp Q imperative)
```

Locate all of the occurrences of וְהָיָה and וְהָיָה in Genesis 11.27–13.18, as well as any stative verbs, and identify their function.

#### 15.8 Enrichment: Genesis 13.2

Since the 3ms qal perfect of stative verbs are identical in form to the masc. sing. adjective, the interpretation of some clauses is open to debate, with potentially significantly different interpretations. In Gn 13.2, for example, does קבֶּב describe a state or condition, or is it a flashback to Gn 12.16? The three interpretations are all grammatically permissible:

```
Now Abram was very wealthy (מאַבן מוּשׁבּרָם מוּשׁ as either 3ms qal perfect or ms adj.)

Now Abram became very wealthy (מאַבְרָם כְּבֵּר מְאֹבּרְם בְּבֵּר מְאֹבּרְם בְּבֵּר מְאֹבּרְם הַבְּבִּר מְאֹבּרְם הַבְּבִּר מְאֹבּרְם הַבְּבִּר מְאֹבּרְם הַבְּבִּר מְאֹבּרְם הַבְּבִּר מְאֹבּרְם הַבְּבִּר מְאַבּרְם הַבְּבִּר מְאַבְּרְם בְּבֵּר מְאֹבּרְם הַבְּבִּר מְאַבּרְם הַבְּבִּר מְאַבּרְם הַבְּבִּר מְאַבּרְם הַבְּבִּר מְאַבּרְם הַבְּבִּר מְאַבּרְם הַבְּבִּר מְאַבּרְם הַבְּבִּר מְאַבְּרִם בְּבֵּרְם הַבְּבִּר מְאַבְּרִם הְבִּבְּרִם בְּבֵּרְם הַבְּבִּר מְאַבְּרִם הְבָּבְּרִם הְבָּבְּרִם הְבָּבְּרִם הְבָּבְּרִם הְבָּבְּרִם בְּבָּרִם הְבָּבְּרִם הְבַּבְּרִם הְבָּבְּרִם הְבָּבְּרְם הַבּּרְם הַבְּבְּרִם הְבָּבְּרִם הְבָּבְּרִם הְבָּבְּרִם הְבָּבְּרִם הְבָּבְּרִם הְבָּבְּרִם הְבָּבְּרִם הְבָּבְּרִם הְבָּבְרִם הְבָּבְּרִם הְבָּבְּרִם הְבַּבְּרִם הְבָּבְּרְם הַּבְּבְּרָם הַּבְּבְּרָם הַּבְּרָם הַּבְּבְּרָם הַּבְּבְּרְם הַּבְּבְּרְם הַבְּבְּרְם הְבָּבְּרְם הְבָּבְּרְם הְבְּבְּרְם הְבְּבְּרְם הְבְּבְּרְם הְבְּבְּרְם הְבְּבְּרְם הְבְּבְּרְם הְבְּבְּרְם הְבְּבְּרְם הְבְּבְּבְּרְם הְבְּבְּרְם הְבְּבְּרְם הְבִּים הְבְּבְּרְם הְבְּבְּים הְבּבּרְם הְבּבּרְם הְבּבּרְם הְבִּבְּים הְבִּים הְבִּבְּים הּבּּבּּים הּבּּבּים הּבּבּרְים הּבּּבּים הּבּבּים הּבּבּיבּבּים הּבּבּים הּבּב
```

There is probably not a great deal of difference in the long run—however we translate it, Abram was veru wealthy. The larger question is how this wealth affected his relationship with Lot, and thus we might want to get some idea of when the troubles between Lot's and Abram's shepherds may have begun.

Our interpretation of the events of Gn 12, and of the relationship between Gn 12 and 13, will affect how we read this clause. The verb can *only* be interpreted in reference to its clause and the larger context. Gn 12.16 says that however well-to-do Abram had been, his wealth greatly increased after Pharaoh took Sarai, which in turn suggests that Gn 13.2 is meant to remind the reader of what had happened in Egypt (Gn 12.16). This in turn suggests that the third option listed above—the past perfect—is the best in this context. We are here searching in the shadows between philology and interpretation, but its occurrence in a disjunctive clause also suggests a flashback to events before the immediately preceding preterite ("Abram went up from Egypt, …"; Gn 13.1).

<sup>134.</sup> A double vertical line (||) means that two texts are identical (or nearly so), or else that they are parallel poetic lines.

# Lesson 16

## The Infinitives & Summary of QAL

Hebrew has two forms that are called "infinitives"—the *infinitive construct* (NC) and the *infinitive absolute* (NA). The names refer to whether or not the particular infinitive can occur with affixes; NC routinely occurs with prepositions and pronominal suffixes, whereas NA does not. The term is traditional but unfortunate, for two reasons: (1) their identity as infinitives does not depend on the presence of a preposition as does the infinitive in English ("to ..."); (2) their function overlaps with that of the English infinitive only occasionally. On the other hand, because they seem merely to name an action or event without further specification, they are genuinely "non-finite" in function.

#### 16.1 Form

In nearly all verbs, NC (infinitive construct) is essentially identical to the 2ms imperative. The qal infinitive absolute (Q NA) has qames after the first radical and holem after the second radical. This chart lists 2ms qal imperfect and imperative for comparison.

	imperfect (2ms)	imperative (2ms)	infinitive construct	infinitive absolute
משל	תִּמְשׁל	בְּוֹשׁל	בושל	בָּשׁל
כתב	תכתב	בְּתב	כְּתֹב	בָּתֹב
שכב	תשֶׁכַב	שָׁכַב	שָׁכַב	שַׁכֹב
שמע	תִשְׁמַע	שְׁכַוּע	<b>שְׁבֵוּע</b>	שָׁכוּר <u>ִע</u>

## 16.1.1 Infinitive Construct (NC): Function (HBI §2.2.6)

- 1. Infinitives (NC & NA) are inflected for *stem*, but *not* for person, gender, or number. Instead, they use pronominal suffixes to indicate pronominal subjects ("he", "they"), or nouns to indicate nominal subjects; in some uses the subject is implied from the context.
- 2. If the subject is a *noun*, it follows the infinitive construct; if the subject is *pronominal* ("he", "they"), it is suffixed (almost every time a pronoun follows an infinitive construct, the infinitive is מֹל and the pronoun begins the direct quotation).
- 3. If NC has an *object*, the object may be suffixed (in which case the subject will be a noun), or it may follow the infinitive (in which case the subject may be either a suffix or noun). These clauses illustrate the possibilities:

when he guards or that he may guard

שִּׁמְרֵּוֹ אֶת־וַעֲלֶבְ

when he guards Jacob

After he buried him (1 Kgs 13.31)

to teach them war (Jg 3.2)

[the pronominal object may be considered "indirect" in English]

and when he heard the words of Rebecca his

sister (Gn 24.30)

4. NC often occurs with prepositions (as the above examples show); the preposition indicates the function of the subordinate clause. When NC occurs with a preposition other than , it tends to be the predicate of a temporal [circumstantial] clause. In these cases its temporal reference—or "tense"—is relative to that of the main clause. Both prepositions - and - convey contemporaneous action (when, while, as); the temporal aspect depends on the preposition and the cotext. 135

When my lord the king sleeps with his fathers, ... (1 Kg 1.21).
[The future is indicated by introductory בְּבְרוֹ אֶת־אָבִיוּ:] ... after he buried his father (Gn 50.14).
When my lord the king sleeps with his fathers, ... (1 Kg 1.21).
[The future is indicated by introductory בְּבְרוֹ אֶת־אָבִיוּ:
When he saw the gold ring ... and when he heard the words of Rebecca his sister (Gn 24.30).
[The past is indicated by introductory בְּבָרֵי רְבַקָה אֲחֹתוֹ

5. The prepositions that occur most frequently with infinitives are:

_ <u>-</u> =	when,	בְּדַבֵּר יִצְחָק אֶל־עֵשָׂוּ בְּנוֹ	when Isaac spoke to Esau his son (Gn 27.5)
_ <del>_</del> _	while	בִּשְׁמֹעַ עַשָּׂו אֶת־דִּבְרֵי אָבִיוּ	when Esau heard his father's words (Gn 27.34)
- <b>-</b>	to	לִשְׁמֹעַ אֵת חָכְמַת שְׁלֹמֹה	to hear Solomon's wisdom (1 Kgs 5.14)
	by [X]-ing	וְאָם תֵּלֶךְ בִּדְרָכֵי לִשְׁמֹר חֻקִּי	And if you walk in my ways by keeping my statutes (1 Kgs 3.14)
אַחֲבי	after	אַחֲרֵי שְׁכַב־הַמֶּלֶךְ עִם־אֲבוֹתִיו	after the king $slept$ with his fathers (2 Kgs 14.22)
לְפְנֵי	before	לִפְנֵי בּוֹא הַפָּלִיט	before the fugitives $came~({ m Ek}~33.22)^{136}$

6. When the phrase בְּיִּבְ (in the day [that]) precedes NC, it usually has the same contemporaneous function as the prepositions -בְ and -בְ (i.e., when, while, as), although it can also refer to a specific period of time (daylight, twenty-four hours, etc.). This sometimes affects our reading of the text—does Nu 30.9 mean that the husband must restrain his wife immediately ("when he hears"), or either before sundown or within the next twenty-four hours ("on the day that he hears")?

ינא אוֹתִי מּשֶׁה שְׁלֹחַ אוֹתִי מּשֶׁה just as when Moses sent me (Jos 14.11) היוֹם בְּרֹא אֱלֹהִים אָּדָם  $\dots$  when God created them (Gn 5.1) and if, when her husband hears, he restrains her, ... (Nu 30.9)

- 7. With a prefixed  $\stackrel{\ }{\triangleright}$ , NC (infinitive construct) has four main functions (not all of these are  $qal\ NC$ ):
  - a. telic (purpose, result); this is always the case when it occurs with לְמַעַן, and often when it occurs with prefixed ל:

וַיָּבֹאוּ מִפֶּל־הָעִמִּים לִשְׁמֹע אַת חָכְמַת שְׁלמֹה וַיִּשְׁלֵח תֹּעִי אֶת־יוֹרֶם־בְּנוֹ אֶל־הַמֶּלֶךְ־ הַּוָד לִשְׁאָל־לוֹ לְשָׁלוֹם וּלְבָרֵכוֹ עַל אֲשֶׁר נִלְחַם בַּהֲדַדְעָזֶר ה בְנַן־עֵדֶן לְעָבָרָה וּלְשָׁמְרָה:

They came from all the peoples to hear Solomon's wisdom (1 Kgs 5.14).

Toi sent Joram his son to King David to ask him for peace and to bless him because he had fought against Hadad-ezer (2 Sa 8.10). ... in the garden of Eden to serve [till] it and to guard it (Gn 2.15)

- 135. This function is precisely analogous to the infinitive with prepositions in Greek.
- 136. The form לְּכֵנֵי is not common before infinitives construct.

b. gerundive (glossed as "by \_\_\_\_\_ ing"; the blank is filled by the infinitival verb)

אָמוֹר אָת־יוֹם הַשַּׁבָּת לְּקְרְּשׁוֹ Keep the Sabbath day by sanctifying it (Dt 5.12); (the main verb is an imperatival infinitive absolute (16.1.2.1))

ער הוָה אָלהֶיך When you obey Yhwh your God by keeping all his commands (Dt 13.18)

c. complementary, completing or explaining a "vague verb" (כלה "be able", בלה "finish", ל- "cease", the hifil of יסף "do again, repeat". NC can have this function with or without -ל- [In Jg 3.18 and Ru 1.18, English style suggests their gerundive gloss.]

... אָם־תּוּכֵל לְּסְפּר אֹתְם ... if you are able to count them (Gn 15.5) : יְהַחְבֵּל לְּבַבֵּר אֵלֶיהָ: She stopped talking to her (Ru 1.18); She ceased to talk ... ... he finished offering the tribute (Jg 3.18)

d. quotative frame. The form אָמֹר (Q NC [qal infinitive construct] of אמר; trad., saying) is the most common infinitive construct in Biblical Hebrew, usually following verbs of speech other than אמר (although it does occur with אמר):

דוש לאכזר אַת־יְהוֹשֶׁעַ לֵאנזֹר (Jos 1.16) They answered Joshua, saying, "... (Jos 1.16) I sent messengers to them, saying, "... (Ne 6.3) Boaz commanded his servants, saying, "... (Ru 2.15)

- N.B.: Although -ל occurs far more frequently with NC than any other preposition, and even though the -ל is often glossed as "to", it is not the "sign of the infinitive" as the word "to" is in English. [In other words, "go" is not an English infinitive, but "to go" is.] In contrast, ליש:—with or without the prefixed -ל is an infinitive construct.
- 8. NC is negated by either לְבַלְתִּי or לְבַלְתִּי, expressing negative purpose or result, or a negated gerundive.

י אַכְל־מִשֶּׁנוּ ... I commanded you not to eat from it ...

(Gn 3.11)

They pressed the king not to burn the scroll (Jr 36.25)

קֹבְלְתִּי שְׁכַּח אֶת־יהוה אֱלֹהֶיף ... lest you forget Yhwh your God by not keeping his commandments ... (Dt 8.11)

## 16.1.2 Infinitive Absolute (NA): Function (HBI §2.2.7)

"Absolute" means that no prefixes (e.g., prepositions) or suffixes are affixed to it except the conjunction waw (147x) and interrogative - (23x).

	infinitive construct	infinitive absolute
משל	מְשׁל	בָישׁל
כתב	כָּתֹב	כַּתֹב
שכב	שׁבַב שׁבַב	שַׁכֹב
שמע	שָׁבַוּע	שָׁכזר <u>ֹע</u>

1. NA usually occurs in a clause with a finite form of the same verb. This makes it fairly easy to recognize, because there are *two forms of the same verbal root* in one clause. It apparently

focuses or strengthens the function of the main verb. <sup>137</sup> Its gloss depends on the function of the main verb (stem and conjugation) and the context.

```
קבל האבל: וּמֵעֵץ "From [any] tree of the garden you may freely eat, but from the tree of the knowledge of good and evil ..., you shall surely die" (Gn 2.16–17)

"I most certainly said ..." (1 Sam 2.30)

I will certainly tear the kingdom from you (1 Kgs 11.11)
```

2. When NA occurs alone, it serves as the main verb in its clause. When it does this, its function is equivalent to that of any conjugation, but is most often imperatival.

```
אנְיר בּוֹשֶׁה אֶּל־הָעָם זְכוֹר Moses said to the people, "Remember this day!" (Ex 13.3)
בּילְדְּ וְכְרָאתְ בְאָזְנֵי יְרוּשֶּׁלַם Go call in the ears of Jerusalem (Jr 2.2)
בּילוּ וְרָחַצִּתְ ... וּשְׁלַם Go and wash ... and you will be clean (2 Kgs 5.10)
```

3. Infinitive absolutes (NA) of two different verbal roots can occur side-by-side, especially NA of הלך, in the sense of continually or constantly.

```
David continued to grow strong (2 Sam 5.10 [= 2 Ch 11.9]); grew stronger and stronger ... continually blowing the horns (Jos 6.9) ... and they were weeping as they went up (2 Sam 15.30)
```

4. NA cannot be directly negated, although the main verb of its clause may be negated with אל or אל.

## 16.2 Summary of the Qal Stem

It is helpful to think of verbal forms in Hebrew as containing certain "diagnostics" that help us identify the stem and form of the verb. The most basic of these are the PGN prefixes and endings for the perfect, imperfect (cohortative, jussive), preterite, and imperative. You must be able to identify these at sight.

		Per	fect	Impe	erfect	Imper	ative
Person	Gender	Sg.	Pl.	Sg.	Pl.	Sg.	Pl.
<b>1</b> st	common	- برد	- כר	- 8	د -		
<b>2</b> nd	masc.	<u>i</u> -	_ڭ⊐	- M	ī - Jī		٦ -
	fem.	<u>1</u> -	<u>ੀਹੈ</u> -	ת - י	ת - נָה	, -	- נָה
91	masc.		ች –	_ "	٦ - ٦		
3rd	fem.	ה <sub>-</sub> -		- M	ת - נָה		

Since the PGN affixes are common to all stems and types of verbal root, they do not enable us to distinguish a verb's stem (which often affects or determines the verb's function). It is instead the vowels that "attach" the subject [PGN] prefixes to the verbal root and the vowel after the second radical that are the primary diagnostic of the verb's stem. We will address this as we encounter each stem (Lessons 18–21).

<sup>137.</sup> The vagueness of this statement reflects the generally vague understanding that biblical scholars have of the significance and function of NA in such cases.

## $16.2.1\ The\ Qal\ Stem$

The sign of the qal are the a-vowels of the perfect, the (occasional) holem of the imperfect, imperative, and infinitive construct, and the holem and  $\check{s}ureq$  of the qal active and passive participles. In imperfect and preterite, the primary signal that a verb is qal is the hireq under the prefix.

The **primary diagnostic for the** *qal* is therefore *negative*: **no prefix or doubling** in the **perfect, imperative, participle**, and **infinitives,** and *hireq* as the prefix vowel in the **imperfect (cohortative, jussive)**, and **preterite.** This paradigm summarizes the *qal*. [See also the full paradigm in Appendix D.]

Conjugation	PGN	Fientive Verbs	Stative Verbs
Perfect	3ms	משל	כבד
Imperfect	3 ms	ימשל	יכבר יכבר
Preterite	3 ms	רַיִּבִושׁל	ַנייָּכבר בייכבר
Imperative	[2]ms	משל	בר: פבד
Inf. Const.		בְּשׁל	ָּבְר כָבֹד
Inf. Abs.		בַּשׁל	כַּבַד
Ptc. (active)	ms	בֿוֹשֵל	- 1
Ptc. (passive)	ms	בָזשׁוּל	

- 1. *Qal* perfects tend to have *a*-vowels; *qal* imperfects and preterites tend to have *o* or *a*-vowels.
- 2. The prefix vowel in *qal* imperfect and preterite is *hireq*.
- 3. The "stem" or "theme" vowel (*qal* imperfect, preterite, imperative, infinitives) is either *holem* (fientive roots) or *patah* (stative roots); this only appears when there is no ending or a consonantal ending.
- 4. *Qal* active participle is nearly the only verbal form with *holem* after the first radical.
- 5. *Qal* passive participle is the only verbal form with a *u*-vowel between the second and third radicals.
- 6. *Qal* is the only stem that lacks both a stem prefix (perfect, imperative, infinitives, & participle), and a doubled middle radical. [The significance of this will become clear as we study the other stems.]

#### 16.2.2 The Conjugations

We have now reviewed all of the conjugations of the Hebrew verb, as they appear in the qal stem of the strong verb. How are the functions of these conjugations related?

- 1. The perfect (P) and preterite (Pr) are complementary. The predicate of an "interruptive" disjunctive clause may be in the perfect. The predicate of the disjunctive clause may also be either participial or non-verbal, in which case the clause contains background information about the setting. This is one way in which Biblical Hebrew shows a "flashback"—an event that happened before the story—or compares the actions or situations of two characters.
- 2. The *imperfect* (F) and w + perfect (w + P) are *complementary*. If a disjunctive clause "interrupts" the w + perfect chain of instructions, commands, or predictions, the predicate of the disjunctive clause will usually be in the imperfect, signaling that the event is secondary to the main line of the instructions, etc.
- 3. Infinitives construct (NC) are either circumstantial (often after in) or complementary, filling out "vague verbs", telic (showing purpose or result), or else they function as gerunds. They may do this after any finite conjugation (imperfect, preterite, perfect, imperative). Infinitives absolute appear to modify the function of the main verb; if the clause lacks a main verb, their function must be determined by context.
- 4. Participles (Ptc) are functionally *adjectives*, modifying or functioning as nouns, although they occasionally occur with a form of היה, apparently as a way of saying that someone "was doing" something.

5. The conjugations can occur with various affixes [in addition to the subject (PGN)]:

This conjugation	,	can be combined with				
	conjunction w-	article	prepositions	pronominal suffixes		
imper <b>F</b> ect	yes	no	no	yes		
Preterite	always	no	no	yes		
imperati $V$ e	yes	no	no	yes		
Perfect	yes	no	no	yes		
Participle	yes	yes	yes	yes		
$i{\bf N} finitive \ {\bf C} onstruct$	yes	no	yes	yes		
i N finitive A b solute	yes	no	no	no		

- a. Thus any verbal form with an article, for example, is a participle; a conjunction-less verb cannot be preterite, etc.
- b. "Yes" does *not* mean "always".
- c. "Always" means "always".
- d. "No" means "never".

## 16.3 Frequency

More than one-tenth (11%) of all verbs in Biblical Hebrew are infinitives (6985 occurrences in Biblical Hebrew), but infinitives construct (9%) are far more common than infinitives absolute (1%).

16.4 Concepts

circumstantial clause gerundive

infinitive absolute infinitive construct

temporal clause

vague verb

## 16.5 Vocabulary

open (vb.)	פָּתַח	.236	there is/are not (opp. 317); no; וְאֵין often ≈ without	אין אַין	.228
$innocence~(\S 2.4/3);$ $righteousness$	צְרָקָה	.237	not (adv.); except, unless (cj.) us. מִבְּלְתִּי or מְבַּלְתִּי	בַּלְתִּי בַּלְתִּי	.229
north	צָפוֹן	.238	wine	77	.230
abundance, multitude, great quantity	רֹב	.239	right (hand, side); cf. Benjamin ("son of my right hand"); south	ָרָבִין	.231
chase, persecute, pursue	ئِلَا	.240	seat, throne	בָּמֵא	.232
rejoice, be glad	שָׂמַח	.241	number, total	מִסְפָּר	.233
hate	שָׂנֵא	.242	dwelling; Tabernacle	מִשְׁכָּן	.234
break, smash, shatter	שָׁבַר	.243	assembly (trad. "congregation")	עֶרָה	.235

## 16.6 Exercises

After learning the forms of the qal infinitives construct and absolute, and reviewing the qal system, gloss these clauses, parsing the verbs. Remember that infinitives have no PGN; if they have a pronominal suffix, it is identified by PGN in the "suffix" column.

2 Sam 15.10; מְּרֵנֵּל spy (here secret messengers); מוֹבָּר ram's horn; Absalom; Hebron	וַיִּשְׁלַח אַבְשָׁלוֹם מְרַנְּלִים בְּכָל־שִׁבְטֵי יִשְׂרָאֵל לֵאמֹר כְּשָׁמְעֲכֶם אֶת־קוֹל הַשֹּׁפָּר וַאֲמַרְתֶּם מָלַךְ אַבְשָׁלוֹם בְּחֶבְרוֹן:	.1
Gn 37.8; interrogative –¬; when followed by ¬¬, the two clauses express alternatives (real or hypothetical)	וַיּאמְרוּ לוֹ אֶחָיו הֲמָלֹךְ תִּמְלֹךְ עָלֵינוּ אָם־טָשׁוֹל תִּמְשׁל בָּנוּ	.2
Gn 3.24; וַיַּשְׁכֵן he caused to dwell; מִקְּדֶּם [to the] east of; אַ garden; Eden; בוֹים life	וַיִּשְׁבֵּן מִקֶּדֶם לְגַן־עֵדֶן אֶת־הַכְּרָבִים לִשְׁמֹר אֶת־דֶּרֶךְ עֵץ הַחַיִּים:	.3
Qo 3.6, 8; הַשְׁלִיקּ <i>throw away</i> ( <i>hifil</i> of שׁלְךְ)	עת לִשְׁמוֹר וְעֵת לְהַשְּׁלִּיך: עת לֶאֱהֹב וְעֵת לִשְׂנֹא עת מִלְחָמָה וְעֵת שָׁלוֹם:	.4
Jr 45.1; 기킂크 <i>he said</i> ; Jeremiah, Baruch, Neraiah	הַדָּבָר אֲשֶׁר הָבֶּר יִרְמְיָהוּ הַנָּבִיא אֶל־בָּרוּךְ בֶּן־נֵריָה בְּכָתְבוֹ אֶת־הַדְּבָרִים הָאֵלֶה עַל־סֵפֶר מִפִּי יִרְמְיָהוּ	.5
Ex 15.26; this is not a complete sentence	וַיּאמֶר אִם־שָׁמוֹע תִּשְׁמֵע לְקוֹל יהוה אֱלֹהֶיךְ	.6
Pr 6.22; שׁכב lie down; [the subject of תְּשְׁבוֹר (3fs) is "Wisdom"]	בְשָׁכְבָּך תִּשְׁמֹר עָלֶיף	.7
1 Sam 24.21	יָדַעְתִּי כִּי מָלֹדְ תִּמְלוֹדְ	.8
Jos 14.7; בּן־אַרבָּעִים שָׁנָה 40 years old; to spy (D); Moses, Kadeš Barnea	בֶּן־אַרְבָּעִים שָׁנָה אָנֹכִי בִּשְׁלֹחַ מֹשֶׁה עֶבֶּד־יהוה אֹתִי מִקְּרֵשׁ בַּרְנֵעַ לְרַנִּל אֶת־הָאָרֶץ	.9
2 Ch 24.1; בּן־שֶׁבַע שָׁנָה 7 years old; Joash	בֶּן־שֶׁבַע שָׁנִים יֹאָשׁ בְּמָלְכוֹ	.10
Dt 6.17 [the <i>nun</i> on הְשֶׁבְּרוּן does not affect its function]	שָׁמוֹר תִּשְׁמְרוּן אֶת־מִצְוֹת יהוה	.11
1 Sa 8.7; מאס reject, spurn; refuse; the second בי but	פּי לֹא אֹתְךּ מָאָסוּ פִּי־אֹתִי מָאֲסוּ מִמְּוֹלֹךְ עֲלֵיהֶם:	.12
$1~{ m Sam}~23.15;$ פֿרָרָא $and~he~saw~(3ms~Q~{ m Pr}<$ ראה); איז $go~out;$ שט $seek;$ David, Saul	וַיַּרָא דָוִד כִּי־יָצָא שָׁאוּל לְבַקֵּשׁ אֶת־נַפְּשׁוֹ	.13
Gn 41.49 עַר + כִּי stop, cease	עַד פִּי־חָדַל לְסְפּר פִּי־אֵין מִסְפָּר:	.14

Dt 12.23; אַכל הַדָּם פִּי הַדָּם הוּא הַנָּפֶּשׁ (2ms Q F) רַק חֲזַק לְבִלְתִּי אֲכֹל הַדָּם פִּי הַדָּם הוּא הַנָּפֶּשׁ (2ms Q F) וְלֹא־תֹאכֵל הַנָּפֶשׁ עִם־הַבְּשָּׁר:

Dt 21.14; אַכר לֹא־תִּמְכְּנָנְה בַּכְּסֶף - 3fs suffix) הַמְכֹר לֹא־תִמְכְּנָנְה בַּכְּסֶף - 3fs suffix) 16

2 Sam 19.6–7; אָמֶר יוֹאָב אֶל־הַנֶּעֶּ הַ הַיִּוֹם 2 you have shamed; שׁתְרַפְּנֵי כָל־עֲבָרֶיךְ לְאַהֲבָה אֶת־שְּׁנָאֶיךְ הַבְּשֶׁתָּ הַיִּיֹם אָת־פְּנֵי כָל־עֲבָרֶיךְ לְאַהֲבָה אֶת־שֹּׁנְאֶיךְ וֹשׁנֹא את־אֹהביך וֹשׁנֹא את־אַהביך וֹשׁנֹא את־אַהביך וֹשׁנֹא את־אַהביך וֹשׁנֹא את־אַהביך וֹשְׁנִי בְּלַרְיִבְּרָתְיִּבְיִרְ בְּשְׁבָּה אָת־שִּׁנְאֶיךְ וֹשְׁנִאָּיִיךְ וּשְׁנָאֶיךְ וּשְׁנִאֶיךְ וּשְׁנִאָּיִיךְ וּשְׁנָאֶיךְ וּשְׁנִיּיִנְ בְּלִיבְּיִבְּיִי בְּלִיבְיִיךְ לְּאַהֲבָרָה אֶת־שְּׁנָאֶיךְ וּשְׁנִי בְּלִיבְיִיךְ לְּאַהֲבָרָה אֶת־שְׁנָאִיךְ וּשְׁנָאִיךְ וּשְׁנִיבְיִיךְ לְּאַהְבִיּה אֶת־שְּׁנִבְיִיךְ לְּאַהְבִּה אֶת־שְׁנָבְיִיךְ וּשְׁנִייִיךְ לִּאָבְרָיִיף לְאַהֲבָרָה וּשְׁנִייִיִּיִים וּעִבְּיִירְ לְּאָבְרָיִם בְּעִיבְּיִיךְ לְּאַבְּעָּיִים בְּעִבְּיִיךְ לְּאַבְּרָיִיף לְאַהְבִיּרְ בְּיִבְּיִיִיִּיְרְ לְּשִׁבְּיִיף בְּיִבְּיִים בְּלִים בְּעִיף בְּבִּיִּיף לְבָּבְיּבְיִים בְּעִבְּיִיף בְּיִבְּבְיִים בְּעִבְּיִים בְּעִבְרִיף בְּעִבְּרָיף בְּבִּבְּיִים בְּעִבְּיִים בְּעִבְּיִים בְּעִיבְּרִיף בְּעִבְּיִבְּרָיִיף בְּעִבְּיִיף בְּעִבְּיִים בְּעִבְּיִים בְּלִים בְּיִים בְּעִבְּיִים בְּעִים בְּיִים בְּיִים בְּיִים בְּיִים בְּיִלְיִבְּיִים בְּעִבְּרָים בְּיִים בְּיִים בְּיִים בּיִבּיִים בְּיִים בְּיִים בְּיִים בְּיִים בְּיִים בּיִים בּיִים בּיִים בּיִים בּיִים בּיִים בּיִּים בּיִים בְּיִים בְּיִבּיִים בְּיִים בְּיִים בְּיִים בְּיִים בְּיִים בְּיִים בְּיִים בְּיִים בּיִים בּיִים בּיים בּיּים בּייִים בּיּים בּיים בּיּים בּייִים בּייִים בְּיִים בּיּים בּיּים בְּיִים בְּיִים בְּיִים בְּיִים בְּיִים בּייִים בּייִים בּיּים בְּיִים בְּיִי בְּיִים בְּיִים בְּיִים בְּיִים בְּיִים בְּיִים בִּיִים בְּיִים בְּיים בְּיִים בְּיִייִּים בְּיִים בְּיִים בְּיִים בְּיִים בְּיים בִּיים בְּיִים

## 16.7 Enrichment: Gerundive Infinitives Construct

As the functions outlined above suggest, not all infinitives construct are created equal. In Deuteronomy 10.12, for example, the first infinitive construct, *to fear*, presents the basic response of the Israelites, whereas the next three—*by walking ... loving ... serving*—expound what "fear" means in this covenantal context:

ן וְעַהָּה יִשְׂרָאֵל Therefore, Israel,
קוֹה יהוה אֱלהֶיךְ שֹאֵל מֵענְּזְךְ
what does Yhwh your God ask from you
but to fear Yhwh your God
by walking in all his ways
and by loving him,
קבר אָת־יהוה אֱלהֶיךְ
and by serving Yhwh your God
יַלְעָבַר אָת־יהוה אֱלהֶיךְ
אַרְכָּל־נַפְשֶׁךְ:
with all of your heart and all of your being (Dt 10.12).

# Lesson 17

## QUESTIONS, NEGATIVES, NUMERALS

This lesson addresses three syntactical and functional topics: (1) explicit and implicit questions; (2) negated clauses (at which we have already glanced under the topic of "irrealis" (§6, §6.11, §10.3); and (3) numerals. Combining these in one lesson does not mean that they are unimportant. Numerals occur in nearly 3000 verses (and not just in genealogies and the book of Numbers!), and there are more than 6000 negated statements and nearly 900 explicit questions.

### 17.1 Asking Questions

Biblical Hebrew asks questions in two basic ways. *Explicit* questions begin with an interrogative form, such as an interrogative pronoun or adverb, or the interrogative particle -¬. *Implicit* questions—which are much less common—are required or suggested by the context. Unlike English, Biblical Hebrew has no question mark.

#### 17.1.1 Interrogative Adverbs

1. Biblical Hebrew has a number of interrogative adverbs, which can ask about location, direction ("where"), reason ("why"), or manner ("how"). Since a good many questions in Biblical Hebrew are rhetorical—asked not to gain information, but to make a point (e.g., Gn 4.9; Ps 42.4, 10)—the line between questions and exclamations is often blurred (e.g., אין in Is 14.11 and 2 Sam 1.5).

Whv?	178x	לָמָה שְׁכַחְתָּנִי	Why have you forgotten me?
_ <i>winy:</i>	1101	לָמָה־קֹבֵר אֵלֵךְ	Why do I go about mourning? (Ps 42.10)
Why?	72x	מַרוּעַ אֲדֹנִי בֹכֶה	Why is my master weeping? (2 Kgs 8.12)
How?		אָרך נָפַלְתָּ מִשָּׁמַיִם	How you have fallen from heaven! (Is 14.11)
Why? How!	61x	אֵיךְ יָדַעְתָּ פִּי־מֵת שָׁאוּל	How do you know that Saul is dead? (2 Sam 1.5)
		אַיכָה יָשְׁבָה בָדָד הָעִיר	How the city sits solitary,! (La 1.1)
Where [is]?	56x	אַיִה אֱלֹהֶיך:	Where is your God (Ps 42.4)
[To] where?	42x	אָנָה אַתָּה הֹלֵךְ	"Where are you going?" (Zc 2.6)
Where?	31x	אֵי הֶבֶל אָחִיךְּ	Where is Abel, your brother? (Gn 4.9)
How long?	11x	עַד־אָנָה הְמַלֶּל־אֵלֶה	How long will you say these things (Jb 8.2)
From where?	9x	לא יָדַעְתִּי אֵי מִזֶּה הַפְּה:	I did not know <i>where</i> they were <i>from</i> (1 Sam 25.11)
	How? Why? How!  Where [is]?  [To] where?  Where? How long?	Why?       72x         How?       61x         Why?       61x         How!       56x         [To] where?       42x         Where?       31x         How long?       11x	לְמָה־קֹרֵר אֵלֵה אָרְנִי בֹּכֶה Why? 72x מַדּרִע אֲדֹנִי בֹכֶה אַרְנִי בֹּכֶה How? איך יְדַעְהָ מִשְׁמֵיִם שְׁאוּל How! 61x איכָה יְשְׁבָה בָדָד הָעִיר Where [is]? 56x בּדָד הָעִיר Where? 42x אָנָה אַתָּה הֹלֵך Where? 42x אַנָה הַלֶּך אַנָה הַלֶּך שׁרִר אַנָה הַלֵּך אַנָה הַלֵּך How long? 11x אַנָה הְמַלֶּל-אַלֶּה הַמַלֶּל-אַלֶּה How long? 11x אַנָה הְמַלֶּל-אַלֶּה הַמְלֵּל אַלֶּה הַתְּמַלְל אָלֶה הַבְּיִר הַמְּמַלְל אָלֶה אַנְה הְמַלֶּל אַלֶּה הַבְּיִר הַמְלֵּל אָלֶה הַבְּיִר הַמְיִּבְּיִּל הַבְּיִר הַמְּמַלְל אָלֶה הִינִים הַמַּיִּלְל אָלֶה הַבְּיִר הַמְמַלְל אָלֶה הַבְּיִר הַמְמַלְל אָלֶה הַבְּיִר הַמְּבְּיִלְּה הַמְיִּלְר אָלֶה הַבְיִר הַמְיִלְּה הַמְיִלְּה הַמְיִלְּה הַמְיִלְּה הַמְיִלְּה הַמְיִלְּה הַמְיִלְּל אָלֶה הַבְיִּלְ הַתְּיִבְּי הַיִּיבְיה הַמְמַלְּל אָלֶה הַבְּיִל הַיִּיבְיה הַמְיִלְּלָּה אָלָה הַבְּיִבְּיה הַמְיִבְיה הַמְיִבְּיה הַמְיִבְּיה הַמְיִבְּיה הַמְיִבְּיה הַמְיִבְּיה הַמְיבְּיה הִיבְיה הַמְיבְּיה הַמְיבְּיה הַמְיבְּיה הַמְיבְיה הַמְיבְּיה הַמְיבְּיה הַמְיבְיה הַבְּיה הְיבִיר הְיבִיר הְיבִיר הְיבִיר הְיבִיר הְיבִיר הַבְּיה הַמְבְּיה הְבְיה הְמִבְּיל הִיבְיה הִּבְיה הְבִיר הְיבִיר הַבְּיב הְיבִּיה הַמְבְּיה הַמְבְּיּב הְיבְיה הְבִּל אָּהְה הַבְּיִב הְיבּיר הְיבִיר הַבְּיב הְיבּיר הַבְיה הַבְּיה הַבְּיב הְיבּיר הַבְּיב הְיבּיר הָיב הַבְּיב הְיבּיר הַבְּיב הְיבְיה הַבְּיב הְיבּיר הְיבּיר הָבְיר הַבְּיב הְיבּיר הַבְּיב הְיבּיר הַבְּיב הְיבּיר הַיבְּיב הְיבּיר הָבְיב הְיבּיר הַיב הְיב הְיבּיר הָבְיר הַבְּיב הְיבּיר הַבְּיב הְיבְּיב הְיבְּיי הַבְּיב הְיבְּיב הְיבְּיב הְיבְּיים הְיבּיים הַיב הַיב הְיבְּיב הְיבְּיב הְיבְּיב הְיבְּיב הְיבְיים הְיבּיים הְיבּיים הּיב הְיב הְיבְּיים הְיבּיים הְיבּיים הְיבּיים הְיבּיים הְיבּיים הּיבּיים הּיב הְיבּיים הְיבּיים הּיבּיים הּיבּיים הּיבּיים הּיבּיים הּיב הְיבְּיב הְיבְיים הְיבּיים הְיבּיים הְיבּיים הּיבּיים הּיבְּיים הְיבְּיב הְיבְּיים הְיבְּיים הְיבְּים

## 17.1.2 Interrogative -7

The interrogative particle  $-\pi$  introduces "yes-no" questions by being *prefixed* to the *first* word of a direct or indirect question. <sup>138</sup>

```
אַנֹכִי אָנֹכִי Am I a dog? (1 Sam 17.43)
Is Israel a slave/servant? (Jr 2.14)
בּשְׁבֶּר אָחִי אָנֹכִי:
Am I my brother's keeper? (Gn 4.9)
And are not Zadok and Abiathar there with you? (2 Sam 15.35)
```

2. The vowel under the interrogative -¬¬ varies according to the first letter of the word to which it is attached:

Interrogative	If the word begins with	Example	
-፲	any non-guttural followed by a full vowel	הֲשֶׁמְרָה	Did she keep watch?
- <u>ū</u>	any guttural followed by a vowel other than qames or qames hatuf,	הַעֶּבֶר	Is a servant?
	or any non-guttural followed by a half-vowel	הַאֱלֹהִים	Did God?
- <del>ű</del>	any guttural followed by <i>qames</i> or <i>qames hatuf</i>	הֶאָנֹכִי	Am I?

3. The compound form אָלֹה בּלֹא (בִּיל + - לֹא) introduces a negative rhetorical question—that is, a question that assumes a positive answer. These might be represented with or without a "tag question" in English (e.g., "Am I not Yhwh?" versus "I'm Yhwh, aren't I?"), or even "indeed". The question's cotext (literary context) and content determine which might be more appropriate).

```
בהלא אָנֹכִי יִהוָה: Am I not Yhwh? (Ex 4.11)
הַלוֹא אָנֹכִי אַתוּנְךּ "Am I not your she-donkey, ...?" (Nu 22.30)
ווא היכם עמַכם Is not Yhwh your God with you? (2 Chr 22.18)
```

4. Polar questions—"yes/no" questions that pose a choice between opposites—end with אָם ("... or not" questions; e.g., Jg 2.22), introduce each choice with interrogative –ה (Nu 13.18b), or end with אַם followed by an adjective (Nu 13.18c).

5. Implicit questions are not marked (interrogative – מוֹ occurs only 746x). Some questions are semi-explicit, introduced by a verb such as מאל, "he asked", but most must be recognized from the context, which means that there is often disagreement about whether or not a

particular clause is a question or a statement. In 1 Ch 22.18, David exhorts the leaders of Israel by asking a rhetorical question (introduced by בְּלֹא). Does the force of the interrogative carry over to the next clause or not? It can be read either way:

וה אַלהּיכֶם עִּמְּכֶם עִמְּיכֶם עִמְּיכֶם עִמְּיכֶם עִמְּיכֶם עִמְּיכֶם עִמְּיכֶם עִמְּיכֶם וּ Is not Yhwh your god with you?

And has he not given you rest all around? or

And he has given you rest all around (1 Ch 22.18).

Nor does the rest of the sentence ("for he has given into my hand the inhabitants of the land, and the land has been subjugated before Yhwh and his people.") answer the question, since it fits both readings.

#### 17.2 Negatives

Biblical Hebrew has three main negative clause-level adverbs—אָין/אַין, אַל, לא —as well as a number of relatively infrequent negatives (e.g., בַּלְחֵי, Lesson 16). These largely and usually negate the clause in which they occur.

1. The adverbs אל and אל negate clauses.

```
... but they did not listen to Moses (Ex 6.9)
ווְרָאַת יהוה לֹא פָּחָרוּ
... but the fear of Yhwh they did not choose (Pr 1.29)

I did not call, my son ... (1 Sam 3.6)

ניאטָר יְהוֹשָׁפָט אַל־יֹאנַר כֵּן:
Jehoshaphat said, "The king should not say so" (1 Kgs 22.8)
```

2. אָין and אַיִּן can also occur in single-element statements as "No", when the rest of the sentence is understood from the context:

```
יון: אָינוֹר אָישׁ וְאָבּוֹרְתְּ אָיוֹן: "... and he says, 'Is there a man here?', you shall say, 'No'." (Jg 4.20)

They said, "No. Instead/But, we will spend the night in the square" (Gn 19.2).
```

3. אֵין negates non-verbal clauses as "There is/was not/no". When it negates a participle, its subject is often a pronominal suffix. When the participle itself is the subject, יְאֵין can function like "without ..." (Lv 26.36).

4. אין also occurs with nouns and participles in the sense of "there is no one who" or "without":

```
... but there was no interpreter of them for Pharaoh (Gn 41.8);

... no one to interpret them ...

: יאֵין מוֹשִׁיעַ:

: שִׁין מוֹשִׁיעַ:

: אַין פֿרְעה:

: but there will be no [without a] deliverer (Dt 28.29)

: אַין יוֹצֵא וְאֵין בָּא:

No one went out and no one went in (Josh 6.1)
```

5. אין occurs with the possessive preposition ל to indicate that someone "does not have" something. The י is prefixed to the person who "does not have":

```
ובן אין־לו ... and he had no son (Dt 25.5)

but if the man has no "redeemer, ..." (Nu 5.8)
```

#### 17.3 Numerals

Like English, Hebrew has two sets of numerals, *cardinal* (e.g., "one", "two", "three") and *ordinal*, which identify *order* (e.g., "first", "second", "third").

#### 17.3.1 Cardinal Numerals

Cardinal numerals are words that refer to the amount or quantity of something ("ten years", "thirty shekels").

"One"	- "Ten"			"Tens"
"Masculine"	"Feminine"			
אָתָר	אַתַת	one		
שׁנֵּיִם	שָׁתַּיִם	two (th	e initial <i>šeu</i>	va is silent in the feminine)
شِٰלت	שׁלשָׁה	three	שְׁלשִׁים	thirty
אַרבַע	אַרבָּעָה	four	אַרבָעים	forty
חָבֵושׁ	חַמִּשָּׁה	five	חַמִשִים	fifty
שַׁשַ	שָׁשַׁה	six	שִׁשִּים	sixty
שָׁבַע	שִׁבְעָה	seven	שִׁבְעִים	seventy
שׁמֹנֵה	שׁמֹנֵה	eight	שמנים	eighty
שַׁשֵּׁע	הִשְׁעָה	nine	תשעים	ninety
יָּטֶיֶר	עַשָּׂרָה	ten	עֶשְׂרִים	twenty (plural of "ten")

- 1. Apart from "one" and "two", the main difference between the masculine and feminine forms is the "feminine ending" (¬-).
- 2. When the feminine forms occur in the construct, the final ה- is replaced by ה- (as in nouns); e.g., עשׁרת / עשׂרה.
- 3. The numeral "one" usually follows the noun that it modifies and agrees with it in gender and definiteness. If there is no noun, it functions like an indefinite "one" in English, often with the article.

4. The numeral that signals "two" can either precede or follow its noun, which is in the plural. If it precedes, it is in construct, but does not mean "two of ...". "Two" also occurs with pronominal suffixes:

5. The numerals that represent "three" through "ten" *disagree* in *gender* with the noun that they modify.

```
These three were Noah's sons (Gn 9.19) קילשה אֶּלֶה בְּנֵי־נֹחַ five shekels of silver (Lv 27.6)
```

6. Hundreds & thousands:

```
100
        מאה
      מאתים
              200 (dual ending)
  שלש מאות
              etc.
              1,000
              2,000 (dual ending)
שלשת אלפים
              3,000
              etc.
רבות / רבבה
              10,000
              20,000 (dual ending)
     רבותים
  שלש רבות
              30,000
               etc.
```

7. #6 (above) illustrates how Hebrew forms compound numerals (e.g., "thirteen", "ninety-nine", "one hundred forty-two"): numerals are either juxtaposed or linked with the conjunction .

Determining whether to multiply or add large numerals is contextual.

```
קּל־נֶפְשׁ אַרְבְּעָה עָשֶׂר fourteen people in all (Gn 46.22) עש מאוֹת עַשְּׂרִים וְאָחָד 621 (Ez 2.26) ששה וארבעים אלף וחמש מאוֹת 46,500 (Nu 1.21)
```

8. The preposition -2 occurs with numerals in the sense of "approximately" or "about":

```
בארת איש: about four hundred men (1 Sam 22.2) about ten years (Ru 1.4)
```

9. *Age* is usually indicated by the phrase "the son of X years":

```
אנים וְשְׁבְעִים שָׁנִים וְשְׁבְעִים שְׁנִים וְשְׁבְעִים שְׁנִים שְׁנִים וְשְׁבְעִים שְׁנִים שְּׁנִים בּּים שְׁנִים שְׁנִים שְׁנִים בּים בּיִּים שְׁנִים שְּים שְׁנִים שְּיִּים שְׁנִים שְׁנִים שְׁנִים שְׁנִים שְׁנִים שְּים שְׁנִים שְׁנִים שְׁנִים שְׁנִים שְּׁנִים שְּיבּים שְׁנִים שְׁנִים שְּׁנִים שְּׁנִים שְּׁנִים שְּׁנִים שְׁנִים שְׁנִים שְּׁנִים שְּׁנִים שְׁנִים שְׁנִים שְּׁנִים שְׁנִים שְּׁנִים שְׁנִים שְׁנִים שְׁנִים שְׁנִים שְׁנִים שְׁנִים שְּׁנִים שְׁנִים שְּׁנִים שְׁנִים שְּׁנִים שְׁיבּים שְׁנִים שְּׁנִים שְּׁנִים שְּׁנִים שְּׁנִים שְּׁנִים שְּׁנִים שְּׁים שְּׁנִים שְּׁיבְּים שְׁיבִּים שְּׁנִים שְּׁנִים שְּׁיבְּים שְׁיבּים שְּׁנִים שְּׁיבִּים שְּׁנִים שְ
```

### 17.3.2 Ordinal Numerals

Ordinal numberals are adjects that tell the *order* in which something occurred. Apart from the words for "first", they are generally formed by adding • - to the cardinal forms. Ordinal numerals are not inflected for gender:

```
ראשון
        first (cf. ראשית, beginning; שית, head)
       first (occasionally)
 XLL
        second
  שני
        third
שלישי
רביעי
        fourth (cf. אַרַבַע)
חמישי
        fifth
  ששי
        sixth
        seventh
שביעי
        eighth
שמיני
תשיעי
        ninth
עשירי
        tenth
```

1. The ordinals function as attributive adjectives, following their noun and agreeing with it in gender, number, and (usually) definiteness:

יַנְיְהִי בַּיּוֹם הַשְּׁבִיעִי On the seventh day ... (Josh 6.15)

On the fourth day, ten bulls, ... (Nu 29.23)

וביּוֹם הָרְבִיעִי פָּרִים עֲשֶׂרָה

I am the first and I am the last (Is 44.6)

2. Ordinals only function from "first" to "tenth"; beyond "tenth", Biblical Hebrew uses cardinal numerals:

דיַעשׁר אֶת־הַפֶּסַח

They made [celebrated] the Passover in the first [month] on the fourteenth day of the month (Nu 9.5).

In the twelfth year of Ahaz ... (2 Kgs 17.1)

17.4 Concepts

cardinal numeral non-verbal clause polar interrogative negation rhetorordinal numeral

polar question rhetorical question

## $17.5\ Vocabulary$

nine	תשע	.252	one (m., f.)	אחר אחת	.244
ten	עשר עשר		two (m., f.)	שנים שתים	
twenty	<u>עְשְׂרִים עַ</u>	.253	second (ord.; m., f.)	שָׁנִי שֵׁנִית	.245
hundred	מֵאָה	.254	three	מלנט	.246
two hundred	מֵאתַׁיִם	.204	inree	ت کپر	.240
thous and	אָלֶף	055	Cara		0.47
two thousand	אַלְפַּיִם	.255	four	אַרְבַּע	.247
first (ord.)	ראשון	.256	five	חָבֵשׁ	.248
first; beginning (n.)	רֵאשִׁית	.257	six	שֵׁשֵׁ	.249
half	חֲצִיּ	.258	seven	שָׁבַע	.250
shekel (approx. 11.4 g, 0.5 oz.)	שָׁקֶל	.259	eight	שְׁמוֹנֶה	.251

## 17.6 Exercises

You will find numerals for the populations of the tribes of Israel in the following verses. Fill in the name of each tribe and its population at the beginning and end of the wandering in the wilderness.

N.B.: The order of two tribes is reversed in Nu 26.

Num 1	Tribe	Population	Num 26	Population
1.21	ראובן		26.7	43,730
1.23	,		26.14	
1.25			26.18	
1.27			26.22	
1.29		54,400	26.25	
1.31	זבולן		26.27	
1.33	,		26.37	
1.35			26.34	
1.37			26.41	
1.39			26.43	64,400
1.41	אשר	41,500	26.47	
1.43			26.50	
1.46			26.51	601,730

These verses contain numerals for ages, numbers of people (census lists), etc. Gloss the clauses, transmogrifying the numerals.

Gn 5.27; Methusaleh	ם. בַּיִּהְיוּ כָּל־יְמֵי מְתוּשֶׁלֵח תֵשַׁע וְשִׁשִּׁים שָׁנָה וּתְשַׁע מֵאוֹת שָׁנָה.a
Gn 7.24; גבר prevail; the sign sof pasuq [:] marks the "end of the verse"	:וַיִּנְבְּרוּ הַמַּיִם עַלֹּ־הָאָרֶץ חֲמִשִּׁים וּמְאַת יוֹם: .b
Ex 23.12; אַעשֶׂה you shall do (2ms Q F < שׁבְּעשֶׂה work, deed; עשׂה rest	רביוֹם הַשְּׁטֶת יָמִים תַּעֲשֶׂה מַעֲשֶׂיך וּבַיּוֹם הַשְּׁבִיעִי תִּשְׁבֹּת ·c
Ex 24.18b; Moses	d. וַיְהִי מֹשֶׁה בָּהָר אַרְבָּעִים יוֹם וְאַרְבָּעִים לַיְלָה:
2 Sam 5.4–5; שֵׁהֵה month, new moon; David, Hebron, Jerusalem, Israel, Judah; each line is a clause	<ul> <li>פן־שְׁלשִׁים שָׁנָה דָּוִד בְּמָלְכוֹ</li> <li>אַרְבָּעִים שָׁנָה מָלְךְ:</li> <li>בְּחֶבְרוֹן מָלַךְ עַל־יְהוּדְה שֶׁבַע שָׁנִים וְשִׁשָּׁה חֲדָשִׁים</li> <li>ובִירוּשָׁלַם מָלַךְ שְׁלשִׁים וְשָׁלשׁ שָׁנָה עַל פָּל־יִשְׂרָאֵל וִיהוּדְה:</li> </ul>

Nu 11.19; the second form of  $\square$  is dual (i.e., *two days*); the final *nun* on "you shall eat" is not (yet) explained

לא יוֹם אֶחָד תֹאכְלוּן וְלֹא יוֹמָיִם וְלֹא חֲמִשָּׁה יָמִים f לֹא עֲשָׂרָה יָמִים וְלֹא עֶשְׂרִים יוֹם:

Gloss these clauses and sentences, parsing the verbal forms.

areas there chances and semiciness, par eving the	10 101001 10111101
Nu 14.41; לְּכָּוֹה זָה אָרָ?; Moses	a. וַיּאמֶר מֹשֶׁה לָמָה זֶה אַתֶּם עֹבְרִים אֶת־פִּי יְהוָה
Jr 3.14	b. וְלָּקַחְתִּי אֶתְכֶם אֶחָר מֵעִיר וּשְׁנַיִם מִמִּשְׁפָּחָה
Is 44.6; בּאֵל לְעָדִי redeemer (Q Ptc); מְבַּלְעָדִי apart from, except for, without (+ 1cs suffix); Israel; the second line is a quotation	<ul> <li>כּה־אָמַר יְהוָה מֶלֶּךְ־יִשְׂרָאֵל יְנֹאֲלוֹ יְהוָה צְּבָאוֹת</li> <li>אֲנִי רִאשׁוֹן וַאֲנִי אַחֲרוֹן וּמִבַּלְעָרֵי אֵין אֱלֹהִים:</li> </ul>
2 Kgs 10.34; עשה [the] rest, remainder; עשה do; גבוּרָה strength, power; Jehu	d. וְיֶתֶר דִּבְרֵי יֵהוּא וְכָל־אֲשֶׁר עָשָׂה וְכָל־גְּבוּרָתוּ הַלוֹא־הם כִּתוּבִים עַל־סֵפָר דִּבַרֵי הַיַּמִים

#### 17.7 Enrichment: Irrealis

If a story is a record of events—a record of "what happened"—why do authors tell their readers that some events did *not* occur? What does negative information (*irrealis*) add to a story?

As Lydia walked down the street, she saw a dog tied in front of a house. The dog barked and lunged at her, breaking its rope. Suddenly realizing that it was free, it ran after her, but *did not bite her*.

In this admittedly simple illustration, the negative clause (in *italics*) tells the reader something that is *contrary to expectation*. We probably expect that a barking dog that breaks loose and chases someone intends to attack that person, but this dog did not, contrary to our expectation (and, perhaps, to our experience). In fact, in this example, the last (negative) statement also leads us to conclude that the dog caught her, since if it did not, the *irrealis* would not make sense (if the dog didn't catch her, it couldn't have bitten her).

But what if the story read:

As Lydia walked down the street, she saw a dog tied in front of a house. The dog barked and lunged at her, breaking its rope. Suddenly realizing that it was free, it chased her, but Lydia ran inside *before* the dog could catch her.

In this case the negative information is that the dog did not catch her (most readers would probably infer that if the dog had caught her, it would have attacked her). The *irrealis* is given obliquely and implicitly, in a "privative" clause (related to the root of the word "de*prive*"), rather than in a negative statement. Furthermore, if we rewrite the last clause so that it reads merely "... but Lydia ran safely inside", we would not need the clause in italics, since the word "safely" implies that the dog did not catch her.<sup>139</sup>

In the beginning of the story of Abram, we find a number of *irrealis* clauses:

This is one of the precipitating crises of the Abram story—his lack of an heir—set over against the divine promise of descendants (e.g., Gn 12.2; 13.16). Since we are told this at the very beginning of the stories about Abram, we might suspect that this will become an important theme in what follows.

In 1 Sa 3.1b, the author uses a form of *irrealis* to warn readers against mis-reading the preceding incident (the prophetic announcement of Yhwh's judgment upon Eli's house). This prophecy follows Eli's word to Hannah (1.17), which might encourage us to think that prophetic revelation was relatively commonplace in Israel at that time. As the opening of 1 Sa 3 shows, however, that was not true:

```
רְבְר־יהוה יָקֶר בַּיָּמִים הַהֵּם Now Yhwh's word was rare in those days; אין הָוֹן נִבְּרְי: there was no vision breaking through (1 Sa 3.1b).
```

This double statement not only warns against misinterpreting the prophetic activity of the preceding chapter as a normal occurrence, but also helps to set the stage for the restoration of prophetic revelation through Samuel (which is the story of 1 Sa 3).

<sup>139.</sup> There is another type of irrealis, which we might call "semantic", or "positive", irrealis in which a non-negated verb describes a non-event. In Lv 10.3, Aaron's response to Moses' speech was silence: מָלֵּבֶּׁבֶּׁם אָּהַרֹּן, and Aaron was silent, i.e., Aaron did not speak. This raises a host of complex questions about the relationship between positive and negative statements that are better left for another course of study. Note that in this case, the author does not tell us what Aaron actually did.

# Part III

# Lessons 18–31 Verbal Grammar (II) Reading Hebrew

This section introduces the forms and functions of the other stems of the verb, the other ["weak"] forms of the verbal root, as well as the basic tools of Biblical Hebrew (the Hebrew Bible and lexica), and the basic steps of beginning to read biblical narrative and poetry.

By the end of these lessons (the end of the book), you should be able to recognize and read nominal phrases with some fluency, as well as recognize a number of fairly standard forms and formulae at sight. You should also be able to identify all of the forms of the verbal stems and roots.

Depending on your teacher and the goals of your course of study, you will have begun to read from the biblical text, and to discuss how to use your knowledge of Hebrew to study the biblical text.

# Lesson 18

## OTHER STEMS

Verbal function is primarily modified in English by syntax, using various types of pronouns (e.g., reflexive), "helping verbs", prepositions, etc., as illustrated by the differences between the following sentences:

- (1) John hid.
- (2) John hid himself.
- (3) John hid the ball.
- (4) The ball was hidden by John.
- (5) John made Jim hide the ball.
- (6) John caused Jim to hide the ball.

Since most readers or speakers of English assume that "hide" without an expressed object is reflexive (the subject hides himself or herself), they will read or hear sentences (1) and (2) as essentially identical—the "reflexive" pronoun (2) merely clarifies the meaning of (1). Sentence (3)—which also uses "hid", the same form of the verb as in (1) and (2)—shows an entirely different relationship between the subject ("John") and the object ("the ball"). Sentences (4), (5), and (6) are morphologically and syntactically different from the others; (5) and (6), like (1) and (2), are functionally identical.

## 18.1 The Concept of "Stem"

Where English uses helping verbs, prepositions, and syntax to indicate verbal nuances, ("David hid the sword", "David hid [himself]", "David was hidden [by Samuel]"), Hebrew modifies the shape of the verb itself, using prefixes, 140 different sets of vowels, and a doubled middle radical in patterns which are called "stems" or binyanim ("buildings"). These combinations are traditionally called the "derived" stems because the early grammarians viewed *qal* as the basic ("simple") stem, from which these stems were "derived". Although the vowel patterns and forms of the stems differ, the PGN affixes and the functions of the conjugations are the same in all stems. In these examples, the verbs have different stems:

וַיִּמְלְיכוּ בְּדַמֶּשֶׁק וַיַּמְלִיכוּ אֶת־אֲבִימֶעֶך לְמֶעֶּךְ	they <i>reigned</i> in Damascus (1 Kgs 11.24) they <i>made</i> Abimelek <i>king</i> (Jg 9.6) ["caused" Abimelek to be king]	$3 \operatorname{mp} qal \text{ preterite}$ $3 \operatorname{mp} hifil \text{ preterite}$
הֱלֹא מִסְתַּתֵּר עִפָּנוּ ולא נסתרוּ מלפני	Is not David <i>hiding</i> with us? (1 Sam 23.19) They are not hidden from me (Jr 16.17)	ms <i>hitpael</i> ptc <sup>141</sup> 3cp <i>nifal</i> perfect
כבד אלהים הסתר דבר	The glory of God is to hide a matter (Pr 25.2)	hifil inf. const.

There are eight basic verbal patterns in Biblical Hebrew,<sup>142</sup> but more than two-thirds of all verbal forms in the Bible are qal, and three of the main stems (hitpael, pual, hofal) occur fairly infrequently (less than 3% of all verbal forms). Furthermore, only two verbs occur in all eight stems (ten occur in the seven stems not including qal passive),<sup>143</sup> and most occur in various combinations of two to four stems.

- 140. These are combined with the PGN prefixes of the imperfect (below).
- 142. The existence of the eighth stem—the qal passive—has been suspected for several centuries, but not confirmed until relatively recently.
  - 143. Not including *qal* passive (Lesson 21).

#### 18.1.1 The Names of the Stems

The stems have been given various names through the centuries, following changes in academic fashion, or the individual grammarian's convictions. The traditional names, except for the qal, are the 3ms perfect form of the verb פעל, "do, make", which was the original verb for Hebrew paradigms. The early Hebrew grammarians used  $\exists u$  because the Arabic grammarians used  $\exists u$  as their paradigm verb, and the early Jewish grammarians based their study of Hebrew grammar upon that of the Arabs. It is no longer used as the paradigm verb for Biblical Hebrew because u does not double in Hebrew (as it does in Arabic).

Since the mid-18th century, the study of the Semitic languages has shown that Hebrew is only one of a family of related languages, including Akkadian, Ugaritic, and Coptic, as well as various Aramaic dialects and Arabic. In order to use terminology that reflects the relationship of Hebrew to, for example, Akkadian, scholars have developed what might be called "pan-Semitic" names for the stems. These names reflect the distinguishing aspect of that stem that is shared by some or all of the Semitic tongues. This grammar will use the "Semitic" designations for the stems as a sort of shorthand, but will always refer initially to both sets of terms.

N.B.: The standard Hebrew-English lexica use the traditional names of the stems, so you will want to know both sets of terms.

3ms Perfect	Traditional Name	"Pan-Semitic" Name		em Vowels	Doubled II-radical?
פָּעַל	Qal	G (the <i>Grund</i> -, or "basic", stem)			
נפעל	Nifal	N(n-prefix)	<b>ڊ</b> -	آآ-	
פּעל	Piel	D ("doubled")			yes
פַעַל	Pual	Dp (passive of D)			yes
הֹתפַּעל	Hitpael	Dt (D with t-infix)	-הָתָ	ַרָג-	yes
הפְעִיל	Hiphil	$H(h ext{-prefix})$	- ָח	-	
הָפְעַל	Hophal	$Hp\ (passive\ of\ H)$	- . ፲		

The name of the stem which we have studied thus far—the qal (from the verb ")—means "light", because it lacks a stem prefix (unlike N, Dt, H, Hp) and does not have a doubled radical (unlike D, Dp, Dt).

#### 18.1.2 The Paradigm Verb

Today, different grammars use different verbal roots as their "model" verb. Since the root שמל meets the requirements of a paradigm verb (three "strong" radicals, no gutturals or reš, and the first radical is a non-sibilant), we will continue to use it as our paradigm verb. It occurs in only a few stems (which means that most of the listed forms do not exist in Biblical Hebrew), but is fairly frequent in Biblical Hebrew (99x).

#### 18.1.3 The Functions of the Stems

The nuances [the plural is deliberate] of a verb's function in different stems must be determined for each verbal root, but there are some overall tendencies. For example, if a verb is fientive (active) in

144. Transliterated as *qtl*, however, it appears in one of the sets of names for the verbal conjugations: *qatal* (perfect), *yiqtol* (imperfect, jussive), *wayyiqtol* (preterite), &c.

the qal, it will probably be passive in nifal. On the other hand, a verb that occurs in nifal but not in qal usually "sounds" active when glossed in English.

Qaltends to be either fientive or stative Nifaltends to be the passive of qal (or piel); if there is no qal or piel, it tends to be reflexive or reciprocal Pielfientive, and nearly always transitive; if *qal* is stative, *piel* is often causative Pualpassive of *piel* Hitpaelits nuances are difficult to classify, but are usually passive or double-status (reflexive, reciprocal, etc.) Hifilcausative of *qal* and *nifal* Hofalpassive of *hifil* 

The stems thus correspond in a *very rough* and *approximate* way to the concept of voice (active, middle, reflexive, passive, etc.) in English.

N.B.: Although the vowel patterns and forms of the stems differ, the PGN affixes of each conjugation (perfect, imperfect, etc.) are the same in all stems as those learned for the *qal*, as are also the functions of the various conjugations.

## 18.2 The N-Stem (Nifal)

The name nifal comes from the 3ms perfect in the traditional paradigm verb (גְּפַעַל). The primary difference between nifal and qal is a **prefixed** ג (hence its "Semitic" name, "N"). This ג is visible (orthographic) in the perfect and participle, but assimilates ("nunnates", see §7.2) to the first radical whenever it is followed by silent \*šewa\*. This means that in every conjugation except the perfect and participle a diagnostic for the nifal is a **doubled first radical** preceded by a \*hireq\* (under the prefix) and followed by \*qames\*. These examples illustrate this process (\* = hypothetical form):

*yinmāšel	*yimmāšel	יִּבְּישֵׁל	3ms N F	
$*hinmar{a}\check{s}^el\hat{u}$	$*himmar{a}\check{s}^el\hat{u}$	הפִשְּלוּ	2mp N V	

#### $18.2.1\,Form$

#### Conjugations with orthographic [written] -1

In the *nifal* perfect and participle, the prefixed *nun* is visible at the beginning of the verbal form.

## Nifal Perfect

Person	Gender	Singular	Plural
1st	Common	נִמִשֵּׁלְתִּי	נִנִזשֵׁלְנִר
01	Masc.	נמשלת	נִמִשַׁלִתֵּם
<b>2</b> nd	Fem.	נמשלת	נמשלתן
	Masc.	נָבִושַׁל	
$3\mathrm{rd}$	Fem.	נִבְּישְׁלָה	נִנְשְׁלוּ

- 1. Every form of the *nifal* perfect begins with -ك, followed by a silent *šewa* after the first radical.
- 2. Every form with no ending or a consonantal ending has patah after the second radical.
- 3. 3ms N P looks just like the 1cp Q F of some verbs, especially statives (e.g., dB;k.nI, "we shall be wealthy"); they can be distinguished by their context.
- 4. All PGN affixes are the same in all stems.

## Nifal Participle

Gender	Singular	Plural
Masc.	נִמְשָׁל	נְנְזִשֶּׁלְים
	, .	נְנְיִשֶׁלֵי
Fem.	נִנְשְׁלָה	נְנְיִשֶּׁלוֹת

- 1. Every form begins with  $\rightarrow$  (nun+hireq), and has silent  $\check{s}ewa$  after the first radical and qames after the second radical.
- 2. The *qames* after the second radical distinguishes the ms and fs participle from 3ms and 3fs perfect.

#### Conjugations without orthographic -1

The prefixed -) appears only in the *nifal* perfect and participle. The other conjugations of the *nifal* have three characteristics in common:

- 1. The **prefix vowel** is *hireq* in all forms.
- 2. The first radical is **doubled** in all forms, since the *nun* assimilates to the first radical of the verbal root.
- 3. The doubled **first radical** is followed by **games**.

If there is no PGN ending, the vowel after the second radical is often *sere*, which is thus a secondary diagnostic. *Nifal* preterite is identical to the imperfect (with the prefixed - 1 and *dageš forte* in the PGN prefix).

## Nifal Prefix Conjugations

Imperfect (= Preterite)					
Person	Gender	Singular	Plural		
1st	Common	אַמָּשׁל	נפּושׁל		
0 1	Masc.	תמשל	תבושלו		
2nd	Fem.	תפושלי	תמשלנה		
0.1	Masc.	יפושל	ימשלו		
3rd	Fem.	תמשל	תמשלנה		

Like *hifil*, *hofal*, *and hitpael* (H, Hp, Dt, below), but unlike *qal*, *nifal* imperative and infinitives have a prefix. They thus resemble the imperfect, with -¬¬ instead of the PGN prefix.

#### Nifal Imperative

Person	Gender	Singular	Plural
O., d	Masc.	הִּמְשֵׁל	המָשְלוּ
<b>2</b> nd	Fem.	המִשְלִי	הפָּשׁלְנָה

The infinitive absolute occurs in two forms; most verbal roots tend to use one form or the other. As in all stems, the infinitive construct is the same as 2ms imperative.

#### Nifal Infinitives

## 18.2.2 Summary of Nifal Diagnostics

This chart summarizes the main clues for identifying a *nifal* form.

Conjugation	Diagnostic	Example	Parsing
Perfect	ڋ ۪ -	נְלְבַּד	3ms N P
Participle	ز ٔ-	נְכְבָּדִים	mp N Ptc
Imperfect	<b>!</b>	יִבְּרֵת	3ms N F
Imperrect	-∸ <b>:</b> ù	תִּמְשֵׁלְנָה	$2 \mathrm{fp} \ \mathrm{N} \ \mathrm{F}$
Preterite	<u>آ</u> رد ئ	וַיִּכְּתֵב	3ms N Pr
Imperative &	7	הָבָּרֵא	N NC
Infinitives	-⊹∄	הבָראוּ	mp N V

- 1. All forms of the *nifal* have a prefix, and most have *hireq* as a prefix vowel (like *qal* imperfect and preterite, *hifil* perfect, and all forms of the *hitpael*). The exception to this is I-guttural roots, which have *sere* (below). *Nifal* and *qal* are the only stems that use *hireq* as their prefix vowel (except for *hifil* perfect, which has other distinguishing features).
- 2. All forms of the *nifal* except perfect and participle begin with the same pattern: prefix+*hireq-dageš forte* in first radical+*qames*. This pattern occurs only in *nifal*.
- 3. Compare *nifal* and *gal* in this skeleton paradigm:

Conjugation	PGN		Qal		Nifal
Perfect	3ms	מַשׁל	he ruled	נִנִזשׁל	he was ruled
Imperfect	3 ms	יבושל	he shall rule	ימשל	he shall be ruled
Preterite	3 ms	רַיִּבושל	he ruled	רַיִּפושל	he was ruled
Imperative	2ms	משל	Rule!	המשל	$Be\ ruled!$
Inf. Const.		בושל	$to\ rule$	המשל	to be ruled
Inf. Abs.		בַּזשׁוֹל		המשל	
				נָנִזשׁל	
Participle	ms	בוֹשֵׁל	one who rules	נבושל	$one\ who\ is\ ruled$

## 18.2.3 Function of the Nifal (HBI §2.1.3)

1. The *nifal* is primarily the **passive** and **reflexive** of the active stems (*qal*, *piel*, *hifil*). Note the difference between the active (2 Kgs 21.26; *qal*) and passive (2 Kgs 21.18; *nifal*) of "קבר", "bury":

וַיִּקְבָּר אתו בִּקְבָרָתו בְּגַן־עָזָא וַיִּמְלֹדְ יאשִיָּהוּ בְנוֹ תַחְתִּיו:	He buried him [Manasseh] in his tomb in Uzzah's garden, and Josiah his son reigned in his place (2 Kgs 21.26).
וַיִּשְׁכַּב מְנַשָּׁה עִם־אֵבֹתָיו	And Manasseh slept with his fathers,
וַיִּקֶּבֶר בְּגַן־בֵּיתוֹ בְּגַן־עֻׂזָא	and he $was\ buried$ in the garden of his palace, in Uzzah's garden.
וַיִּמְלֹךְ אָמוֹן בְּנוֹ תַּחְתָּיו:	And Amon his son ruled in his place (2 Kgs 21.18).

2. The sign of the object may precede the *subject* of a passive *nifal*, apparently since the subject is affected by the action of the verb:

N.B.: Unlike English (or NT Greek), passive clauses in Hebrew rarely identify or mention who or what did the action described by the verb (the agent or the means). We do not

know if the passive was used *in order to* avoid naming the doer of the deed or if, having decided to use a passive, the author was constrained by the rules of Hebrew syntax so that he could not name the actor. This is true of all passives in Biblical Hebrew, not merely of the *nifal*.

3. When the *nifal* is **adjectival**, it can be glossed by words ending in "-ible", "-able", "-ful", "-some". This function, sometimes called "potential" is common with stative verbs.

אַטֶּר יַאָּכֵל אֲשֶׁר יֵאָכֵל Any of the food which may be eaten [is ceremonially edible] ... (Lv 11.34) [3 ms N F] leaders more numerous and honorable than these (Nu 22.15) [ms N Ptc]

4. *Nifal* also has a variety of "**double-status**" nuances, in which the subject both does the action described by the verb and is affected by its own action. These functions are variously called generally "reflexive", "middle", "reciprocal", or "tolerative" (depending on the verbal root), and often sound active when glossed into English (the third verb in Gn 19.17 is a passive *nifal*).

... הְּמָלֵט עֵל־נַפְשֶׁךְ "Escape for your life ... to the hill country so that you are not [lest you be] swept away" (Gn 19.17).

הקקה הְּמָלֵט פֶּן־חִסְפֶּה:

יהוה יְּלְחֵם לְכֶם YHWH will fight for you (Ex 14.14).

## 18.3 Frequency

The nifal occurs 4,140 times in the Bible (6% of all verbal forms); it is more frequent in the latter prophets and poetic books than in Genesis – 2 Kings.

#### 18.4 Concepts

active	middle	reciprocal	tolerative
double-status	passive	reflexive	

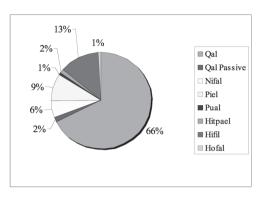
#### 18.5 Vocabulary

still, yet, again; לא עור, no longer, not [never] again	עוֹד	.269	or (cj.)	'n	.260
[whole] burnt offering	עֹלָה	.270	light (n.)	אוֹר	.261
now [at this time]	עַתָּה	0.54	only, surely (adv.)	<u> </u>	.262
"therefore" (esp. when followed by a volitional form cf. §8.6)	ן תַתָּרו	— .271	wise, skilled (adj.)	חָכָם	.263
shepherd (Q Ptc)	רֹעֶה	.272	court, enclosure, settlement	חָצֵר	.264
joy, rejoicing, gladness	שִּׁמְחָה	.273	therefore (בְּלֵי + -בְיׁ); not usually followed by a volitional form)	לֶבֵן	.265
sun	שָּׁבֶּושׁ	.274	for the sake of, on account of (prp.); in order that/to (cj.)	לְבַּוֹעֵן	.266
judge (Q Ptc)	מפֿמ	.275	very, exceedingly (adv.); power, might (n.)	בְזאֹד	.267
			find; be found (N)	מָצָא	.268

## 18.6 Distribution of the Stems

The occurrence of the stems varies widely, as this table shows. Slightly more than two-thirds of all verbal forms in Biblical Hebrew are qal. <sup>145</sup>

Stems	Occurrences	% of Total
$Qal^{146}$	49847	67.4%
Qal Passive	1277	1.7%
Nifal	4125	5.6%
Piel	6879	9.3%
Pual	450	0.6%
Hitpael	1177	1.6%
Hifil	9671	13.1%
Hofal	531	0.7%
Total	73957	



18.7 Exercises

After studying the characteristics of the nifal, gloss these sentences and clauses, parsing the verbs, which contain both qal and nifal forms.

Jg 8.32; קבֶר tomb of; Joash	וַיָּקֶבֶר בְּקֶבֶר יוֹאָשׁ אָבִיו	.1
Jb 28.12a 13b; מֵאֵין [from] where?; חַיִּים life, living ("wisdom" is the subject of the clause)	וְהַחָּכְמָה מֵאַיִן תִּפָּצֵא וְלֹא תִפָּצֵא בְּאֶרֶץ הַחַיִּים:	.2
Ex 22.3; בִּירוֹ in his hand; נְּנָבָה stolen thing	אָם־הָמָצֵא תָמָצֵא בְיָדוֹ הַגְּנֻבָּה	.3
Lv 25.54; אַלֶּה 'he/it will be redeemed; אֵלֶה 'hese [means of redemption]; ציצא 'go out; יובַל Jubilee	וְאָם־לֹא יָנָאֵל בְּאֵלֶה וְיָצָא בִּשְׁנַת הַיֹּבֵל הוא וּבָנָיו עִמּוֹ:	.4
2 Kg 14.14; וְלֶקְח and he took; אצרה storehouse	וְלָקַח אֶת־כָּל־הַזָּהָב־וְהַכֶּסֶף וְאֵת כָּל־הַכֵּלִים הַנְּמְצָאִים בִּית־יְהוָה וּבְאֹצְרוֹת בֵּית הַמֶּלֶךְ	.5
Jr 51.8; Babylon	נָפְלָה בָבֶל וַתִּשָּׁבֵר	.6
Gn 2.4; הוֹלְדוֹת generations; אים create	אֵלֶה תוֹלְדוֹת הַשָּׁמַיִם וְהָאָרֶץ בְּהִבּּרְאָם	.7
1 Sa 4.11 [-] is due to <i>hatef-patah</i> under -×, not to preterite]	וַאָּרוֹן אֱלֹהִים נִלְּקָח	.8
Dn 12.1	פָּל־הַנְּמְצָא פָתוּב בַּסֵפֶּר	.9
Ps 37.28; חסיר pious, godly, kind (each line is a clause)	פִּי יְהוָה אֹהֵב מִשְׁפָּט וְלֹא־יַעֲזֹב אֶת־חֲסִידִיוּ לְעוֹלָם נִשְׁמָרוּ וְזֶרַע רְשָׁעִים נִכְרָת:	.10

- 145. Statistics vary from source to source. Statistics in this book are based on Dean Forbes & Francis I. Andersen, *Vocabulary of the Old Testament* (Rome: Pontifical Biblical Institute, 1975).
- 146. Some of qal's relative frequency reflects some common verbs (היה, אמר), but verbs that occur in qal and other stems tend to occur most frequently in qal.

Zc 9.10b; אָׁבֶּׁר bow; he will speak (3ms D P+w); לְּשֶׁׁר end; לְּשֶׁׁר dominion, rule, realm (each line is a clause)	וְנִכְרְתָה לֶשֶׁת מִלְחָמָה וְדַבֶּר שָׁלוֹם לַגּוֹיִם וּמָשְׁלוּ מִיָּם עַד־יָם וּמִנָּהָר עַד־אַפְסִי־אָרֶץ:	.11
Ne 13.1; קרא קרא יבוֹא <i>he may enter</i> (3ms Q F); מהל <i>assembly</i> ; Moses, Ammonite(s), Moabite(s)	בַּיּוֹם הַהוּא נִקְרָא בְּסֵפֶּר מֹשֶׁה בְּאָזְנֵי הָעָם וְנִמְצָא כָּתוּב בּוֹ אֲשֶׁר לֹא־יָבוֹא עַמֹּנִי וּמֹאָבִי בִּקְהַל הָאֱלֹהִים עַד־עוֹלָם:	.12
Ps 139.16; - בָל- with suffixes	וְעַל־סִפְּרְדָּ כֻּלָם יִכְּתֵבוּ	.13
1 Sa 1.13 ("her" refers to Hannah)	וְקוֹלָה לֹא יִשָּׁמֵעַ	.14
Gn 9.11; מבול flood (only used of "Noah's flood" and in Ps 29.10); חת destroy (D); the speaker is Yhwh	וְלֹא־יִפֶּרֵת כָּל־בָּשָּׁר עוֹד מִמֵּי הַמַּבּוּל וְלֹא־יִהְנֶה עוֹד מַבּוּל לְשַׁחֵת הָאָרֶץ:	.15
2 Kg 22.13; בְעַר on behalf of; עַל concerning, about	דְרְשׁוּ אֶת־יהוה בַּעֲדִי וּבְעַד־הָעָם וּבְעַד כָּל־יְהוּדָה עַל־דִּבְרֵי הַפֵּפֶּר הַנִּמְצָא הַזֶּה עַל אֲשֶׁר לֹא־שָׁמְעוּ אֲבֹתֵינוּ עַל־דִּבְרֵי הַפֵּפֶר הַזֶּה	.16
Ps 34.19a	קָרוֹב יהוה לְנִשְׁבְּרֵי־לֵב	.17
Nu 9.13	וְנִכְרְתָה הַנֶּּפֶשׁ הַהִוּא מֵעַכָּּיִיהָ	.18
1 Kg 2.10	יַנְיִשְׁכֵּב דְּוָד עִם־אֲבֹתָיו וַיִּקְבֵר בְּעִיר דְוִד:	.19
1 Sa 4.22; אי no; מאז depart	וַתִּקְרָא לַנַּעַר אִי־כָבוֹד לֵאמֹר נָּלָה כָבוֹד מִיִּשְׂרָאֵל כִּי נִלְקַח אֲרוֹן הָאֱלֹהִים:	.20
Ps 37.17; זרוֹע (fem.); אור [to] support [Each line is a clause.]	כִּי זְרוֹעוֹת רְשָׁעִים תִּשָּׁבַרְנָה וְסוֹמֵךְ צַדִּיקִים יְהוָה:	.21

### 18.8 Enrichment: Nifal vs. Hitpael?

A much-debated point of interpretation in Genesis pits the *nifal* and *hitpael* (Lesson 19) against each other—the translation of these verses has even been made a test of the orthodoxy of English translations. In Yhwh's covenant with Abraham, Isaac, and Jacob, the divine promise of widespread blessing is repeated five times—three times using the *nifal*, twice with the *hitpael*:

```
... and in you all the clans of the earth shall be blessed (Gn 12.3b) [N]
... וְנְבְרֵכוּ בְךָּ כֵּלֹ מִשְּבְּחֹת הָאֵדְמָה (Gn 12.3b) [N]
... and in you all the clans of the earth shall be blessed and in your seed (Gn 28.14) [N]
... and in him all nations of the earth shall be blessed (Gn 18.18) [N]
... and in your seed all nations of the earth shall bless themselves (Gn 22.18) [Dt]
... and in your seed all nations of the earth shall bless themselves (Gn 26.4) [Dt]
```

The usual approaches to this apparent conundrum assume that all five statements repeat the same promise. They therefore either (1) assign priority to the *hitpael* forms of the promise, claiming that the promise is *middle/reflexive* ("shall bless themselves" i.e., by invoking the name

of Abraham—"May you be blessed [or May Yhwh bless you] as he blessed Abraham!"); (2) claim that all five statements are *passive* ("shall be blessed in/through Abram"), since that is the primary function of the *nifal*; (3) suggest that there is no real difference between the two forms of the promise.

The first interpretation tends to deny that the *hitpael* can be passive; the second seeks to demonstrate that passivity is a normal function of the *hitpael* (as above). The third refuses to assign priority to one or the other.

Perhaps instead of choosing one of these interpretations as *the* "correct" intent of the divine promise, we should conclude that its different forms were intended to be complementary, and they record what are in fact two separate but interlinked promises. The promise(s) could mean that "clans/nations of the earth shall *be blessed* through the divine covenant with Abraham" (Abraham as a channel or means of blessing), and "shall *bless themselves* by or in Abraham" (invoking Abraham's blessings on oneself or someone else). This approach allows the different stems to reflect two different—but related—outcomes of Yhwh's prior promise to bless and exalt Abram.

This example illustrates the importance of examining the context(s) within which a verbal root occurs in different stems, and of assuming that morphological differences are intentional and functional, rather than being merely arbitrary, stylistic, or mistaken.

# Lesson 19

THE D-STEMS (PIEL, PUAL, HITPAEL)

*Piel*, *pual*, and *hitpael* are also called "D-stems", since they all have a *doubled* (or "geminated") **middle radical**. This *dageš forte* is the primary diagnostic of the D-stems. Like *qal*—but unlike *nifal*—D and Dp have no prefix in the imperative and infinitives; Dt (*hitpael*) always has an orthographic prefix. Further, these stems are relatively stable in form, since the first syllable of the root is closed due to the doubled middle radical.

Many verbs that occur in one or more D-stems also occur in qal. The function of the two sets of forms (Q & D) may not be related, just as the functions of nifal and qal are not necessarily related. Each verbal root-stem combination must be analyzed and evaluated on its own terms, on the basis of its occurrences and use(s) in the biblical text. There is no "pure" or "absolute" one-to-one relationship between them.

#### 19.1 Form

#### **Perfect**

	Person	Gender	D	Dp	Dt
	1st	Common	מִשֵּלְתִּי	מָשֵּלְתִּי	התְמַשֵּלְתִי
ar	<b>2</b> nd	Masc.	מִשַּלְתָּ	מָשַּלְתָּ	התמשלת
Singular	<b>2</b> IIu	Fem.	מִשַּלְתְ	מָשַּׁלְתְ	הִתְמַשֵּׁלְתְ
$\mathbf{Sin}$	3rd	Masc.	מִשֵּׁל	מָשַׁל	הִתְמַשֵּׁל
		Fem.	מִשְׁלָה	מִשְּׁלָה	הִתְמַשְׁלָה
	1st	Common	בִּזשֵׁלְנוּ	בושלנו	התמשלנו
ral	<b>2</b> nd	Masc.	מִשַּלְתֶם	מָשַּׁלְתָּם	הִתְמַשֵּׁלְתֶם
End 2nd	<b>2</b> 110	Fem.	מִשַּלְתֶּן	מָשַּׁלְתֶּן	הִתְמַשֵּׁלְתֶּן
	3rd	Common	מִשְׁלוּ	מִשְׁלוּ	הִתְמַשְׁלוּ

- 1. The **middle radical** is **doubled** (has *dageš forte*) in all forms of the D-stems.
- N.B.: If the middle radical of a verbal form is a  $b^e gad k^e fat$  letter, it will have  $dage \check{s}$  lene whenever the first radical is followed by silent  $\check{s}ewa$  (e.g., מְּשֶׁבֶּב , and he lay down). This means that a  $dage \check{s}$  in the middle radical does not always mean that the verb is a D-form.
  - 2. There is always a full vowel under the first radical in all forms of the D-stems.
  - 3. Like *qal*, *piel* and *pual* have no prefix in the perfect (unlike *nifal*, *hifil*, *hofal*, *hitpael*, which have prefixes in all forms).

- 4. The PGN indicators are the same in all stems.
- 5. The closed syllable does not change; the **vowel after the first radical** is **consistent** throughout the perfect of each D stem, as are the prefix and first root syllable of *hitpael*:

D מִשׁל Dr קשׁל Dr הַתְּמַשׁל Dt

## **Prefix Conjugations**

	Imperfect (= Preterite)							
	Person	Gender	D	Dp	Dt			
	1st	Common	אָמַשֵּׁל	אָמָשַׁל	אֶתְמַשֵּׁל			
lar	01	Masc.	הְמַשֵּל	תְּמָשֵׁל	תתמשל			
Singular	$2$ nd $\mathbf{F}$	Fem.	קמַשְלִי	תְּטְשֶׁלִי	תתמשלי			
$\mathbf{S}_{\mathbf{I}}$	3rd	Masc.	יְמַשֵּׁל	יָמָשֵׁל	יִתְמַשֵּׁל			
	-	Fem.	רְמַשֵּל	תְּמָשֵׁל	תִתְנַשֵּׁל			
	1st	Common	נְמַשֵּׁל	נָמֻשֵּׁל	נתְנַזִּשֵׁל			
_	<b>2</b> nd	Masc.	הְמַשְׁלוּ	תְּמֶשְׁלוּ	תתמשלו			
Plura	Zna -	Fem.	קמַשֵּלְנָה	הְמֻשַּׁלְנָה	תִּתְמַשֵּׁלְנָה			
百	3rd	Masc.	יְבַוֹשְׁלוּ	יָבִישְׁלוּ	יִתְמַשְׁלוּ			
		Fem.	הְמַשֵּלְנָה	הְכָּושֵׁלְנָה	תִתְמַשֵּׁלְנָה			

- 1. The **middle radical** is **doubled** in all forms of the D-stems (see note above).
- 2. *Piel* and *pual* have the same prefix vowel (*šewa*) in imperfect, preterite (and participle; below); *hitpael* uses the same prefix vowel (*hireq*) throughout its conjugations:

- 3. In all forms of *piel* except the perfect, the **first radical** is followed by **patah**.
- 4. In all forms of *pual*, the **first radical** is followed by *qibbuṣ* (usually) or *ḥolem* (if the middle radical is a guttural or *reš*).
- 5. The PGN prefixes replace the initial -\bar{n} of hitpael (as in the H-stems, below).
- 6. The preterite of all three stems is identical to the imperfect (with prefixed -1 plus *dageš* forte). The exception is the -1 prefix (3ms, 3mp), which lacks the *dageš*:

### **Imperative**

	Person	Gender	D	Dt
åå	<b>2</b> nd	Masc.	בושל	הִתְמַשֵּׁל
in 2nd	<b>2</b> 110	Fem.	בַושְלִי	התְמַשְּלִי
	<b>2</b> nd	Masc.	בַזשְׁלוּ	הִתְמַשְּׁלוּ
PI.	<b>∠</b> nu	Fem.	מַשֵּׁלְנָה	הִתְמַשֵּׁלְנָה

- 1. The imperative of *piel* looks exactly like the imperfect without the prefix.
- 2. The הְּהְ prefix of *hitpael* occurs in all forms except imperfect, preterite, and participle (below).
- 3. *Pual* does not occur in the imperative.

### **Infinitives**

	D	Dt
Construct	מַשֵּׁל	הִתְמַשֵּׁל
Absolute	בַושׁל	התמשל

- 1. Both infinitives often look exactly like ms imperative in *piel* and *hitpael*; context will determine which conjugation is being used.
- 2. Pual does not occur as infinitive construct.
- 3. Pual occurs once as infinitive absolute (גוֹב גּנְבַהִי, I was surely stolen; Gn 40.15).

## **Participles**

	Gender	D	Dp	Dt
Sg	Masc.	מְמַשֵּׁל	מְמָשָׁל	מִתְנַזִּשֵּׁל
<b>1</b> 00 –	Fem.	מְמַשְּׁלָה	מְמָשָׁלָה	מִתְמַשְּׁלָה
PI.	Masc.	מְמַשְּׁלִים	מְמָשָּׁלִים	מִתְמַשְּׁלִים
4	Fem.	מְמַשְּׁלוֹת	מְמָשָּׁלוֹת	מִתְמַשְּׁלוֹת

- 1. Every form begins with -2, which is the participial prefix for all stems except qal and nifal.
- 2. The prefix vowel is the same as for the imperfect and preterite:

N.B.: When the middle radical is followed by vocal šewa, the dageš forte is often missing from certain consonants, especially ל, מ, and ף. The middle radical of הלל, praise, for example, is never doubled when followed by a half-vowel, although it is written with two ls in English: Halleluiah.

## Summary of the Hitpael

- 1. Due to its prefix (-הָהְ, פָּתַר, etc.), some forms of Dt differ from those given above.
- 2. If the verbal root begins with a sibilant (ז ט ט ט), the ה of the prefix metathesizes (switches places with) the first letter of the verbal root (e.g., איני > ואשתמר > ואשתמר (שמר > ואשתמר).
- 3. If the verbal root begins with  $\mathfrak{L}$  (e.g., בְּרֹק), the ה of the prefix metathesizes with the  $\mathfrak{L}$ , and partially assimilates to it, becoming  $\mathfrak{L}$  (e.g., בְּעַשְׁרֵּק).

147. In the only I-7 verb in *hitpael*, the  $\square$  of the prefix assimilates to, and doubles the  $\square$  ( $\square$   $\square$ , Is 1.16; this parsing is disputed).

- 4. If the verbal root begins with a dental (כת מ ש), the ה of the prefix assimilates to, and thus doubles, it (e.g., הבר = m.s. hitpael Ptc of הבר  $< *mitdabb\bar{e}r$ ).
- 5. The relatively frequent verbal root שׁהְשׁ, "bow, honor, do obeisance; worship" (170x) occurs in forms that begin -הַשְּׁה, etc., which have traditionally been parsed as hitpael of הַשְּׁה, with the expected metathesis of the ה and שׁ: הַשְּׁתַּהְוֹה, he bowed; its participial prefix is -ב. These are all the forms of this verb in Biblical Hebrew (note the subtle difference between 3ms preterite and 3mp preterite, which are the most frequent forms):

PGN	Perfect		Imperfect		Pret	Imv.	
	Singular	Plural	Singular	Plural	Singular	Plural	
1c	הִשְׁתַּחֵנִיתִי			נִשְׁתַּחֲנֶה	וַאָשׁתַחֵוָה	וַנָּשְׁתַּחֲנֶה	
2m	השתחוית	השתחויתם	הִשְׁתַּוֶה				השִׁתַחֵוּר
2fs							השתחוי
3m	הִשְׁתַחֲנָה	השְתַּחֵוּר	יִשְׁתַּחֲנֶה	יִשְׁתַּחֲווּ	וַיִּשְׁתַּחוּ	וַיִּשְׁתַּחֲווּ	
		השְׁתַחֵוּוּ			וַישׁתַחוו		
3f					וַתשִׁתַחוּ	וַתִשְׁתַּחֲנִין	
NC	השֶׁתַווֹת				•	.,	
Ptc ms	משתחוה						
mp	מִשְׁתַּחֲוִים						

19.2 D-Stem Diagnostics

This chart summarizes the main clues for recognizing a D or Dp form.

Conjugation			Diagnostics	Example	Parsing
Davida at			i/e-vowel under I (D)	כָּבֵד	3ms D P
Perfect		fix	u/o-vowel under I (Dp)	چَڌِ	3ms Dp P
Imperative &	radica	no prefix	a-vowel under I (D, Dt);	כַּבְּדוּ	mp D V
Infinitive	middle		these forms not in Dp	כַּבֵּד	D NC
Incompany	in	fix	-· (Dp) -· (D)	וְגָתַל	3ms Dp F
Imperfect	l dageš forte	<i>šewa</i> under prefix	(¬¬¬¬¬¬¬¬¬¬¬¬¬¬¬¬¬¬¬¬¬¬¬¬¬¬¬¬¬¬¬¬¬¬¬	הְּכַבֵּדְנָה	2/3fp D F
Preterite	$da_i$	ma nu	-· [[] (Dp) -· [] (D)	וַיְנַהֵל	3ms D Pr
Participle		še	- בָּז	מְכַבְּדִים	mp D Ptc

<sup>148. \*</sup>in front of a transliterated form means that the form is a hypothetical reconstruction.

<sup>149.</sup>  $abla \square$  is often glossed "bow [down]", but this does not fit a number of contexts in which it describes a person who is already bowing (e.g., 2 Sa 14.4, 22; 1 Kg 1.31; 1 Chr 21.21; 29.20; 2 Chr 7.3), or who cannot "bow" because they are, e.g., in bed (1 Kg 1.47).

<sup>150.</sup> Although this parsing has been challenged (based on Ugaritic), it remains the simplest interpretation of the forms.

- 1. All D forms have a **doubled middle radical**.
- 2. The only forms of D & Dp that have a stem prefix are imperfect, preterite and participle; the **prefix** vowel is **always** a **half-vowel**.
- 3. Dt always has a prefixed stem syllable; the prefix syllable is either הַּהְּ (P, V, NC), יַּהְיָּ (F, Pr), or מוֹת- (Ptc).
- 4. Comparing the Stems. This chart reveals the differences and similarities between the various stems. Note the similarity between the D-stems as a group:

Conjugation	PGN	Q	N	D	Dp	Dt
Perfect	3ms	מַשׁל	נִנִזשׁל	בושל	משל	התמשל
Imperfect	3 ms	יִבְישׁל	יִפושל	יבושל	יִבוֹשֵל	יתמשל
Preterite	3 ms	רַיִּמְשׁל	רַיִּבוֹשֵׁל	ַרִיב <u>ו</u> שֵׁל*	*ניִנֻישׁל	וַיִּתְבַוֹשֵׁל
Imperative	2ms	בושל	המשל	בושל	- (:-	התמשל
Inf. Const.		בִּושׁל	המשל	בושל		התמשל
Inf. Abs.		בַּושוּל	המשל	בושל	משל	התמשל
Participle	ms	בּוֹשֵׁל	נִבְּזְשָׁל	בְּוֹמֵשֵׁל	בְּימִשָּׁל	מִתְבַּישׁל

<sup>\*</sup>The yod prefix is not doubled in piel and pual preterite—the other PGN prefixes are doubled, just as in qal, nifal, and hitpael.

## 19.3 Function of the D-Stems

## 19.3.1 Piel (HBI §2.1.4)

*Piel* is an **active** stem. Although the function of verbs in the *piel* is often related to the *qal* of the same stem (if it occurs), the *piel* is not primarily derived from or dependent upon the function of the *qal*, but has its own identify and function, which must be established *for each verb*.

If a verbal root occurs in both Q and D, the *piel* often describes the action that **causes** or brings about the state or condition described by the *qal*, especially if the verb is stative in *qal* (1 Ch 29.25; Lam 4.6 is for comparison of both function and form). This use of *piel* is often called "factitive" or "resultative" because it is said to describe the action that results in or brings about the state.

וַיִּגְדַל עֲוֹן בַּת־עַמִּי מֵחַמַאת סְדֹם The guilt of the daughter of my people is greater than the sin of Sodom (Lam 4.6; 3ms Q Pr). וַיְגַדֵּל יהוה אֶת־שְׁלֹמֹה YHWH exalted Solomon ... (1 Ch 29.25; 3ms D פוברלי כירעניתי למען אלמד חַקּיף: מוברלי כירעניתי למען I raised sons ... (Is 1.2; 1cs D P). It is good for me that I have humbled so that I might learn your statutes (Ps 119.71; 1cs Q F). טוב־אַתַה ומַטִיב לַמְּדֵנִי חַקִּיך: You are good and [you] do good; teach me your statutes (Ps 119.68; ms D V + 1cs). וַיַּקַבֶּט אָת־הָעָם וַיִּכַבִּסוּ שִׂמְלֹהָם He sanctified the people and they washed their clothes (Ex 19.14; 3ms D Pr). ניאמר יהושע אל העם התקדשו Joshua said to the people, "Sanctify yourselves" (Jos 3.5).

2. Many verbs, especially those that occur only or primarily in *piel*, sound merely "active" when glossed in English, without any apparent causative function. This is especially true for verbs that occur in *piel* but not in *qal*, and for so-called "denominative" verbs. Denominative verbs are those that supposedly developed from nouns (e.g., דָּבֶר < דָּבֶר , מּבָבר < דָּבֶר , a claim that

> generally means that either there is no parallel verb in another Semitic language, or that the noun is more frequent than the verb. We do not yet know how the lexicon of these roots developed (i.e., from verb to noun, or *vice versa*).

וימן יהוה הג גדול לבלע את־יונה

וַיְדַבֵּר מֹשֶׁה אֶת־הַדְּבָרִים הָאֵלֶּה אֶל־כָּל־בְּנֵי יִשְׂרָאֵל וַיְדַבֵּר שְׁלשֶׁת אֲלָפִים מָשָׁל

ויקדש את־העם ויכבסו שמלתם

ואת־האברת לא בקשתם

אַזַמֵּר לִיהוה אֵלהֵי יִשְׂרָאֵל וְלֹא־יָכְלוּ הַפּהֲנִים לַעֵמוֹד לְשֵׁרֵת ויגדל עון בת־עמי מחטאת סדם

YHWH appointed a great fish to swallow Jonah (Jon 2.1; 3ms D Pr).

Moses spoke these words to all the sons of Israel (Nu 14.39; 3ms D Pr).

He spoke 3000 proverbs (1 Kgs 5.12).

He sanctified the people and they washed their clothes (Ex 19.14; cf. above).

... and the perishing one [female] you did not seek (Ezk 34.4).

I will sing to YHWH, Israel's God (Jg 5.3).

The priests could not stand to serve (1 Kgs 8.11).

The guilt of the daughter of my people has become greater than the sin of Sodom (Lam 4.6).

## 19.3.2 Pual (HBI §2.1.5)

Pual is the **passive** of piel. Many puals are participles (40%), perhaps because passive verbs are basically descriptive. These participles often function as adjectives (e.g., Pr 27.5).

ושומר תוכחת יכבר:

But whoever regards reproof shall be honored

(Pr 13.18).

וְאָפְרֵיִם עֶנְלָה מְלֻמָּדָה וַיִּכָּשֵׁשׁ הַדָּבָר וַיִּמָצֵא

And Ephraim is a *trained* [taught] heifer (Ho 10.11)

The matter [plot] was searched out and found

(Est 2.23)

יָהִי מְבֹרַךְ שֵׁם יהוה ... שם יהוה מהלל:

May Yhwh's name be blessed ...

... YHWH's name is to be praised (Ps 113.2a ... 3b)

טובה תוכחת מגלה מאהבה מסתרת:

Better an uncovered rebuke than hidden love (Pr 27.5).

## 19.3.3 *Hitpael (HBI §2.1.6)*

Much like nifal, hitpael is passive, reflexive, or "reciprocal". These functions vary from verb to verb, and even from one text to another. Although the hitpael occurs more frequently than either pual or hofal (below), it is relatively uncommon (only twenty-two verbs occur more than ten times in hitpael). [In Ps 2.2, the parallel hitpael and nifal are apparently reflexive and reciprocal, respectively.]

וְהִיא מִתְקַהֵשֵׁת מִטְּמִאָתָה

וַיִּתְקַשֵּׁר וַהוּא ... אֶל־יוֹרָם וַאַבְנֵר הָיָה מִתְחַזַּק בְּבֵית שָׁאוּל

יִתנַצָּבוּ מַלְּכֵי־אֵרֵץ וְרוֹזִנִים נוֹסְדוּ־יָחַד

אשה יראת־יהוה היא תתהלל

She cleansed herself from her uncleanness (2 Sam 11.4)

Jehu conspired ... against Joram (2 Kgs 9.14).

Now Abner was strengthening [his position] in the household of Saul (2 Sam 3.6).

The kings of the earth take their stand, and the rulers counsel [nifal] together (Ps 2.2).

A woman who fears YHWH —she shall be praised (Pr 31.30; final games is due to

pausal lengthening).

Compare the qal, piel, pual and hitpael of גרל (Ps 144.12 is the only pual occurrence of נרל):

Only [with regard to] the throne am I greater than you (Gn 41.40); 1cs Q F

קים גְּדַלְתִּי Sons I have raised (Is 1.2); 1cs D P

For he will exalt himself over all (Dn 11.37); 3ms Dt F

Let our sons be like full-grown plants in their youth (Ps 144.12a); mp Dp Ptc

N.B.: It is not uncommon to read—especially in older works—that the D-stems are emphatic or intensifying. This "intensifying" function has never been demonstrated, and has, in fact, been disproved, so that today we discuss the "functions" (plural) of the *piel*, etc., as illustrated above.

## 19.4 Frequency

There are 8,506 D-forms in the Bible (12% of all verbal forms); *piel* is by far the most common of the three.

$\mathbf{D}$	6,879	9.3%
$\mathbf{D}\mathbf{p}$	450	0.6%
$\mathbf{Dt}$	1,177	1.6%
Total	8,506	11.5%

## 19.5 Concepts

denominative	factitive	passive	pual	reflexive
D-stem	hitpael	piel	reciprocal	resultative

## 19.6 Vocabulary

cover (Q); atone [for] (D)	כָפַד	.284	kneel (I: Q); bless (II: D)	בַּדַךְ	.276
learn (Q); teach (D)	לָמַד	.285	$look\ for,\ seek,\ search\ (D;\ not\ in\ qal)$	בָּקשׁ	.277
hasten, act quickly (D) [often in hendiadys: "do X quickly"]	מָהֵר	.286	say, speak (D; in Q only as ptc.)	רָבַר	.278
capture, seize	לָכַּד	.287	living, alive (adj.); life, lifetime (pl. n.)	חַנּים חַנּ	.279
above (prp., also מְּמַׁעֵּל;); higher (adv., usually מַעְּלָה)	בַּזעַל	.288	wrath, anger; heat	חַמָּה	.280
so that not (i.e., ) is a negative telic particle, trad., "lest")	ڤار۔	.289	account, regard, value, reckon	ئشّت	.281
remain, be left over (N); spare, leave [behind] (H)	שָׁאַר	.290	young sheep: young ram (m.; rarely written as בָּשֶׁב); ewe-lamb (f.; also בִּשְׁבָּה)	בֶּבֶשׂ בִּבְשָׂה	.282
serve, minister to (D)	שָׁרַת	.291	strength, power	פֿת	.283

#### 19.7 Exercises

After studying the characteristics of the D-stems, gloss these sentences and clauses, parsing the verbs.

Ex 22.6; שלם [re]pay (D)

1 Sam 15.30; אטר sin; הרש worship (Dt); return (2ms Q V)

Mal 2.4; לְּ + היה to be (Q NC < לְהְיוֹת;); לער היה (2nd time) with; Levi

Pr 27.1; מַחַר boast (Dt); נוחר tomorrow

Ex 12.31 (the speaker is Pharaoh); Moses, Aaron

Est 2.23; הלה impale (trad., hang)

Ps 148.5; אַנְה he commanded (3ms D P); ברא create

Jr 46.26; וֹתְחִים and I will give/put them (1cs Q P < יהן + 3mp + i); יו in the hand of; when precedes vocal šewa it usually lacks dages forte

Ex 14.12; Egypt

Pr 12.8; לפי according to; שׁכל prudence

Ex 10.11; אֹתָה  $it/that (dir. obj. + 3fs) [i.e., the act of serving Yhwh]; בוֹאָל <math>drive \ out/away \ [D];$  בוֹאָל  $from \ [$  [ ] [ [ ] [ ] [ [ ]

1 Sam 23.15; אַרָאָ  $and\ he\ saw\ (3ms\ Q\ Pr < היראה);$  David, Saul, Ziph, Horshah

Gn 5.24; מְיֵנְנוּן and he was not (אֵינְנוּ + 3ms suffix); Enoch

1 Kgs 1.12; מלט escape (N), rescue (D); Nathan is speaking to Bathsheba; Solomon

Ho 3.5

Gn 18.33; בְּאֲשֶׁר (3ms Q Pr < בַּאֲשֶׁר); הלך he went (3ms Q Pr < בַּאָשֶׁר); when; הלך ביוהוא (D); Abraham

Ho 7.10

2 Sam 7.27; פלל pray (Dt); תפלה prayer

Josh 22.6; מול מחל and they went (3mp Q Pr < אול הלך)

.1 אם־ימצא הגוב ישלם שנים:

2. וַיֹּאמֶר חָטָאתִי עַתָּה כַּבְּדֵנִי נָא נָנֶד זִקְנֵי־עַמִּי וְנֶנֶד יִשְׂרָאֵל וְשׁוּב עִמִּי וִהְשַׁתַּחַיִּתִי לִיהוָה אַלֹהִידְּ:

3. וִידַעְהֶּם כִּי שָׁלַחְתִּי אֲלֵיכֶם אֵת הַמִּצְוָה הַזֹּאת לָהִיוֹת בִּרִיתִי אֵת־לֵוִי אָמֵר יהוה צִּבָאוֹת:

4. אַל־תָּתָהֵלֵל בִּיוֹם מַחַר

... וַיִּקְרָא לְמֹשֶׁה וּלְאַהֲרֹן לַיְלָה וַיֹּאמֶר ... עַבְדוּ אָת־יהוה פִּדַבֵּרְכֵם:

6. וַיְבָקשׁ הַדָּבָר וַיִּמְצֵא וַיִּתְּלוּ שְׁנֵיהֶם עַל־עֵץ וַיָּכָּתֵב בִּסָפֵר דִּבְרֵי הַיָּמִים לְפָנִי הַמֵּלְדְּ:

7. יְהַלְּלוּ אֶת־שֵׁם יהוה כִּי הוּא צָּוָה וְנִבְרָאוּ:

8. וּנְתַתִּים בְּיֵד מְבַקְשֵׁי וַפְּשָׁם וּבִיד נִבוּכַדִרִאצֵר מֵלְדְּ־בָּבֵל וּבִיִד־עַבַדִיוּ

.. הַלֹא זָה הַדָּבָר אֲשֶׁר דְבַּרְנוּ אַלִּידְּ בְּמָצְרֵים ...

10. לפִי־שָׁכְלוֹ יְהַלֵּל־אִישׁ

11. וְעִבְרוּ אֶת־יהוה פִּי אֹתָה אַתֶּם מְבַקְשִׁים וַוַּרֵשׁ אֹתָם מֵאֵת פָּנֵי פַּרְעֹה:

ונירא דָוִד פִּי־יָצָא שָׁאוּל לְבַקֵּשׁ אֶת־נַפְּשׁוֹ. וִדָוִד בִּמָדבַּר־זִיף בַּחֹרְשָׁה:

> 13. וַיִּתְהַלֵּךְ חֲנוֹךְ אֶת־הָאֱלֹהִים וְאֵינֶנוּ כִּי־לַפָּח אֹתוֹ אֱלֹהִים:

-14 וּמַלְּטִי אֶת־נַפְּשֵׁךְ וְאֶת־נֶפֶשׁ בְּנֵךְ שְׁלֹמֹה:

15. וּבִקְשׁוּ אֶת־יהוה אֱלֹהֵיהֶם וְאֵת דָּוִד מַלְכָּם

16. וַיֵּלֶךְ יהוה פַּאֲשֶׁר כִּלָה לְרַבֵּר אֶל־אַבְרָהָם

17. ולא בִקשָׁהוּ בִּכָל־זֹאת:

18. טָצָא עַבְדָּדְ אֶת־לִבּוֹ לְהָתְפַּלֵּל אֵלֶידְ אַת־הַתִּפָּלֶה הַזֹּאת:

19 ויברכם יהושע וישלחם וילכו אל־אהליהם:

Ps 113.1–3; let/may it be, it should/must be (3ms Q J < מִּבְרָא; תִּיְבָּה dawn/east; מִבּרֹא entrance; the jussive (יָהִי is "distributed" to the last line as well

20. הַלְּלוּ יָה הַלְלוּ עַבְּדֵי יְהוָה הַלְלוּ אֶת־שֵׁם יְהוָה: יְהִי שֵׁם יְהוָה מְבֹרָךְ מֵעַתָּה וְעַד־עוֹלָם: מִפּוְזָרַח־שָׁמֶשׁ עַד־מְבוֹאוֹ מְהָלֶּל שֵׁם יְהוָה:

Josh 23.14

21. לֹא־נָפַל דָּבָר אֶחָד מִכּּל הַדְּבָרִים הַטּוֹבִים אֲשֶׁר דִּבֶּר יהוה אֱלֹהֵיכֶם עֲלֵיכֶם

Am 2.14–15; אָנְינוֹ flight [i.e., the ability to flee]; אינוֹל swift; אָנוֹץ strong; מולט escape (N), deliver, rescue (D); אַנוֹץ strengthen (D); שוֹם use, wield; אַנוֹץ [a] bow; רכב ride; each line is a clause

22. וְאָבֵד מְנוֹס מִקְּל וְחָזֶק לֹא־יְמֵלֵט נַפְשׁוֹ: וְגִבּוֹר לֹא־יְמֵלֵט נַפְשׁוֹ: וְתֹפֵשׁ הַקֶּשֶׁת לֹא יַעֲמֹד וְקַל בְּרַגְּלָיו לֹא יְמֵלֵט וְרֹכֵב הַסּוֹס לֹא יְמֵלֵט נַפְשׁוֹ: וְרֹכֵב הַסּוֹס לֹא יְמֵלֵט נַפְשׁוֹ:

1 Ch 17.27; איט have been pleased (2ms H P < להיות (אר'); איאל to be (Q NC < להיות + ל 23. וְעַהָּה הוֹאַלְהָ לְבָרֵךְ אֶת־בֵּית עַבְּדְּדְּ לְהְיוֹת לְעוֹלָם לְפָנֶיךְ פי־אתה יהוה ברכת ומברך לעוֹלם:

## 19.8 Enrichment: The Nature of D/Piel

There are two D-forms in Ps 29, both occur in the second of two parallel lines, both parallel qal verbs. The qal-piel parallel of the same verbal root (Ps 29.5) is often cited as proof that the second of two parallel lines is more "intense" (since the piel was said to be an intensifying stem), or that it "focuses" or "extends" the content of the first line (see §19.4/N.B.).

קוֹל יהוה שׁבֵר אֲרְזִים Yhwh's voice breaks cedars, :וְשַׁבֵּר יהוה אַת־אַרְזִי הַלְּבַנוֹן: And Yhwh breaks Lebanon's cedars (Ps 29.5).

It is true that Ps 29.5b is more specific than 29.5a, but it is more specific (or focused) because the cedars are identified more specifically as "Lebanon's cedars", *not* because of the stem of the predicate. Nor should we necessarily read the act of smashing Lebanon's cedars as somehow more violent, or more destructive, or more *anything*—at least *not on the basis of the verbal stem*. That reading must come from the broader context, possibly even from the use of "cedars of Lebanon" in Biblical Hebrew (the phrase occurs only five times).

At the end of the psalm (29.11), the two stems are again parallel, but this time in different verbal roots. The point, however, is not that the blessing of peace (11b) is somehow greater than the gift of strength (11a); they are coordinate blessings.

עז לְעַמוֹ יִתֵן יהוה Yhwh gives strength to his people; בּשָׁלוֹם: He blesses his people with peace (Ps 29.11).

# Lesson 20

## THE H-STEMS (HIFIL, HOFAL)

The *hifil* (H) and *hofal* (Hp) are also called "H-stems", since they have a **prefixed** -¬¬ in all conjugations except the imperfect and preterite (where the usual PGN prefixes replace the prefixed -¬¬, as they do in the *hitpael*), and participle (where the participial prefix -¬¬ replaces the -¬¬). This -¬¬ is the primary diagnostic of the H-stems. Like *nifal* and *hitpael* (but unlike *qal*, *piel*, *pual*), the H-stems have a prefix in every form.

The main difference between *hifil* and *hofal* is the **prefix vowel**. If it is *hireq* (perfect only) or *patah* (all other conjugations) the verb is *hifil*; if it is *qames hiatuf* (usually) or *qibbus* (some verbs, e.g., most forms of \(\frac{1}{2}\)\), the form is *hofal*. A second difference is the vowel after the **second radical**: in *hofal*, it is always an *a*-vowel (*patah* or *qames*); in *hifil* it is usually an *i/e*-vowel (hireq, *sere*, *segol*).

#### 20.1 Form

## Perfect

No.	Person	Gender	н	Нр
	1st	Common	המְשֵׁלְתִי	הָבְּוֹשֵׁלְתִּי
lar	<b>2</b> nd	Masc.	הִמְשַׁלְתָּ	הָמְשֵׁלְתָ
Singular	ZIIU	Fem.	הִמְשַׁלְתְ	הָמְשֵׁלְתְ
$\mathbf{\tilde{s}}$	3rd	Masc.	הִמְשִׁיל	הָמְשֵׁל
	<b>J</b> Iu	Fem.	המְשִׁילָה	הָמְשְׁלָה
	1st	Common	הִמְשַׁלְנוּ	הָנְשַׁלְנוּ
Plural	<b>2</b> nd	Masc.	הִמְשַׁלְתֶּם	הָנְשַׁלְתֶּם
Ph	<b>2</b> 11d	Fem.	הִמְשַׁלְתֶּן	הָנְשַׁלְתֶּן
	3rd	Common	המשילו	הָמְשְׁלוּ

- 1. The **prefixed** occurs in **all** forms of the perfect.
- 2. The primary **diagnostic** for *hifil* and *hofal* perfect is the prefixed -¬ and its vowel.
- 3. The **first radical** is always followed by silent *šewa*, so that the prefixes of the *hifil* and *hofal* form a closed syllable with the first radical (cf. *nifal* perfect & participle, and *qal* imperfect & preterite).
- 4. Like *nifal* and *hitpael*, the H-stems have a prefix in all forms.
- 5. The long hireq of the hifil occurs only in forms that do not have a consonantal ending.
- 6. The PGN indicators are the same in all stems.

## **Prefix Conjugations**

			Prete	rite		
	Person	Gender	Н	Hp	Н	Нр
	1st	Common	אַמִשִּיל	אָמְשֵׁל	וָאַמְשֵׁל	רָאָבְזשֵׁל
ar	01	Masc.	תַּמְשִׁיל	תָּמְשֵׁל	וַתַּבְּישֵׁל	ַ <u>ר</u> תְּמְשֵׁל
Singular	<b>2</b> nd -	Fem.	תַּמְשִׁילִי	תָּבְישָׁלִי	וַתַּבְּיִשִּׁילִי	וַתְּמִשְׁלִי
Sin	Sin —	Masc.	יַבְוֹשִׁיל	יַבְוֹשֵׁל	וַיַּמְשֵׁל	רַיָּבְזשֵׁל
	<b>3</b> rd -	Fem.	תַּמְשִׁיל	הָמְשֵׁל	וַתַּמְשֵׁל	וַתְּמְשֵׁל
	1st	Common	נַבְזִשִּׁיל	נָבְישֵׁל	וַנַּמְשֵׁל	רַנָּבְישַׁל
	On d	Masc.	תַמְשִׁילוּ	תָּמְשְׁלוּ	וַתַּבְּישִׁילוּ	וַתְּמְשְׁלוּ
Plural	ន្ត <b>2</b> nd	Fem.	תַּמְשֵׁלְנָה	תָּמְשֵׁלְנָה	וַתַּמְשֵׁלְנָה	וַתְּמְשֵׁלְנָה
<u>P</u>	9nd	Masc.	יַבְשִׁילוּ	יָבְישְׁלוּ	וַיַּבְזשִׁילוּ	רַיָּבְוֹשְׁלוּ
<b>3</b> rd -		Fem.	תַּמְשֵׁלְנָה	הָמְשַׁלְנָה	וַתַּמְשֶׁלְנָה	וַתְּמְשֵׁלְנָה

- 1. The PGN prefixes replace the -7 of the perfect.
- 2. The **prefix vowel** is *patah* in all forms of H except the perfect.
- 3. The **prefix vowel** is *qames hatuf* in all forms of Hp.
- 4. The **first radical** is followed by **slent šewa** in all forms of H and Hp.
- 5. The preterite of both stems is like the imperfect, with prefixed -1 and *dageš forte* in the PGN prefix. *Hifil* preterites without PGN endings have *sere* rather than *hireq yod* after the second radical (1cs, 2ms, 3ms, 3fs, 1cp):

### **Imperative & Infinitives**

The imperatives and infinitives resemble the imperfect, except that the prefix  $\neg \exists$  replaces the  $\neg \exists$  PGN prefix (cf. nifal):

	Gender	Н	Нр	N
**	Masc.	הַמִּשֵׁל		הַּמָּשֵׁל
Š	Fem.	הַבְּישִׁילִי		הַמְשְׁלִי
_•	Masc.	הַמְשִׁילוּ		הַנְשָׁלוּ
PI.	Fem.	הַמְשֵׁלְנָה		הַנִּישׁלְנָה
NC		הַמִשִּׁיל		
NA		הַמְשֵׁל	הָמְשֵׁל	

- 1. Hofal imperative occurs only twice in the Bible: וְהְשְׁכְּהָח, Be laid down! (Ezk 32.19); הָּפְנוּ , Be turned back! (Jr 49.8)).
- 2. The **prefix vowel** is *patah* in *hifil* (as in imperfect, preterite, and participle).

- 3. *Hifil* infinitive absolute and imperative are identical.
- 4. *Hofal* infinitives construct are extremely rare, and never occur in the strong verb. 151

## **Participles**

	Gender	Н	Нр	Dp
	Masc.	בַזמְשִׁיל	מָמְשָׁל	מְמֻשָּׁל
S	Fem.	מַמְשִׁילָה	מָמִשֶּׁלָה	ממשלה
_•	Masc.	מַמְשִׁילִים	בָּיבְישֶׁלִים	מְמָשֶׁלִים
PI.	Fem.	מַבְּשִׁילוֹת	מָמְשֶׁלוֹת	מְמָשֶׁלוֹת

- 1. Every form begins with -12, which is the participial prefix for all stems except *qal* and *nifal* (cf. D, Dp, Dt, above); the first radical is followed by silent *šewa*, so that the prefix syllable is closed.
- 2. The **prefix vowel** is *patah* in H and *games hatuf* in Hp.
- 3. The vowel after the second radical is always *games* in Hp participle (cf. Dp).

20.2 Summary of H-stem Diagnostics

This chart summarizes the main clues for identifying a H-stem form.

			Diagnostics									
Conjugation			Prefix	Example	Parsing							
D. C. J		_	hiireq[-yod] after II	הִכְבִּיד	3ms H P	he honored						
Perfect		- <u>1</u>		הָרְבַּר	3ms Hp P	he was honored						
Imperative	- -コ			הַכְבֵּר	2ms H V	Honor [someone]!						
Imperative		-፲	-∐	آآ-	-∐	-∐	-∐	-፲	i/e-vowel after II	הַכְבִּירוּ	2mp H V	Honor [someone]!
Infinitives	_		-	הַכְבִּיד	H NC	[to] honor						
	Dan			יַכְבִּיד	3ms H F	he will honor						
Imperfect & Preterite	PGN prefix	- <u>-</u> -		וַיַּכְבֵּד	3ms H Pr	and he honored						
	P			וַתְּכְבַּד	3fs Hp Pr	and she honored						
		**		מַכְבִּיד	ms H Ptc	one how honors						
Participle	בז-	-נַי		מַכְבִּידוֹת	fp H Ptc	they who honor						
		-ئِ		מָכְבָּדִים	mp Hp Ptc	they who are honored						

- 1. All forms have a **prefix**—either (perfect, imperative, infinitives), (participle), or PGN (imperfect, preterite).
- 2. *Hifil* perfect has *hireq* as prefix vowel; all other conjugations of H have *patah*.
- 3. The "stem vowel" (after the second radical of the root) is either an -i- or an -e- vowel in all forms of H, and an -a- vowel in all forms of Hp.
- 4. All forms of Hp have *qames hatuf* as their **prefix** vowel.
- 5. *Comparing the Stems*. The following chart reveals differences and similarities between the seven stems. Note the similarity between the H-stems:
- 151. Hp infinitive construct of הַלְּבֶּהֶת) occurs three times (Gn 40.20; Ek 16.4, 5); the other four occurrences of hofal NC are of the root ממם (Lv 26.34, 35, 43; 2 Ch 36.21).

Conjugation	PGN	Q	N	D	Dp	Dt	Н	Нр
Perfect	3ms	خنقر	נְנְזִשֵׁל	מִשֵּׁל	בָּוֹשֵׁל	התְמַשֵּׁל	המְשִׁיל	הָמְשַׁל
Imperfect	3ms	יִנְשׁל	יִבּושֵׁל	יְבַוֹשֵׁל	יְבֻשַּׁל	יִתְמַשֵּׁל	יַבְזִשִׁיל	רָבְזִשֵׁל
Preterite	3ms	וַיִּמְשׁׁל	רַיִּבְּזְשֵׁל	וַיְבַזשֵׁל	וַיְכָּזִשֵּׁל	וַיִּתְמַשֵּׁל	וַיַּבְּוֹשֵׁל	וַיָּמְשֵׁל
Imperative	2ms	מְשׁל	המָשל	בַּוֹשֵׁל		הִתְמַשֵּׁל	הַמְשֵׁל	
Inf. Const.		מְשׁל	המָשל	בַּוֹשֵׁל		התְמַשֵּׁל	הַבְּוֹשִׁיל	
Inf. Abs.		מָשׁוֹל	המְשׁל	מַשׁל	בָזשׁל	הִתְמַשֵּׁל	הַמְשֵׁל	הָמְשֵׁל
Participle	ms	מּשׁל	נלומֿק	בְּוֹמֵשֵׁל	בְּוֹמֶשֶׁל	מִתְבַזִּשֵׁל	בַּוּמְשִׁיל	נְיִנְשָׁל

N.B.: If the second radical is a  $b^e gad - k^e fat$  letter, it will have  $dage\check{s}$  lene in all forms of hifil and hofal, qal imperfect and preterite, and nifal perfect and participle; all forms of the D-stems have  $dage\check{s}$  forte.

## 20.3 Function of the H-stems

The basic relationship between H and Hp is that hifil is always active, and hofal is its corresponding passive. Many reference works call hifil the "causative" of the qal, but many verbal roots occur in hifil but not in qal, or occur in both stems with little apparent relationship between their functions.

## 20.3.1 Hifil (HBI §2.1.7)

The *hifil* is an **active** stem. Beyond that it is necessary to determine the nuance of the *hifil* for each verbal root, and, even within each root, for each occurrence of the *hifil*, since its function depends, not only upon the verbal root, but also upon its context, and especially the subjects, objects, and even prepositions with which it occurs.

1. If a verb does not occur in Q, *hifil* is often simply transitive (also "singly" transitive, since it governs *one* object).

אָבָנִים נְּדֹלּוֹת And Yhwh threw great stones at them ... (Josh 10.11; 3ms  $\bf H$  P)

I will most surely hide my face on that day (Dt 31.19;  $\bf H$  NA & 1cs  $\bf H$  F)

בילות אָת־בְּמֹתיכֶם וֹהְשְׁמֵּוְרְתִּי אֶת־בְּמֹתִיכֶם (Lv 26.30; 1cs  $\bf H$  P +  $\bf w$ )

- 2. When a verb occurs in Q or N and H, *hifil* is usually **causative** of Q or N. When glossing a *hifil*, it is often helpful to first translate it by saying "A *caused* B *to do* X", and then to look for an appropriate gloss for the entire expression.
  - a. The first pair of examples shows עבר in Q and H; the second shows in N and H, and the third illustrates the use of שמע in all three stems (Q, N, H). Note the relationship between the subject, object, and action of the hifil verb.

	He went to cross over to the Ammonites (Jer 41.10; $\mathbf{Q}$ NC + $\mathbf{\overset{\checkmark}{>}}$ ) to cause the king to cross [ $\approx$ to bring the king over] the Jordan (2 Sa 19.16; $\mathbf{H}$ NC)
ופשעים נשמדו יחדו	but transgressors will be destroyed together (Ps 37.38; 3cp N P)

שנים נְשְּׁעִים נְשְּׁמְדּרוּ יַחְדְּוּ but transgressors will be destroyed together (Ps 37.38; 3cp N אַרי הָאָנוֹרי הַיְאָנוֹרִי הָאָנוֹרִי הַיְאָנוֹרִי אָת־הָאָנוֹרִי הַעְּמִרְהִי אֶת־הָאָנוֹרִי הַעְּמִרִּי אָת־הָאָנוֹרִי הַעְּמִרִּי אָתּרִים בּיִּעְּמָרִיי אָתּרְהָאָנוֹרִי הַעְּמִרִּי אָתּרְהָּאָנוֹרִי הַעְּמְרִים בּיִּבְּעָּיִם בּיִּבְּעָּרִייִ אָתּרְהָּאָנוֹרִיי הַיְּאָנִירִי הַיְּבְּעָּרִיים בּיִּבְּעָּיִם בּיִּבְּעָּיִים בּיִּבְּעָּיִים בּיִּבְּעָּרִיים בּיִּבְּעָּרִיים בּיִּבְּעָּרִיים בּיִבְּיּבְּעִּיִּים בּיִּבְּעָּרִים בּיִּבְּעָּרִים בּיִּבְּיִּבְּעִּיִּים בּיִבְּעָּרִים בּיִּבְּעָּרִים בּיִבְּיּבְּעִיים בּיִּבְּעָּרִים בּיִּבְּעָּבְּתִיים בּיִּבְּיּבְּעִיּרִים בּיִבְּעָּבְּתִיים בּיִבְּעָּבְּתִיים בּיִבְּיִבְּעָּרִים בּיִבְּעָּבְּתִיים בּיִבְּיִּבְּתִּים בּיִבְּיבְּתִיים בּיִבְּיבְּתִּיּבְּתִיים בּיִבְּיבְּתִּים בּיִבְּיבְּתִיים בּיִּבְּתִּים בּיִבְּיבְּתִיים בּיִבְּיבְּבְּתִיים בּיּבְּתִּים בּיִבְּתִּים בּיבְּתִּים בּיִבְּתִּים בּיּבְּתִּים בּיִּבְּתִּים בּיִּבְּתִים בּיבְּתִים בּיּבְּתִּים בּיּבְּתִּים בּיּבְּתִּים בּיּבְּתִים בּיּבְּתִים בּיּבְּתִּים בּיּבְּתִים בּיבּים בּיבְּתְיּבְיּים בּיּבְּתִים בּיּבְּתִים בּיּבְּיבְּתִים בּיּבְּתִים בּיּבְּיבְּתִּים בּיּבְּתִים בּיּבְּתְיּים בּיּבְּתִים בּיּבְּתִים בּיּבְּתִים בּיּבְּתִּים בּיּבְּתִים בּיבּים בּיּבּיבְּתִים בּיּבּים בּיּבְּבּיבְים בּיבּים בּיבּים בּיּבְיבּים בּיבְּיבּים בּיבְּיבְּיבְּיבְּיבְיבּים בּיבּיבּים בּיבְּיבּיבּים בּיבּיבּים בּיבּיבּיבּיבּים בּיבּיבְּבּיבְיבּים בּיבְּיבְיבְיבְיבְיבְּיבְּיבְיבּים בּיבְּבּיבְיבּים בּיבְיבְיבְיבְּיבּיבּים בּיבּיבּים בּיבּיבּיבּים בּיבּיבּיבּים בּיבּיבּיבּים בּיבּיבּים בּיבּיבְיבּים בּיבּיבּיבּים בּיבּיבּיבּים בּיבּיבּיבּים בּיבּיבּיבּים בּיבְּיבְיבּים בּיבְּיבְיבּים בּיבְּיבְיבְיבּים בּיבּיבְיבּיבּים בּיבּיבְיבּיבּים בּיבּיבְיבּיבְיבְיבּים בּיבְיבְיבּיבְיבּיבּים בּיבּיבּיבּיבּים בּיבּיבּיבּיבּים בּיבּיבְיבּיבּיבּיבּ

b. If the verb is transitive in *qal*, H is *doubly* transitive, that is, it takes two objects. The first object is the person (or thing) that the subject causes to perform the action of the verb; the second object is the direct object of that action. In this example the subject is 3ms ("he"), the first object us 1cp ("us"), and the second object is 3fs ("it" [the commandment]):

... that he may cause us to hear it (Dt 30.12; 3ms H F)

c. If the verb is stative in qal, H is factitive or resultative (see on piel, above), a type of causative in which a verb describes or names the process or action that brings the object to the condition or state described by the qal:

בּל־הַבְּכוֹר ... תַּקְדִּישׁ לַיְהוָה אֱלֹהֶיף (Every firstborn ... you shall sanctify [≈ set apart] to YHWH your God (Dt 15.19; 2ms H F).

I increased my works (Qo 2.4; 1cs H P)

3. In some cases, however, the nature of the object suggests that a *hifil* verb is less than causative. In Is 8.13, the prophet contrasts the Judahites' fear of the northern kings with the fear due Yhwh:

שני בּקרישוּר ... but [instead] you shall sanctify [≈ recognize as holy] YHWH Sabaoth (Is 8.13; 2mp **H** F)

4. H can also be called "tolerative" or "permissive", that is, the subject *allows* something [not] to happen:

ס not let your voice be heard ≈ cause [someone] to hear your voice (Jos 6.10; 2mp H F) 
הולא־הִפִּיל מִכְּל־דְּבָרָיו אָרְצָה: And he [Yhwh] did not allow any of his words to fall to the ground [i.e., to fail] (1 Sam 3.19; 3ms H P [נפל])

20.3.2 Hofal (HBI §2.1.8)

The *hofal* [Hp] is consistently passive. When it corresponds to *hifil* forms of the same verbal root, it makes the **causative** part of the *hifil* passive. If a verbal root occurs only in Q and Hp, then it will be a simple passive in Hp:

ליהוה אָז יָשִׁיר־מוֹשֶׁה וּבְנֵי יִשְׂרָאֵל Then Moses and the sons of Israel sang this song to Yhwh (Ex 15.1); 3ms  ${f Q}$  F In that day this song will be sung (Is 26.1a); 3ms  ${f Hp}$  F

The following examples compare Q, H, and Hp (מנמד) and Q, H, and Hp (מנמד). We have not yet studied the hollow verbs, but the point here is the *function* of the various stems, not their form). [Cf. also  $\S 20.3.1(2a)$ .]

ענמיד אָרֶין או יוֹמֵיִם יַעֲכֹּוֹד (..., but if he stands for a day or two days (Ex 21.21; 3ms Q F)

A king causes a land to stand [preserves] by justice
(Pr 29.4a); 3ms H F

... [the goat] shall be caused to stand alive before Yhwh
(Lv 16.10); 3ms Hp F

He died and was buried in Shamir (Jg 10.2; 3ms Q Pr).

... בְּיָבְיִתוּ אֶת־הַמֶּלֶךְ בְּבֵיתוֹ:
... בְיִבְיִתוֹ אֶת־הַמֶּלֶךְ בְּבֵיתוֹ:
... בותוֹ בְּבִיתוֹ שִׁרִי בִּיתוֹ בִּיתוֹ שִׁרִי בִּיתוֹ שִׁרִי בִּיתוֹ בְּיִבְּיתוֹ בִּיתוֹ בִּיתוֹ בִּיתוֹ בְּיִבְיתוֹ בִּיתוֹ בִּיתוֹ בִּיתוֹ בִּיתוֹ בִּיתוֹ בְּיתוֹ בִּיתוֹ בִּיִים בְּיִי בְּיִבְּיִי בְּיִיבְּיִי בְּיִי בְּיִיתוֹ בִּיִי בְּיִי בְּיִי בְּיִי בְּיִי בְּיִי בְּיִי בְּיִי בְּיִּי בְּיִי בְּיִי בְּיִיבְּי בְּיִי בְּיוֹי בְּיִי בְּי בִּיתוֹי בְּיִי בְּיִי בְּיִי בְּיִיי בְּיִי בְּיִי בְּיִי בְּי בִּיי בְּיִי בְּיי בְּיִי בְּיִי בְּיי בְּיִי בְּיִי בְּיי בְּי

## 20.4 Frequency

There are 10,102 H-forms in the Bible (14% of all verbal forms). *Hifil* is the second most frequent stem in Biblical Hebrew; *hofal* is one of the least frequent.

 $\begin{array}{llll} {\bf H} & 9,671 & 13.1\% \\ \\ {\bf Hp} & 531 & 0.7\% \\ \\ {\bf Total} & 10,102 & 13.8\% & {\rm of~all~verbal~forms} \end{array}$ 

## $20.5\ Concepts$

causative permissive tolerative doubly transitive stative

## 20.6 Vocabulary

fight (N)		.300	then, at that time	žį.	200
fight (N)	30. לָחַם		formerly, since (מָן + אָז)	מָאָז	292
escape (N); rescue, deliver (D)	be trustworthy, faithful; steady, firm (N); believe, trust (H)		be trustworthy, faithful; steady, firm (N); believe, trust (H)	אָכֵזן	.293
relent, be sorry, rue (N); comfort, console (D)	נָתַם	.302	truth; trustworthiness	אֱמֶת	.294
hide, conceal [oneself] (N, Dt); be hidden/concealed (N); hide [someone] (H)	סָתַר	.303	[the] firstborn	בְּכֹר	.295
cow (female)	פָּרָה	.304	there is/was, here is/was (trad., Behold!)	הְנֵּה	.296
bull (male)	פֿר		[city] wall	חוֹמָה	.297
be ruined, spoiled, corrupt (N); ruin, spoil, corrupt (D); destroy (H)	אַתַשָּ	.305	ordinance, rule, prescription [something prescribed, required, commanded]	חק חקה	.298
be destroyed, exterminated (N); destroy, exterminate (H)	שָׁכַזר	.306	together, simultaneously (adv.); phps. twice as community (Dt 33.5; 1 Ch 12.18)	יַחְרָּנ יַחַר	.299

#### 20.7 Exercises

After learning the characteristics of the H-stems, gloss these sentences and clauses, parsing the verbs.

1 Kgs 3.7; David

יועתה יהוה אלהי אתה המלכת את־עבדד תחת דוד אבי 1

Ps 8.7

2. תַּמְשִׁילֵהוּ בְּמַעֲשֵׁי יָדֶיךְ

Ps 22.11; בְּטֵן womb; שְׁטֵב belly, womb

3. עָלֶיךְ הְשְׁלַכְתִּי מֵרְחֶם מבטן אמִי אֵלִי אָתַה:

Dt 32.20

4. וַלּאמֶר אַסְתִירָה פַנֵי מָהֶם

Ps 143.8; กษา trust

5. הַשָּׁמִיעֵנִי בַבּקֵר חַסְהֵךְ כִּי־בִךְ בָטָחִתִּי

Lv 21.17

6. איש מזרעד ... לא יקרב להקריב לחם אלהיו:

Lv 20.24; ここと Separate (H)

. אני יהוה אלהיכם אשר הבדלתי אתכם מן העמים:

Is 8.17; חבה wait [for] (D); wait [for] (D)

וְחָכִּיתִי לֵיהוָה הַמַּסְתִּיר פָּנָיו מִבֵּית יַעֲלְב

Ex 24.4; מכש arise/awake/do [X] early; מַבְּבֶן and he built (3ms Q Pr < מַצֵּבְר, בּנה standing stone; add the numerals for the total

9. וַיִּכְתֹּב מֹשֶׁה אֵת כָּל־דִּבְרֵי יְהוָה וַיַּשְׁכֵּם בַּבּקֶר וַיָּכֶן מִזְבֵּח תַחַת הָהָר וּשְׁתֵים עֶשְׂרֵה מַצֵּבָה לשנים עַשִּׁר שׁבִּטִי יִשֹׁרָאל:

Gn 1.14; מְאֹרת lights [-givers/bearers]; יוֹהְיוֹ (3cp Q רְקִיעַ (see #7); אוֹת (see #7); אוֹת (sign R ברל

10. וַיּאמֶר אֱלֹהִים יְהִי מְאֹרֹת בִּרְקִיעַ הַשָּׁמַיִם לְהַבְּדִּיל בֵּין הַיּוֹם וּבֵין הַלָּיְלָה וָהָיוּ לְאֹתֹת וּלְמוֹעֵדִים וּלִנִמִים וְשַׁנִים:

Zc 13.2; מְצִּבְ declaration, utterance; עְּצִּב idol; הֹאָנוֹ uncleanness; each line is a clause

11. וְהָיָה בַּיּוֹם הַהוּא נְאָם יְהוָה צְּבָאוֹת אַכְרִית אֶת־שְׁמוֹת הָעֲצַבִּים מִן־הָאָרֶץ וְלֹא יִזְּכְרוּ עוֹד וְנָם אִת־הַנָּבִיאִים וָאִת־רוּחַ הַשְּמִאָה אַעַבִיר מִן־הַאָּרֵץ:

1 Ch 23.1; שבע be full, satisfied with; have one's fill of; David, Solomon

12. וְדָוִיד זָקֵן וְשָּׁבַע יָמִים וַיַּמָלֵך אָת־שַׁלמֹה בָנוֹ עַל־יִשְׂרַאֵּל:

Nu 3.6; Levi, Aaron (in the following verses Yhwh assigns duties to the Levitical clans)

13. וַיֹּאמֶר יהוה אֶל־מֹשֶׁה לֵאמֹר הַקְרֵב אֶת־מַמֶּה לֵוִי וְהַעֲמַדְתָּ אֹתוֹ לִפְנִי אָהֵרֹן הַכֹּהָן וְשֵׁרִתוּ אֹתוֹ:

Ps 17.8; צֵל apple; צֵל shadow; קנָף wing

14. שַׁמְרֵנִי כְּאִישׁוֹן בַּת־עָין בצל כּנפּיד תסתירני:

Dt 31.18; על because of, on account of; ענה do, make (3ms Q P); ענה turn (3ms Q P)

15. וְאָנֹכִי הַסְתֵּר אַסְתִּיר פָּנֵי בַּיּוֹם הַהוּא עַל כָּל־הָרָעָה אֲשֶׁר עָשָּׁה כִּי פָנָה אֶל־אֱלֹהִים אֲחֵרִים:

Est 4.4; Esther is the subject of המשלח; Mordecai

16. וַתִּשְׁלַח בְּנָדִים לְהַלְבִּישׁ אֶת־מֶּרְדְּכֵי

1 Sam 25.15; כלם humiliate, trouble; מאומה anything; אהיותנו while we were (Q NC < היה + 1cp + ב)

17. וְהָאֲנָשִׁים טֹבִים לָנוּ מְאֹד וְלֹא הָכְלַמְנוּ וְלֹא־פָּקַדְנוּ מְאוּמָה כָּל־יְמֵי הִתְהַלֵּכְנוּ אָתָּם בִּהְיוֹתֵנוּ בַּשָּׂדֶה: Ps 119.19; I sojourner; alien (i.e., non-native)

Ps 46.10; שבת cease, stop; פעדה end, edge; חֲנֵית bow; קצץ break (D); חֲנִית spear; עגלה wagon, chariot

Ho 2.20 [final ת סל מרת doubles the perfect subject ending]; חיה living thing; ליה bird; שור creeping thing; בשור bow; בשור securely

18. גַר אָנֹכִי בָאָרֶץ אַל־תַסתר מִמִּנִי מִצוֹתִיךּ:

19. מַשְׁבִּית מִלְחָמוֹת עַר־קְצֵה הָאָרֶץ קשׁת יִשַׁבֵּר וִקצֵץ חַנִית עַנָלוֹת יִשְׂרֹף בָּאֵשׁ:

20. וְכָרַתִּי לָהֶם בְּרִית בַּיּוֹם הַהוּא עִם־חַיֵּת הַשָּּדֶה וְעָם־עוֹף הַשָּׁמִים וְרֶמֶשׁ הָאֲדָמָה וְקֶשֶׁת וְחֶרֶב וּמִלְחָמָה אֲשְׁבּוֹר מִן־הָאָרֶץ וְהִשְּׁבֵּרְתִּים לָבֶטַח:

## 20.8 Enrichment: Modality

English uses "helping verbs" to modify the function of the main verb in other ways than causation. Auxiliary verbs modify either the temporal reference ("they have gone", "they shall have gone") or can be modal ("you must/could/should have gone"). With rare exceptions Biblical Hebrew does not use helping verbs (בְּבֹל, be able, is the main exception), either modal or temporal. Modality and "tense" are translational (i.e., exegetical) decisions, so that, for example, Ps 5.12 could be rendered in various ways, all of which are grammatically defensible, even though they are not all equally probable. This does not mean that verbal function is somehow inherently ambiguous or indeterminate, but it does underline the importance of lexical value (semantic load) and context, alongside conjugation and stem.

אחל let all [those] who take refuge in you rejoice
And all [those] who take refuge in you shall rejoice
And all [those] who take refuge in you rejoice
And all [those] who take refuge in you should/must rejoice
And all [those] who take refuge in you may rejoice
And may all [those] who take refuge in you rejoice
For ever let them shout
For ever shall they shout (etc.)
And may you shelter them
And you shall shelter them (etc.)
And may those who love your name exult in you
That those who love your name may exult in you (etc.)

# Lesson 21

## THE QAL PASSIVE / IDENTIFYING (PARSING) VERBAL FORMS

A number of verbs occur in forms which look like pual or hofal, but which have come to be recognized as the remnants of a qal passive [Qp] stem.<sup>153</sup>

#### 21.1.1 Form

The primary criteria for identifying forms as Qp rather than as Dp or Hp is that (1) the verbal root does not occur in *piel* or *hifil*; or (2) these forms function as the passive of the *qal* (i.e., rather than the passive of the *piel* or *hifil*); or both. Note, for example, the function of these verbs in their various stems:

	Q	Qp and N	D	Н
אכל	eat; consume, destroy	be eaten, consumed		feed
ילד	bear, give birth to	be born	deliver (as a midwife)	beget, become father/ancestor of
לקח	take	be taken		
נתן	give	be given		
שרד	destroy	be destroyed	assault, mistreat	

This charts some forms of the qal passive in these stems (not all are listed, forms not listed do not occur), as well as how relatively infrequent they are. 154

153. The existence of a qal passive stem was suggested by Ibn Jikatilla in the 10th century. On the qal passive, cf. Gesenius' Hebrew Grammar (Oxford: Oxford University), §52e, 53u; Paul Joüon, A Grammar of Biblical Hebrew. Trans., Takamitsu Muraoka (Rome: Pontifical Biblical Institute, 1991), §58; Bruce K. Waltke & M. O'Connor, Introduction to Biblical Hebrew Syntax (Winona Lake: Eisenbrauns, 1993), §22.6, 23.6.1, 24.6a, 25.1a, 27.1a; Ronald J. Williams, "The Passive Qal Theme in Hebrew" Essays on the Ancient Semitic World, ed. J.W. Wevers & D.B. Redford (Toronto: University of Toronto, 1970), 43-50.

154. The perfect and participle tend to follow the forms of *pual*, whereas the imperfect and infinitive construct are analogous to *hofal*, as the following distribution for these verbs shows.

Verbal Root	"Stem"	Perfect	Participle	Imperfect	Inf. Const.
אכל	"Pual"	3	1	1	
ילד	"Pual" "Hofal"	26	1		3
לקח	"Pual" "Hofal"	8	1	6	
נתן	"Hofal"			8	
שרד	"Pual" "Hofal"	20		2	
		all ≈ "Dp"	2/3 ≈ "Dp"	16/17 ≈ "Hp	" all ≈ "Hp"

Verbal Root	Perfect	Imperfect/ Preterite	Infinitive Construct	Participle	Gloss	Occurrences (Qp/total)
אכל	אָכַל	יָאָכַל		אָכָּל	be eaten	5/809
ילד	رُخِ٦	* .	הוּלֶּדֶת	رُولِٰ ٦	$be\ born$	30/499
לקח	र्देद्या	יָפַח		رُجْ	be taken	15/938
נתן	, ,	וַתַּלָּי		,, ,	be given	8/2007
שרד	שָׁרַר	יושר			$be\ destroyed$	22/43

## 21.1.2 Function (HBI §2.1.2)

As shown above, the qal passive is the passive of the function of the qal of the same verbal root.

## 21.1.3 Frequency

It is difficult to garner statistics for the frequency of the *qal* passive. Whether or not to include the "regular" Qp participle, such as קרוֹבְ, "blessed" (which occurs fairly frequently, and in a number of verbs, but which has a different morphology (i.e., not *pual*- or *hofal*-"like") is problematic. Reference works tend to either (1) identify these forms as *pual* or *hofal* (e.g., DCH); or (2) mention the *qal* passive as a possible identification of *pual* or *hofal* (e.g., BDB, HALOT). The statistics used in this grammar suggest that *qal* passive occurs 1,277 times in Biblical Hebrew (1.7% of all verbal forms).

### 21.2 Identifying (Parsing) Verbal Forms

You may well wonder why we spend so much time identifying [parsing] verbs, especially given the availability of analytical lexicons (which parse every form in Biblical Hebrew), computerized databases, interlinears, and parsing guides. This emphasis does not imply that verbs are somehow more important or "key" to Biblical Hebrew. It merely reflects the nature of the language—Hebrew verbs are more complex than, for example, nouns or numerals, and therefore require more study.

As we begin reading the biblical text, and see verbal forms in their larger linguistic contexts, we will find that they are both more and less complex: more complex because their function is a direct reflection of their literary context (the words, clauses, and sentences around them), and less complex, because they become increasingly easier to recognize as we spend more time in the text itself.

Helpful as they can be, the tools mentioned above form yet another layer between the reader and the Hebrew text, one of the barriers that the study of Hebrew attempts to overcome. Furthermore, the greater our dependence on the "tools", the more tools we need to gather and refer to in order to study the text. If we need to look up the parsing of every other verb form, we spend our study time interacting primarily with the tools, rather than the text. Also, no parsing guide—computerized or not—is infallible, and there are valid differences of opinion between grammarians and commentators regarding the parsing of some forms (most tools identify only one possibility). <sup>154</sup> A major reason for studying Hebrew is to enable the student of Scripture to interact with the text on a more immediate level, <sup>155</sup> as directly as possible with the Hebrew text.

## 21.2.1 Verbal Diagnostics (summary)

This section presents some diagnostics for identifying verbal forms in Hebrew. If one does not seem to work, try another! You will probably recognize something about most verbal forms (an ending,

<sup>154.</sup> These are more common when the verbal form is based on a weak verbal root (Lessons 24-31).

<sup>155. &</sup>quot;[More] immediate" describes the relationship of the interpreter to the text, not to "layers" of meaning within the text itself (as might be implied by "deeper"). Students of the languages should *apprehend* or *interact with* the text in a different way than those who read it in their native tongue.

the stem, conjugation, lexical form, etc.). Begin from what you recognize, and then develop a routine method that allows you to identify the verb's subject, conjugation, stem, and lexical form.

Stem	Perfect	Imperfect & Preterite	Imperative	Infinitives	Participle
Q	no prefix; $a$ -vowels	_ ; - - ; -	no prefix	no prefix	no prefix; <i>holem</i> after first radical
N	- ِ <b>ب</b>	- ; - - ; - - <u>[</u> . , -	<u>-</u> - <u>-</u> -	<u>-</u> - <u>-</u> <u>-</u> - <u>-</u>	ڗ - ً ع
D	no prefix	יי יָּ יְיָ	no prefix	no prefix	<b>t</b>
Dp	no prefix	- 12 - 2 - 2 - 2		no prefix	۲ٍ ۲٫
Dt	-بَرّ	آڼړل- زلا- : -	-بَبَ	-ភុក	-בְּיֹתְ
Н	- <sub>-</sub>	-; ' - ; - - , -	- ָ הַ	- ਼ੂ ਹੁ	- ְבַ
Нр	ټ ٍ-	: - * - * - * - ** - **			<b>- ب</b> ک

## 21.2.2 Diagnostic Questions

- 1. Is there a *pronominal suffix* or *syntactical prefix* (conjunction, preposition, article, interrogative -¬¬)?
  - a. The conjunction waw and interrogative  $-\pi$  can be prefixed to any verbal form.
  - b. A preposition occurs only with infinitives construct and participles.
  - c. The article occurs only with participles.
  - d. Pronominal suffixes can affect the pointing of, e.g., the prefix vowel; they can also obscure the subject ending of the verb.
- 2. Is there a *PGN suffix* (i.e., an affix that identifies the person, gender, number of the subject)?
- 3. Is there a *PGN prefix* (i.e., a prefix that is part of the verbal form, not a syntactical prefix [above], that identifies the person, gender, number of the subject)? Identify the *prefix vowel* (if any).
- 4. In imperfect and preterite, f the prefix vowel is *hireq*, is the *first radical* of the verbal root *doubled*?
  - a. Yes  $\rightarrow nifal$
  - b. No  $\rightarrow qal$  (unless root is I-3 or [certain] geminate verbs)
- 5. Does the *second radical* of the verbal root have *dageš forte* (i.e., *dageš* preceded by a full vowel)?
  - Yes  $\rightarrow$  piel, pual, hitpael
- 6. If you can answer questions 1-5, and know only two forms of each stem (3ms P, 3ms F), you can parse nearly any form.

	Q	N	D	Dp	Dt	Н	Hp
3ms perfect	בָּוֹשֵׁל	נִנִשַׁל	מִשֵׁל	מָשֵׁל	התמשל	הִמִשִּׁיל	הָמִשֵׁל
3ms imperfect	יִבְּוֹשׁל	יִנְּישֵׁל	יְמַשֵּׁל	יִמִשֵּׁל	יתמשל	יַבְישִׁיל	יָבְוֹשֵׁל

All stems except qal and nifal prefix the letter -2 to form the participle; in those stems the prefix vowel for the participle is the same as the prefix vowel of the imperfect and preterite.

#### 21.2.3 *Summary*

184

## Forms Without a Prefix

1. A verbal form without a prefix must be *qal* (perfect, imperative, participle, infinitive) or *piel* or *pual* (perfect, imperative, infinitive).

## Forms with a Prefix

- 1. A tri-radical form with a prefixed -3 is either *nifal* perfect or participle, *or* 1cp imperfect or preterite (any stem).
- 2. A tri-radical form with a prefixed -¬¬ is either *hifil*, *hofal*, or *hitpael* perfect, imperative, or infinitive; or *nifal* imperative or infinitive.
- 3. A tri-radical form with a prefixed -\(\text{12}\) is a participle in either *piel*, *pual*, *hitpael*, *hifil*, or *hofal*; or a participle or infinitive construct with prefixed *min* (-\(\text{12}\)).

## Prefix Vowel

- 1. If the prefix is -7 and there is -7 after the second radical, the form is *hifil* perfect.
- 2. If the prefix is הַּהְ and the second radical is doubled, the form is *hitpael* (perfect, imperative, or infinitive).
- 3. If the prefix is -7 the form is hofal (perfect or infinitive).
- 4. *Hifil* is the only stem with a *patah* prefix vowel in imperfect, preterite, imperative, infinitives, and participle (i.e., all conjugations except perfect).
- 5. If the prefix vowel of an imperfect or preterite form is hireq, the form is qal, nifal, or hitpael.

### Doubled Radical

- 1. A tri-tradical form with a doubled second radical must be *piel*, *pual*, or *hitpael* (all conjugations).
- 2. A tri-radical form with a doubled first radical must be *nifal* imperfect, preterite, imperative, or infinitive.
- N.B.: As always, the goal is the ability to "figure out" a verbal form, not to memorize a set of "rules".

21.3 Vocabulary

gather, assemble	קבַץ	.316	sister, female relative	אָחוֹת	.307
burn incense; cause a sacrifice or incense to smoke (D, H)		.317	trust, be confident in/of	בֿמַח	.308
meet, encounter (only as NC)	<b>چر</b> %		burn, consume (Q, D)	בָעַר	.309
happen, occur	קָרָה	.318	walk, step on, tramp; cause to march, tread down, tread [string] a bow (both Q & H)	נָרַךְּ	.310
toward, against, opposite (Q inf. const. + ?)	לְקְר <b>ַאת</b>		like, just like (variant of -¬)	כְּמוֹ	.311
hunger, famine	רָעָב	.319	leader, member of ruling class	נָשִׂיא	.312
burn (oft. specified with שַׁבָּאָשׁ)	קֿרַף	.320	surrounding, [all] around (adv.)	סָב <b>ִי</b> ב	
rise early (H; often in hendiadys: "do X early"); often with בֿבֹק "in the morning"	שַׁכַם	.321	surrounding, [all] around (adv.); בון + סָבִיב	מָסָבִיב	.313
throw, cast, hurl (H)	ۺٙڔٙڐ	.322	close, shut (Q); give into someone's power [hand] (H)	סָגַר	.314
			pillar, column	עַמוּר	.315

#### 21.4 Exercises

After studying the diagnostics of the stems, gloss these clauses, parsing all verbal forms. If a verb's function is not clear due to its stem, consult a lexicon.

Lv 9.13; מצא present (H); הוא piece [of a cut-up carcass]; -> by

ין אֶת־הָעֹלָה הָמְצִיאוּ אֵלָיו לְנְתָחֶיהָ וְאֶת־הָרֹאשׁ וַיָּקְמֵּר עַל־הַמִּוֹבַחֵ:

as "commanded"

1 Ch 14.12; David; אמר אלהיהם ויאמר דויד וישרפו באש: probably functions here מר 2.

1 Kg 15.24; Asa; Jehoshaphat

3. וַיִּשָׁכַּב אָסָא עִם־אֵבֹתַיוּ וַיִּקְבֵר עִם־אֲבֹתִיוֹ בְּעִיר דָּוָד אָבִיוּ וַיִּמְלֹדְ יִהוֹשָׁפָט בִּנוֹ תַּחִתִּיוּ:

Is 22.22; ונתף  $I \ will \ put/place/set \ (< ונתן);$ מפתח key (something showing that the wearer has authority or ability to open & close?); □⊃♥ shoulder; David

4. ונתתי מפתח בית־דוד על־שכמו ופתח ואין סגר וסגר ואין פתח:

Jr 7.15; Ephraim

5. והשלכתי אתכם מעל פני באשר השלכתי את־פל־אחיכם את פל־זרע אפרים:

Isai 36:15; ביד give; ביד in[to] the hand of; Hezekiah; Assyria; the first verb is volitional

6. וִאַל־יַבְטַח אָתְכֵם חָזִקְיָהוּ אֵל־יהוה לֵאמֹר ...לא תנתן העיר הזאת ביד מלך אשור:

Josh 10.6; אל against (של and על often overlap in function); Amorite(s)

. נקבצו אלינו פל-מלכי האמרי ישבי ההר:

1 Sam 28.4; ויבאו they came/went; they camped; Philistines, Shunem, Saul, Gilboa; note the difference in function between the N & Q of קבץ

8. וַיִּקְבְצוּ פְּלִשְׁתִּים וַיָּבֹאוּ וַיַּחֲנוּ בְשׁוּנֵם וַיִּקְבֹּץ שַאוּל אָת־כַּל־יִשְׂרָאָל וַיַּחֲנוּ בַּגּּלְבַעֵּי:

Gn 3.19; the suffix on 12 is 3fs because it refers to עַפַר;אָרָמָה dirt, dust; עַפַר you shall return (2ms Q F < コリツ)

9. פִּי מִפֶּנָה לָקְחְתָּ פִּי־עָפָר אַתָּה וְאֶל־עָפָר תִּשׁוּב:

Is 15.1; לֵילָה || לִיל (oracle; burden; לֵילָה || לֵיל; קר destroy, ruin, devastate (3ms Dp P); Ar (capital(?) city [cf. עיר] of Moab); it is destroyed / undone (3ms N P); 1a is a "title"; 1b-d are clauses

10. מַשָּׂא מוֹאָב כִּי בָּלֵיל שֻׁרַד עָר פי בַּלֵיל שַׁדַר קיר־מוֹאָב וָדִמָה:

1 Kg 2.21; Abishag; Shunamite; Adonijah

11. וַתֹּאמֶר יָתַּן אֶת־אֲבִישַׁג הַשְּׁנַמִּית לַאֲדֹנִיַהוּ אָחִיךּ לִאשָׁה:

2 Chr 18.5; הנלך shall we go; Ramoth-gilead

12. וַיִּקְבֹּץ מֵלֶדְ־יִשִּׂרָאֵל אָת־הַנְּבָאִים אַרְבַּע מֵאוֹת אִישׁ ניאמר אלהם הנלך אל־רמת נלעד למלחמה

Ps 119.35; נתיב path, way

.13 הדריכני בנתיב מצותיך כי־בו חפצתי:

Ps 125.1; Zion; ימוט it/he moves/shall be moved; בשׁי it/he endures/shall endure; these singular verbs are collectives; their subject is the first word 14. הַבַּטְחִים בֵּיהוֹה כָּהַר־צִיוֹן לא־יַמוֹט לעוֹלַם יַשֶׁב:

Ps 31.9; מְרַחֶב wide [i.e., open] place (cf. בחר, be wide)

15. ולא הסגרתני ביד־אויב העמדת במרחב רגלי:

## 21.5 Enrichment: Nominal Formation

The lexicon of Biblical Hebrew has many words that are related to each other, so that knowing a verbal root can help you recognize new words, even when they are quite infrequent (e.g., רְבַּאוֹּה), below). These lists also show that noun formation is not arbitrary in Biblical Hebrew. In English, for example, suffixing "r-" to a verb yields the noun that identifies someone characterized by that activity, such as "write+r" (one who writes), but adding "r-" to the beginning of a word does not change its function, since initial "r-" is not a functional prefix in English.

1. Nouns formed by suffixed ¬¬- are *feminine*, and tend to be abstract:

מלך	reign, rule, be king	מַלְכוּת	royalty, royal authority; kingdom; reign
סכל	be insolent, foolish	סכלות	folly, insolence (7x; all in Qo)
רפא	heal	רפאות	healing (only Pr 3.8)
אַלְמָנָה	widow	אַלְנָוּת	widowhood

2. Nouns can be formed by prefixing -to a root:

ירא	fear, be afraid of	מוֹרָא	fear
ישב	sit, stay; settle, live, dwell	מוֹשֶׁב	dwelling[-place]
ספר	count	מִסְפָּר	number, total
עשה	work, do, make, act	מַעֲשֶׂה	deed, act; thing done,work
צוה	command, order, demand	מִצְנָה	command, order, demand
קנה	purchase, buy; acquire	מִקְנֶה	property, acquisition(s); cattle
קרה	happen, befall; meet	מִקְרֶה	happening, occurrence
ראה	see, observe, look [at]	מַרְאֶה	sight, appearance
שפט	judge	מִשְׁפָּט	judgment; justice; custom

3. Some of these designate the *place* of the activity described by the corresponding verb:

זבח	sacrifice	<b>טוֹ</b> בַת	altar; place of sacrifice
מלך	reign, rule, be king	מַמְלֶּכָה	kingdom; sovereignty, rule, reign, dominion
צפה	watch, guard	מִצְפָּה	watchtower (Mizpah)
קדש	be[come] holy	מִקְדָשׁ	sanctuary; holy place
קום	stand	מָקוֹם	place; standing place
רוּם	be high, exalted	כָּזרוֹם	height
רכב	ride	מֶרְכָּבָה	chariot (cf. בֶּבֶב, chariot, chariotry)
שכב	lie down, sleep	מִשְׁכָּב	bed
שכן	live, dwell	מִשְׁכָּן	living/dwelling place; "tabernacle"

4. Participles can be substantival so frequently that they essentially function as nouns:

ישב	live, dwell, settle, remain	ישב	$inhabitant; citizen \ (Q \ Ptc)$
כהן	be/act as priest	פֿהֵן	priest (Q Ptc)
רגל	go about on foot; spy	מְרַגִּל	spy, scout (D Ptc)
שפט	judge, administer justice	שׁבֵּט	[a] judge (Q Ptc)

5. Nouns "from" *geminate* roots can retain the repeated radical of the root (cf. *dageš forte*):

6. False cognates—words that share the same radicals, but have a different root (i.e., homonyms), as English "Put the money in the bank", "a hole in the river bank", and "The pilot put the plane into a bank"—are usually distinguished by Roman numerals (I, II, etc.) in the lexica; related adjectives, nouns, etc. are identified by the same Roman numeral.

משל ו	<pre>compare(?); use a proverb</pre>	فَيْشِر	proverb, saying; parable
משל II	reign, rule	מֵמְשֵׁלֵת / מֵמְשָׁלָה	rule, dominion, kingdom

# Lesson 22

## GUTTURAL VERBS

Verbal roots that have  $\aleph$ ,  $\sqcap$ ,  $\sqcap$ , or  $\upsigma$  as one of their root consonants belong to a subset of the basic verb called *guttural* verbs. There are five types, identified according to the position of the guttural consonant. Some verbs with  $\upsigma$  also share the characteristics of the guttural verbal roots, since  $\upphi$  does not double. 156

I-guttural (and I-\(\bar{\cap}\))	ם-guttural	עבר	cross over
I- <b>%</b>	<b>ℵ</b> " <b>⊇</b> <sup>157</sup>	אמר	say
II-guttural	ש-guttural	בער	burn
(and II-7)	ע"ר	ברך	bless
III-guttural	ל-guttural	שלח	send
III-X	ל"א	מצא	find

## 22.1 The Basic Differences

Four characteristics of the gutturals (one of which they share with  $\neg$ ) cause the vowels of some forms to differ from those of the basic verb.

- 1.  $\aleph$ ,  $\sqcap$ ,  $\sqcap$ ,  $\sqcap$ ,  $\neg$  do not double (geminate). In forms of the strong verb that have dages forte in a position occupied by a guttural or  $\neg$  (e.g., the middle radical in D, Dp, and Dt), the dages is absent; this non-gemination often causes the preceding vowel to lengthen, because a syllable is open rather than being closed by dages forte.
- 2.  $\aleph$ ,  $\sqcap$ ,  $\sqcap$  are followed by *hatef*-vowels instead of *šewa* (i.e., the half-vowel is *under* the guttural and thus "follows" it in pronunciation).
  - a. I-guttural verbs often have a hatef-vowel after the first radical instead of šewa
  - b. II-guttural roots have *ḥatef*-vowels instead of vocal *šewa* after the second radical (i.e, before vocalic endings)
- 3.  $\pi$ ,  $\pi$ ,  $\pi$  tend to occur with a-vowels, either full vowels or patah furtivum, so that patah may occur where the basic verb (משל) has holem or sere.
- 4. Since \( \mathbb{R} \) does not close a syllable, verbs whose roots end in \( \mathbb{R} \) tend to have long vowels after the second radical. Although \( \pi \) (i.e., without mappiq) does not close a syllable, verbs that end in \( \pi \) are a type of weak root (below); verbs ending in \( \pi \)- are strong, and considered III-guttural.

These characteristics cause most of the differences between guttural verbs and the basic verb. In this table, each pair of examples has the same parsing; the second example is the basic verb.

<sup>156.</sup> This lesson presents a great deal of information about guttural verbal roots; the rules merely demonstrate that the patterns are predictable, regular, and reflect the effect of the gutturals on vocalization.

<sup>157.</sup> The "means that this is to be read as an abbreviation or symbol, not a word. Labels such as  $\aleph$ " $\square$  are read from right to left (pe-'alef).

Guttural Verb	Basic Verb	Parsing	Nature of the Difference	Reason for the Difference
וֵאָבֵק בַּרֵךְ	יפְּושֵׁל בִּושֵׁל	3ms N F 2ms D V	no <i>dageš forte</i> ; <i>long</i> vowels instead of short	Since gutturals don't double, the syllable is open; this also affects roots I/II-¬ in certain stems (below).
יִשְׁבַ <i>וּע</i> יְשֵׁבַּ <i>וּע</i>	יִמְשׁל יְמַשֵּׁל	3ms Q F 3ms D F	a-vowels (esp. $patah$ ) after the second radical	Word-final gutturals tend to be preceded by an $a$ -vowel.
אַמַרְתָּם בַּחֲרוּ	מָשֶׁלְתָּם מָשֶׁלְתָּם	3cp Q P 2mp Q P	<i>ḥatef</i> -vowels instead of vocal <i>šewa</i>	Gutturals have $hatef$ -vowels where the basic verb has vocal $\S{ewa}$
יַעֲכּזּד יַעֲכִזיד	יִמְשׁל יַמְשִׁיל	3ms Q F 3ms H P	hatef-vowels under the first radical instead of silent šewa in forms with prefixes (F, Pr)	Initial guttural that closes the prefix syllable (i.e., where the first radical is followed by silent <i>šewa</i> in the basic verb) is often followed by the <i>hatef</i> -vowel that matches the prefix vowel.
ָּיִחְדַּל <u>ּ</u>	יִנְזְשׁל	3ms Q F	segol as prefix vowel instead of hireq	Initial gutturals, especially $\sqcap$ , may have $segol$ as a prefix vowel where the basic verb has $hireq$ .
ָימָצָא ימָצָא	מָשֵׁלְתִּי יִמָשֵׁל	1cs Q P 3ms Dp F	long vowel after the second radical, no šewa before PGN ending; no dageš in $\sqcap$ of PGN ending	III-N forms generally have a <i>long</i> vowel after the second radical of the verbal root. The n of PGN endings lacks <i>dageš lene</i> since it is "preceded" by a vowel (final n is not considered consonantal).
צָמִית מָצָתִי וַיָּבוֹ	מְשַׁלְתְּ מְשַׁלְתִּי וַיִּמְשׁׁל	2fs Q P 1cs Q P 3ms Q Pr	lack final 🖔	[Silent] $\aleph$ drops out of some III- $\aleph$ forms (usually noted in $Mp$ ; Lesson 29).

## 22.2 I-Guttural Roots

These verbal roots differ from the basic verb wherever the first radical is followed by  $\check{s}ewa$  (qal imperfect and preterite; nifal perfect and participle; all forms of hifil and hofal) or doubled (nifal imperfect, imperative, infinitive construct). The **D**-stems are **not** affected.

1. 2mp and 2fp qal perfect have hatef-patah under the first radical (שמל is for comparison).

מַבַרְתֵּם You served 2mp Q P מַבַרְתֵּם

2. Wherever the basic verb has silent *šewa* after the first radical, guttural roots have a *hatef*-vowel, with the corresponding full vowel under the prefix (משל is for comparison).

הְּנְשִׁיל He enslaved 3ms H P הֶּעֲבִיז אַמשל I [will] seize 1cs Q F אַמשׁל

3. Whenever the initial radical of the basic verb is doubled (*nifal* F, V, NC), the prefix vowel is long (*sere*). Since ¬ does not geminate, this also applies to verbs that are I-¬.

יעוב He/It will be forsaken 3fs N F אַנְשֵׁל You/she will be ruled and she/it will appear 3ms N Pr מחלאה and she/it will appear

## 22.3 *I-*N *Roots*

This sub-set of the I-guttural roots (cf.  $\S 6.2$ ), contains only five verbs (אבר אכל, אבר אבר, אבר אבר, אבר אבר (אבר from other I-guttural verbs (above) only in qal imperfect (Q F) and qal preterite (Q Pr).

## 22.4 II-Guttural Roots

These verbal roots differ from the basic verb wherever the second radical is doubled (all three D-stems), or followed by vocal *šewa* (all forms with vocal PGN sufformatives, in all stems except *hifil*). The forms of II-guttural verbs are not affected in *hifil*.

- 1. The D-stems follow one of two patterns:
  - a. In some II-guttural roots the vowel after the first radical is *long* (*qames* or *sere* in *piel*, *hitpael*; *holem* in *pual*), since that syllable is open.

בַּרַךְּ	He blessed	3ms D P	בושל
בּרַךְ	He was blessed	3ms Dp P	מָשַׁל
מברד	Blessed	ms Dp Ptc	בומשל

b. Other II-guttural roots look just like the basic verb, but without *dageš forte*, so that the vowel after the first radical is *hireq* or *patah* (*piel*, *hitpael*) or *qibbus* (*pual*). <sup>158</sup>

בִתֵר	$He\ chose$	3 ms D P	מִשֵּׁל
נבחר	We will be chosen	1cp Dp F	נמשל

2. With vocalic PGN suffixes (ז-, זְ-, יִ -), these roots have a *hatef*-vowel after the second radical instead of vocal *šewa* (all stems):

נָאַלוּ	They redeemed.	3cp $Q$ $P$	בָזשׁלו
בַתרוּ	Choose!	$2mp \; Q \; V$	בושלו
הנאלו	Redeem yourselves!	2mp N V	המשלו

#### 22.5 III-Guttural Roots (III-ה/ע"/ only)

These verbal roots differ from the basic verb mainly by having patah after the second radical, or patah furtivum after its vowel. Mappiq in the final  $\exists$  of these roots means that the  $\exists$  is a consonant, not a vowel letter (as it is in roots III- $\exists$ ; below).

1. If a form has no ending or suffix, the vowel after the second radical is *patah*, except in H (which will, nonetheless, have *patah furtivum*):

יִבְרַת	He flees	3 ms Q F	יִבְּוֹשׁׁל
יַשְׁכִּזִיעַ	He causes to hear	3 ms H F	יַבְּושִׁיל
וַיִּשְׁמַע	and he heard	$3\mathrm{ms}\;\mathrm{Q}\;\mathrm{Pr}$	רַיִּבְּושׁל
וַיַשְׁכִּזִּיעַ	and he caused to hear	3 ms H Pr	וַיַבְּושִיל

2. If the vowel after the second radical is written with a vowel letter, *patah furtivum* is added (see also the last example in #1, above):

שָׁמוּנַע	Heard		ms Qp Ptc	בָזשוּל
ישמיע	He will cause	to hear	3ms H F	ימשיל

3. 2fs P (all stems) has patah after the third radical instead of silent šewa:

שָׁבַּוֹעַת	You heard	$2\mathrm{fs}~\mathrm{Q}~\mathrm{P}$	מָשֵלִת
השמעת	You were caused to hear	2fs Hp P	המשלת

158. This is called "virtual doubling" or "gemination", because the Masoretes pointed the word with a short vowel (since the syllable would have been closed if the radical had been doubled)—the term is confusing, since nothing is in fact doubled.

#### 22.6 III-X Roots

These forms differ from the basic verb because  $\aleph$  cannot close a syllable; at the end of a syllable it becomes silent and the preceding vowel is long, usually *qames* or *sere*. Forms with vocalic endings (1, 7, 7, 7, 7), where  $\aleph$  begins the final syllable, are like the basic verb.

1. The vowel after the second radical is long, and the PGN ending (¬) does not have *dageš lene*, because the N is silent (and therefore ignored in pronunciation).

Silent א may even be missing (the verbal root is צמא; see table, §22.1):

2. With the ending בה (2/3fp F, Pr, V), the vowel after the second radical is segol (all stems):

## 22.7 Common Guttural Roots

This table lists all guttural roots with pointing that is affected by the presence of a guttural or  $\neg$  that occur more than two hundred times in Biblical Hebrew, listed by type. Verbs are listed according to the type of weakness that actually occurs (e.g., "Fear", does not occur in the D-stems, and so is listed as III- $\aleph$ , but not as II- $\lnot$ ;  $\lnot$ Cescend, go down", does not occur in the D-stems, and so is not listed).

I-%		I-guttural (not I-%)	
אמר	say, speak (> 5000x)	עשה	do, make; act [perform a deed] (2573x)
אכל	eat, devour, consume (795x)	ראה	see (1294x)
אהב	love (205x)	עלה	go up, ascend (879x)
III-gut	tural	עבר	$cross/pass\ over/through/by\ (539x)$
שמע	hear, listen [to]; obey (1136x)	עמד	stand; stop~(519x)
ידע	know,understand;notice,recognize(924x)	ענה	answer; testify (314x)
לקח	take, get, acquire (964x)	עבד	serve, be servant to (289x)
שלח	send [away], let go; stretch out, reach, extend (839x)	חזק	be[come] strong (Q); seize, grab; hold (H) (288x)
ישע	$save, deliver, triumph\ (205x)$	חיה	live, be alive (281x)
III-×		חמא	$sin, miss [a \ target] (237x)$
בוא	come, go~[in], enter~(2530x)	אסף	gather, collect~(203x)
יצא	go out, leave, exit (1055x)	עזב	leave,for sake,abandon~(212x)
קרא	call; name; invite; read (730x)	II-gutt	cural (or 7)
נשא	lift up, carry, bear; forgive (651x)	ברך	bless, worship $(D)$ $(328x)$
これを	find, discover (451x)	,	
ירא	fear, be afraid $[of](377x)$		
מלא	be[come] full (250x)		
חמא	$sin,  miss  [a \; target]  (237x)$		

## $22.8\ Concepts$

doubling	I-guttural	II-guttural	III-guttural	mappiq
gemination	<b>D</b> -gutteral	リ-guttural	ら-guttural	"virtual doubling"
		22.9 Vocabu	lary	

south, Negev	<u>پُ</u> پد	.332	length	אֹכֶךְ	.323
skin, leather	עוֹר	.333	turn, overturn, destroy	רָפַּךְ	.324
cloud(s)	עָנָן	.334	animal(s) [coll.], living thing	חַיָּה	.325
footstep; time (i.e., once, thrice)	פַֿעַם	.335	wounded, slain, dead (adj.)	חַלָּל	.326
twice (dual)	פַּעֲנֵיים		male donkey/ass	קֲמוֹר	.327
rest, sabbath	הַבָּת	.336	on account of, for the sake of (prp.); because [of] (cj.)	ַ <u>ֿי</u> ַעַן	.328
forget	הַבָּת	.337	vineyard	בֶּׁרֶם	.329
regularly, continually (adv.) <sup>159</sup>	7112	.338	sell	מָכַר	.330
regularly, continually (auv.)	הָנִיד		sight, appearance (cf. האה)	מַרְאֶה	.331

## 22.10 Exercises

After studying the characteristics of the guttural verbs, *gloss* these clauses, *parsing* the verbs.

Jg 8.18; אֵיפֿה <i>Where?</i>	אֵיפֹה הָאֲנָשִׁים אֲשֶׁר הֲרַנְּתֶּם	.1
Gn 37.5; מל dream; Joseph	וַיּחֲלם יוֹמֵף חֲלוֹם	.2
Joel 3.4; יֶבתַ moon	הַשֶּׁמֶשׁ יֵהָפֵּךְ לְחֹשֶׁךְ וְהַיָּרֵחַ לְרָם	.3
Gn 41.56; אוד sieze, be strong	נַיֶּחֶזַק הָרָעָב בְּאֶבֶץ מִצְרָיִם:	.4
2 Ch 20.20; צל succeed, prosper; Judah, Jerusalem	וַיּאמֶר שְׁמָעוּנִי יְהוּדָה וְיֹשְׁבֵי יְרוּשָׁלַם הַאֲמִינוּ בַּיהוָה אֱלֹהֵיכֶם וְתֵאָמֵנוּ הַאֲמִינוּ בִנְבִיאָיו וְהַצְּלִיחוּ:	.5
Josh 1.2; DIP stand, rise (2ms Q V; this form often introduces another imperative); Jordan	וְעַתָּה קוּם עֲבֹר אֶת־הַיַּרְהֵן הַזֶּה אַתָּה וְכָל־הָעָם הַזֶּה אֶל־הָאָרֶץ אֲשֶׁר אָנֹכִי נֹתֵן לָהֶם לִבְנֵי יִשְׂרָאֵל:	.6
${\rm Ps}$ 38.22 (הוה and אֱלֹהֵי are vocative; each line is a clause)	אַל־תַעַזְבֵנִי יְהוָה אֱלֹהֵי אַל־תִּרְחַק מִפֶּנִי:	.7
Ps 143.8a, b $\beta$ (in reading poetry, "b $\beta$ " refers to the second half (" $\beta$ ") of the second poetic line ("b"))	הַשְּׁמִיעֵנִי בַבּּקֶּר תַסְהֶּךְ פִּי־בְּךְ בָטָחְתִּי פִּי־אֵלֶיךְ נָשָּׂאתִי נַפְּשִׁי:	.8
Lv 26.38 (each line is a clause)	וַאֶבַדְתֶּם בַּגּוֹיִם וְאָכְלָה אֶתְכֶם אֶרֶץ אֹיְבֵיכֶם:	.9
Ex 6.6	לָכֵן אֱמֹר לִבְנִי־יִשְׂרָאֵל אֲנִי יְהוָה	.10

<sup>159.</sup> In a construct chain, עֹלֶה הָּמִיר refers to something repeated, regular, or perpetual (עֹלֶה הָמִיר, perpetual of fering).

Gn 3.2; שַׁרְטָ snake; ןּן garden	וַתֹּאמֶר הָאִשָּׁה אֶל־הַנָּחָשׁ מִפְּרִי עֵץ־הַנָּן נֹאכֵל:	.11
Ps 129.8; בְּרָכָה blessing	וְלֹא אָמְרוּ הָעֹבְרִים בִּרְכַּת־יְהוָה אֲלֵיכֶם בַּרַכְנוּ אֶתְכֶם בְּשֵׁם יְהוָה:	.12
Ex 32.30; אַטְּה sin (v.); הַּטְּאָה sin (n.), more commonly אַטְּה; the second line contains the quotation; Moses	וַיֹּאמֶר מֹשֶׁה אֶל־הָעָם אַתֶּם חֲטָאתֶם חֲטָאָה נְדֹלָה	.13
Pr 15.9; חוֹעֵבֶה abomination; each line is a clause	תּוֹעֲבַת יְהנָה הֶהֶךְ רָשָׁע וּמְרַהֵּף צְרָקָה יֶאֱהָב:	.14
Jr 22.21	פִּי לֹא־שָׁמַעַתְ בְּקוֹלִי:	.15
Gn 27.34; צעק cry out [for help] ; אָנֶקְה cry (n.); אָבי (adj.); אָבי is vocative; Esau	פִּשְׁמֹעַ עֵשָּׁו אֶת־דְּבְרֵי אָבִיו וַיִּצְעַק צְעָקָה נְּדֹלָה וּמָרָה עַד־מְאֹד וַיֹּאמֶר לְאָבִיו בָּרֶכֵנִי וַם־אָנִי אָבִי:	.16
1 Kgs 3.3; הלך by walking (Q NC < לֶלֶכֶּח + high place, cultic center; Solomon, David	וַיָּאֶהַב שְׁלֹמֹה אֶת־יְהוָה לָלֶכֶת בְּחֻקּוֹת דָּוִד אָבִיו רַק בַּבָּמוֹת הוּא מְזַבֵּח וּמַקְמִיר:	.17
Jr 17.14; ក <b>្</b> កុក្ក <i>praise</i> (n.)	רְפָאֵנִי יְהוָה וְאֵרָפֵא כִּי תְהִלֶּתִי אָתָה:	.18
Ex 12.46; בּשֶׁבֶּ <i>י bone</i> ; this is from the instructions about the Passover	בְּבַיִת אֶחֶד וֵאָכֵל וְעֶצֶם לֹא תִשְּׁבְּרוּ־בוֹ:	.19
Mi~3.4; זעק $cry~out~[for~help]; וענה he~will$ answer $(3ms~Q~F < ענה)$	אָז יִזְעֲקוּ אֶל־יְהוָה וְלֹא יַעֲנֶה אוֹתָם וְיַסְתֵּר פָּנָיו מֵהֶם בָּעֵת הַהִיא	.20
2 Kg 24.2; לְּדְרוֹיִ band, troop; multiple national/ethnic names	נְיְשַׁלַּח יְהנָה בּוֹ אֶת־נְּדוּדֵי כַשְּׂדִים וְאֶת־נְּדוּדֵי אֲכָם וְאֵת נְּדוּדֵי מוֹאָב וְאֵת נְּדוּדֵי בְנֵי־עַמוֹן נִיְשַׁלְּחֵם בִּיהוּדָה לְהַאֶּבִידוֹ כִּדְבַר יְהנָה אֲשֶׁר דִּבֶּר בְּיֵד עֲבָדָיו הַנְּבִיאִים:	.21
Dt 7.24a	וְנָתַן מַלְבֵיהֶם בְּיָדֶךְ וְהַאֲבַרְתָּ אֶת־שְׁמָם מִתַּחַת הַשָּׁמָיִם	.22

## 22.11 Enrichment: Vocabulary

A common standard for determining "fluency" in a language is a threshold vocabulary of about 1000 words. This seems to be the point at which most people can begin to communicate with native speakers with some degree of comfort. There are at least two effective ways to approach this goal; many students find that they work well in tandem.

- 1. Memorize *more vocabulary*, using, for example, Mitchel (see Bibliography), which allows you to learn glosses for words that occur in descending frequency in Biblical Hebrew. If you are learning new words *and* reading the text, you will find that the two often reinforce each other, as when you encounter a newly memorized word (or a closely related form) in the passage that you are reading.
- 2. Learn words as they occur in whatever text you are reading. For example, since fifty of the fifty-two occurrences of plank are in the book of Exodus (describing the Tabernacle), there is not much sense in learning to gloss this word unless you plan to read Exodus. But if you are going to read Exodus, then taking time to learn this word will be worth your while.

Continuing to strengthen your grasp of vocabulary (through memorization), and to see how it functions in a variety of contexts (through reading) will increase your ability to both read and understand the text.

# Lesson 23

## Basic Tools

In addition to the Hebrew Bible itself, there are many tools designed to help you understand the biblical text. *Lexical aids* suggest glosses (lexicons and word lists), or discuss the use, distribution, and broader function of individual words (theological dictionaries and wordbooks). There are also *grammatical aids* (e.g., reference grammars), and guides to *textual criticism*, the *masora*, and other technical aspects of the biblical text. Most of these are discussed briefly in Appendix F (below). This Lesson focuses on the text of BHS and the major lexical tools.

## 23.1 Hebrew Bible

### 23.1.1 Biblia Hebraica Stuttgartensia (BHS)

Hebrew.

Since its completion, BHS has been the basis for nearly every Bible translation, Hebrew-based commentary, and reference work on Biblical Hebrew, whether in print and or electronic. *Biblia Hebraica Stuttgartensia* (BHS), named for its place of publication, is the fourth "scholarly" edition of the Hebrew text. It began to appear in 1967 and was complete ten years later; several corrected versions have appeared since then. A fifth edition, to be known as *Biblia Hebraica Quinta* (5th) is now being released (2010).

Prolegomena III
Foreword (in German, English, French, Spanish, Latin)
Sigla et Compendia Apparatum (List of Signs & Abbreviations)
I. Apparatus criticus (The [Text-] Critical Apparatus)
An alphabetical list of abbreviations used in the textual apparatus (at the bottom of each page of the biblical text), with the documents to which they refer.
Abbreviations
II. Apparatus masorae (The Masoretic Apparatus)
Index Siglorum et Abbreviationum Masorae Parvae (Index of Signs & Abbreviations of the Masora Parva)

#### 

The order of the books differs slightly from that found in English Bibles, because they follow the general order of the Septuagint (pre-Christian, Greek translation of the Hebrew text), rather than the Hebrew Bible:

- > Ruth, Lamentations, Daniel, Esther, Ezra-Nehemiah, & Chronicles are among the Writings, rather than the historical and prophetic books.
- > Samuel, Kings, Ezra-Nehemiah, & Chronicles are each a single book; there is no new title page for the second "book", although the second "half" begins again with chapter 1.
- > Because the Latin titles are used, some will not look familiar (e.g., *Regum* = Kings, *Threni* = Lamentations).
- > Although BHS claims to reproduce the text of the codex, the book of Chronicles precedes Psalms in the codex, rather than concluding the Bible, as it does in BHS.

## **Text Pages**

The name of the biblical book is listed at the top of each page (Hebrew on the right page, Latin on the left). Page numbers are on the upper inside corners; chapter/verse references on the upper outside corners.

There are four blocks of material on each page. In the center of each page is the biblical text itself. This reproduces the text of Codex Leningrad, which is considered the oldest representative of the best masoretic scribal tradition, manuscripts copied and corrected by the family of Ben Asher. This text therefore represents a single manuscript, and is therefore a single witness to the biblical text (much as Alexandrinus or Vaticanus is to the text of the GNT). The UBS and Nestle-Aland Greek New Testaments contain an *eclectic* text that represents a committee's conclusions about the best reading for each verse, based on a comparison of many manuscripts, so that there is probably no single manuscript of the Greek NT with exactly the same text as the UBS/Nestle-Aland NT. *BHS* presents a single manuscript, and is thus no different in principle from a Greek NT that reproduces the text of only one manuscript, such as B (Codex Vaticanus).

In the outside margin are masoretic notes—masora parva [mp] or masora marginalis—which contains the Masoretes' comments on anything that they thought worthy of note, often unusual or rare forms. Written in Hebrew and Aramaic, they refer to the words in the text with small circles over them. We will discuss some of these, and how to read them.

At the bottom of each page are two sets of footnotes. The first set, consisting of raised numbers followed by "Mm" and a number, refer you to Weil (1971) for further information about some of the notes in mp. The second set of footnotes records whatever variants the editor of that biblical book thought worthy of notice, along with suggested alternate readings that are unsupported by manuscript evidence.

Each verse is preceded by its number. In *prose* passages, the verse number is repeated on the *inner* margin of the line on which the verse begins (but not on the left page if the verse begins at the right margin). In *poetry*, most verses begin at the right margin of the page. There are many differences in verse numbering between the Hebrew and English texts, and quite a few differences in chapter divisions. You need to know which system a commentary or reference work is using, so that you can be sure that you are looking at the verse that the reference work is discussing.

#### Some Marks in the Text

D/D

: sof pasûq, "end of pasûq", marks the end of nearly every "verse", not the end of a sentence. The final masora (at the end of each biblical book) lists the number of pasûqîm in the book

In the inner margin large samek headed by a rotated qames marks the beginning of a seder, a system of indicating the weekly reading in the synagogues. Each is numbered by a small letter with a superscript dot under the samek. The final masora for each book also lists the total number of  $s^edar\hat{\imath}m$  in that book (except the Minor Prophets, which the rabbis considered one book).

accents Nearly every biblical word is marked with an accent that shows which syllable is accented, how the word should be sung (cantillated), and how closely it is related to the following word. Your copy of *BHS* should include a card marked *Tabula Accentum* that lists disjunctive and conjunctive accents from strongest to weakest. There are two lists because the accents have different musical value in Psalms, Job, and Proverbs (*Accentus poëtici*). See Lesson 27 and HBI §4.

## 23.1.1 Biblia Hebraica Quinta (BHQ)

This newest edition of *Biblia Hebraica* began to appear in 2004; it will eventually comprise two volumes, the first a biblical text much like BHS, and intended to replace it. The main differences between BHQ and BHS are the inclusion of the text of the *Masorah finalis* at the foot of the biblical text on each page, the *Masorah parva | marginalis* as it stands in Codex Leningradensis (i.e., not as corrected and expanded by Weil for BHS), a much more full textual apparatus that includes abbreviated explanations of the reason for each textual variant. You will also immediately notice the use of English rather than Latin (e.g., titles of books).

The second volume of BHQ will include a text-critical introduction to each biblical book (primarily a descriptive list of the witnesses used in compiling the apparatus), commentaries on textual variants and the *Masorah parva*, and a translation of the *Masorah magna*. These materials will be part of each fascicle as it is published; when the project is complete, the materials will be divided to create the two-volume set.

Since most of the material that describes BHS (above) also applies to BHQ, this section notes only some of the differences.

#### General Introduction (English, German, Spanish)

The main purpose of this section is to explain the differences between BHQ and BHS (i.e., what justifies the enormous investment of time, effort, and money), and especially to explain the critical apparatus of BHQ. Since the textual apparatus is the reason for this new edition, this is the most extensive section of the Introduction, and describes "The Selection of Cases and Inclusion Witnesses", "The Evaluation of the Evidence", "The Structure and Presentation of Cases", "The Layout of a Page", and so forth.

Following the general introduction are two figures: a "Sample of an Apparatus Entry Illustrating the Presentation of the Text Critical Cases" and a "Sample Page Illustrating the Features of the Layout".

## Sigla, Symbols and Abbreviations

Sigla for Textual Witnesses (alphabetical list of abbreviations used in the textual apparatus, with the documents to which they refer).

Symbols Used in the Apparatus.

Abbreviations (alphabetical list of abbreviated English terms used in the textual apparatus).

#### Definitions and Abbreviations for the Terms Used to Characterize Readings

The Typology Underlying the Characterizations (a "characterization" is the editor's explanation of the reason for a textual variant), followed by an "Index by Type of Characterization" and an "Alphabetical List of the Characterizations and Their Definitions".

Glossary of Common Terms in the Masorah Parva (Index of Signs & Abbreviations of the Masora Parva). An alphabetical list of the abbreviations in the margins of BHQ.

Table of Accents

Accents for the Twenty-One Prose Books

Accents for the Three Poetic Books (Psalms, Job, Proverbs)

# **Text Pages**

The pages of the biblical text are similar to those of BHS. There are four blocks of material on each page.

In the center of each page is the *biblical text* itself—the "text block", which reproduces the text of Codex Leningrad, as in BHS.

In the outside margin the Masora parva [mp] or Masora marginalis, is again much as in BHS.

At the bottom of each page are two sets of footnotes. The first set, consisting of unpointed text, is the *Masora magna*, reproduced from Codex L, with the addition of chapter-and-verse numbers.

The second set of footnotes records those textual variants that the editor of that particular portion of the Bible thought worthy of notice, along with a suggested reason for each variant.

The name of the biblical book is listed at the top of each page (Hebrew on the right page, English on the left).

#### 23.2 Lexica

As the term is commonly used today, "lexicon" refers to a bi-lingual dictionary that offers a set of glosses to render words from one language into another. As noted above (Lesson 2), however, these are *glosses*, not definitions. For discussions of a word's function within the language as a whole, it is necessary to turn to a theological wordbook or dictionary, which usually discusses each word's frequency, patterns of occurrence, and suggests nuances of function, as well as its relationship to any synonyms and antonyms.

#### 23.2.1 Lexicons

**BDB** 

Brown, Francis, S.R. Driver, & Charles A. Briggs. 1907. A Hebrew and English Lexicon of the Old Testament with an appendix containing the Biblical Aramaic. Oxford: Clarendon Press.

Words are grouped according to putative root (e.g., nouns, adjectives, and prepositions follow the verbal root from which they supposedly developed; so-called "denominative" verbs follow the noun which was their "source"). The list of abbreviations is helpful; the list of sigla—"signs" (p. xix)—is crucial. In addition to its eighteenth-century linguistics, major twentieth-century archaeological and epigraphic finds were not available to the editors. [See the appendix on BDB.]

HALOT Köhler, L., and W. Baumgartner, eds. 2001. *Hebrew and English Lexicon of the Old Testament*. Study Edition. 2 vols. Leiden: E.J. Brill, 2000.

The most complete modern lexicon of Biblical Hebrew. It generally follows the same classical approach as BDB, except that words are listed alphabetically rather than by root. [Holladay (below) contains the English portion of an earlier German-English edition, without the etymological and cognate information, and fewer references.] The third edition contains a plethora of bibliographic references, supplemented by an extensive bibliography at the end of the second volume.

DCH Clines, David J.A., et al., eds. Dictionary of Classical Hebrew. Vols. 1 - . Sheffield: University of Sheffield, 1991.

Projected to fill ten volumes, DCH covers all Hebrew (Biblical Hebrew, seals, inscriptions, Ecclesiasticus, DSS) except rabbinic Hebrew. All words, including proper names, are listed alphabetically by actual spelling, which makes nouns and adjectives much easier to find. It includes no etymological or other cognate information, even when the suggested gloss depends on a cognate. It is essentially an analytical concordance, which lists, for example, every subject, object, and preposition with which every verb occurs, as well as synonyms and antonyms. This is unique to DCH; a computerized database should yield similar results.

HOLLADAY Holladay, W.L. 1971 A Concise Hebrew and Aramaic Lexicon of the OT. Grand Rapids: Eerdmans.

An abridgement of an earlier edition of KBL (above), Holladay is more current than BDB (i.e., cognate and extra-biblical evidence), but does not have nearly as much information about usage, occurrences, collocations, etc. as BDB, DCH, or KBL. Words are listed alphabetically, rather than grouped by root, and so are easier to find than in BDB. Popular because it is easy to use, but diligent students will outgrow its resources fairly rapidly.

TDOT Botterweck, G.J., and H. Ringgren 1974 - *Theological Dictionary of the OT*. Vols. 1 - . Grand Rapids: Eerdmans.

A translation into English of a massive German work, appearing at the rate of one volume every 2-3 years. Copious information on etymology, usage, context, discussions of function, related terms, etc.

NIDOTTE van Gemeren, Willem, ed. 1997 *The New International Dictionary of OT Theology & Exegesis*. 5 vols. Grand Rapids: Zondervan.

Detailed studies of nearly every word (even words occurring only one or two times), essays on theological topics (e.g., "Theology of Retribution"), and an essay on the theology of every biblical book (e.g., "Theology of Samuel"). First volume includes essays on exegesis and theology (but not on the language itself).

TWOT Harris, R.L., G.L. Archer Jr., and B.K. Waltke, eds. 1980 *Theological Wordbook of the OT*. 2 vols. Chicago: Moody.

A basic tool with brief essays. A handy quick reference with more semantic information than a lexicon, but much less than either TDOT or NIDOTTE.

## 23.3 The challenges of Lexicons

If you don't find what you are looking for in a few minutes, then you are looking in the wrong place, or have misidentified the form. Skip it and come back later, or ask your teacher (bring the lexicon for reference). Difficulty often arises from:

- 1. Confusing letters that look alike (especially  $\pi$  and  $\pi$ ,  $\psi$  and  $\psi$ );
- 2. Confusing letters that sound alike (especially \* and \*) when you say the word to yourself as you look for it;
- 3. Looking for a word that is written defectively (i.e., without a vowel letter) in your passage, but is listed in its "full" spelling in the lexicon (i.e., with the vowel letter);
- 4. Looking in the Aramaic section for a Hebrew word (especially words at the end of the alphabet, since the Aramaic section usually follows the listings for Hebrew);
- 5. Looking under the wrong "root" (for lexica arranged by "root").
- 6. Having the wrong parsing.

#### 23.4 Vocabulary

$bone; essence \ (i.e., the \ inmost \ part)$	עָּצֶם	.347	cult center (trad., "high place")	چېت	.339
dust, dirt, soil	עָפָּר	.348	redeem, purchase as a kinsman- redeemer; redeemer (Q Ptc.)	נָאַל נָאַל	.340
fruit; descendants, offspring	פַּרִי	.349	straight, upright; honest (adj.)	יַשָּׁרָ	.341
chariot(s); chariot force	רֶׁכֶּב	.350	put on, clothe (oneself); wear	לָבֵשׁ	.342
who, which, what (with dageš forte in the following consonant); = ¬พู้ผู้	-ڛۣ۬	.351	tongue, language	לָשׁוֹן	.343
pour [out]; shed [blood]	שָׁפַּךְ	.352	reject, refuse	מָאַס	.344
lie, falsehood; deception	שָׁקר	.353	kingdom, realm; kingship, dominion, royal power/authority	מַמְלֶּכָה מַלְכּוּת	.345
abomination (something horrific)	תוֹעֵבָה	.354	[permanent] river; both בּנָּהָר בַּנְּרוֹל cefer to Euphrates (rarely as בְּרַתְּ	נָהָר	.346

#### 23.5 Exercises: The Hebrew Bible

#### 1. Fill in the information missing from the following chart (not all biblical books are included):

Hebrew Title	Gloss the Hebrew Title	Latin Title (BHS)	English Title (BHQ)	Page No.
בראשית				1
ויקרא	And he called	Leviticus		
שמואל			Samuel	
		Reges		
ירמיה				
		Micha		
תהלים	Praises			1087
משלי				
שיר השירים		Canticum		
איכה				
דברי הימים				

2. Gloss these clauses, parsing the verbal forms, and using the lexicon where necessary.

Ps 19.10

Ho 8.1; the context suggests that עבר (cross over/through) signifies a trespass or transgression; שַשַּׁבּע revolt, rebel, transgress

Jr 51.62; לְבִלְתִּי הֱיוֹת so that there would not be; שְׁנְינָת used here as שְׁנְינָת desolation, devastation

Jos 24.9; קלל (קום) he rose (<קום); קלל curse; belittle; Balak, Zippor, Moab, Balaam, Beor

1 Kgs 2.42; Shimei

Gn 42.4; Benjamin, Joseph, Jacob; לְּסוֹן trouble, disaster

Lv 1.5; מוש slaughter, kill; און sprinkle; Aaron; since this is a set of instructions, the main verb form ("backbone") is weqatal (waw+perfect)

Jr 36.4; מְנְלֶּלְ scroll ("something rolled up" < גולל); Jeremiah, Baruch, Neraiah

- בּ יִרְאַת יְהוָה שְהוֹרָה עוֹמֶדֶת לְעַד a מִשְׁפָּטִי־יָהוָה אָמֵת צָּדְקוּ יַחְדֵּו:
  - עברו בריתי ועל חורתי פַשעו: b.
- הָנְה אַתְּה דִבַּרְתָּ אֶל־הַמָּקוֹם הַזֶּה לְהַכְרִיתוֹ לְבִלְתִּי הֱיוֹת־בּוֹ יוֹשֵׁב לְמַאָּדֵם וְעַד־בְּהַמַה כִּי־שַׁמְמוֹת עוֹלַם תַּהְיָה:
- d. וַיָּקֶם בָּלָק בֶּן־צִפּוֹר מֶלֶךְ מוֹאָב וַיִּלְחֶם בְּיִשְׂרָאֵל וַיִּשְׁלַח וַיִּקְרָא לְבִלְעָם בֵּן־בִּעוֹר לְקַלֵּל אָתְכֵם:
  - פּ וַיִּשְׁלַח הַפֶּזֶלֶךְ וַיִּקְרָא לְשִׁמְעִי וַיּאכֶזר אֵלָיו. e הַלוֹא הִשְּׁבַּעִתִּיךְ בַיִהוָה
  - יוֹפֶף לֹא־שָׁלַח יַעֲקֹב אֶת־אֶחָיוּ f וְאֵת־בִּנְיָמִין אֲחִי יוֹפֵף לֹא־שָׁלַח יַעֲקֹב אֶת־אֶחָיוּ כִּי אָמַר פֵּן־יִקרָאָנּוּ אָסוֹן:
    - שַּחַט אֶת־בֶּן הַבָּקָר לִפְנֵי יְהוָה וְהַקְרִיבוּ בְּנֵי אֲהַרֹן הַכּּהֲנִים אֶת־הַהָּם וְזָרְקוּ אֶת־הַהָּם עַל־הַמִּוְבַּחַ סביב אשר־פּתח אהל מועד:
  - h. וַיִּקְרָא יִרְמְיָהוּ אֶת־בָּרוּךְ בֶּן־גִּרִיָּה וַיִּכְתֹּב בָּרוּךְ מִפִּי יִרְמְיָהוּ אֵת כָּל־דִּבְרֵי יְהוָה אֵשֶׁר־דָּבֶּר אֵלִיו עַל־מְגִלַת־סֵפֶּר:

Nu 27.1 ... 2; Zelophehad, Moses

1 Kgs 15.7; Abijam; Jeroboam; Judah

י וַתַּקַרַבְנָה בְּנוֹת צָלַפְחַד ... וַתַּעֲמֹדְנָה לְפַנֵי מֹשֵׁה ..

יוֶתֶר דִּבְרֵי אֲבִיָּם וְכָל־אֲשֶׁר עָשָׂה הֱלוֹא־הֵם כְּתוּבִים עַל־סֵפֶּר דִּבְרֵי הַיָּמִים לְמַלְכֵי יְהוּדָה וּמִלְחַמָּה הַוְתָה בֵּין אֲבִיָּם וּבֵין יַרָבְעַם:

## 23.6 Enrichment: Using the Lexicon

Lexicons list *glosses*, not definitions, meanings, or descriptions. They therefore rarely give more or less information than a mere word-list *when it comes to exegesis*; their great benefit is the topical or functional arrangement of the occurrences of the word(s), as well as identifying collocations in which they occur, such as a particular combination of a verbal root with certain subjects or prepositions.

The glosses suggested for the various stems often assume that, for example, the hifil is the causative of the qal, or that the function of any stem in which a verb occurs is somehow related to its function in qal. This is often (but not always) true, and should never be assumed. Since lexica offer glosses instead of definitions, other tools, such as theological dictionaries and wordbooks, are often more helpful than a lexicon when determining the range of a word's function, and where within that range its use in a given passage lies.

The lexica will suggest this if the listing is exhaustive, by assigning each lemma to either a gloss or functional category. You will then need to examine the other passages listed under that gloss or function to be sure that they are related to passage that you are studying.

As an example, consider the verbal root \$\frac{1}{2}\$, glossed as kneel (Q) or bless (D). Many contemporary translations of the Bible render the piel as "bless" when its object is human, but "praise" when the object is divine. Ps 103.1, for example, has traditionally been rendered as "Bless the Lord, O my soul" (KJV, NAS, ESV), but many contemporary translations read "Praise the Lord, O my soul", apparently to avoid implying that anyone can somehow do something that will benefit Yhwh.

HALOT suggests that the function of as subject), or "declare God to be the source of special power = bless" (with a human subject and a divine object) (HALOT, I:160). Discovering the word's function requires searching the biblical text, looking for patterns of usage, and, perhaps asking whether or not "bless" (in this case) is still the best basic gloss for this verbal root, especially given our cultural understanding of the word "bless".

A question that often concerns students is how to determine the precise "meaning" of a given word—why the author chose this word for this point in the text. This question is not always helpful.

The first danger in asking this question is that it assigns greater precision to the biblical authors than we are willing to accept ourselves. When someone asks us what we meant by a particular word, we are usually quite willling to list two or three synonyms (based on our internal "thesaurus"), rather than replying with the kind of definition found in a dictionary. Only when the word is a so-called technical term, such as might be used within a particular field of study (e.g., "synecdoche" (poetry), "synthetic compound" (organic chemistry)), might we resort to a dictionary-like explanation. Their question might also help us realize that we had chosen the "wrong" word for our hearer(s) (we assumed that they would understand it), or for the occasion (perhaps we used a highly formal word in an informal setting), or for some other reason.

Since they were human beings, using a human language to communicate with other people, we can assume that the biblical authors also used words "as they thought", that is, without necessarily worrying about whether or not it was the "precise" term. Furthermore, there are many constraints upon an author's choice of terms, some of which we can [sometimes] determine, most of which we cannot. In attempting to discern the significance of a particular choice, therefore, we need to be aware of these constraints—or at least to realize *that* the author was constrained—before trying to assess or assign any special meaning or function to a particular word. What are some of those constraints?

1. The immediate *context* is the most obvious constraint. A word must fit its linguistic environment, contribute to the function of the overall text, and generally "make sense" to its hearers or readers. It is in this sense that we may, for example, find ourselves "stuck" for "just the right word" when writing a letter, paper, or sermon.

2. A less obvious constraint is that the author must *know* the word (syntagm, etc.) in order to use it, and would have known its *connotative* "load"—socially emotive associations that are lost to us. This load may privilege or neutralize a particular linguistic expression (lexical choice, morphosyntactic choice, etc.) for the author *and* for that context, in light of his purpose(s) for writing, his own background and his assumptions about his hearers. Further, since connotation is both personal and contextual, as well as societal, we must be extremely cautious about extrapolating the author's motivation by merely studying its occurrences in Biblical Hebrew. This is far more important than the "root" or "basic" meaning of a word, which (cf. Lesson 2) is illusory.

None of this is intended to make us despair, but merely to caution us against over-reading the biblical text, seeking out "hidden treasures" of meaning. The languages in which the Bible was written were ordinary, working languages, spoken, written, and read by ordinary people. They are not secret or hidden "codes" which we need to decipher, but stories, poems, and sermons (and genealogies, and …) written for us to read and enjoy, and to profit from reading them.

Reading the text in Hebrew (or Greek) forces us to slow down, to give more attention to the text itself, rather than to merely skim over its surface or "reading" it through the lenses of sermons heard or read, lessons learned, or other interpretations. We cannot rid ourselves of every assumption or prejudgement, but we can force ourselves to read more carefully, paying attention to how the biblical authors wrote, as well as to what (and why) they wrote it.

Since reading in Hebrew forces us to slow down, we are prone to pay far more attention to specific linguistic elements of the biblical text than we would ever pay to a book in our own language, such as an author's choice of verbal tense. This is a good thing, but it also encourages us to lose sight of the forest for the trees, which is not helpful.

We need to be sure, therefore, to read the entire story, not merely the individual words that make up that story; the entire poem, not merely the words and lines of that poem; the entire sermon (prophecy), not merely its forms and lexical choices, just as we read any other text in a language that is more familiar to us.

# Lesson 24

# OTHER KINDS OF VERBAL ROOTS

There are two main types of verbal roots in Biblical Hebrew: those which "have three unchangeable root consonants" (Joüon-Muraoka 1991, §40c), and which are called "strong", and those which lack one or more of their radicals in some forms, and may be called "weak" or "variable". <sup>160</sup> Up to this point we have studied only the forms of verbs with strong roots, but we now turn to the other types.

Although it is tempting to think in terms of "regular" and "irregular" verbs, Hebrew verbs are more or less regular. Even the types of roots to which we now turn are fairly consistent. There are five main types of variable verbs in Biblical Hebrew, named according to the position of the weak letter, using either Roman numerals or the letters of the traditional paradigm verb פֿעל ("do, make").

Lexical Name Form			The Nature of the Variation (effect of the weakness)		
Initial	נ-I פ"ן	נפל fall	Initial 3 assimilates to (and doubles) the second radical of the verbal root whenever the first radical is followed by silent <i>šewa</i> .		
Weak	י/ו-I פ"י/ו	ישׁב sit, settle	Initial • either disappears or becomes a vowel letter whenever the first radical is followed by silent <i>šewa</i> (and in a few other forms).		
Middle Weak (Hollow)	י/ר-II ע"י/ר	שיר sing	Lacking a second radical (thus "hollow"), these roots differ from the basic verb in all forms except the D-stems (where they are rare). Unlike other verbs, their lexical form is Q NC.		
	ע"ע geminate	סבב surround	The second and third radicals are the same ("geminate" means "twinned"); they are weak in most forms except the D-stems.		
Final Weak	ה-III ל"ה	בנה build	The final $\overrightarrow{a}$ of the lexical form is a vowel letter, replacing an original $\overrightarrow{a}$ , which is still present before verbal (PGN) endings; the most consistent weak verbs.		

24.1 The Types & Effect of Root Weakness

The nature and location of the different weaknesses means that not all forms of a weak verb are, in fact, weak (i.e., some forms look just like the forms of משל). This chart shows how each type relates to the strong verb.

Weakness	Qal	Nifal	D-stems	H-stems	
נ-I י/ר-I	Weak in imperfect, preterite imperative, infinitive construct	Weak in perfect & participle	Strong in all forms	Weak in	
וו-ז/ר Geminate	Weak in nearly	Weak in nearly all forms		all forms	
ה-III	Weak in preterite, jussive, infinitive construct, & all forms with PGN endings				

<sup>160.</sup> English distinguishes strong from weak verbs by the form of their past tense. Verbs which add "-ed" to form the past are called "strong", since the form of the verbal root does not change ("look", "looked"), whereas verbs that indicate the past by changing a vowel ("run", "ran"), or all or part of their form ("go", "went"; "teach", "taught"; "be", "are") are "weak".

#### 24.1.1 Consistency among Verbal Forms

Each verbal stem is fairly consistent, using, for example, the same prefix vowel for each type of weakness. In addition, the III-¬ verbs (for example) are weak in many forms, but their weakness is consistent across all stems and conjugations, and—this is especially important—their weakness does not affect any of the diagnostics that we learned for the basic verb, which means that they are fairly easy to recognize.

It is tempting to see the strong and weak forms as vastly different, but they are in fact quite closely tied to the forms of the strong verb (more strongly than, e.g., "be", "was", "are", and "am", or even  $\beta\lambda\dot{\epsilon}\pi\omega$  and  $\epsilon\tilde{\iota}\delta o\nu$ ).

- 1. The subject [PGN] affixes are the same in all verbal forms (e.g., 1)- is always 1cp perfect, whether the stem is strong or weak).
- 2. The weaknesses of these verbal roots are only morphological—they only affect the *shape* of the verbal form. They do not affect the function or syntax of the stems or conjugations (i.e., the preterite delineates the narrative backbone, and the *hifil* is generally transitive [occurs with an object]).

#### 24.2 III-77 Verbs

The final  $\vec{a}$ - of the lexical form of these verbal roots is a vowel letter, not a consonant. These verbs originally ended in ', which thus "replaces" the final  $\vec{a}$ - before consonantal PGN endings and in Q passive participle. This weakness does not affect anything in front of the second radical of the verbal root, which means that their stem diagnostics are identical to those of the basic verb. These roots are also called  $\vec{a}$ " and "final  $\vec{a}$ ".

N.B.: Verbal roots ending in ה- (ה with mappiq) are not weak, but III-guttural (above); mappiq shows that the final ה is a consonant, not a vowel letter (e.g., הבה, "be high"; הנה, "shine/be bright").

# $24.2.1 \; Form$

- 1. If there is no PGN ending
  - a) All forms except jussive, preterite, and infinitive construct end in  $\overline{\neg}$ . Each *conjugation* has a specific vowel before the final  $\overline{\neg}$ , regardless of the stem (on J, Pr, and NC, see below).

Ending	Conjugation	Example	Parsing	Where this Ending Occurs	
ក <sub>្</sub> -	perfect	בָּנָה	3 ms Q P	3ms P only	
- <sub>"</sub> -	imperfect	יִבְנֶה	3ms Q F	1cs F, 2ms F, 3m/fs F, 1cp F only	all stems
	participle	מַבְנֶּה	ms H Ptc	ms Ptc only	-
	imperative	בְּנֵה	ms Q V	2ms V only	-
	infinitive absolute	הַבְנֵה	H NA	H & Hp NA	H & Hp only
л -	infinitive absolute	הָתְבַּנֹּה	Dt NA	NA only	all stems except H & Hp
-וֹת	infinitive construct	בְּנוֹת	Q NC	NC f.p. Ptc	all stems

b) In the jussive and preterite of all stems, the final ¬ drops off forms without a PGN ending, and a "helping" vowel—usually *segol*—is added between the first and second radicals of the root.

	Perfect	Imperfect	Jussive	Preterite	
Q 3ms	בָּנָה	יִבְנֶה	יָבֶּן	ַ <u>וַי</u> ָּבֶּן	and he built
1cp	נָּלִינוּ	נְנְלֶה	נָגֶל	וַנְּנֶּל	and we revealed
N 3ms	נְרְאָה	יֵרָאֶה	[יֵרָא]	וַיִּרֶא	and he appeared
D 3ms	צָרָה	יְצַנֶּה	יַצַּו	וַיְצַו	and he commanded
Dp 3ms	צָנָה	יִצֶּנֶה	יָצֵי	וַנְצֻוּ	and he was commanded
Dt 3ms	[הָתְכַּסָה]	יִתְכַּפֶּה	[יִתְכַּס]	וַיִּתְכַּס	and he hid [himself]
H 3ms	הִשְׁקָה	יַשְׁקֶה	יַשְׁק	וַיַּשְׁק	and he poured out
Hp 3ms	הָשְׁקָה	[יָשְׁקֶה]	[נְשְׁק]	[נַיָּשְׁק]	and it was poured out

c) In the qal passive (Qp) participle the final radical is 'instead of  $\pi$ :

- 2. If there is a *PGN ending*:
  - a) *Vocalic* PGN endings are added directly to the second radical of the root. This occurs with 1- and 1-, but not with the 3fs perfect ending (71-; #3 below):

יבנו	They will build	3mp $Q$ $F$
תבני	You~(fs)~will~build	$2 \mathrm{fs} \ \mathrm{Q} \ \mathrm{F}$
בִני	Build!	$2 fs \ Q \ V$
ากน	Command!	mp D V

b) With *consonantal* endings replaces the  $\pi$  of the lexical form, <sup>161</sup> and comes between the verbal root and the ending. It is preceded by *hireq* or *sere* (in P), or *segol* (F, V).

בָנִיתִי	$I\ built$	1cs Q P
השקית	You~(ms)~watered	2ms H P
תבנינה	$You/\mathit{they}(fp)\mathit{will}\mathit{build}$	$2/3 \mathrm{fp} \ \mathrm{Q} \ \mathrm{F}$

3. In 3fs P (all stems), הָה is added to the second radical of the root:

בָנְתָה	She built	3fs Q P
הָבְנָתָה	She was caused to build	3fs Hp P
הפנתה	She caused to turn	3 fs H P

4. The infinitive construct in all stems is formed by replacing the final אול with יוֹם:

בְנוֹת	$to\ build$	Q NC
הבָנות	to be built	N NC
הבנות	to cause to build	H NC

161. As mentioned above, '- was the original final letter of the III-77 verbs.

5. The cohortative and imperfect look alike (i.e., cohortative ¬ is not used), so that it can only be detected from the context.

נבנה	Let us build!	1cp $Q C or$
, 14.44	We shall build	1cp Q F

6. III- ה roots which are also I-ענה, ענה, ענה, ענה (ענה) have hatef-patah under the u and patah as prefix vowel in both Q and H. When this is combined with the loss of the final ה in the preterite (#1b, above), some forms of qal and hifil look exactly alike, and can be distinguished only from the context. Many of these verbs are intransitive in qal (e.g., עלה), and so will not have a direct object (He went up), but will have one in H (He took [X] up).

You (mp) made	2mp $Q$ $P$
You (mp) go up/ascend or	2mp $Q$ $F$ $or$
You (mp) take [cause to go] up	2mp H F
[requires an object]	
He went up (Q) or	3ms Q Pr or
He [caused to go] took up (H)	3 ms H Pr
[requires an object]	
Answer [ms]!	$2ms \; Q \; V$
	You (mp) go up/ascend or You (mp) take [cause to go] up

### 24.3 The Verb היה (Review)

The verb הֹהֹה (introduced in §15.2) is the most common verb in the Bible (more than 3500x), Its forms are rather unusual due to its final  $\pi$ - and medial ---. Since it is a III- root, it follows the patterns described above, but whenever the *yod* ends a verbal form (in, e.g., 1cs, 2ms, 3ms, and 3fs preterite), it becomes a vowel letter and the form ends in long *hireq* (י -).

## $24.3.1 \ Common \ Forms \ of$ היה $(all \ gal)^{162}$

P 1cs	דָייתִי	Iwas	Pr 3ms	וַיְהִי	Now he/it was Then there was a/some
3cp	הָיוּ	They were	3mp	וַיִּדְיִּרְ	They were
F 3ms	יִהְיֵה	He shall be	J 3ms	יהי	Let/May he/it be/happen
3mp	יהיו	They shall be	NC	היות היות	to be/[by] being

#### 24.3.2 Function of היה (cf. §15.2.2)

Although היה is often glossed "be" or "become", its most common function in biblical narrative is to introduce a change of setting or circumstance—a shift of scene or focus—in a biblical narrative. The form most commonly used for this function is 3ms qal preterite (יַיָּהִי), which functions as a discourse-level particle except when followed by a nominal subject. In Ruth 1.1, for example, the first יַּהְי is introductory and thus not represented in the translation, but the second is followed by a subject (הְּעָב), and therefore is predicate (and glossed in English). The circumstantial clause is formed with NC, as is frequent in Biblical Hebrew:

```
נְיְהִי [signals past reference]

In the days when the judges were judging,

נְיְהִי הְעָב בָּאָרֶיְ

there was a famine in the land [יְהָוֹ הִעָּב בָּאָרֶיְ

and [so] a man went ... (Ru 1.1)
```

162. היה also occurs in nifal. For a complete paradigm of the III-, verb, see Appendix D.

The circumstantial element can also be a nominal prepositional phrase, usually with a word of time or place:

יְהְיָה [signals future reference]

at the end of the days

the mountain of Yhwh's house [temple] will be established (Mi 4.1)

24.4 Frequency

This lists all III-¬¬ verbal roots that occur fifty times or more in Biblical Hebrew, in order of descending frequency.

היה		c. 3500x	חנה	camp, encamp	143x
עשה	do,make,act	2573x	פנה	turn (aside)	134x
ראה	see	1294x	בכה	weep	114x
עלה	go up, ascend	879x	ידה	$throw\ (D);\ thank,\ praise\ (H)$	115x
נכה	hit, wound, defeat	504x	זנה	fornicate	95x
צוה	$command \ (D)$	494x	חרה	$be(come)\ angry,\ hot$	94x
בנה	build	373x	ענה (II)	$be\ humbled,\ humiliated\ (Q)$	79x
ענה (I)	answer	314x	שקה	water, give to drink (H)	79x
חיה	live	281x	חלה	$be(come)\ weak,\ sick$	77x
רבה	increase, multiply	226x	קנה	acquire, get, buy	78x
כלה	cease, finish, end	204x	חזה	see	72x
נטה	$stretch\ out,\ turn$	215x	פרה	buy, ransom	56x
שתה	drink	217x	אבה	agree, accept	54x
גלה	reveal, uncover	187x	ירה (III)	teach,instruct~(H)	54x
רעה (I)	feed, graze, tend	171x	רצה	be pleased with, like	50x
כסה	cover,conceal(D)	157x	תעה	wander (lost)	50x
			ı		

## 24.5 Concepts

circumstantial strong verb weak verb

# 24.6 Vocabulary

answer, reply; respond	עָנָה (I)	.363	build	בָּנָה	.355
be humbled, afflicted;	ענה (II)	.364	uncover, reveal	נָלָה (I√)	356
humble, afflict (D)	(11)		go into captivity/exile	נְּלָה (IIV)	000
do, make; act	עָשָׂה	.365	live, be/stay alive	חָיָה	.357
command, order (D)	צָנָה	.366	cease, finish, end, complete (often with inf. const.)	כָּלָה	.358
see	רָאָה	.367	cover, conceal (D)	כָּסָה	.359
increase, multiply	רָבָה	.368	stretch out; turn	נָמָה	.360
feed, graze, tend; herd	רָעָה	.369	hit, wound, defeat (H)	נָכָה	.361
drink	שָׁתָה	.370	go up, ascend	עָלָה	.362

commandments occur in Lv 18.6-19.]

# 24.7 Exercises

After you have studied the III- $\overline{a}$  verb, gloss these sentences, parsing all verbal forms.

Is 40.5; יחד together	וְנִגְלָה פְבוֹד יְהוָה וְרָאוּ כֶל־בָּשֶׂר יַחְדָּו כִּי פִּי יְהוָה דִּבֵּר:	.1
Jr 35.17; these are parallel poetic lines, each consisting of two clauses joined by -	דַבַּרְתִּי אֲלֵיהֶם וְלֹא שָׁמֵעוּ וָאֶקְרָא לָהֶם וְלֹא עָנִוּ:	.2
Jonah 1.10; the conjunction ♀ has two different functions	וַיֹּאמְרוּ אֵלֶיו מַה־זֹּאת עָשִׂיתָ פִּי־נְיְדְעוּ הָאֲנָשִׁים פִּי־מִלְּפְנֵי יְהוָה הוּא בֹרֵחַ	.3
Ps 30.11 [EV 30.10]; יי = 1cs suffix; חנן be gracious, show favour; there are three imperatives in this v.; both occurrences of יהוה are vocative		.4
2 Ch 19.6	רְאוּ מָה־אַתֶּם עֹשִׂים	.5
Gn 13.1; Egypt; Abram, Lot; Negev	וַיַּעַל אַבְרָם מִמִּצְרַיִם הוּא וְאִשְׁתוּ וְכָל־אֲשֶׁר־לוֹ וְלוֹט עִמּוֹ הַנֶּנְבָּה:	.6
Gn 1.3–4a; the $athnah$ (the accent under the first occurrence of the means "pause here"; see §27.3)	וַיֹּאמֶר אֱלֹהִים יְהִי אוֹר וַיְהִי־אוֹר: וַיַּרְא אֱלֹהִים אֶת־הָאוֹר כִּי־טוֹב	.7
Gn 1.9; קוה be gathered (N)	וַיֹּאמֶר אֱלֹהִים יִקְווּ הַמַּיִם מְתַּחַת הַשְּׁמַיִם אֶל־מָקוֹם אֶחָד וְתֵרָאֶה הַיַּבָּשָׁה וַיְהִי־בֵן:	.8
Gn 2.18; לְבַׁל only, alone, here with 3ms suffix	לא־טוֹב הֱיוֹת הָאָדָם לְבַהּוֹ	.9
Gn 2.24	וְהָיוּ לְבָשֶׂר אֶחָד	.10
Gn 8.20; Noah	וַיָּבֶן נֹחַ מִזְבַּחַ לַיהנָה	.11
Gn 20.12	וַתְהִי־לִּי לְאִשֶּׁה	.12
Ex 33.18 [יֵר] = 1cs suffix]	ַניאמַר הַרְאֵנִי נָא אֶת־כְּבֹדֶך:	.13
Ex 32.4; ישׂראל is vocative; Egypt	וַיֹּאמְרוּ אֵלֶה אֱלהֶיךּ יִשְׂרָאֵל אֲשֶׁר הָעֱלוּךְ מֵאֶרֶץ מִצְרָיִם:	.14
Dt 9.9	לֶחֶם לֹא אָכַלְתִּי וּמַֹיִם לֹא שָׁתִיתִי:	.15
1 Sa 4.9; פְּלְשֶׁתִּים is vocative; Philistines, Hebrews	הַתְחַזְּקוּ וִהְיוּ לַאֲנָשִׁים פְּלִשְׁתִּים פֶּן תַּעַבְרוּ לָעבְרִים כַּאֵשֵׁר עָבִרוּ לָכֵם וִהִייִתֵם לַאַנָשִׁים וִנִלְחַמִּתֵם:	.16
1 Sa 26.23; אבה be willing	ַנְלא אָבִיתִי לִשְׁלֹחַ יָרִי בִּמִשְׁיחַ יהוה: וַלֹא אָבִיתִי לִשְׁלֹחַ יָרִי בִּמִשְׁיחַ יהוה:	.17
1 Sa 14.35; Saul		
Ne 9.18; בּאָבָה contempt, blasphemy; Egypt	ַניֹּאמְרוּ זֶה אֱלֹהֶיף אֲשֶׁר הָעֶלְךּ מִפִּגְצְרָיִם וַיַּעֲשׁוּ גָאָצוֹת גְּדלוֹת:	
Lv 18.8; ערוה "nakedness"	:"עֶרְוַת אֵשֶׁת־אָבִיךּ לֹא תְנַלֵּה עֶרְוַת אָבִיךּ הִוא	.20

#### 24.8 Enrichment: Narrative Aperture

Circumstantial clauses or phrases, as discussed above, often signal narrative onset (or "aperture"), and thus can signal the author's organization of the story (cf. the examples under in §24.3.2). The significance of this is that we need to beware the tendency to rearrange a text in order to suit our own purposes (i.e., the temptation to use the text merely to make our point). To take the first point of a sermon or exposition from the middle of the story (or poem), the second point from the beginning, and our final point from near the end is merely a way of announcing to others that we would have written the passage differently. It is, in other words, to subordinate our own interests to the interests and concerns of its author.

Our message—which purports to re-present the text to our readers or hearers—must serve the text; the text does not exist to serve our sermon.

Noting narrative aperture is one means of being sure that we are paying attention to the authors' arrangement of the material, and that we are attempting to follow their lead rather than to replace it with our own. Since every aperture also means that the previous section has closed, identifying apertures enables us to note the "breaks" in the story that correspond to the paragraphs, etc. of stories in English. Since the chapter breaks in our modern Bibles were not original, we need to be careful not to assume their priority in the organization of the story, even though they may indicate a "shift" of perspective within a larger, more general topic (cf. §26.8).

Semantic markers of aperture are mainly words that signal a change of some type—especially shifts in time (chronology), place (location), and participants (characters). By the same token, continuity of characters across chapter breaks suggests that the break is ill-placed. In Gn 18 (see §26.7) and 44, for example, the main character in the first unit of the chapter is not identified by name, implying in each case that he is the same person identified as the subject of the preceding clause(s). This in turn implies that the stories now separated by the chapter break are a single story that should be read and studied as a whole.

# Lesson 25

## "Pre-reading" Biblical Narrative

This lesson outlines six steps that will help you find your way through a biblical story by "pre-reading" it in order to prepare to read [translate]. The first four steps—marking preterites,  $wayh\hat{\imath}$ , Masoretic accents, and clause-initial particles—are purely mechanical, and can be done after only a few weeks' study; the last two—quotation formulae and disjunctive clauses (especially)—strengthen our interpretation. This process will prepare you to read, study, and understand biblical stories but without, of course, guaranteeing a valid reading or interpretation. Nor can these the process of itself (i.e., merely by applying it) yield an expository outline. Used carefully, however, it should both help you avoid misinterpreting the story and suggest how the passage might be well interpreted and explained.

#### 25.1 Preterites

Preterites (also called "imperfect + waw-consecutive" or wayyiqtol) form the "backbone" of biblical narratives, and tie them together, much as sticking to the past tense in English tells the reader or hearer "what happened then" or "next". **Locate and mark the preterites** in the narrative by circling, highlighting, underlining, etc. This does at least three things:

- 1. Syntax. Since a preterite always "opens" (comes first in) its clause, marking the preterites indicates where many, or even all, of the main narrative clauses begin. Each preterite clause should be read as a syntactical unit—do not move words "across" a preterite (e.g., we should not read מברם Abram, the last word in Gn 12.7a, as part of the following preterite clause). 163
  - Since the subject is often the second word in the preterite clause, marking the preterites also suggests where the subject of each clause can be found (this is far more of a tendency than a "rule").
- 2. Flow & Pace. Preterites outline the story by their spacing and content (lexical function). If the preterites occur in clusters, with relatively larger stretches of material between clusters, there will probably be a great deal of direct quotation, or a large amount of descriptive material (background), introducing or supporting the chain of events (e.g., 1 Sam 3.1-3). They may also be spaced relatively evenly throughout the narrative.
- 3. Content. The content (semantic load) of the preterites also suggests the nature of the story. For example, in Gn 12.1-9, the preterite that opens the discourse (יַלֹּאמֶלֵּל) introduces three verses of direct quotation (12.1-3), which is followed by a stretch of six preterites (4-6), five of which are verbs of motion or travel. The next two preterites (7a) introduce another, very brief, divine speech (7b), followed by six more preterites, two of which describe the act of building (7c, 8b), and two of which are again verbs of motion (8a, 9a). Simply noting this suggests that the narrative contained in these verses centers on a person or persons moving from one place to another. Reading the story, therefore, you expect to find information about this type of activity (see Table I, below).

<sup>163.</sup> This does not address whether a particular translation might need or choose to place "Abram" in the following clause.

Preterites in Gn 12.1-9

Gloss	Next Form	Preterite	v.
*and Yhwh said	יהוה	וַיּאמֶר	1
$and \; { m Abram} \; went$	אַבִרָם	רַיָּלֶךְ	4a
and he went with him	אָתוֹ	רַיָּלֵר	4b
$and \; \mathrm{Abram} \; took$	אַברַם	ניקח	5a
and they left to go	לַלְכַת	ויצאו	5b
and they entered the land	אַרִצַה	וַיבאו	5c
$and \; Abram \; crossed  / passed$	אַברַם	וַיַּעֲבֹר	6
$and\ { m Yhwh}\ appeared$	יהוה	וירא	7a
and he said to your seed	לזרעד	וַיּאמר	7b
and he built there	שׁם	ַרַיּבֵן <u>רַיּבֵן</u>	7c
and he moved on from there	בושם	וַיִּעתֵק	8a
and he pitched his tent	אַהַלה	ררט	8b
and he built there	שַׁם	<u>וַיִּבֵן</u>	8c
and he called on the name	جَ شِ ت	ַנִיּקר <b>א</b>	8d
and Abram set out	אַבְרָם	ַרָיָּ <b>י</b> ַםע	9

Words in italics represent the verbal predicate; regular type glosses the word after the preterite.

If, on the other hand, most or all of the preterites are verbs of speaking (e.g., Gn 17), you know that the "story" largely records a conversation, which in Scripture will tend to be one person telling another what to do (instruction, exhortation) or what he or she [the speaker] will do (prophecy, promise). In fact, in Gn 12.1-3, this is what we find. God tells Abram what to do (1), and then makes certain promises to him (2-3). This leads directly to a second aspect of narrative.

Identifying the preterites in a narrative reveals the beginning of the main narrative clausees, divides the narrative into smaller, more manageable pieces, outlines the flow of the story, suggests its pacing, and reveals some of its content.

#### 25.2 wayhî-Clauses

A special preterite is יְיָהֵי (3ms Q Pr of היה), which has two primary syntagmatic functions, each of which is related to its function within the larger discourse.

- 1. Circumstantial. When wayhî is followed by a **temporal** expression—either a nominal phrase or a verbal clause (e.g., בֵּיוֹם הַהוֹא preposition + infinitive construct)—its clause is circumstantial. These usually indicate a change in the temporal or locative setting (cf. Gropp 1995, 202).
- 2. *Predicate*. When a **subject** follows  $wayh\hat{i}$ , the clause introduces a person or object, or describes a change in the larger setting or circumstances of the story.

Taking the next passage in Genesis as an example, the form  $wayh\hat{\imath}$  occurs four times in Gn 12.10-16 (Table II). The first (10) and fourth (16b) have subjects and are therefore predicate, introducing changes in the narrative situation; the second (11) and third (14) are circumstantial, introducing [events at] stages in Abram's journey to Egypt.

WA	VHÎ	in	Cn	19	10	16
WA	1 1111	- 111	UTI	I 4.		- 1 0

Narrative Shift	Gloss	wayhî Clause	$\mathbf{Gn}$
A change in situation, implying that the famine began after Abram was is in the land (background information for what follows)	There was a famine in the land	וַיְהִי רָעָב בָּאָרֶץ	12.10
The second "stage" of Abram's journey to Egypt (cf. v. 10b)	When he was about to enter Egypt,	וַיְהִי הִקְרִיב לָבוֹא מִצְרָיְמָה	12.11
The conclusion of Abram's journey to Egypt	When Abram entered Egypt,	וַיְהִי כְּבוֹא אַבְרָם מִצְרָיְמָה	12.14
A change in Abram's circumstance because of Sarai	He had flocks and herds,	וַיְהִי לוֹ צֹאן־וּבָקֶר	12.16

The beginning of 12.10 implies that when Abram had arrived and received the promise of God there was no famine; the clause in 12.16 implies that he now had [much?] more than before Pharaoh took Sarai.

When  $wayh\hat{\imath}$  is predicate (as defined above), it is morphologically bound to (or cohesive with) the main storyline since it is a preterite, which suggests that  $wayh\hat{\imath}$  clauses raise the description of a state or condition to the status of the narrative backbone, even though they do not narrate a sequential or consequential event (e.g., Gn 12.10). <sup>164</sup>

This function is analogous to that of a preterite of a non-dynamic stative verb. For example, "Abram was very wealthy", describes a general state or condition, while "Abram became [or had become] very wealthy", describes either the beginning of his wealth ("became") or his prior arrival at a state of wealth ("had become"). There is thus the possibility that predicate wayhî clauses may be inceptive, as in the traditional translation of the prophetic formula: יְנִיהָי בְּבַר־יהוֹה אֶל־יוֹנָה בֶּן־אָמִהְי, "Yhwh's word came to Jonah ..." [Jon 1.1]); Gn 12.10 would then signal "A famine came upon the land".

In fact, since both types of  $wayh\hat{\imath}$  clauses can signal a change in setting or circumstance (e.g., Gn 12.10), they reveal some of the discontinuities in the story that mark what can be called narrative "seams" or "boundaries", or the onset of the story's narrative "chunks".

Although we need to check our impressions of the function of  $wayh\hat{\imath}$  against the relationship between the content of the  $wayh\hat{\imath}$  clause and the rest of the discourse (especially the preceding clauses), this helps us look beyond the individual form to its literary cotext, and thus to avoid merely "literal" renderings such as "and it happened/came to pass".

#### 25.3 Rabbinic Accents

The Masoretic accents were inserted into the text c. 500-900 CE to help readers pronounce and understand what they read;<sup>165</sup> each is associated with a brief melody that tells the cantor how to chant the text during services. Most of them indicate the accented ("tone") syllable, but they also signal each word's relationship to the following word.<sup>166</sup> There are two types of accents, disjunctive.<sup>167</sup> and conjunctive.<sup>168</sup>

- 164. The exception to this "rule of non-narration" is when יַּוֹה (and other forms of hayah) are followed by a -i in order to show a change in the subject's status; the combination is generally rendered by a form of the verb "become".
- 165. There are two accentual systems, one used in Psalms, Job, and Proverbs, the other in the rest of the Hebrew Bible.
- 166. Accents thus testify to a now-codified rabbinic reading of the verse; like the paragraphing and punctuation of a modern English version, they are part of the history of biblical interpretation, not part of the text *per se*.
  - 167. The rabbis called these melakhîm ("kings"); Christian grammarians called them domini ("lords").
  - 168. The rabbis called these meshartîm ("servants"); Christian grammarians called them servi ("servants").

A *disjunctive* accent means "Pause after this word", that is, *separate* this word from the next one. The pause may be large or small, depending on the relative strength of the accent. The accent's function applies only to the individual word that it marks. These six disjunctive accents are numbered according to the *Tabula Accentum* (included in *BHS*) according to their approximate "weight" or "strength" (there is little difference between #5 and #6).<sup>169</sup>

	Major Disjunctive Accents						
1.	$sill \hat{u} q$	מֶלֶד:	marks the last word in the verse; it is followed by the two "diamonds" called sof pasuq ("end of verse/pasuq")				
2.	'a <u>t</u> nach	מֶלֶך	divides the verse into two major sections (often called "halves", but logical halves, not in number of words); there is only one 'atnach per verse <sup>170</sup>				
3.	$s^e g \hat{o} l t ar{a}$	מֶלֶךְ	the primary divider of the first "half" of the verse (as indicated by 'atnach); written after its word (i.e., "postpositive"), and so does not mark the accented syllable				
<b>5.</b>	zāqēf parva	מֶלֶך	divides either "half" or both "halves" of the verse <sup>171</sup>				
6.	zāqēf magna	ڎۣڮؗڐ	essentially a variant of #5				
7.	$r^e \underline{b} \hat{\imath} a$	ڎ۫ڒڴ۪٦	resembles holem, but higher, larger, and diamond-shaped				
8.	tifka	בָּאֶלֶד	regularly precedes words with 'atnach (#2) and $silluq$ (#1), i.e., before the major divisions of the verse $^{172}$				

The Masoretes used these accents to create divisions that were semantic, syntactical, or (often) both, much like English (European) punctuation. Furthermore, these disjunctive accents often precede preterites (and other clauses), reinforcing the first step (above). Just as preterites mark the ebb and flow of the story's events, the major disjunctive accents suggest smaller units of textual organization that also help us "think our way through" the narrative.

We can read "between" the disjunctive accents (much like reading "between" preterites), since the material (words) between disjunctive accents functions as a unit. Although the accents are not original, and occasional accentual interpretations may even be questionable (e.g., 1 Sam 3.3b), they are quite venerable, and often help us read the text; at the very least, they are an important witness to the history of interpretation.

You will soon notice a certain amount of coordination and overlap between these two systems—preterites are normally preceded by disjunctive accents.

When pre-reading, putting a vertical line after words marked with one of these accents visibly divides the text into "meaningful" or "functional" clusters of words. The major disjunctive accents divide 1 Kings 1.1 into five "pieces"; the last word is not separate, but part of the verbal clause, despite *tifka*.

	1 Kings 1.1	
וִהַפֶּוּלֶךְ דָּוִר זָלֵן	Now King David was old,	zaqef
בַא בַיַמִים	advanced in days,	'a $\underline{t}$ nach
וַיָּכֵסָהוֹ בַּבָּגַדִים	and they covered him with garments,	zaqef
ולא יחם לו:	but he was not warm.	tifka-silluq

- 169. This table does not include *silluq* (#1), which tends to coincide with *sof pasuq* at the end of (nearly) every verse, or with the relatively rare accent *šalšelet* (#4).
- 170. It may be missing from short verses (e.g., Gn 18.1; Nu 27.5, 6; 28.1; Jon 1.1), or even longer ones (e.g., Dt 6.22).
  - 171. Zaqef can occur more than once in either "half" of the verse.
- 172, *Tifka* can precede a short word cluster in which the last word has 'atnach or silluq, and so can break up a "longer" string of words that might begin with, e.g., a word following zaqef and end with silluq. In Jon 1.6, tifka occurs before the last two words, which are a preterite clause.

The *conjunctive* accents, on the other hand, mean "Don't pause after this word", that is, *link* this word to the next one—they belong together. The strength of the link depends on the relative strength of the accent. The most important conjunctive accent (and the only one that this prereading exercise uses) is *munach* (מֵלֵכְּי). *Munach* can occur several times in a verse, and even under consecutive words, linking, for example, words in a construct chain. When *munach* occurs under a word that is also marked with a disjunctive accent, the disjunctive accent takes priority (cf. דּשָׁרְנַבְּיִרָּחְ in 1 Kgs 1.3). Noticing and marking *munach* keeps together words that belong together.

N.B.: Not every accent occurs in every verse (e.g., Gn 18.1 lacks 'atnach; many verses lack zagef,  $r^eb\hat{i}a'$ ); munach is often lacking.

#### 25.4 Clause-Initial Particles

Another step of this pre-reading process is to mark any "clause-leading" or "clause-initial" particles. These function words usually begin or "introduce" their clause. <sup>173</sup> Having a basic idea of the function of these words, we can strengthen our expectations about the story by noting the relationships that these particles signal between clauses and larger chunks of the narrative.

Clause-Initial Particles						
אָשֶׁר	which, who, that	introduces relative clause that usually refers to the preceding word				
7511174 therefore		introduces volitional conclusions (i.e., calls for action/response: imperative, cohortative, jussive)				
מַאֲשֶׁר as, just as in		introduces comparison				
כֹה	thus, so	introduces clause of manner				
	that	introduces content of indirect quotation				
כִּי	because, for	introduces reason for, cause of				
	when/if	introduces conditions (e.g., laws)				
לְמַעֵן	in order that, so that	introduces purpose or result (goal)				
עַל-כֵּן	therefore	introduces logical conclusion (never calls for action/response)				

#### 25.5 Quotation Formulae

The narrative burden of many stories is carried by direct quotations, which are often introduced by preterites that someone said, spoke, commanded, etc.

Direct quotations are normally introduced by a verb of speaking (בר, אמה, להבר, אמה, פשאל, דבר, אמה, להבר, אמה, דבר, אמה, דבר אמ

Many quotation formulae are preterites, but they also occur in other types of clauses (e.g., in Gn 12.12a אָמֶרוּ, and they will say, is a quote within a quote—it falls within Abram's speech), which means that it is not enough merely to check the marked preterites for verbs of speaking; other clauses must also be examined.

173. Contrast the conjunction waw, which functions at all syntagmatic levels, from phrase to discourse.

<sup>174.</sup> Without the prefixed waw-, הַּשְׁרֵּ; refers to the present: "now".  $W^e$ attā clauses are disjunctive (see below) by definition (w+non-verb), and mark the transition from argument to conclusion (and action or decision).

When a character instructs or directs another to do something, the narrator often says merely that "and he did so" (קַבְּעָשׁ כֵּן (Jg 6.20; 1 Kg 20.25; Est 2.4; Is 20.2)) or "so they did what Moses [Josuha] had commanded", without describing their actions or repeating the instructions. This means that although the preterites of quotation formulae may carry the narrative flow of the story, the content of the quotations often provides much of its substance. Key to pre-reading a narrative is therefore identifying the quotations.

Quotation formulae also serve another purpose: when *repeated* within a unified speech (i.e., a speech made by one person), they do not so much re-introduce the speaker (as though the author expects the reader to have forgotten who was speaking), but signal topical shifts within the speech. Here are three examples from Genesis.

Throughout the creation account (Gn 1.3-26), each occurrence of the quotation formula בּיֹאמֶר signals the next divine creative activity. There was no one else to speak, so we must ask why the verb and its subject (נְיֹאמֶרָר מֵיִ מְשְׁלְהִים) are repeated. Typically in Biblical Hebrew, the repeated quotation formulae break up and "outline" extended speeches; here, divine speech initiates each creative act. These three examples demonstrate this function of quotation formulae.

1. At the end of that chapter, two quotation formulae divide, or "outline", the divine speech to the newly created man and woman topically (Gn 1.28-30):

Topic	Gloss	<b>Quotation Formula</b>	Gn
The blessing of abundance & dominion	God blessed them and God said to them,"	וַיְּבֶרֶךְ וַיֹּאמֶר לְהֶם	3.28
The provision of food	And God said,"	וַיּאמֶר אֱלֹהִים	3.29

2. In Gn 9.1-17, the author uses quotation formulae to organize a long divine speech:

Topic	Gloss	<b>Quotation Formula</b>	Gn
	And God blessed Noah and his sons and said to them, "	וַיְבָרֶךְ אֱלֹהִים אֶת־נוֹחַ וְאֶת־בָּנָיו וַיֹּאמֶר לָהֶם	9.1
Divine covenant with all life	And God said to Noah & his sons with him [saying], "	וַיֹּאמֶר אֱלֹהִים אֶל־נוֹחַ וְאֶל־בָּנָיו אָתוֹ לֵאמֹר	9.8
The sign of the covenant	And God said, "	וַיּאמֶר אֱלֹהִים	9.12
Reiteration: sign & scope of covt.	And God said to Noah, "	וַיֹּאמֶר אֱלֹהִים אֶל־נֹחַ	9.17

3. Genesis 17 illustrates both points about quotation formulae, including the difference between an extended speech and conversation. The announcement of the covenantal sign of circumcision (Gn 17.3b-17) is divided into three sections by further quotative frames:

New Topic	Gloss	Quotation Formula	Gn
Yhwh's rôle in the covenant	And God spoke with him [saying], ""	וַיְדַבֵּר אָתּוֹ אֱלֹהִים לֵאמֹר	17.3b
Abraham's responsibility under the covenant (circumcision)	And God said to Abraham, ""	וַיֹּאמֶר אֱלֹהִים אֶל־אַבְרָהָם	17.9
Sarah's rôle in the covenantal promise	And God said to Abraham, ""	וַיֹּאמֶר אֱלֹהִים אֶל־אַבְרָהָם	17.15

<sup>175.</sup> More precisely, as is often pointed out, the divine speech *is* the creative act; this theological issue is separate from its function within the *structure* of the narrative.

This is followed by three preterites that describe Abraham's response (*He fell ... he laughed ... he said to himself ...* [17.17]),<sup>176</sup> after which two further quotation formulae introduce the next part the conversation between Abraham and Yhwh:

Topic	Gloss	Quotation Formula	Ref.
Abraham asks about Ishmael	And Abraham said to God, "	וַיֹּאמֶר אַבְרָהָם אֶל־הָאֱלֹהִים	17.18
God reassures him about Ishmael	And God said, "	וַיֹּאמֶר אֱלֹהִים	17.19

Noting quotational formulae should fill some of the visual "gaps" in the preterite chain. Just as the preterite chain suggests the pace of the story, quotation plays a rôle in pacing by slowing a narrative. The only "event" is the words of the quotation.

If a passage consists largely of quotation (as in, e.g., Gn 1.3-26; 9.1-17; 17.3b-21), not much "happens", even if the passage is fairly lengthy, although, to be fair (and to invoke a false dichotomy), what is said (the content of the quotations) often overshadows that something is being said (the narrated event).

#### 25.6 Disjunctive Clauses

Another key to reading a biblical narrative is the location and content of disjunctive clauses. A *clause* consists of a **topic** (the subject) and a **comment** about that topic (the predicate). A sentence always consists of at least one clause, but a single clause can also be a sentence. In Biblical Hebrew, topics and comments can belong to several "classes" of words, and nearly anything that can be a topic can also be a comment (nearly all of these combinations occur; this chart does not imply that any are more frequent or prominent than others):

WOIG-Classes III Clause	"Word-cl	asses"	in	Clause
-------------------------	----------	--------	----	--------

Topic (word-classe	es)	Comment (word-classes)	
noun (generic)	נַבִיא	noun (generic)	מֶלֶדְ
noun (proper)	אַבְרָם	noun (proper)	<u>הַלָּד</u>
pronoun (independent)	אַתַה	participle (predicate)	ספר
pronoun (suffixed to NC)	לָלֶלֶרְתְּךְּ	participle (substantive)	הכתב
pronoun (subject PGN affix)	בְתַבְתֶן	adjective (predicate)	רע
participle (substantive)	הבייי, הכתב	adjective (substantive)	הגדולים
adjective (substantive)	הגדולים	infinitive construct	לכת
infinitive construct	להיות	prepositional phrase (usually locative)	בבית בבית
	: .	finite verb (perfect, imperfect, preterite, imperative)	ישְׁכַּב לֶךְ

Clauses often have other elements that relate primarily to the entire clause—to the relationship between the topic and comment, rather than specifically to one or the other. For example, a prepositional phrase that tells us *where* something occurred may also tell us where the subject/topic was when it happened. Such a phrase relates to the entire predication, not just to one of its elements.

<sup>176.</sup> This rapid succession of preterites—which is quite unlike the surrounding narrative—suggests that the author saw these actions as some sort of narrative "peak" or "climax".

<sup>177.</sup> In a movie, for example, dialogue often controls pace. Unlike a movie (in which we can both listen to and watch a speaker or listener), text can only mention one thing at a time.

<sup>178.</sup> The term "comment" seeks to avoid the confusion caused by "predicate", which connotes "verb" to many readers (verbs are only one of a number of potential grammatical forms that can function as a comment in Biblical Hebrew).

**Disjunctive clauses** begin with the conjunction **waw** + a **non-verb** (i.e., anything except a finite verbal form). Backgrounded actions, activities, setting, and *irrealis* (i.e., what *didn't* happen) tend to occur in disjunctive clauses, but it is not primarily the verbal conjugation that determines the relative status or function of a clause. Instead, a disjunctive clause signals the reader that it (the clause) is not on the narrative "backbone", or the preterite "story-line". After noting this, we can address the separate question of what the clause suggests about its status relative to the storyline. Disjunctive clauses have two primary functions:

1. They describe an activity or state that *parallels* that described in the previous clause. The syntax of the disjunctive clause often reverses or inverts the syntax of the clause that it parallels. After Naomi's second statement urging Orpah and Ruth to return to Moab, the contrasting responses of her daughters-in-law are described in a preterite clause ("and Orpah kissed ...") and a disjunctive clause ("but Ruth clung ..."):

```
and-she-kissed Orpah her-mother-in-law, but-Ruth she-clung to-her. (Ru 1.14b; cf. 1 Sam 1.2b)
```

On the other hand, the wives of Abram and Nahor are introduced in parallel clauses with no implied contrast, the first is asyndetic, and the second disjunctive (Gn 11.29b):

```
דיר שֶּׁת־אַבְּרָם שֶּׁרְ. The-name-of the-wife-of Abram [was] Sarai, and-the-name-of the-wife-of Nahor [was] Milkah.
```

2. Disjunctive clauses also present *parenthetic* information, which tends to be either flashback (information about earlier events), setting, or other information that the reader will need in order to understand events upcoming in the narrative. For example, the Canaanite presence in the land, noted in a disjunctive clause (Gn 12.6) creates narrative tension with Abram's preceding call (Gn 12.1) and Yhwh's following promise (Gn 12.7):

```
יהַכּנעני אַז בַאָּרֵץ: Now-the-Canaanite [was] then in-the-land.
```

This information is expanded in a later disjunctive clause that helps the reader understand why Abram and Lot could not stay together (Gn 13.7b):

```
ישׁב בַּאָרֵץ: אַז ישׁב בַּאָרֵץ: Now-the-Canaanite and-the-Perizzite then lived in-the-land.
```

Genesis 12 contains four disjunctive clauses. They identify Abram's age, which becomes increasingy important in his ongoing search for an heir (Gn 12.4b); the potential tension between Yhwh's promise and the Canaanite presence (Gn 12.6b); Pharaoh's good treatment of Abram for Sarai's sake (Gn 12.16a), as he had predicted (Gn 12.13b); and what Abram was to do after Pharaoh discovered his deception about his relationship to Sarai (Gn 12.19b); it therefore begins with תְּשַׁהְּה, therefore (see "clause-initial particles", above).

Marking disjunctive clauses highlights information that is *crucial* to the story; it also reminds us that they probably do *not* describe the next event in the narrative sequence.

### 25.7 What's Next?

Ater pre-reading, the next step is to *translate* the passage *in writing*; this has at least four purposes: (1) it slows down our reading, compelling us to pay attention to the text itself; (2) it forces us to choose a rendering (rather than merely note all of the possibilities); (3) it quickly reveals that translation entails far more than choosing the "right" gloss or creating a "word-for-word" running gloss; and thus (4) it should protect us against the arrogance that can come from a facility with the biblical languages, as we realize the number and nature of choices and compromises entailed in preparing a written translation.

#### 25.8 Vocabulary

teach, instruct (H)	יָרָה (III)	.379	be willing, agree	אָכָה	.371
ransom, buy (back)	פָּדָה	.380	weep, mourn, wail	בָּכָה	.372
turn (toward)	פָּנָה	.381	fornicate, commit illicit sex	זָנָה	.373
acquire, get, buy	קנָה	.382	see, observe, gaze [at]	חָזָה	.374
be pleased with, like	רָצָה	.383	be/become weak, sick, ill	חַלָּה	.375
pleasure, favor	רָצוֹן	.384	camp, encamp	חָנָה	.376
water, give a drink [to someone or something] (H	שָׁקָה (	.385	be/become angry, hot	חָרָה	.377
wander (lost)	הָעָה	.386	thank, praise (H)	יָדָה	.378

#### 25.9 Exercise

In the reading passage for the next class, (1) mark (highlight, underline) the preterites; (2) quotation formulae; and (3) any occurrences of  $wayh\hat{\imath}$  (and identify their function as either circumstantial or predicate).

#### 25.10 Enrichment: Pre-reading Ruth 2.1-7

What is the result of pre-reading a passage of biblical narrative? In Ru 2.1-7 the underlining and shading show that the author used two disjunctive clauses flanking two appositional phrases to describe Boaz (1). The next disjunctive clause in these verses also refers to Boaz, this time to his arrival at the field (4). The shading (quotations) shows the increasingly dialogical nature of the story (5-7), as well as the use of preterites within the direct speech of the servant's report on Ruth's actions (v. 7). The sequence of three preterites (3) stands out from the rest of the passage (there are no other consecutive preterites), suggesting that these actions form some sort of anticipatory climax.

Having been pre-read, these verses no longer consist of either a single block of text or 105 individual concatenated words, but are revealed as a series of brief functional units of two to four words that together tell a well-crafted story:

יּוּלִנְעָמִי מִיִּדְע לָאִישָׁהּ | אִישׁ גּבּוֹר חִיל | מּמּשְׁפּחת אֱלִימִלְדְּ | וּשְׁמוֹ בּעז: יּוֹתֹאמֶר רוּת הַמּוֹאֲבִיָּה אֶל־נָעָמִי | אֵלְכָה־נָּא הַשְּׂרֶה וַאֲלַקֵּטָה בַשִּׁבֵּלִים | אַחַר | אֲשֶׁר אֶמְצָא־חֵן בְּעִינִיו | וֹמֹּאמֶר לָה לְכִי בִתִּי: יּוֹתּלֶדְ וֹתִּבֹוֹא וַתְּלֹקִטַ בַּשְּׂרָה | אַחָר | אַחָר | אַשֶּׁר מִקּיבָה | חָלְקַת וֹתֹּאמֶר לָה לְכִי בִתִּיבְּ וֹתְלַבְי וֹתְּלַבְּטַ בַּשְּׂרָה | אַחָר בְּעִי וֹ בְּבָּיְה חִיּא הַבְּיִּרִם | וִיֹּאמֶר מִמְּשְׁרֵח הָוֹה הַשְּׁרָה בְּעִילְ | בְּעָרָה הַוֹּא מִבְּירִם | וְיִּאמֶר לֵּנְעָרוֹ | הַנְּצָרְה וֹ הַנִּצְרָה הַוֹּאת: יְבָּרֶבְּךְ יהוה: יֹּוֹיאמֶר בּעֵז לְנַעֲרוֹ | הַנִּצְבְ עַל־הַקּוֹצְרִים | לְמִי הַנְּעֲרָה הַוֹּאת: יְנִיבְרָה הַוֹּאב: עַל־הַקּוֹצְרִים | לְמִי הַנְּעָרָה מוֹאֲבִיּה הִיא | הַשְּׁבָּה עִם־נָעֲמִי מִשְּׁרֵה מוֹאָב: יְנִתְר מוֹאָבִיה וֹתְבוֹץ וֹתְבוֹת מִשְׁה הַבַּיִת מִעְּם: בַּעְלָּרִים | אַחֲרֵי הַקּוֹצְרִים | וַתְּבוֹא וַתִּעְמוֹר | מֵאָז הַבּּקֶר וְעַר הַנְּבָּיִת מִעְּם: בְּעָלְיִים | אַחָרֵי הַשְּבִּים | וֹתִבוֹא וַתִּעְמוֹר | מֵאָז הַבּּקֵר וְעַר הַנְּבָּיִה הָבִּית מִעְטִב: הַקּוֹצְרִים | וַתְּבוֹא וַתִּעמוֹר | מֵאָז הַבּּקִר וְעֵר בִּמְּה הַבִּיִת מִעָּם: בְּתָּר הִנְּבִית מִעָּם:

Kev

<u>Double underline</u> preterite (wayyiqtol)

Single underline disjunctive clause (waw+non-finite-verb)

Wavy double underline clause-initial particle

Shaded quotation

major disjunctive accent (as described above)

# Lesson 26

#### I-1 VERBS

Verbal roots that begin with 2 are weak whenever the first radical of a verbal form is followed by silent *šewa*, since the 2 assimilates to the following consonant. Verbs I-2 are therefore weak throughout *hifil* and *hofal*, and in some forms of *nifal* (P, Ptc) and *qal* (F, Pr, V, NC). They are strong throughout all three D-stems, and in some conjugations of *nifal* (F, Pr, V, NC) and *qal* (P, NA, Ptc). This general pattern is the same as the I-3 verb (below), so that some forms of these roots are exactly alike, and the lexical form can be determined only by knowing the vocabulary or from context, or both.

Stem	Weak Forms	<b>Strong Forms</b>	
Q	F, Pr, V [NC,NA]	P, Ptc [NC, NA]	
N	P, Ptc	F, Pr, V [NC,NA]	
D, Dp, Dt	None	All forms	
Н, Нр	All forms	None	

When the first radical of a verbal form is followed by silent šewa (e.g., יְבְּיִשׁל), the initial ג' assimilates to the following consonant and doubles it. Each of the following pair of forms has the same parsing; the second verb of each pair is I-1.

Form	Root	Parsing	Gloss	Dageš forte		
נְנְשָׁל	משל	3ms N P	He was kept	In will the initial –I of will has assimilated to the I; the –I is		
נגַש	נגש	JIIIS IN F	$He\ approached$	the prefix of the <i>nifal</i> perfect.		
יבְזשׁל	משל	0 O F	He keeps (will keep)			
יפל	נפל	3ms Q F	$He \ falls \ (will \ fall)$	In יפל the initial –ג of נפל has assimilated to the ב.		
הַמְשִׁיל	משל		He caused to keep			
הָצִיל	נצל	3ms H P	He rescued	In נצל has assimilated to the נצל has assimilated to the נצל.		

- 1. The primary clue that a verbal form is from a I-3 root is that there are only two radicals, the first of which is doubled (if there is any type of stem or subject prefix).
- 2. If the second radical of a I-J root is a guttural or ¬, the root is like the basic verb (J does not assimilate).
- 3. Roots that are both I-1 and hollow (vowel-medial, e.g., סונה) follow the rules of the hollow verbs (Lesson 28), not I-1 verbs.
- 4. Some forms of I-1 roots in Q look exactly like I-7 forms (Lesson 30).

#### 26.1 I-1 Verbal Roots in Qal

There are three main types of I-3 verb (creatively called Types I, II, and III). Type I occurs in all stems, Type II in Q of some verbal roots; Type III consists of only one verb (נתן). There is no distinction in the other stems (i.e., the differences between Types I, II, & III only appear in qal).

#### $26.1.1 \ Type \ I (Q \ F \ with \ holem)$

This is the most common type of I-2 verb; when the initial 2 is followed by silent  $\check{s}ewa$  it assimilates to the second radical and doubles it. Type I verbal forms from I-2 roots are therefore weak throughout the H-stems (hifil, hofal), in qal imperfect (Q F) and preterite (Q Pr), and in nifal perfect (N P) and participle (N Ptc). This skeleton paradigm shows the forms of Type I verbs that are affected (weak):

	Type I	Q	N	Н	Нр
P	3ms	נָפַל	נפַּל	הִפִּיל	הָפַּל
$\mathbf{F}$	3ms	יִפֹּל	יָנָפֵל	יַפִּיל	יָפַּל
V	ms	נפל	הָנָפֵל	הַפֵּל	
	mp	נפְלוּ	הָנְפְלוּ	הַפִּילוּ	
NC		נפל	הָנָפֵל	הַפִּיל	הָפַּל
Ptc	ms	נפל	נפּֿק	מַפִּיל	ؽؘڟٙڔ

- 1. Forms in shaded spaces are not weak ("---" means that this form does not occur).
- 2. The prefix and its vowel are unaffected (except in Hp, where the prefix vowel is always qibbus).
- 3. The endings and vowels after the second radical are the same as those of the basic verb.

#### 26.1.2 Type II (Q F with patah)

These verbs differ from Type I only in qal imperfect, preterite, imperative, and infinitive construct; all other forms are the same as Type I (above). The paradigm shows only the weak forms of this type of I-1 verb, using and infinitive construct; all other forms are the same as Type I (above).

Type	II (Qal)	ענגש√		לקח√	
10	3ms	יָבַּשׁ	he approaches/will approach	יִּקַח	he takes/will take
F	3mp	יְנְשׁר	they approach/will approach	יקחו	they take/will take
D.,	3ms	רַיִּנִשׁ	and he approached	וַיִּקַח	and he took
Pr	3mp	רַיְנְשׁר	and they approached	וַיִּקְחוּ	and they took
v -	ms	נַש	Approach!	קח	Take!
V	mp	נשר	Approach!	קחו	Take!
NC		ؿؙڛٙڗ	[to] approach	خَلَىٰں	[to] take

- 1. The root sign  $(\sqrt{})$  is used in studying Hebrew to show that we are discussing or describing forms from a particular verbal root.
- 2. *Qal* imperfect has *patah* after the second radical.
- 3. In Q imperative and infinitive construct the initial 3 drops off (apocopates).
- 4. A final ¬- is added to Q NC, which has two *seghols* (two *pataḥ*s in II- and III-guttural roots), and looks just like Q NC of some I-¬ verbs (below).
- 5. The forms of the verb לכו look just like the forms of a I-J verb (Type II); any verbal form with און מיים or און is therefore a form of און is the only I-ל verb that does this. The medial ploses dages forte before sewa; cf. 3 mp Q F (above).

III.26. *I-*: *Verbs* 223

## 26.1.3 Type III (נתן only)

The most common I-1 verb (nearly 2000x in Biblical Hebrew), וחן, is the only verb of this type. In nifal (the only non-qal stem in which it occurs), it is like Type II (above). Its main difference from other verbs in qal is that the final  $\$ assimilates to consonantal PGN endings:

The other forms of נתן look like Type II (above), except that its stem vowel is *sere*. In addition, Q NC lacks both i's.

F	3ms	יִתּן	He gives/will give
	3mp	יִהְנוּ	They [will] give
Pr	1cs	וָאֶתֵן	I gave
	3ms	וַיּתֵן	He gave
V	2ms	נילן	
		ּתְנָה	Give!
	2mp	רְנוּ	
NC		תֵת	to give
	+1cs sfx	תִתִּי	my giving
	+2ms sfx	ننئك	your giving

A paradigm listing all forms of נתן that occur in Biblical Hebrew follows the I-2 paradigm (Appendix E).

Like the strong verb (Lesson 18), I-3 verbal roots appear in two basic forms in *nifal*, with a doubled second radical (P, Ptc) or a doubled first radical (F, Pr, V):

- 1. In the perfect and participle, the initial -3 assimilates to the second radical. The -3 is the -3 prefix of the *nifal*.
- 2. In the other conjugations, the -3 of the *nifal* prefix assimilates to the initial -3 of the verbal root; these forms look just like the strong verb. The visible -3- is the initial radical of the verbal root.
- 3. Unlike *qal*, the *nifal* of I-3 verbal roots appears in only one set of forms.

## 26.3 Hifil & Hofal (H, Hp) of I-1 Verbal Roots

Since the nun is assimilated in all forms of the hifil and hofal, the initial  $\rightarrow$  of I-2 verbal roots that occur only in the H-stems (e.g., ננד , ננד , ושל, ושל, ושל) never appears:

		לגד√			
		Н	Hp	Н	
P	3ms	הְגִּיד	הָנֵּר	הִשִּׂיג	
$\mathbf{F}$	3ms	יַנִּיד	*	רַשִּׂירג	
$\mathbf{Pr}$	3ms	וַיִּגָּד	ַרַבָּב <u>ַ</u>	רַיַּשֵׂג	
V	ms	הַגִּר			
NC		הַגִּיד			
Ptc	ms	בַזגִּיד		בַזשִּׂיג	

<sup>\*</sup>Forms marked with "---" do not occur; Hp of LWI does not occur.

## 26.4 Frequency

This table lists all I-2 verbs that occur fifty times or more in Biblical Hebrew.

נתן	give	1994x	נבא	$prophesy\left( \mathbf{N}\right)$	115x
נכה	hit, $wound$ , $defeat$ (H; once each in N, Dp)	504x	נצב	$take\ one's\ stand/place\ (N,H)$	75x
נשא	lift, carry, forgive	651x	נבט	look at, pay attention (once in D; therefore "always" ロュー)	70x
נפל	fall	433x	נצח	lead (D)	65x
נגד	tell; declare, report, announce (H; always ७३-)	369x	נצר	watch, guard	63x
נטה	stretch out; turn	215x	נטע	plant	57x
נצל	$snatch,  rescue,  deliver  ({\rm H})$	208x	נדח	$be\ scattered\ (N); scatter\ (H)$	51x
נגע	touch; reach, come to	150x	נכר	$recognize$ (H); a few times in N, D; therefore usually $\exists \exists$ -	50x
נסע	depart, break camp	146x	נשג	overtake (H; always ゴロ-)	50x
נגש	approach, come near	125x			

<sup>179.</sup> This assimilation always takes place because the first radical of every form in H and Hp is followed by silent  $\check{s}ewa$ .

# $26.5\ Vocabulary$

depart, break camp, travel	נָסַע	.395	prophesy (N)	נָבָא	.387
fall	נֿפּֿק	.396	look at, pay attention to (H)	נָבֿמ	.388
$\overline{\ \ take\ one's\ stand/place;\ be\ assigned\ (N)}$	נָגַב	.397	tell; report, declare, announce (H)	נָגַר	.389
lead (D)	נֿגֿע	.398	touch; reach, come to	נָגַע	200
rescue, deliver; snatch (all H)	נָצַל	.399	blow, assault; plague	נָגע	.390
watch, guard, keep, protect	נָצַר	.400	come near, approach	נָגַש	.391
lift, carry; forgive	נְשָׁא	.401	be scattered (st. vb.)	נָדַת	.392
give	נָתַן	.402	plant	נֿֿהֿמ	.393
			pretend (N); recognize (H)	נָכַר	.394

## 26.6 Exercises

After you have studied the I-1 verb, gloss these texts, and then parse all of the I-1 verbs in Genesis 11.27-13.14.

Gen 32.30; 2ms V with $\pi_{\tau}$ - ending; Jacob	ַנְיִּשְׁאַל יַעֲלְב וַיּאמֶזר הַגִּידָה־נָּא שְׁמֶזְ	.1
Ex 17.2; דיב strive (3ms Q Pr); Moses	וַיָּרֶב הָעָם עִם־מֹשֶׁה וַיּּאמְרוּ תְּנוּ־לָנוּ מַיִּם וְנִשְּׁתֶּה	.2
1 Sa 8.6; אַרַע but it was wrong (evil, wicked); 2ms V with הַ- ending; פלל pray; Samuel	וַיֵּרַע הַדָּבָר בְּעֵינֵי שְׁמוּאֵל כַּאֲשֶׁר אָמְרוּ תְּנָה־לָנוּ מֶלֶךְ לְשָׁפְּטֵנוּ וַיִּתְפַּלֵל שְׁמוּאֵל אֶל־יְהוָה:	.3
1 Sa 14.43; Saul, Jonathan	וַיּאמֶר שָׁאוּל אֶל־יוֹנָתָן הַגִּידָה לִּי מֶה עָשִּׁיתָה וַיַּגֶּר־לוֹ יוֹנָתָן	.4
Is 63.15; זבל dwelling	הַבֵּט מִשְׁמַיִם וּרְאָה מִזְּבַל קִדְשְׁךְ וְתִפְאַרְתֶּךְ	.5
Jr 1.8; ירא fear, be afraid	אַל־תִּירָא מִפְּנֵיהֶם כִּי־אָתְּךּ אֲנִי לְהַצִּלֶךְ נְאָם־יְהוָה:	.6
Am 7.15 בון (2ms QV הלך); the speaker is Amos	וַיִּקְחֵנִי יְהנָה מֵאַחֲרֵי הַצֹּאן וַיֹּאמֶר אֵלֵי יְהנָה לֵךְ הִנָּבֵא אֶל-עַמִּי יִשְׂרָאֵל:	.7
Gen 3.6	וַתִּקַח מִפָּרִיוֹ וַתֹּאכֵל וַתְּתֵן גַּם־לְאִישָׁה עִפָּה וַיֹּאכַל:	.8
Ps 56.14a [ET 15a]; this nomenclature means that the English and Hebrew texts are divided differently; in English this verse is Ps 56.15	פִי הִצֵּלְתָּ נַפְשִׁי מִפְּשֶׁר	.9
Ps 121.6; בָּה is a 2ms suffix; מָבָת moon	יוֹמָם הַשֶּׁמֶשׁ לֹא־יַבֶּבָּה וְיָרֵחַ בַּלְיְלָה:	.10
1Kg 20.35	וְאִישׁ אֶחָד מִבְּנֵי הַנְּבִיאִים אָמַר אֶל־רֵעֵהוּ	.11
	בִּדְבַר יְהוָה הַכֵּינִי נָא וַיְטָאֵן הָאִישׁ לְהַכֹּתוֹ:	
Gn 9.13; קֹשֶׁת bow (n.)	אֶת־קשְׁתִּי נָתַתִּי בֶּעָנָן וְהָיְתָה לְאוֹת בְּרִית	.12

Gn 34.16	וְנָתַנּוּ אֶת־בְּנֹתֵינוּ לָכֶם וְאֶת־בְּנֹתֵיכֶם נִקַּח־לְנוּ	.13
	וְיָשַׁבְנוּ אָתְּכֶם וְהָיִינוּ לְעַם אֶחָר:	
Ex 20.7; שָׁי vanity, in vain; מכן acquit,	לא תִשָּא אֶת־שֵׁם־יְהוָה אֱלֹהֶיךּ לַשָּׁוָא	.14
leave unpunished	פִּי לֹא יְנַקֶּה יְהוָה אֵת אֲשֶׁר־יִשָּׂא אֶת־שְׁמוֹ לַשְּׁוְא:	
Jos 3.6; Joshua	וַיֹּאמֶר יְהוֹשֻׁעַ אֶל־הַכּּהָנִים לֵאמֹר	.15
	שְׁאוּ אֶת־אֱרוֹן הַבְּרִית וְעִבְרוּ לִפְנֵי הָעָם	
	וַיִּשְׂאוּ אֶת־אֲרוֹן הַבְּרִית וַיֵּלְכוּ לִפְנֵי הָעָם:	
m Jg~4.7; במור $draw~[pull]~[out]; הכורן host,$	וּמָשַׁרְתִּי אֵלֶיךְ אֶל־נַחַל קִישׁוֹן אֶת־סִיסְרָא	.16
multitude; tumult, confusion; Kishon, Sisera, Jabin	יָבִין וְאֶת־רִכְבּוֹ וְאֶת־הֲמוֹנוֹ	
Disera, vabin	וּנְתַתִּיהוּ בְּיָדֶך: שַׂר־צְבָא	
2 Kgs 19.7; שְׁבוּעָה report, rumour; וְשָׁב	הְנְנִי נֹתֵן בּוֹ רוּחַ וְשָׁמֵע שְׁמוּעָה	.17
$3 \operatorname{ms} \operatorname{Q} \operatorname{P} + w < $ ישוים, return, go back	וְשֶׁב לְאַרְצוֹ וְהִפַּלְתִּיו בַּחֶרֶב בְּאַרְצוֹ:	
${ m Jr}$ 1.9; נְחַתִּי may be performative (§10.9)	וַיִּשְׁלַח יְהוָה אֶת־יָדוֹ וַיַּנֵּע עַל־פִּי	.18
	נּאמֶר יְהנָה אֵלֵי הִנָּה נָתַתִּי דְבָרֵי בְּפִיף:	

## 26.7 Enrichment: Participant Reference

Noting the preterites, quotation formulae, and  $wayh\hat{\imath}$ -clauses in a biblical narrative helps us study the text more carefully (Lesson 25), but other types of information in narrative also need to be recognized and accounted for. One that can be especially helpful in understanding the author's intention in a passage is *participant identification*. You have probably noticed that the biblical authors tend to identify the main characters (actors) in the story, either by name, or title, or both.

In Genesis 16, for example, the use of appositional descriptors underlines the dysfunctionality of the triad of Sarai, Hagar, and Abram (to name them in the order in which they appear in the story). The passage begins with three disjunctive clauses (Gn 16.1) that set the stage for the story by identifying the major participants, Sarai and Hagar:

```
1aיַלְהָה לֹּה אֲבְרָם לֹא יִלְדָה לֹוֹNow Sarai, Abram's wife, had not born [a child] to/for him,1bיַלְה שִׁבְּרָם לֹא יִלְדָה לֹוֹיִלְה שִׁבְּרִם לֹא יִלְדָה לֹוֹ1cיַלְה שִׁבְּרִם לֹא יִלְדָה לֹוֹand she had an Egyptian maid,1cיַבְּרָה לָוֹןand her name was Hagar (Gn 16.1).
```

Sarai is identified by her relationship to Abram, and Hagar in relationship to her, as well as by her ethnicity. Abram is mentioned only to establish his relationship to Sarai—to "remind" readers that Sarai was his wife.

In Gn 16.2, Sarai is explicitly named as the subject of the leading preterite, but this is a necessary identification. Since two women were named in v. 1, the 3fs preterite בַּהַאבֶּהְר requires an explicit subject in order for the reader to know—as the quotation begins—which woman spoke to Abram. At the end of the verse, when Abram acquiesced to Sarai, both actors, already named at the beginning of the verse, are again called by name. On the other hand, Sarai does not mention Hagar's name, referring to her merely as "my maid" (שַׁבַּתְּהָר).

```
... בַּתְּאֶלֶּי שֶׂרֵי אֶל־אַבְּרָם And Sarai said to Abram, "... and Abram listened to Sarai's voice (Gn 16.2).
```

In Gn 16.3, both Sarai and Hagar are identified as fully as they were in v. 1, and Abram is named "in both directions"—Sarai as his wife, and he as her husband, probably to highlight the tangled relationships that are being created:

III.26. *I-*: *Verbs* 227

```
בּתְבֶּרְם שֶׁרֵי אֵשֶׁת־אֲבְּרָם And Sarai, Abram's wife, took Hagar, the Egyptian, her maid, ...

מִּת־הָנָר הַמִּצְרִית שִׁפְּחְתָה the Egyptian, her maid, ...

מוֹ אַרָּה לְאַבְרָם אִישָׁה לוֹ לְאִשָּׁה:

and she gave her to Abram her husband, to become his wife (Gn 16.3).
```

When the relationship between Hagar and Sarai deteriorates (Gn 16.4), the author places Sarai and Abram on the same level by introducing both of their quotations with both names:

```
... בְּהַאָּמֶר שֶׁרֵי אֶל־אַבְּרָם And Sarai said to Abram, "... (Gn 16.5) ... בְּיִאנֶר אַבְרָם אֶל־שָׁרִי and Abram said to Sarai, "... (Gn 16.6)
```

Throughout this brief conversation, Hagar is again demoted implicitly, since she is not called by her name, but merely called "my/your maid". At the end of the story, however, Hagar is named three times—always as the subject of the verb ילד (a preterite [15a], a perfect in a relative clause [15b], and an infinitive construct in a temporal clause within the final disjunctive clause [16]).

```
אחל אַבְרָם בֵּן And Hagar bore Abram a son, בּיִּלְרָא אַבְרָם שֵׁם־בְּנוֹ and Abram called the name of his son, whom Hagar bore ... (Gn 16.15) (now Abram was eighty-six years old when Hagar bore Ishmael to Abram). (Gn 16.16)
```

Although she is not called Abram's "wife" after v. 3, at the end of the story she is no longer defined in terms of her relationship to Sarai, but in her own right as the mother of Ishmael, which implies some change in her standing within the home.

In Genesis 18.1-5, the author's ways of refering to the participants suggests that Gn 18.1-15 (the story of Abraham's hospitality and the repeated promise of an heir) was meant to be read as the consummation of the story recorded in Gn 17 (the institution of the covenantal sign of circumcision and its attendant promises).

The narrator identifies the subject of the first clause by name (יהוה), but does not name another subject until Gn 18.6a (below); he instead uses pronominal suffixes, an independent pronoun, and PGN affixes. Nor does he identify the pronominal object of the preposition (אָלִיוּ). The significance of this lack of identification again comes from the tendency of Hebrew narrative to identify participants (one of the functions of the passive stems is to avoid identifying the subject).

In fact, apart from "Yhwh" (18.1a) the participants in these verses are identified only by pronouns and generic nouns (i.e., שׁלְשׁים אַנשׁים (18.2a):

```
וַיַּרָא אֵלַיו יהוה בָּאֵלנִי מַמְרֵא
                                        YHWH appeared to him among the oaks of Mamre
                                                                                                        1a
    ... והוא ישב פתח־האהל (now he was sitting at the entrance to the tent ...)
                                                                                                        1b
                  מוֹשָּׁא עִינָיו and he lifted his eyes ... עַלִיו and he saw ... near him
                                                                                                        2a
                                                                                                        2b
              מחל and he saw
... בְּיִרְא לִקְרָאְרָם
and he ran to meet them ...
and he bowed to the ground.
                                                                                                        2c
                                                                                                        2d
                                                                                                        2e
                        ... ביאמר and he said, "... (18.3)
                                                                                                        3a
                       ... ויאמרו and they said, "...
                                                                                                        5d
```

During his speech (3b-5c), he does not identify himself except as "I" (as 1cs verbal PGN affix) and מַבְּדֶּךְ "your servant". There is no contextual clue to his identity, except that he was a male, who was authorized to offer the hospitality of his home to three strangers, and who was also conscious of the social niceties of abasing himself ("your servant").

Only after the "three men" accept this unnamed person's offer of hospitality (18.4-5) does the author call him "Abraham" (18.6a), and then, as if to confirm or reinforce his identity, names "Abraham" as the subject of two of the next three narrative clauses:

The point is that this repeated "non-identification" of the subject, followed by his repeated identification *by name* is that these verses—and the story that they open—were written as part of the preceding story: they do not record a meal isolated from the promises and commandments of Gn 17, but rather the meal that ratifies the covenant that had just been sealed by circumcision (17.23-27).<sup>180</sup> This contextual setting also explains the promises about Sarai's rôle in the covenant's fulfillment (18.9-15; cf. 17.15-16), and Yhwh's musings about telling Abraham what he [Yhwh] was about to do (18.17-19).

Because we read the biblical stories having heard them in sermons and Bible lessons, we often find it difficult to read them *as they were written*, so that in this case (for example), we already "know" that Abraham is the main participant in verses 1-5, even though he is never identified (English versions tend to supply "Abraham" in these verses). Paying close attention to the Hebrew text—especially in light of the normally explicit nature of Hebrew narrative—reveals the misleading nature of this chapter break, and encourages us to read the story *in light of* the covenantal statements of Gn 17.

Finally, this table lays out all participant references in Ruth 2.1-7. You can study the manners of reference (proper name, noun, independent pronoun, pronominal suffix, verbal PGN affix), and their relationship to the person(s) mentioned. This sort of exercise will help you focus on *how* the author is telling his story, which is in turn a clue to how he or she intends us to understand it.

#### Person referred to & Manner of Mention

Others	Boaz	Ruth	Naomi	"Voice"	V
	לְנָעֲמִי		נְעֲכִיי	author	1
	בְּיֻרָּע לְאִישָׁה				
	אִישׁ נְבּוֹר חֵיִל				
	מָמִשְׁפַּחַת אֱלִימֶלֶךְ				
	ושמו בעז				
		וַתֹּאמֶר רוּת הַמּּאֲבִיָּה		author	2
	אֲשֶׁר אֶמְצָא־חֵן בְּעֵינָיו			Ruth	
			נְעֲבִיי	author	
		לָה	וַתֹּאמֶר	author	
		לְכִי בַּתִּי	•	Naomi	

	וַתֵּלֶּךְ		author	3
	וַתְבוֹא			
	וַתְּלַּקִּט		author	
	מָקֶרֶהָ		author	
אֲשֶׁר מִמִּשְׁפַּחַת אֱלִימֶלֶךְ בעז			author	
בֹעַז			author	4
רַיּאמֶר			author	
			Boaz	
לוֹ			author	
וַיּאמֶר בֹעַז			author	5
	הַנְּעֲרָה הַוֹּאת		Boaz	
			author	6
	נַעֲרָה מוֹאֲבִיָּה הִיא הַשָּׁבָה עִם־נָעֲמִי מִשִּׁדֵה מוֹאָב	נָעֲכִי	Boaz's servant	
	וַתּאמֶר וַתָּעֲמִר וַתַּעֲמִר		Boaz's servant	7
	בּעַז בּעַז רַיֹּאמֶר לוֹ	נַתְּבוֹא מִקְרֶהָ מִקְרֶהָ בֹעֵז בֹעֵז בֹעֵז בֹעֵז בֹיִאמֶר בֹעֵז הַנְּעֲרָה הַוֹּאת הַשָּׁבָה עִם־נָעֲמִי מִשְּׂרֵה מוֹאָבִיָּה הִיא מִשְּׂרֵה מוֹאָבִיּ וַתִּאמֶר וַתִּאמֶר	נַתְּלַקְּט נַתְּלָקְט מִקְרֶהָ בַּעֵז בַּעֵז נִיֹּאמֶר בִּעֵז הַנְּעֲרָה הַזֹּאַת הַנְּעֲרָה הִזֹאַת בַּעֲרָה הִזֹאַת הַנְּעֲרָה הִזֹאַת הַשְּׁרֶה מוֹאָביָה הִיא הַשְּׁרֶה מוֹאָב הַשְּׁרֶה מוֹאָב הַתְּעֲמִי	נַתְּבוֹא author מַקְרֶהְ מִקְרֶהְ author מִקְרֶהְ מִקְרֶהְ author בעז author בעז author פעז author Boaz מעלר בעז מעלר בעז מעלר בעז author שנייר בעז מעלר בעז Boaz מעלר בעז מעלר בעז מעלר בעז מעלר בעז Boaz מעלר בעז הישָרָה מוֹאֶביָה הִיא בעַרָה מוֹאֶביָה הִיא משְרֵה מוֹאֶביָה הִיא בעַר בעז משְרֵה מוֹאֶביָה הִיא משְרֵה מוֹאֶביָה הִיא בעַר בעז מעלר בעז מעלר בעז מעלר בעז מעלר בעז בעַרָה מוֹאֶביָה הִיא

# Lesson 27

## PRE-READING A BIBLICAL POEM

Poetry has been called the "other use [or "kind"] of language"; it does not communicate like "ordinary" speech or thought, but rather functions as language "for its own sake"; this suggests that it needs to be read in a different manner. Nor is this "other kind" of language limited to the "poetic books" (so-called), but also occurs widely throughout the prophetic books, so that nearly one-half of the Hebrew Bible is poetic.

A major challenge in reading a biblical poem in Hebrew is that a careful translation will often not "sound right". There are several reasons for this: (1) poetry's linguistic "compression" often yields ambiguous syntax, especially in non-verbal clauses; (2) poetry often uses unusual or rare vocabulary; (3) verbal conjugations in poetry do not have the same functions as in narrative; (4) scholars disagree about the nature and structure of biblical poetry, so that the results of their studies differ; and (5) the translation tradition in English often controls or determines the English text.

All of these reasons (there are more) mean that it is crucial to translate the Hebrew text *before* studying, or checking, published translations.<sup>181</sup>

This lesson presents some points to consider when trying to understand a biblical poem; it aims to protect us from interpreting the text based only on our impressions by encouraging us to pay close attention to specific aspects of the text itself. These "steps" should prepare you to begin to read a biblical poem as a poetic text.

#### 27.1 Lineation: One Clause per Line

Begin by dividing the poetic text into clauses, and then making each clause a separate poetic line. [A clause consists of a subject (topic) and predicate (comment).]<sup>182</sup> In doing this, you *must not assume* (1) that a verse contains a certain number of lines; or (2) the validity of the layout in either BHS or the English versions.

#### 27.1.1 Nominal/Substantive Subjects & Objects

First, list the nouns in the poem, keeping construct chains together. There are nine in Ps 117, three of which are in construct:

Nouns	Construct	Absolute
-1	כָּל־גוֹיִם	יהוה
1 -	כָּל־הָאָמִים:	
		חַסְרּוֹ
2	וֶאֱמֶת־יהוה	
		יה

181. You will also find that commentaries and reference grammars often justify traditional renderings. These comments are not meant to disparage the work of Bible translators, in light of the very severe constraints under which translators work—there is simply not time to do detailed research, and so the tendency is to default to the standard. [Other considerations also skew the process, such as the public's desire for what is familiar.]

182. Poetic passages in BHS were arranged typographically by the editor(s); don't assume that the lines, or even the half-lines (separated by an extra space, called a *caesura* [Lat., "cut"]), correspond to poetic lines—they may or may not.

Nouns tell us what a poem is *about*—its topic. Two of these six nominal phrases refer to humanity ("all" people), the other four refer to YHWH. The repeated divine name (in two forms) suggests an *inclusio* or "envelope" (because the same form "envelops" a section of text).

#### 27.1.2 Verbal Predicates

After listing the nominal forms, list the verbs, again in sequence; it can be helpful to divide this list by conjugation (there is no column for conjugations that do not occur), and to parse each verbal form.

Verbs	Imperative	Perfect	Parsing
1	הַלְלוּ		2mp DV
	שַבְחוּהוּ		2mp DV+3ms
		נָבַר	3ms QP
2	הַלְלוּ		2mp DV

Verbs tell us what the poet says *about* the topic revealed by the list of nouns: three of these forms (all *piel* imperative) describe an act of worship or praise, one (גבר) describes rank or position. The *inclusio* suggested by the list of nouns (above) is even more apparent here where the same form (קַלְלָּלוּ) is repeated. As it does in Ps 117, any aspect of verbal morphology (conjugation, PGN, stem)—or more than one, in combination—can reveal the poem's structure.

#### 27.1.3 Clausal Lineation

In order to have some control over our "reconstruction" of the poem, we can make each clause a single poetic line, based on its subject and predicate (no matter how long or short the resultant line). When the two lists are thus combined, they yield very nearly all of Psalm 117, except for one conjunction (2a) and two prepositional phrases (2a, 2b):

	Subject	Object	Imperative	Perfect
$1a^{184}$	כָּל-גּוֹיִם	יהוה	הַלְלוּ	
1b	כָּל־הָאָמִים:		שַׁבְּחוּהוּ	
2a	חַסְּדוֹ			נָבַר
<b>2</b> b	וָאֱמֶת־יהוה			
2c		יה	הַלְלוּ	

When we add the conjunction and prepositional phrases to the lines, we realize that the first prepositional phrase is "part of" the predicate of 2a, and that the second *is* the predicate of 2b. The resultant full text is organized by line, so that we can translate the poem and then begin to analyze the particulars of its semantics and syntax.

	Predicate	Subject	Object	Predicate	Conj.
1a		כָּל־גּוֹיִם	יהוה	הַלְלוּ	
1b		כָּל־הָאָמִים:		שַבְחוהו	
2a		חַסְרּוֹ		נְבַר עָלֵינוּ	בִּי
<b>2</b> b	לְעוֹלָם	נֶּמֱמֶת־יהוה			
2c			יה	הַלְלוּ	

- 183. A quick glance at nearly any translation of a biblical poem will reveal single clauses divided between two lines (or more), largely based on the theory that poetic lines had roughly the same length.
- 184. Each line is identified by its verse number and a letter; this is conventional in reference works, commentaries, and other sources.

You may wonder what you have learned that makes it worth doing this rather than merely translating the poem. The point is that this is intended to help ensure that you read *this* text in Hebrew, rather than merely repeat what you have heard or read that it says. This is only a beginning—the first few of many things to consider in studying a biblical poem—but it should help give some form to the poetic text before you.

sanctuary, holy place	מקדש	.411	[a] blessing	בְּרָכָה	.403
dead (adj.)	מֵת	.412	breath, idol; vanity; Abel	הָבֶל	.404
[a] witness	ער ערָה	.413	cry out [for help], shout (cf. צעק)	וָעַק	.405
reach, overtake (H)	נְשַׂג	.414	strange, foreign; illicit	بَار	.406
only, surely (often begins clause)	רַק	.415	disgrace, reproach	חֶרְפָּה	.407
cry out [for help], shout (cf. זעק)	גָעַק	.416	sin, miss [a mark]	אמָק	.408
bird, insect [any flying thing]	עוֹף	.417	sin, error, fault; sin-offering	ַדַּטָּאת	.400
bow, worship, do obeisance; show	שחה	.418*	Why?	בַורוּעַ	.409
respect or honor (mainly Dt)	11114	.410*	sunrise, east	מזרח	.410

27.5 Vocabulary

				√שחהע			Dt	
Р	3ms	השְׁתַּוְנָה	F	3 ms	יִשְׁתַּחֲנֶה	D <sub>m</sub>	3 ms	וַיִּשְׂתַחוּ
Р	3cp	השתחוו	Г	3mp	ישתחוו	$\Pr$	3mp	וַיִשִׁתַחור
V	mp	השתחוו					3fp	תשְׁתַּחֲנֶינָה
Ptc	ms	משְׁתַּחֲנֶה					NC	*185 הִשְׁתַּדְוֹת

#### 27.6 Exercises

This is the text of **Ps 114**, laid out more or less as in the Hebrew Bible. Divide it into lines (you should end up with sixteen), list the verbal predicates, and identify any repetitions.

```
1. בְּצֵאת יִשְׂרָאֵל מִמִּצְרָיִם בֵּית יַעֲלְב מֵעַם לעַז:
2. הַיְּחָה יְהוּדָה לְקְדְשׁוֹ יִשְׂרָאֵל מַמְשְׁלוֹתִיו:
3. הַיָּם רָאָה וַיָּנֹס הַיַּרְהֵן יִסֹב לְאָחוֹר:
4. הָהָרִים רָקְדוּ כְאֵילִים נְּבָעוֹת בִּבְנִי־צֹאן:
5. מַה־לְּךְ הַיָּם כִּי תָנוּס הַיַּרְהֵן תִּסֹב לְאָחוֹר:
6. הָהָרִים תְּרְקְדוּ כְאֵילִים נְבָעוֹת כִּבְנִי־צֹאן:
7. מִלְנֵי אָדוֹן חוּלִי אָרֶץ מִלְּפְנֵי אֱלוֹהַ יַעֲלְב:
8. הַהֹפְּכִי הַצוּר אֲנִם־מֵיִם חַלְּמִישׁ לְמַעִינוֹ־מֵיִם:
```

In this psalm you should see three sections that are clearly defined by the parallels between lines. The the question is *not* "Does this line parallel the other line of this *verse*?" but rather "How can we describe the relationship between this line and the next line (and the preceding)?"

<sup>185.</sup> The end of this word is pronounced as though there were two *waws*, the first a consonant, the second the *mater lectionis: -wôt*.

#### 27.7 Enrichment: Reading a Poem

Analyzing the lineation, semantics, syntax, and morphology of a biblical poem often reveals patterns that are obscured by the differences between languages. This table presents one approach to the preliminary study of a poem—"preliminary", because this analysis is not the poem's meaning, but is instead a way of forcing ourselves to pay attention to every aspect of a poem. We have no way of knowing in advance what will or will not help us establish the meaning of any particular poem; we therefore pay as close attention as possible to everything.

Ps 117

234

L.	MT/BHS	Semantics	Word Count	Syntax	Predicate
1a	הַלְלוּ אָת־יהוה כַּל־גּוֹיִם	a.b.c	5: 1.2.2	P/v - O - S/cc	2mp DV
1b	שַבְּחוּהוֹ כָּל־הָאָמִים:	$a^1+b^1 \cdot c^1$	3: 1.2	P/v+O – S/cc	2mp DV
2a	פִי גָבַר עָלֵינוּ חַסִּרוֹ	a.b.c	4: 2.1.1	ki - P/v - pp - S/cc	3ms QP
<b>2b</b>	וֵאֱמֶת־יהוֹה לְעוֹלָם	$c^1 \cdot a^1$	3: 2.1	w+S - P/pp	
2c	הַלְלוּ־יָה:	a.b	2: 1.1	P/v – O	2mp DV

Key	
-----	--

Key						
L.	line no.					
MT/BHS	The Masoretic text as represented by BHS					
Semantics	Each letter represents a functional semantic unit in the line (a construct chain, e.g., is a single					
	functional unit); repeated units in parallel lines have the same letter, with a superscript					
-	numeral if they are not exactly identical.					
$\operatorname{Word}$	The total number of words—groups of letters between spaces or linked by maqqef—in the line,					
$\operatorname{Count}$	followed by the number of forms in each of the semantic units identified in the "semantics"					
	column.					
Syntax	The syntax of the clause (these are all that apply to Ps 117):					
	P Predicate					
	/ consists of					
	v [finite] verb					
	pp prepositional phrase					
	O object ("direct" or "indirect")					
	S subject					
	/ function					
	cc construct chain					
Predicate	The parsing of the verbal predicate.					

Translation can be done in at least two stages: a very wooden, "interlinear" translation, designed to show the underlying Hebrew text, followed by a rendering into "sensible" and well-formed English:

- 1a praise-ye! YHWH all-of nations
- commend-ye-him all-of peoples **1b**
- for he-is-strong over-us his-lovingkindness 2a
- **2b** and-the-truth-of YHWH for-long-time
- 2cpraise-ye! YH
- Praise YHWH, all nations! 1a
- Commend him, all peoples! **1b**
- 2aFor his lovingkindness is strong over us,
- And YHWH's truth is strong for a long-time.
- 2cPraise YH!

# Lesson 28

#### Hollow (II-1/1) Verbs

Hollow verbal roots consist of two root consonants with a medial vowel. Their lexical form is qal infinitive construct (they are the only verbs not listed by  $3ms\ qal\ perfect$ ). Some verbs, for example, p, rise, stand, have medial sureq (- י -), others have medial hireq (- י -, e.g., שׁיִר, sing). The lexica identify their roots in different ways, so if you do not find the root listed with medial -۱-, try the same root with - ' - (or  $vice\ versa$ ). This skeleton paradigm compares the basic forms of the verb:

קום√		Q	N	Н	Нр
P	3ms	چם	נָקוֹם	הַקִּים	הוּקַם
${f F}$	3ms	יַקוּם יַקוּם	יקום	יַקים	יוּקַם
$\mathbf{v}$	2ms	קום	הקום	הָקֵם	,
NC		קום	הקום	הָקִים	הוּקַם
Ptc	ms	קם	נָקוֹם	מַקים	מוּקם

The hollow verbs are weak in all forms (apart from rare occurrences in the D-stems, when they have doubled medial -¬-, regardless of the stem vowel of the lexical form.

28.1 Hollow Verbs in Qal (Q)

		קום√	עיים√
	Qal	(II-1)	(II-')
	3 ms	קם	ψٔם
P	2mp	לַלְּתֶּם	מַמְמֶת
	Зср	קמו	שָׁבזר
	3ms	יָקוּם	רָשִׂים
$\mathbf{F}$	2fs	תָלִונִי	תְשִׁיבִיי
	2fp	הָלִמנָה	תְשֵׁמְנָה
Ъ	3ms	וַיָּקם	בשֶּיָּיַ
Pr	3mp	וַיָּלְוּמוּ	רַבְּשִׁיכזר
<b>3</b> 7	2ms	קום	שִׂים
V	2mp	קומו	שיכזר
NC		קום	שִׁים
NA		קום	שוֹם
	ms	לם	שָׂם
Ptc	fs	קמָה	שָׂמָה

- 1. There is no difference between II- and II- in the *qal* perfect and participle.
- 2. Since the  $3ms\ Q$  perfect and  $ms\ Q$  participle are identical, they cannot always be identified with certainty.
- 3. The original [lexical] vowel appears in the conjugations other than the perfect and participle.
- 4. In Q jussive and 2/3fp Q F, the stem vowel is often holem in verbs II-1 and segol in roots II-1:

	Qal	קום√	עיים√
_	2/3fp	תָּלְמְנָה	תָשֶׁמְנָה
J	3 ms	יָקם	בְּשֶׁם בֹּ

28.1a Unique Hollow Verbs

Although most hollow verbs have either medial -וֹ- (like מַלְּים) or - ' - (cf. שִּׁים), three are unique in qal:

1. אוֹב, "come, go, enter" (c. 2350x in Biblical Hebrew), is III-א, so its stem syllable is always open, and its stem vowel is always long (games in Q P and Ptc; and -i- elsewhere in Q):

	Qal		עוֹא√
P	2ms		בָאתָ
F	3ms		יָבוֹא
Pr	2ms/3fs		וַתְבוֹא
V	2ms		בוא
	2mp	בואו	באו
NC			בוֹא

2. "be ashamed" (126x in Biblical Hebrew), has *holem* (with or without 1) in all forms of Q, and *sere* as its prefix vowel in Q F and Pr.

	Qal	עוֹש√
P	1cp	בושנו
$\mathbf{F}$	2mp	תבושו
$\mathbf{Pr}$	3mp	וַיִבושו
$\mathbf{V}$	2fp	בוֹשְׁנָה
NC		בוש
$\mathbf{Ptc}^{186}$	mp	בוֹשִׁים

3. "die" (737x in Biblical Hebrew) has *siere* in Q P forms without consonantal endings, as well as in Q Ptc. Its other forms look like אום (above).

	Qal	לוּת√
P	3ms	מֵת
	3 fs	מֵתָה
Ptc	mp	מֵתִים

28.2 Hollow Verbs in Nifal (N)

	Nifal	לו-II) קום√	√יר) שִיר\ (II-י)
P	$3 \mathrm{ms}$	נַקוֹם	נַשׁוֹר
	2mp	נקרמתם	נשורתם
	Зср	נָקרמו	ָנשרר <u>י</u>
$\mathbf{F}$	3ms	יקום	ישור
	2 fs	תקונזי	תשורי
	2mp	תקומו	תשורו
Pr	3ms	וַיִּקוֹם	רַיִּשׁוֹר
V	2ms	הקום	השור
	2mp	הקומו	השורו
NC		הקום	השור
Ptc	ms	נָקוֹם	נְשׁוֹר

- 1. The stem vowel in N is either *holem* (most forms) or *šureq* (*nifal* perfect with consonantal PGN endings).
- 2. The prefix vowel in N is either *games* (P, Ptc) or *hireq* (F, V, NC, NA).
- 3. As in H (below), there is a helping vowel before consonantal PGN endings.
- 4. As in the basic verb, the prefixed -J is orthographically present in N P and Ptc, and assimilates to the first radical in the other conjugations in *nifal*.
- 5. Unlike the basic verb, the prefix vowel in the perfect and participle is long, since the syllable is open.
- 6. The form is identical for either type of stem vowel  $(-\hat{u}$  or  $-\hat{i}$ -).

28.3 Hollow Verbs in Hifil & Hofal (H, Hp)

	קום√	Н	Hp	Q (II-')	Q (II-1)
	3ms	הַקִּים	הוּקם	<u>ಥೆ</u>	קם
P	1cp	הַקַבּונו	הוֹלַמנוּ	שַבזנר	קַבונו
	3cp	הקימו	הוֹלַמוּ	שָׁבזר	קמו
	$3 \mathrm{ms}$	יָקים	יוּקַם	יָשִׂים	יָקוּם
$\mathbf{F}$	2 fs	תָלִימִי	תוקנזי	תָשִימִי	תָקונִיי
	2fp	הְקִימֶינָה	תּוּלַמְנָה	תְשִׁיבָ <i>ׁ</i> ינָה	תָלִמנָה
D	3ms	וַיָּבֶם	וַיּוּקַם	בַּשֶּׁלֵּם	וַיָּקם
Pr	3mp	וַיָּלִימוּ	וַיּוּקְ <i>ק</i> מוּ	רַיִּשיכזר	וַיָּלְוּמוּ
v	2ms	הָקֵם		שִים	קום
V	2mp	הָקִימוּ		שיכזר	קונוו
NC		ָדָק <b>י</b> ם	הוּקַם	שִׁים	קום
NA		הָקֵם	הוּקַם	שוֹם	קוֹם
D4 -	ms	מֵקִים	מוּקם	- ψ	קם
Ptc	fs	מֵקִימָה	הוּקַמָה	שָּׁמָה	קָּמָה

#### Hifil

- 1. The stem vowel in *hifil* is *hireq* in all forms except infinitive absolute and 2ms imperative (which have *sere*).
- 2. Its prefix vowel is *games* (H F, V, NC, NA) and *sere* (H P, Ptc).
- 3. In *hifil*, a helping vowel (1) joins consonantal PGN endings to the verbal root.
- 4. Q F and H F look alike in II-7 verbs, and must be distinguished by context; in the II-7 verbs they are distinguished by the stem (central) vowel, which will be a *u-/o-*vowel in Q and an *i-/e-*vowel in H.

#### Hofal

1. In Hp, the prefix vowel is always *šureq* (1). Its stem vowel is *pataḥ* or *šewa*. This skeleton paradigm displays the H-stems with *qal* of two hollow verbs.

In the hollow verbs the D-stems are usually replaced by another set of stems in which the second radical is reduplicated to create a tri-radical "root".

These stems, polel (P), polal (Pp), and hitpolel (Pt) correspond in function to piel (D), pual (Dp), and hitpael (Dt), respectively.

	קום√	Polel	Polal	Hitpolel
P	3ms	קוֹמֵם	קוֹמֵם	הִתְקוֹמֵם
	1cs	קוֹמַמִּתִי	קוממתי	התקוממתי
	3cp	קוֹבְיבוּר	קונימו	התקומיו
F	3ms	יקומם	יקומם	יִתְקוֹמֵם
	3mp	יְקֹרְבְ <i>ו</i> ְמֵר	יְקֹרְמֲמוּ	יתקומו
V	2ms	קוֹמֵם		הָתְקוֹמֵם
	2mp	קובונו		התקוממו
NC		קוֹמֵם	קוֹמַם	הָתְקוֹמֵם
Ptc	$\mathbf{ms}$	מְקוֹמֵם	מקומם	מִתְקוֹמֵם
ric	$\mathbf{fs}$	מְקֹוֹמֲמָה	מְקוֹמֲמָה	מִתְקוֹמְים

- 1. *Šewa* is the prefix vowel in the imperfect, preterite, and participle of both *polel* and *polal*.
- 2. Holem follows the first radical, either with or without the vowel letter (1).
- 3. If the form has a sufformative, *polel* and *polal* are identical, and can only be distinguished by context.
- 4. *Hitpolel* is directly analogous to Dt (*hitpael*), looking just like P with prefixed -ה. As in Dt, the -ה- of the prefix switches places (metathesizes) with the initial sibilant of the verbal root:

5. Hollow verbs rarely occur in D, Dp, or Dt. When they do, their middle radical is doubled yod (\*):

ברבר פרבר פרבר Restore me according to your word (Ps 119.28b); 2ms D V + 1cs

28.5 Frequency

This table lists all **twenty-three** hollow verbs that occur fifty times or more in Biblical Hebrew.

	Con Contraction	0500		1. () 1 1	100
בוא	come, go (in), enter	2530x	בוש	be(come) ashamed	126x
שוב	turn, turn back, return; repent	1055x	רוץ	run	103x
מות	die	737x	טוב	$be (come)\ good,\ pleasant$	90x
קום	rise, stand	624x	שִׁיר	sing	88x
מוֹב	$be\ good^{187}$	612x	שִׁית	put, place, set	87x
שִׁים	put, place, set	584x	נור	reside as alien, sojourn	81x
סור	$turn\ (aside); remove\ (H)$	298x	עור	awake, arouse	76x
כון	$be\ established; prepare\ (H)$	219x	לִין	spend the night, lodge	71x
רוֹם	$be(come)\ high,\ exalted$	195x	פוץ	$scatter, disperse  ({\rm intrans.})$	65x
בִין	understand, perceive	171x	רִיב	sue, strive, contend	64x
נוס	flee	160x	חִיל	be [writhe] in labor	57x
נות	$rest\ (Q); deposit\ (H)$	143x			

#### 28.6 Vocabulary

die	מוּת	.427	come, go [in], enter	בוֹא	.419
rest (Q); deposit (H)	נות	.428	be/become ashamed (st. vb.)	בוש	.420
flee	נוּס	.429	understand, discern	בִּין	.421
turn (aside); take away, remove (H)	סור	.430	reside as an alien (i.e., live in a land other than your native land; trad., sojourn)  alien; stranger (trad., sojourner)	נור נר	.422
awake, arouse	עור	.431	writhe, tremble; [be in] labour	<u>היל</u>	.423
scatter, disperse (instrans.)	פוץ	.432	be/become good, pleasant (st. vb.)	מוב מוב	.424
sue, strive, contend	ריב	.433	be established, fixed (in place); prepare (H)	כון	.425
[law]suit, strife, contention (n.)	ריב	.434	lodge, spend the night	לִין	.426

N.B.: The lexical form of hollow verbs is qal infinitive construct (= ms qal imperative).

#### 28.7 Exercises

After studying the hollow verbs, gloss these texts, parsing all verbal forms, *and then* locate and identify all hollow verbal forms in Genesis 14–15.

Is 60.1; דרח dawn, shine; אוֹר shine, give light	1. קוּמִי אוֹרִי כִּי בָא אוֹרֵךְ וּכְבוֹד יְהוָה עָלַיִּךְ זָרָח:
Ps 103.19	2. יְהוָה בַּשָּׁמֵיִם הֵכִין כִּסְאוֹ ומלכותו בפל משלה:

187. It is often difficult to distinguish the verb from the (predicate) adjective שוֹם. Furthermore, this verb does not occur in the imperfect; the imperfect function uses the I-' root שמב.

Ps 100.4; חָצֵר thanks, thanksgiving; חָצֵר court; 2mp H V < ירה praise, profess; thank (H)	באוּ שְׁעֶרָיו בְּתוֹדָה חַצֵּרֹתָיו בִּתְהִלָּה הוֹדוּ־לוֹ בָּרֵכוּ שְׁמוֹ:	.3
Ps 96.1-2; בשׂר proclaim, announce; הְשׁוּעָה victory, salvation	שִׁירוּ לְיהוֹה שִׁיר חֶדָשׁ שִׁירוּ לְיהוֹה כָּל־הָאָרֶץ: שִׁירוּ לֵיהוָה בָּרֵכוּ שְׁמוֹ בַּשִּׂרוּ מִיּוֹם לִיוֹם יִשׁוּעָתוֹ:	.4
Gn 4.8; Cain, Abel	וַיֹּאמֶר קַוִן אֶל־הֶבֶל אָחִיו וַיְהִי בִּהְיוֹתָם בַּשְּׁדֶה וַיָּקֶם קַיִּן אֶל־הֶבֶל אָחִיו וַיַּהַרְגֵהוּ:	.5
Gn 2.17	וּמֵעֵץ הַדַּעַת טוֹב וָרָע לֹא תֹאכֵל מִמֶּנוּ כִּי בְּיוֹם אֲכָלְךְ מִמֶּנוּ מוֹת תָּמוּת:	.6
2 Sam 21.17; Philistine	וַיַּךְ אֶת־הַפְּּלִשְׁתִּי וַיְמִיתֵהוּ	.7
Ps 23.3; מַזְעָנֵּל path, track	נַפְשִּׁי יְשׁוֹבֵב יַנְחֵנִי בְמַעְנְּלֵי־צֶּדֶק לְמַעַן שְׁמוֹ:	.8
Is 58.1; שׁוֹפֶר ram's horn; trumpet; בוֹח be high, exalted; Jacob	בַּשׁוֹפָר הָרֵם קוֹלֶךְ וְהַגִּד לְעַמִּי פִּשְׁעָם וּלְבֵית יַעֲלָב חַמֹאתָם:	.9
2 Sam 4.10; Saul	הָנָה־מֵת שָׁאוּל	.10
Josh 9.8; מֵאַין from where?; Joshua	וַיֹּאמֶרוּ אֶל־יְהוֹשָׁעַ עֲבָדֶיף אֲנָחְנוּ וַיֹּאמֶר אֲלֵדֶם יְהוֹשֻׁעַ מִי אַתֶּם וּמֵאַיִן תָּבֹאוּ:	.11
1 Sam 8.5	וַיֹּאמְרוּ אֵלָיו הָנָה אַתָּה זָקַנְתָּ וּבָנֵיךְ לֹא הָלְכוּ בִּדְרָכֶיךְ עַתָּה שִׁימָה־לָנוּ מֶלֶךְ לְשָׁפְמֵנוּ כְּכָל־הַגּוֹיִם:	.12
2 Kgs 4.20; 3ms Q Pr < ישׁב stay, sit; בֶּהֶר knee; בֶּהֶר noon	וַיִּשְׂאֵהוּ וַיְבִיאֵהוּ אֶל־אָמוּ וַיִּשֶׁב עַל־בִּּרְכֶּיהָ עַד־הַאָּהָרַיִם וַיָּמֹת:	.13
Gn 2.22; צֵלֵע piece [trad., rib]	וַיָּבֶן יְהוָה שֱלֹהִים אֶת־הַצֵּלֶע אֲשֶׁר־לָקַח מִן־הָאָדָם לְאִשָּׁה וַיְבִאֶּהָ אֶל־הָאָדָם:	.14
1 Sam 2.31; גרע / cut / chop off	הָנָה יָמִים בָּאִים וְנָדַעְתִּי אֶת־זְרֹעֲדְ וְאֶת־זְרֹעַ בֵּית אָבִידְ מִהְיוֹת זָקֵן בְּבֵיתֶדְּ:	.15
Ex 20.24	בְּכָל־הַמָּקוֹם אֲשֶׁר אַוְבִּיר אֶת־שְׁמִי אָבוֹא אֵלֶיךְ וּבֵרַכְתִּיךִּ:	.16
Ne 2.18	וַיֹּאמְרוּ נָקוּם וּבָנִינוּ וַיְחַזְּקוּ יְדֵיהֶם לַפּוֹבָה:	.17
2 Kgs 6.22; when $waw$ + imperfect follows an imperative, it is often telic (purpose or result)	שִּׁים לֶחֶם וָמַיִם לִפְנֵיהֶם וְיֹאכְלוּ וְיִשְׁתּוּ וְיֵלְכוּ אֶל־אֲדֹנִיהֶם:	.18

Ps 119.73	19. יָדֶיךְ עָשׂוּנִי וַיְכוֹנְנוּנִי הַבִּינִנִי וְאֶלְמְדָה מִצְּוֹתֶיךִּ:	1
Ps 1.5-6	20. עַל־כֵּן לֹא־יָקָמוּ רְשָׁעִים בַּמִּשְׁפָּט וְחַשָּאִים בַּעֲדֵת צַדִּיקִים: פִּי־וֹדֵע וְהֹנָה דֶּכֶךְ צַדִּיקִים וְדֶרֶךְ רְשָׁעִים תֹאבֵד:	1
Is 40.9; הבּשֶּׁרֶת (not III-ה); מְבַשֶּׂרֶת messenger (f.s. D Ptc); Zion, Jerusalem	21. עַל הַר־נָּבֹהַ עֲלִי־לָךְ מְבַשֶּׁרֶת צִּיּוֹן הָרִימִי בַּפֹחַ קוֹלֵךְ מְבַשֶּׁרֶת יְרוּשְׁלַחִ הָרִימִי אָל־תִּירָאִי אמרי לערי יהוּדה הנה אלהיכם:	

#### 28.8 Enrichment: Dating Haggai

One of the most carefully dated biblical books contains the prophecy of Haggai, הַבְּי (Ezekiel is a close second), with five date formulae in thirty-eight verses (the second and third are divided between two verses).

לַחֹבֶשׁ בִּשְׁנַת שְׁתִּים אֶחָר בַּחֹבֶשׁ הַשִּׁשִּׁי בִּיוֹם אֶחָר	In the second year of Darius the king, in the sixth month, on the first day of the month, $\dots$ (Hg 1.1)	29 August 520
בְּיוֹם עֶשְׂרִים וְאַרְבָּעָה לַחֹדֶשׁ בַּשִּׁשִׁי	$\dots$ on the twenty-fourth day of the sixth month (Hg 1.15a).	21 September 520
לַחֹבֶשׁ בִּשְׁנַת שְׁתַּיִם לְדָרְיָנֶשׁ הַמֶּלֶךְּ: בַּשְּבִיעִי בְּעֶשְׂרִים וְאֶחָד	In the second year of Darius the king, in the seventh [month], on the twenty-first day of the month (Hg 1.15b–2.1)	17 October 520
בְּעֶשְׂרִים וְאַרְבָּעָה לַתְּשִׁיעִי בִּשְׁנַת שְׁתִּיִם לְדָרְיָנֶש	In the twenty-fourth [day] of the ninth [month], in the second year of Darius $\dots$ (Hg 2.10)	18 December 520
וַיְהִי דְבַר־יהוֹה שֵׁנִיתְ אֶל־חַנֵּי בְּעֶשְׂרִים וְאַרְבָּעָה לַתְּשִׁיעִי בַּעֶשְׂרִים וְאַרְבָּעָה	The word of Yhwh came a second time to Haggai on the twenty-fourth [day] of the ninth [month] (Hg 2.20)	18 December 520

Such careful dating allows us to identify precisely the time of Haggai's ministry, and demonstrates the ancient Near Eastern tendency to date events by the king (cf. also Dn 1.1; Ezk passim) and other important figures (cf. the cross-references to the kings of Israel and Judah in the book of Kings), and events (cf. Amos 1.1). Although the result is not always a precise chronology in the modern sense, it nonetheless lets us see Israel's development and some of their history (or, in this case, the circumstances of the Persian province of Yehud).

In this case (as also in, e.g. the books of Ezekiel and Jeremiah), it establishes a relative chronology for the prophet's messages, and allows us to see how he adapted his message to the changing times (even if we do not know exactly what changes he was addressing).

# Lesson 29

#### THE MASORA

In the outer margin and directly below the text block of BHS lie two sets of notes. The *masora* <sup>188</sup> *marginalis* (marginal *masora*)—also called *Masora parva* ([Mp]; "Small Masora")—consists of single letters, and unpointed words and expressions in Hebrew and Palestinian Aramaic, often with overhead dots, along with occasional superscript Arabic numerals. Below the text block, the first set of footnotes, which in BHS consists largely of "Mm" followed by a numeral, is a cross-reference system, the *Masora magna* ([Mm]; "Great Masora"), which directed the scribe to similar occurrences of the same or similar word(s).

Both parts of the *masora* are parts of an elaborate system designed to encourage scribal accuracy in copying the text, by telling the scribe to copy the word or phrase just as it stood in the text. The Masoretes—the "scribes" who copied biblical manuscripts, and developed the masora. were thus concerned to protect the text from scribes who might take it upon themselves to correct what they thought were mistakes. Masoretic notes, in essence, admit that the textual form was strange, unusual, disputed, or even wrong, but warn the copyist that it was better to leave a known error than for every scribe to begin "correcting" the text as he saw fit. <sup>189</sup> The Masoretes were saying in essence, "We know that this form is unusual—it only occurs a few other times in the Bible—but copy it as it stands. Don't change it to something more familiar or 'correct'."

#### 29.1 Reading the Masora

#### 29.1.1 The Masora Marginalis

1. A circellus ("little circle") over a word or between words refer to notes in Mp. A circellus over a word (בְּלִיבְּילִי: Gn 37.18) means that the note refers only to that word; a circellus between two words (אֶל־בָּלי: Gn 37.35), or a series of circelli between more than two words means that the note refers to that sequence of words. These are occasionally interwoven, so that a note refers to a single word in the middle of a marked series of words. You have to sort out which note refers to which piece of the text.

In Gn 13.10 (כגן־יהוה) the circles mean that the first note is to כגן and the second to the entire phrase (כגן־יהוה). In Gn 37.25, seven consecutive words are marked, but the circles are over the words, not between them. There are seven marginal notes, one for each word.

- 2. The usual syntax of a masoretic note is the main statistic first, followed by any further explanation or discussion, including real or apparent exceptions or limitations to the number. The first example in Gn 37.18 (לו בתור), above, restricts the statistic to the Torah (בתור) ≈ in Torah).
- 3. Heavy dots separate masoretic notes, which are read from right to left. The rightmost note, therefore, refers to the first marked word or group of words in the line, *in the order of the Hebrew text*.
- 4. Superscript dots have several purposes:
  - a. A dot over a *single* letter means that it is a *numeral*, and that the form in the text occurs that many times (e.g., Gn 37.18† = 7 times).

188. It seems that the *masora* was originally so-called because the notes restricted the interpretation of the text (מְלֶּכֶּתְ, "fetter" or "bond", occurs only in Ezk 20.37) by eliminating discrepancies (as they thought). It was later connected to the root מכל ("to assign", "hand down/over"; it occurs only in Nu 31.5, 16) in the sense of "received tradition".

189. For an extended description of the *masora* and how to read and use it, see Kelley, Mynatt, & Crawford (1998).

- b. A dot over *every* letter in a group of letters means that it is a compound *numeral* (e.g., in Gn  $37.18^{\frac{1}{17}} = 17 (10 + 7)$ ; Gn  $37.22^{\frac{1}{17}} = 15 (10 + 5)$ ).
- c. A dot over the *last* letter in a group of letters means that the word is *abbreviated* (e.g., in Gn 37.18 חסר represents, respectively, חסר (*lacking* or *defective*; i.e., without the expected vowel letter) and בתורה (*in Torah*).
- 5. Numerals mean that the particular form of the word (morphological form, along with any prefixes and suffixes) occurs only that number of times (e.g., the 1cp Q F + 3ms suffix + w of the verb  $\pi$  occurs only in Gn 37.20; the root  $\pi$  occurs 168 times in all).
- 6. In the *Prolegomena* of BHS is the *Index siglorum et abbreviationum masorae parvae* ("Index of the Signs & Abbreviations of the Mp"). This lists most of the words and abbreviations used in Mp in alphabetical order, and glosses them into Latin. Glosses for these Latin terms are listed in "An English Key to the Latin Words and Abbreviations and Symbols of Biblia Hebraica Stuttgartensia" (Rüger 1985), which is printed as a separate booklet, or included in newer printings of BHS immediately following the Latin index.
- 7. Superscript numerals in Mp (cf. Gn 37.20: 207) refer to the first set of footnotes in BHS, which consists of a list of notes in the form: "Mm" followed by a numeral (in this case "Mm 276"). These refer in turn to numbered lists in G. Weil (*Massorah Gedolah*. Vol. 1. Rome: Pontifical Biblical Institute, 1971), which lists the verses containing the occurrences of the form described in the note. You can check this quickly with a modern concordance (e.g., Even-Shoshan).
- 8. אָרָה in Mp stands for qere, Aramaic for "Read!" (אָרָה, ms imperative), and means that the vowels in the text should be read with the consonants written above the איר in the margin. The consonants in the text are known as the ketib (בְּתִיב, "[that which is] written"), which is a combination of consonants and vowel points that cannot be pronounced as written. The qere "corrects" the problem by suggesting the appropriate reading, but putting it in the margin meant that they did not have to change the consonantal text. These qere/ketib readings are important in textual criticism; they are referred to as Q and K, respectively, in the textual footnotes. In Gn 39.20, for example:

Interpretation	Masora	Lemma
Read אָסִירֵי as though it were written אָסִירְי. The text (K) has the consonants of the Qp Ptc אָסִירְי, prisoners; as in Gn 40.3, 5); the Masoretes preferred the tradition that read this as mp of the noun אָסִיר, prisoner, which occurs in Gn 39.22. [For further examples, see "Enrichment", below.]	אסירי ק	אֲסִוֹרֵי

9. Finally, remember that although you can use a lexicon, Hebrew concordance (e.g., Even-Shoshan, Mandelkern), or electronic database to look up the form that is described in the note, such resources had not yet been invented when the Masoretes were at work—a testimony to their knowledge of the text!

#### 29.1.2 The Ending Masora

- 1. At the end of every biblical document, the Masoretes appended a list of statistics for that text. In order to help them ensure that they had not left out or doubled any verses, the scribes counted the number of verses (הַפְּטוֹקְים pasûqîm, marked off by sof pasûq), and wrote the total at the end, as well as the first word(s) of the middle verse (הְבְּעִיוֹן, and its half). A scribe could thus determine which half of the document had an extra or missing pasûq. [Pasûqîm do not always correspond to verses, since a few "verses" do not end with sof pasûq).
- 2. They also totaled the sedarîm (מררים) for each text, "reading sections" for reading through the Torah on the Sabbath in three years, which are marked by a large samek in the inner margin, "crowned" by a sideways qamesi, and numbered by small Hebrew letters within square brackets. One of these (#33) comes at Gn 37.1, which also coincides with the beginning of a much larger unit called a paraš (marked בוש in the inner margin), which were used to read through the Torah on the Sabbath in one year (perašôt were not listed in the final

- Masora). Within the text block a Hebrew numeral in small letters records the number of  $pas\hat{u}q\hat{i}m$  in the previous  $para\check{s}$  (לֹבֶלֹי = 154  $pas\hat{u}q\hat{i}m$ ).
- 3. Since the Masoretes treated the Minor Prophets as a single entity—"The Twelve"—their final masora lists only the number of verses; Malachi also lists the central verse for the entire prophetic corpus (Joshua Malachi) and the number of  $s^e dar\hat{\imath}m$  for the Twelve. More elaborate lists follow Deuteronomy and Chronicles.
- 4. This is the ending *masora* for Qohelet (Ecclesiastes):

The total of the "verses"

סכום הפסוקים

of the work [is] 222

and its middle/half [is the verse that begins]
מה שהיה כבר<sup>22</sup>
מה שהיה כבר מחל מחל sedarim [are] 4.

The superscript (21) at the end of the line that identifies the middle verse (וחציו) directs us to #21 in the first set of notes at the bottom of the page—the apparatus for the *Masora Magna*, which then sends us to Qo 6.10; where Mp reads בפסוקים ("the middle of the work in verses").

#### 29.2 Masoretic Numerals

These are the values of the letters of the alphabet in the *masora* (note the superlinear dot that indicates their numerical function).

Numeral	Value	Notes	Numeral	Value	Notes
×	1	used in combinations only (see , below)	ק - ת	100-400	
ڬ	2	On i i see below.	Ť	500	
ذ - ك	3-9		Ė	600	
'n	10		Ì	700	
Š	20		ή	800	
5	1	used alone for unique forms	ŕ	900	
	30	used in combinations for 31-39 (e.g., $\dot{\aleph}$ = 31)	ĸ	1000	The dot is supposed to be slightly larger than the numeral for "one"
בֿז	40	This can also be an abbreviation for בון, from; the combination ב means either "two of" or "except for, with the exception of".			(and so down the alphabet); some traditions use two dots to show thousands; in BHS the letter's <i>position</i> shows that it refers to thousands.
ذ	50		خ	2000	
Ġ - Ż	60-90		etc.		

#### 29.3 Summary

The Masoretes' aim was to safeguard the continued integrity of the biblical text as it was copied by hand from one MS to another. Thus was the biblical text preserved for many centuries until the printing press began to make their work superfluous. With the passage of time, the masora came to be viewed as more ornamental than helpful, and [at least some of] its purpose and function was lost. We pay attention to the masoretic notes because they offer ancient suggestions about difficult readings (e.g., qere/ketib), because they signal unusual forms (e.g.,  $mal\bar{e}'/has\bar{e}r$ ), and because they

may point out interesting statistical coincidences that we might otherwise overlook (e.g., the clause יְנִיהָי רַעָב בַּאָרֵץ, "there was a famine in the land", occurs twice in the Bible, Gn 12.10; Ru 1.1).

29.4 Vocabulary

rise, stand	קום	.443	goat; goat hair	עז	.435
be/become high, exalted	רוִם	.444	be wonderful, amazing, miraculous	פַּלָא	.436
run	רוץ	.445	wall, city	קיר	.437
put, place, set (cf. שׁית)	שִׁים	.446	wash (oneself)	רָתַץ	.438
turn (back), return, repent	שוב	.447	rest; stop (doing something)	שָׁבַת	.439
sing, chant	שִׁיר	4.40	ram's horn ("trumpet")	שוֹפָר	.440
song, chant (n.)	שִׁיר	.448	inherited/owned property (real estate)	אֲחוּזָה	.441
put, place, set (cf. נְשִׁים)	שִׁית	.449	friend (n), familiar (adj); chief (n)	אַלוּף	.442

#### 29.5 Exercises

1. Using the final masora, how many verses (פסוקים) and reading sections (סדרים) are in each of these biblical books? Locate the middle verse and its page no.

Book	פסוקים ("Verses")	סדרים ("Sections")	Middle verse (חציו) Ref.   Page no.	
Genesis				
Kings				
Ezra-Nehemiah				

2. Interpret one or two masoretic notes on the assigned reading passage, and check their accuracy with a concordance or electronic database (see the example on the next page). Do any of them affect the reading or function of the text? If so, how, and how will you determine which reading to prefer?

29.6 Enrichment: The Masora Marginalis to Genesis 37.18-22

Interpretation	Masora	Lemma	V.
[This word is written] seven times "defectively" [¬¬¬¬¬¬¬¬¬¬¬¬¬¬¬¬¬¬¬¬¬¬¬¬¬¬¬¬¬¬¬¬¬¬¬¬	ז חס בתור	מֵרָחֹק	18
[This word occurs] three times in the Bible (cf. Jr $1.5$ ; $13.16$ ).	ڎ	וּבְטֶּרֶם	
[This word is written] seventeen times "full" [אלא] (also called plene, Latin for "full"), i.e., with the vowel letter '. The occurrences are listed in Mm #250 (the same form and note occur in cf. Gn 37.6).	יז מל בתור°	אָלֵיהֶם	

190. Although these two verbs are nearly synonymous, שִׁיה occurs more than 550 times, whereas עִייה occurs only about 80 times (and never in a book in which שִׁיה does not also occur).

This is the only occurrence of this form in the Bible.	5	וַיִּתְנַכְּלוּ	
[This word is written] two times <i>defectively</i> [¬¬¬¬¬¬¬¬¬¬¬¬¬¬¬¬¬¬¬¬¬¬¬¬¬¬¬¬¬¬¬¬¬¬¬¬	ב חס	הַחֲלמׁוֹת	19
This form occurs twice in the Bible (cf. Gn 24.65)	Ė	 הַלְּזֶה	
This is the only occurrence of this form in the Bible.	5	וְנַהַרְגִהוּ	20
This form occurs four times in the Bible (cf. Gn 37.33; Ezk 15.5; 19.12).	٦	אֲכָלָתְהוּ	
This form occurs four times in the Bible, listed in #276 (cf. 2Kg $7.13$ ; Is $41.23$ ; $66.5$ ).	20 <del>-</del> j	וְנִרְאֶה	
This form occurs three times in the Bible (cf. Gn 37.8; Dn 2.2).	ì	חֲלֹמֹתָיוּ	
This is the only defective occurrence of this word (i.e., without the vowel letter ') in the Bible. Even-Shoshan's concordance shows that this is the only time that a form of נצל could have the <i>yod</i> but does not.	ל וחס	וַיַּצָּלֵהוּ	21
This form occurs twice closely following [i.e., immediately after] the accent zarqa (over אוֹבן; it is the "hook", and occurs right before words marked with segolta—the "upside-down supra-linear segol).	לזרקא <sup>21</sup> ב דסמיכ	דָם	22
This form occurs three times in the Bible (cf. Ezk 18.31; 20.7).	à	הַשְּׁלִיכוּ	
This form occurs fifteen times in the Bible (the numerals are reversed to avoid abbreviating the divine name), three of which [מנה] have qames (abbreviated מנה).	הי ג מנה קמ	וְיֶדְ	

None of these notes affects the readings or interpretation (content) of the text, although they should keep a scribe from changing less common forms to match what was more familiar. This may seem mere pedantry in a world after Gutenberg; it is nonetheless a reminder of the faithfulness of many generations of now-unknown scribes without whose work the Bible as we know it would not exist.

# Lesson 30

#### I-י'ן Verbs

Like I-1 roots (Lesson 26), I-'/\'\'\' verbs are weak whenever the initial letter of the root is followed by silent \( \section \end{area} wa\)—that is, throughout the H-stems, as well as in some forms of \( qal \) (F, Pr, V, NC) and \( nifal \) (P, Ptc). They are strong throughout the D-stems. Some I-1 forms therefore look just like I-' forms, but whereas I-1 forms tend to have two radicals with \( dage \) forte in the first letter, I-' forms tend to have a \( long \) prefix vowel, \( without \) a doubled second radical.\( \frac{191}{2} \)

Stem	Weak Forms	Strong Forms	
$\mathbf{Q}$	F, Pr, V [NC,NA]	P, Ptc [NC, NA]	
N	P, Ptc	F, Pr, V [NC,NA]	
D, Dp, Dt	None	All forms	
H, Hp	All forms	None	

#### 30.1 Nifal, Hifil, Hofal (N, H, Hp)

The original initial -' appears as a long vowel in N P and Ptc (-i-), and throughout H (-i-) and Hp (-i-). The other forms of N are strong, with doubled waw [+ qames] (-i-) as the first radical. The long prefix vowel, or the doubled waw, is the main clue to the presence of a I-' root:

Prefix/ Prefix Vowel	Stem	Conjugations
- נוֹ	N	perfect, participle
	Н	1cs imperfect, preterite
- יָרָ	N	imperfect, preterite (strong, with doubled -1- for initial -1)
- הָרָּ	N	imperative, infinitive construct
- j -	Н	11.6
- i -	Нр	all forms

The skeleton paradigm of these stems illustrates the basic principle:

	√ישב	Q	N	Н	Нр
P	3ms	רָשַׁב	נוֹשַׁב	הוֹשִׁיב	הושב
${f F}$	3 ms	ישב	יוַשֵב	יושיב	יוּשַׁב
${f v}$	2ms	שֵׁב	הַנַשֵּב	הוֹשֵׁב	
NC		שַׁבֵת	הוַשֶב	הושיב	הושב
Ptc	ms	ישב	נוֹשֶׁב	כזושיב	מושב

#### 30.2 Qal (F, Pr, V, NC)

I-' verbs are **strong** in the *qal* perfect and participle, which are therefore not discussed. I-' verbs have three forms in *qal* F, Pr, V, & NC. Some verbs are mixed in type.

1. **Type I** (qal imperfect with sere). The prefix and stem vowels are both sere, and the initial -' of the verbal root is missing in Q F, Pr, V, NC. הלך is not I-', but follows this pattern as well (it is the only non-I-' verbal root that does this). The skeleton paradigm shows forms that differ from the basic verb.

	Qal	ישב√	הלך√
$\mathbf{F}$	3ms	יַשֶׁב	<u></u>
	2 fs	תשבי	תלכי
	3mp	ישבו	ילכו
$\mathbf{Pr}$	3 ms	רַיִּשֵׁב	<u>רַ</u> יָּלֵךְ
$\mathbf{v}$	2ms	שב	<u>ځ</u> اد.
	2mp	שבר	לכו <i>י</i>
NC		מֶּבֶת שֶׁ	לֶּכֶת

- N.B.: Some forms of these roots look just like forms from I-J roots, and can be distinguished from them only by knowing the vocabulary, or from the context. There is a paradigm of similar forms from different roots in Appendix D.
- 2. **Type II** (*qal* imperfect with *patah*). In these roots the initial is a vowel letter in Q F, but disappears in Q V and NC of some verbs. The prefix vowel is *hireq* and the stem vowel *patah*.

	Qal	יבש√	√ירש
F	3ms	ייבש	יִירַש
	2 fs		תִּירִשִׁי
	3mp	ייבשו	יירשו
$\mathbf{Pr}$	3 ms	וַיִּיבַש	וַיִּירַש
${f v}$	2ms	יָבַש	רַש
	2mp		רשר
NC		יְבֹש	רָשֶׁת

3. **Type III** (original I-י roots). There are only six verbs of this type (ינק, ישר, ילל, ינק, ישר, ילל, ינק, ישר). They all occur primarily in Q and H. Since the initial -i is present in all forms, either as a vowel letter or consonant, these are also called I-i roots. The prefix vowel is *hireq-yod* in Q (like Type II, above), and *sere-yod* in H.

	./	Qal	Hifil
	יטב√	Qui	111/11
P	3 ms	تَقَت	היטיב
	3cp	יְטְבוּ	הַימִיבוּ
$\mathbf{F}$	3 ms	ייטַב	יִימִיב
	2 fs	תִימָבִי	תֵימִיבִי
	3mp	ייטבו	ייטיבו
$\mathbf{Pr}$	3 ms	רַיִּיטֵב	וַיִּיטֵב
V	2ms	יַטַב	היט <u>ב</u>
	2mp	יטבו	היטִיבוּ
NC		יטב	הַיטִיב
Ptc	ms	, ימב	מֵטִיב

#### 30.3 Frequency

These are all **nineteen** I-' verbs that occur fifty times or more in Biblical Hebrew, listed by frequency.

ישב	sit, dwell, remain	1078x	יטב	be(come) good	120x
יצא	leave, go out	1055x	ידה	throw (D); $thank$ (H)	115x
ידע	know	924x	יתר	$remain,\ be\ left\ (N),\ leave\ (H)$	106x
ילד	bear, give birth, beget	488x	יעץ	counsel, advise	82x
ירד	go down, descend	380x	יצר	shape, form, mold	64x
ירא	fear, be afraid [of]	377x	יכח	dispute (N); rebuke (H)	56x
ירש	subdue, [dis] possess	231x	יַבֵשׁ	be(come) dry	55x
יסף	add (Q), $repeat$ (H)	212x	ירה	throw; teach (H)	54x
ישע	save (H)	205x	יצק	$serve\ (food); pour\ (liquid)$	53x
נָכֹל	be able, prevail	194x	,		

#### 30.4 Vocabulary

serve (food); pour (liquid)	יָצַק	.457	be[come] dry, dry up (st. vb.)	יָבִשׁ	.450
shape, form, mold	יָצַר	.458	know, understand	יָדַע	.451
inhabitant, citizen, dweller (Q Ptc)	ישב	.459	be[come] good (cf. מוֹב, טוֹב)	تمَّت	.452
save, deliver (implied: by winning a victory) (H)	יַשַׁע	400	dispute (N); correct, rebuke (H)	יָבַח	.453
deliverance, salvation; victory	.460 ישועה		repeat, do again (with inf. const.); add (H); add (Q)	יְסַרְ	.454
remain, be left [behind/over] (N)	יָתַר	.461	counsel, advise	יָעַץ	455
be[come] small, insignificant	****	400	advice, counsel	עַצָּה	—.45 <b>5</b>
(st. vb.); small, insignificant (adj.)	למון	.462	leave, go out, exit, depart	בָּבָּא	.456

#### 30.5 Exercises

- 1. After learning to recognize the I-' verbs, locate and identify (parse) any I-' verbs in whatever biblical passage your teacher assigns.
- 2. Gloss these verses, parsing all verbal forms.

S2 15.19; נֶּכְרִי foreigner

1. לְמָּה תֵלֵךְ גַּם־אַתָּה אִתְּנוּ שוּב וְשֵׁב עִם־הַמֶּלֶךְ כִּי־נָכְרִי אַתְּה

Ps 100.3; מַרְעִית flock; pasturing, shepherding; pasturage

2. דעו פִּי־יְהוָה הוּא אֱלֹהִים הוּא־עָשָׂנוּ וְלוֹ אֲנַחְנוּ עַמּוֹ וְצֹאן מַרְעִיתוֹ:

Ps 100.4

3. בֹאוּ שְׁעָרָיו בְּתוֹדָה חֲצֵרֹתִיו בִּתְהִלָּה הוֹדוּ־לוֹ בַּרֵכוּ שִׁמוֹ:

Jg 7.4	וַיּאמֶר יְהוָה אֶל־נְּדְעוֹן עוֹד הָעָם רָב הוֹרֵד אוֹתָם אֶל־הַמַּיִם וְהָיָה אֲשֶׁר אֹמֵר אֵלֶיך זֶה וֵלֵך אָתֶךְ הוּא וֵלֵךְ אָתֶךְ וְלֹל אֲשֶׁר־אֹמֵר אֵלֶיךְ זֶה לֹא־וֵלֵךְ עִמֶּךְ הוּא לֹא וֵלֵךְ:	.4
Josh 7.12; עֹרֶך [back of] neck	וְלֹא יֻכְלוּ בְּנֵי יִשְׂרָאֵל לָקוּם לִפְנֵי אֹיְבֵיהֶם ערֶך יִפְנוּ לִפְנֵי אִיְבִיהֶם	.5
Dt 31.2	וַיֹּאמֶר אֲלֵהֶם בֶּן־מֵאָה וְעֶשְׂרִים שָׁנָה אָנֹכִי הַיּוֹם לֹא־אוּכֵל עוֹד לָצֵאת וְלָבוֹא וַיהוָה אָמַר אֵלֵי לֹא תַעֲבֹר אֶת־הַיִּרְהֵן הַזֶּה:	.6
1 Sam 9.16; נְנִיד leader; Benjamin, Israel, Philistines	פָעֵת טָחָר אֶשְׁלַח אֵלֶיךּ אִישׁ מֵאֶרֶץ בִּנְיָמִן וּמְשַׁחְתּוֹ לְנָגִיד עַל־עַמִּוּ יְשְׂרָאֵל וְהוֹשִׁיעַ אֶת־עַמִּוּ מִזַּד פְּלִשְׁתִים כִּי רָאִיתִי אֶת־עַמִּוּ כִּי בָּאָה צַעֲקָתוֹ אֵלֶי:	.7
Gn 39.11	וַיְהִי כְּהַיּוֹם הַזֶּה וַיָּבֹא הַבַּיְתָה לַעֲשׁוֹת מְלַאּכְתּוֹ וְאֵין אִישׁ מֵאַנְשֵׁי הַבַּוִת שֶׁם בַּבָּיִת:	.8
Gn 25.19; Abraham, Isaac	אַבְרָהָם הוֹלִיד אֶת־יִצְחָק:	.9
Jg 13.9; Manoah	וַיִּשְׁמֵע הָאֱלֹהִים בְּקוֹל מָנוֹחַ וַיָּבֹא מֵלְאַך הָאֱלֹהִים עוֹד אֶל־הָאִשָּׁה וְהִיא יוֹשֶׁבֶת בַּשָּׁדֶה וּמָנוֹחַ אִישָׁה אֵין עִמָּה:	.10
Jr 15.20; בְּצוּרְה fortified; יכל overcome (without a complementary NC)	וּנְתַתִּיךְ לָעָם הַזֶּה לְחוֹמֵת נְחֹשֶׁת בְּצוּרָה וְנִלְחֲמוּ אֵלֶיךְ וְלֹא־יוּכְלוּ לָךְ כִּי־אָתְךְ אֲנִי לְהוֹשִׁיעֲךְ וּלְהַאֵּילֶךְ נְאָם־יְהנָה:	.11
Gn 46.4; Egypt	אָנֹכִי אֵבֵד עִמְּדְ מִצְרַיְטָה וְאָנֹכִי אַעַלְדְ	.12
Is 9.5; לְּשְׂרָה, rule, dominion; בּ, shoulder; ער + אב > אָבִיעַר Eternal Father	פִּי־יֶלֶד יֻלַד־לָנוּ בֵן נִתַּן־לָנוּ וַמְּהִי הַמִּשְּׁרָה עַל־שִׁרְמוּ וַוִּקְרָא שְׁמוֹ פֶּלֶא יוֹעֵץ אֵל נִבּוֹר אֲבִיעַד שַׂר־שָׁלוֹם:	.13
Gn 3.5; ⊓P■, open (vb.)	פִּי יֹדֵעַ אֱלֹהִים פִּי בְּיוֹם אֲכָלְכֶם מִמֶּנוּ וְנִפְּקְחוּ עֵינֵיכֶם וִהְיִיתֶם כֵּאלֹהִים יֹדְעֵי טוֹב וָרָע:	.14
Ezk 39.7; חלל, pollute, defile (1cs H F)	וְאֶת־שֵׁם קַרְשִׁי אוֹרִיעַ בְּתוֹךְ עַמִּי יִשְׂרָאֵל וְלֹא־אַחֵל אֶת־שֵׁם־קַרְשִׁי עוֹד וְיָרְעוּ הַגּוֹיִם כִּי־אָנִי יְהוָה קָרוֹשׁ בְּיִשְׂרָאֵל:	.15
Jg 10.13	וְאַהֶּם עֲזַבְהֶּם אוֹתִי וַתַּעַבְרוּ אֱלֹהִים אֲחֵרִים לָבֵן לֹא־אוֹסִיף לְהוֹשִׁיעַ אֶתְכֶם:	.16
Josh 17.12; אל, be determined; Manasseh, Canaanite(s)	וְלֹא יָכְלוּ בְּנֵי מְנַשֶּׁה לְהוֹרִישׁ אֶת־הֶעָרִים הָאֵלֶּה וַיּוֹאֶל הַכְּנַעֲנִי לָשֶׁבֶת בָּאָרֶץ הַוֹּאת:	.17
1 Kgs 19.11; פרק, $tear/break$ off (D)	וַיֹּאמֶר צֵא וְעָמַדְתָּ בָהָר לִפְנֵי יְהוָה וְהִנֵּה יְהוָה עֹבֵר וְרוּחַ גְּרוֹלָה וְחָזָק מְפָּרֵק הָרִים	.18

Pr 27.1; לוֹחֶר, tomorrow

19. אַל־הָּתְהַלֵּל בְּיוֹם מָחָר פִּי לֹא־תֵדַע מַה־יֵּלֶד יוֹם:

Gn 12.19

ינעתה הגָה אָשַׂתְּר הַוֹא נָאֶקַח אֹתָה לִי לְאִשָּׁה. ינעתה הגָה אִשִּׁתְּךְ קַח נָלֵךְ:

#### 30.6 Enrichment: Pay Attention While Reading

One way to strengthen our grasp of Biblical Hebrew is to choose some aspect of grammar or syntax, note its occurrences as we read, and analyze its function. Paying attention to one aspect of the text will encourage you to pay attention to other things as well, but—and far more important—it will help you form a view of how Hebrew actually functions, as opposed to merely reading a description in a book and translating a few exercises. If we then write a brief description of our results; we have a resource on the grammar or syntax (or even vocabulary) of a biblical book (with a cross-reference in your favourite reference grammar or lexicon), so that we can interact with statements like "The participle in ... always/never/rarely ..." based on our knowledge of what actually happens in the text.

We might, for example, try to note all of the asyndetic clauses in a passage to see if they have anything in common, such as type of material, morphology, syntax, or some other characteristic. Or to describe the function of the infinitive construct in the book of Judges, or the participle in Jonah (below).

This is an example of how you might describe all of the participles in the book of Jonah.

#### Participles in the Book of Jonah

As noted in Lessons 11 and 12, the participle (so-called) in Biblical Hebrew has three functions, which are precisely the same as the functions of the adjective, hence it is often called a "verbal adjective". Its three functions are: (1) verbal/predicate; (2) nominal/substantive; and (3) adjectival/ attributive. In a syntagm of a different type, it (4) accompanies the verbal root hyh, apparently as a temporally specific parallel to the verbal/predicate function. <sup>192</sup>

This paper tests the validity of the three-fold division of participial function in Biblical Hebrew by reviewing all of the participles in the biblical book of Jonah. Only the first three functions occur in the book of Jonah, as this table shows:

Attrib.	Pred.	Subst.	hyh
2	10	1	
15%	77%	7.5%	

#### **Description**

The first and last participles in the book are attributive / adjectival; both are anarthrous, describing a grammatically indefinite noun: "a ship [that was] going to Tarshish (1.3). The second modifies Yhwh, but here Jonah refers to him as "a god ... relenting [who relents] over the evil" (4.2), which follows four other attributes: "a god [who is] gracious and compassionate, slow to anger and great in lovingkindness". Since the phrases all modify the anarthrous "god", they are themselves anarthrous and attributive.

The single substantive/nominal occurs in the poem found in Jonah 2. The participle "those who regard" is the only piel occurrence of the root שמר in the Bible. (This substantive function of the participle is extremely frequent in biblical poetry, apparently as a means of syntactic compression.)

192. The "predicate adjective" function is rarely fulfilled by hyh + adjective, but rather by the verbal/predicate function of stative verbs. This (the fourth) function does not occur in the book of Jonah.

The majority of participles in Jonah (8 or 10/11) are predicate / verbal, functioning as the predicate of their clauses. The repeated hendiadys הּוֹלֶךְ וְסֹעֵר "continuing to rage/storm" (1.11, 13) accounts for four of these occurrences. If they are counted individually, they account for ten of thirteen occurrences; if they are counted as "compound" forms (i.e., as genuine cases of hendiadys), they account for eight of eleven.

These predicate participles modify pronominal subjects (1.10, 12; 3.2, 9), nominal subjects (1.11a-b, 13a-b, 3.4); one occurs in a syntagm that is difficult to identify: מַה־לְּךָ נִרְדָם "What's with you—asleep?" (perhaps i.e., "Why are you sleeping?"), but in which the participle, being masculine singular, seems to modify the 2 ms pronominal suffix that is the object of the preposition.

All of the participles in Jonah can be assigned to one of the three functions (above); there are no "exceptions" or unexplained "remainders".

#### Examples (all)

A	P	S	Н		
A				נַיִּמְצָא אָנִיָּה בָּאָה תַרְשִׁישׁ	1.3
	P			וַיֹּאמֶר לוֹ מַת־לְּךְּ וִרְדָּם	1.6
	P			פִי מִלְפְנֵי יהוה הוּא בֹרֵחַ	1.10
	P(bis)			פִי הַיָּם הוֹלֵךְ וְסֹעֵר:	1.11a-b
	P			פִּי יוֹדֵעַ אָנִי כִּי	1.12
	P(bis)			פִי הַיָּם הוֹלֵךְ וְסֹעֵר עֲלֵיהֶם:	1.13a-b
		S		נְזשַׁמְּרִים הַבְלֵי־שָׁוְא חַסְהָם יַעֲזֹבוּ:	2.9
	P			אֲשֶׁר אָנֹכִי הֹבֵר אֵלֶיך:	3.2
	P			יוֹאמֵר עוֹד אַרְבָּעִים יוֹם וְנִינְוָה נֶהְפָּבֶת:	3.4
	P			מִי־יוֹדֵע יָשׁוּב וְנָחַם הָאֱלֹהִים וְשָׁב מֵחֲרוֹן אַפּּוֹ	3.9
A				יָדַעְתִּי כִּי אַתָּה אֵל־חַנּוּן וְרַחוּם אֶכֶךְ אַפַּיִם	4.2
				וְרַב־חֶפֶד וְנִחָם עַל־הָרָעָה:	

In this case, the goal is not to establish a new theory of participial function, but rather to force ourselves to pay attention to how the text means what it says, how the author used his language to convey his message, and thus allow us to learn how we ought to expect that language to function as we read other parts of the Bible. It is obviously much easier to do this for a short book like Jonah than for, e.g., the book of Judges, with nearly two hundred participles. But the work that we do on Jonah ought to prepare us for the larger task of studying Judges.

Nor is it necessary to do this for an entire (long) book. Looking at the function of  $wayh\hat{\imath}$  or of the participle (as here), or of any particular aspect of syntax or morphology for a few chapters will both stretch and strengthen our understanding of how Biblical Hebrew "works".

# Lesson 31

#### Geminate (ע"ע) Verbs

Geminate verbs have the same consonant as their second and third radicals, such as מבב and כונל (the term "geminate", or "twinned", reflects the theory that they were coined from biradical roots by repeating the second radical). They are strong in three forms of Q P (3ms, 3fs, 3cp), and in Q Ptc and NA. They are weak in all other stems and conjugations. Some verbs occur in *polel*, *polal*, and *hitpolel*, like the hollow verbs (above), others (e.g., הלל, *praise*, בלל, *pray*) occur primarily in the regular D-stems and so look like the basic verb (i.e., all three radicals are present in all forms).

#### $31.1 \, Forms$

The prefix vowel of the geminate verbs is nearly always the same as that of the hollow verbs (Lesson 28); a "helping [anaptyctic] vowel" joins PGN endings to the verbal root (-i- in perfect; -in imperfect, preterite, & imperative). The second and third radicals often coalesce and are written once with *dages forte*. The verbal root occurs in three basic forms:

Form of the Verbal Root	Occurs in
סב	forms without PGN endings
-30	forms with PGN endings (but not imperative)
סבב	a few forms (all forms in the D-stems)

This skeleton paradigm illustrates these characteristics:

√2	סבנ	Q		N	Н	Нр	Po
P	2 ms	סַבּוֹתָ		נַסַבּוֹתָ	הַסְבּוֹתָ	הוסבות	סובברת
	3 ms	ַ סַבַב <u>'</u>	קל	ָּ בַּסַב בַּסַב	הֵמֶב	הוּסַב	סבב
	Зср	סָבַבוּ	קלו	נָסַבּוּ	המבו	הוּסַבּוּ	סבבו
F	3ms	יָסב יִסב	<u>וַק</u> ל	יָפַב	יָמֵב	יוּסַב	יְסוֹבֵב
	2 fs	תָּסבִי		תִּסַבִּי	תָּכֵבִי	תוּסַבִּי	קסובבי
	2fp	הְּסֻבֶּינָה		תִּסַבֶּינָה	קְסִבֶּינָה	תוּסַבֶּינָה	תסבַבנָה
V	2ms	מב		הָפַב	הָמֵב		לבֵב
NC		מב		הָמֶב	הָמֵב		סבב

 $31.2\ Geminate\ Verbs\ in\ Qal$ 

	Qal	סבב√		קלל√
P	1cs	סַבּוֹתִי		קלותי
	2ms	סַבּוֹתָ		בַּלּוֹתָ
	2 fs	סַבוֹת		קלות
	3 ms	סַב	סַבַב	حَالِ
	3 fs	סַבָּה	סָבֵבָה	קַלָּה
	1cp	סַבּונוּ		קַלונוּ
	2mp	סַבּוֹתֶם		קַלוֹתֶם
	2fp	סַבּוֹתֶן		בַלוֹמֶן
	Зср	סַבוּ	סָבֵבוּ	קַלּוּ
$\mathbf{F}$	1cs	אָסב	אָסב	אָקַל
	2ms	הַסֹב	תַּסב	שַּׁלַל
	2 fs	תָּסבִי	תּסבִי	תַקַלִי
	3 ms	יָסֹב	יִּסֹב	וַקַל
	3 fs	הַסֹב	עַסב	שַּׁלַל
	1cp	נַסֹב	נפב	נַקּל
	2mp	קַסבוּ	תּסְבוּ	מבללו
	2fp	הְסֻבֶּינָה	תּסֹבְנָה	תְּקַלֶּינָה
	3mp	יָסבוּ	יסבו	<u>י</u> בַּלּלוּ
	3fp	הְּסֻבֶּינָה	תּסבְנָה	הְלַקלינָה
Pr	3ms	וַיָּסְב	וַיִּסֹב	וַיֵּקַל
$\mathbf{v}$	2ms	<b>∂ב</b>		
	2fs	סֹבִי		
	2mp	סבו		
	2fp	סָבֶּינָה		
NC		מב		קל
Ptc	ms	סבב		בֿלל

- 1. *Qal* participle and infinitive absolute are **strong**, as are *qal* perfect forms with vocalic or no PGN sufformative (i.e., 3ms, 3fs, 3cp).
- 2. The stem syllable looks like the second syllable of the basic verb (patah in Q P, holem in Q F and V).
- 3. The three forms of the *qal* are compared in this table (their vertical alignment is merely for convenience; it does *not* imply that these would have been thought of as "types").
- 4. The middle column shows alternate forms, which in Q imperfect, look exactly like I-ז roots (cf. גפל, §26.1); they can be distinguished only in context by knowing the vocabulary.

31.3 Geminate Verbs in Nifal

This is a skeletal paradigm (the full paradigm is in Appendix D).

Ni	ifal	סבב√
P	3ms	נֿסֿב
	1cp	ָנְׁסַבּוֹנוּ
F	3ms	יָּסַב
	3mp	יַּסַבּוּ
Pr	3ms	וַיִּּפַב
$\mathbf{V}$	2 ms	הָסַב
	2mp	הַסַבּוּ
NC		הָמֶב
Ptc	ms	נַסָב

- 1. The prefix looks exactly like the hollow verbs (*qameṣ* or *šewa* in *nifal* perfect and participle; *hireq* with doubled first radical in all other forms).
- 2. Some forms (e.g., 3ms N F) look exactly like 3ms Q F of a I-ז verbal root (cf. יָפֹל, he will fall).
- 3. The stem vowel is *pataḥ*, except in N P forms with consonantal PGN endings (see paradigm, above).

31.4 Geminate Verbs in Hifil & Hofal

This skeleton paradigm lists the H-stems of both שוב and שוב for comparison.

		]	Hifil	Н	ofal
		סבב√	√טוב	סבב√	√שוב
P	1cs	הַסְבּוֹתִי	הַשִּׁיבוֹתִי	הוסבותי	הושַבתי
	3ms	המב	השיב	הוּסַב	הושב
$\mathbf{F}$	3ms	יָמֵב	יָשִׁיב	יוּסַב	יוּשַׁב
	3mp	יַמבוּ	יָשיבו	יוסַבוּ	יושבו
$\mathbf{Pr}$	3ms	וַיָּמֵב	ַרַיָּ <i>ש</i> ֶׁב	וַיּוּסַב	רַיּושַׁב
V	2ms	הָמֵב	שוב		
	2mp	הָסֵבוּ	שובו		
NC		הָמֵב	שוב		הושב
Ptc	ms	מַמַב	تپد	בזוּסָב	מוּקם

- 1. The prefix in *hifil* looks exactly like the hollow verbs (*sere* in H P and Ptc; *qames* in all other forms).
- 2. The stem vowel is *sere* or *hireq* (before consonantal PGN endings). It is similar to the hollow verbs; geminate verbs tend to have *sere* rather than *hireq* as a stem vowel.
- 3. In *hofal*, the prefix vowel is always *šureq*, as in the I-' verbs, and the stem vowel is *patah* in all forms, so that Hp geminates without PGN endings look exactly like Hp of I-' verbs without endings.

#### 31.5 Geminate Verbs in Polel, Polal, & Hitpolel

Geminate verbs that use these forms look just like hollow verbs. This skeleton paradigm lists forms of a hollow verb (קוֹם) for comparison. *Hitpolel* (Pt) looks exactly like *polel* with the prefixes -קַּהְּלָּ (perfect, etc.) and יַּהְיּ (etc.).

P-stems		סבב√	קום√	Pt (both roots)
P	1cs	סבַבְתִּי	קֹמַנְיתִּי	הַקְּסֹבַבְתִּי
	3 ms	סבב	קֹמֵם	הַקְּסֹבֵב
	1cp	סבַבנו	קבובונו	הקסבַבנוּ
$\mathbf{F}$	3 ms	יסבב	יְלְמֵם	יתסבב
	3mp	יסבבו	יַקמַמוּ	יתסבבו
$\mathbf{Pr}$	3 ms	וַיְסֹבֵב	וַיְלְמֵם	וַיִּתְסֹבֶבוּ
V	2ms	סבב	קֹמֵם	
	2mp	סבבו	קֹבֵונווּ	
NC		סבב	קֹמֵם	
Ptc	ms	לוסבב	מְלְמֵם	

- 1. The only way to know whether a form in *polel*, *polal*, or *hitpolel* is from a hollow or geminate root is to know the vocabulary (which word best fits the context) or check a lexicon (most lexica cross-reference these forms to their putative root).
- 2. *Polal*, *et al*. occur with and without the vowel letter (1). The stem vowel only distinguishes the active (*polel*) from the passive (*polal*; not listed) when there is no ending, so that the function of most forms must be determined from the context.

#### 31.6 "Double" Verbs

A number of hollow, III-¬¬, and geminate roots are apparently "double" verbs—different roots that share some of their consonants and overlap in function. For example,

המם	הום	be in turmoil
פרר	פור	break, destroy
צרר	צור	bind, be in distress
רבב	רבה	be numerous, many
שבג	שנה	go astray, sin

#### 31.7 Identical & "Ambiguous" Verbal Forms

The results of the particular weaknesses of weak verbal roots creates two additional complications:

Forms can appear to be based on different verbal roots (one of which may not be attested).
 For example,

```
אר מבל מוא qal preterite < > qal preterite < > <math>qal preterite < > qal preterite < > <math>qal preterite < > <math>qal preterite > qal preterite < > <math>qal preterite < > <math>qal preterite > qal preterit
```

2. Some forms of a verbal root can be parsed in more than one way—that is, they are ambiguous apart from a context. A form may be located in more than one conjugation (below, שַּר, בַּיֵּח) or stem (below, בַּיִּשֶל ,וְבְּיַשֵל ). A form does not have several functions in a given context—its cotext restricts every form's function, but the same form may be ambiguous apart from its context. This means that a form must be read and its function identified only within the requirements of its context.

בֵזת	$3 ms \ qal \ perfect \\ ms \ qal \ participle$	He died [one who] [is] dead
ישָׁר	$3 ms \ qal \ perfect \\ ms \ qal \ participle$	He sang [one who] sings
ַרַ <b>רְּ</b> שֶׂם	$3 ms \ qal \ preterite$ $3 ms \ hifil \ preterite$	He placed/set [someone/something] (one object) He caused [someone] to place/set [something] (two objects)
וַיַּעַל	$3 ms \ qal \ preterite$ $3 ms \ hifil \ preterite$	He went up (intransitive—no object) He brought up (transitive)

## 31.8 Frequency

This is a list of all **sixteen** geminate verbs that occur fifty times or more in Biblical Hebrew, in descending order of frequency.

סבב	surround, go around	162x	תמם	be complete, have integrity	64x
הלל	praise (P); boast (Dt)	145x	צרר	wrap up, be hostile to, confine	61x
חלל	be defiled (N); defile (D); begin (H)	134x	ארר	curse	59x
רעע	be evil, wicked, bad	99x	שרר	devastate, destroy, lay waste	56x
שמם	be astonished, desolate	95x	חתת	be shattered, dismayed	53x
קלל	be light, swift; slight, trifling, accursed	82x	מדד	measure	52x
פלל	pray (Dt)	80x	רנן	shout (in joy, triumph)	52x
חנן	be gracious to, favor	77x	פרר	$break\ out,\ burst\ forth\ (H)$	50x

### $31.9\ Concepts$

anaptyctic	coalesce	double verbs	gemination

## $31.10\ Vocabulary$

confine, constrain, wrap up, be hostile to	בְרַר		curse	אָרַר	.463
distress, trouble; confinement	צָרָה	.469	praise, exult in (D); boast (Dt)	נילקל	404
enemy, foe	צַר	-	praise, glory	מִהלָה	464
be[come] light, swift; slight, trifling, accursed (st. vb.)	לַלַל	.470	measure	מָדַר	.465
shout (in joy, triumph, celebration)	רָנַן	.471	surround, go around; encircle; turn around	סָבַב	.466
be[come] bad, evil, wicked (st. vb.)	רָעַע	.472	pray (Dt)	ڦَرَر	405
devastate, lay waste; cf. §21.1	שָׁרַר	.472	prayer	הְפִלָּה	467
be[come] astounded, astonished, dumbfounded; desolate	מָמַם	.473	break out, burst forth (H)	פַּרַר	.468

#### 31.11 Exercises

- 1. After learning to recognize geminate verbs, identify any geminate verbal forms in whatever biblical passage your teacher assigns.
- 2. Gloss these verses, parsing all verbal forms.

Jb 31.40; Job	הַכּוּ דְּבָרֵי אָיוֹב:	.1
Nu 22.12; Balaam	וַיֹּאמֶר אֱלֹהִים אֶל־בִּלְעָם לֹא חֵלֵךְ עִמָּהֶם לֹא תָאֹר אֶת־הָעָם כִּי בָרוּךְ הוּא:	.2
Lv 9.24	וַתֵּצֵא אֵשׁ מִלּפְנֵי יְהוָה וַתֹּאכֵל עַל־הַמִּזְבֵּח אֶת־הָעֹלָה וְאֶת־הַחֲלָבִים וַיִּרְא כָּל־הָעָם וַיָּרנּוּ וַיִּפְּלוּ עַל־פְּנֵיהֶם:	.3
Ps 146.1; נַׁפְשָׁי is vocative	הַלְלוּ־יָה הַלְלִי נַפְשִׁי אֶת־יְהוָה:	.4
Gn 12.3	וַאֶבְרֶכָה מְבָרְכֶיךּ וּמְקַלֶּלְךּ אָאֹר וְנִבְרְכוּ בְדָּ כֹּל מִשְׁפְּחֹת הָאֵדְמָה:	.5
Ps 145.3; גרלה, greatness; חקר, searchable; searching	בָּדוֹל יְהוָה וּמְהֻלָּל מְאֹד וְלִנְּרֻלָּתוֹ אֵין חֵקֶר:	.6
Josh 6.7	וַיֹּאמֶר אֶל־הָעָם עִבְרוּ וְסֹבּוּ אֶת־הָעִיר	.7
Ps 114.3; אָחוֹר, back, rear (n.); Jordan	הַיָּם רָאָה וַיָּנֹס הַיַּרְהֵן יִפֹב לְאָחוֹר:	.8
Nu 11.11; מצא lacks its final א; שא burden	וַיֹּאמֶר מֹשֶׁה אֶל־יְהוָה לָמָה הֲרֵעֹתְ לְעַבְהֶּךְ וְלָמָה לֹא־מָצָתִי חֵן בְּעֵינֶיךְ לְשֹׁוּם אֶת־מַשָּׂא פָּל־הָעָם הַזֶּה עָלָי:	.9
Lv 26.32	וַהֲשָׁמֹתִי אֲנִי אֶת־הָאָרֶץ וְשָׁמְמוּ עָלֶיהָ אֹיְבֵיכֶם הַיּשְׁבִים בָּהּ:	.10
Ps 145.2; אֶד, age (a duration of time)	בְּכָל־יוֹם אֲבָרֲכֶךְ וַאֲהַלְלָה שִׁמְךְ לְעוֹלָם וָעֶר:	.11
Zp 3.14; עלז, shout; עלז, exult; Zion	רָנִי בַּת־צִּיּוֹן הָרִיעוּ יִשְׂרָאֵל שִׁמְחִי וְעָלְזִי בְּכָל־לֵב בַּת יְרוּשָׁלָם:	.12
$\mathrm{Jr}\ 2.12;$ חרב, $dry\ up;$ שׁער, $bristle$ [with horror]	שׁמוּ שָׁמַיִם עַל־זֹאת וְשַׂעֲרוּ חָרְבוּ מְאֹד נָאָם־יְהנָה:	.13
Ps 37.22	פִּי מְבֹרָכָיוּ יִירְשׁוּ אָרֶץ וּמְקֻלְּלָיוּ יִפָּרֵתוּ:	.14
Jr 7.26; דרף, neck	וְלוֹא שֶׁמְעוּ אֵלֵי וְלֹא הִטוּ אֶת־אָזְנָם וַיַּקְשׁוּ אֶת־עָרְפָּם הֵרֵעוּ מֵאֲבוֹתָם:	.15
S2 22.6; חבל, cord; קרם, precede, go before; מוקש snare; bait, lure; Sheol	הֶבְלֵי שְׁאוֹל סַבַּנִי קְדְּמֻנִי מֹקְשֵׁי־מָוֶת:	.16
Jn 2.4; משבר, breaker (wave); גל, heap (wave)	וְנָהָר יְסֹבְבֵנִי פָּל־מִשְׁבַּרֶיף וְנֵלֶּיף עָלֵי עָבָרוּ:	.17
Jr 21.4; DD, turn back, reverse [Most of this v. is a quotation.]	פֿה־אָמַר יְהנָה אֱלֹהֵי יִשְּׂרָאֵל הִגְנִי מֵסֵב אֶת־פְּלֵי הַמְּלְחָמָה אֲשֶׁר בְּיֶדְכֶם אֲשֶׁר אַתֶּם נִלְחָמִים בָּם אֶת־מֶלֶךְ בָּבֶל וְאֶת־הַכַּשְּׂהִים הַצָּרִים עֲלֵיכֶם מִחוּץ לַחוֹמָה וְאָסַפְּתִּי אוֹתָם אֶל־תּוֹךְ הָעִיר הַזֹּאת:	.18

Dt 3.24; בְּבֶל , greatness (n.); the first occurrence of אשר is probably causal (because)

Dt 15.10; בגלל, on account of, because of; חבנלל, outstretching (i.e., attempt)

K1 8.35; עצר, be closed, shut up (N); משר, rain; this is not a complete sentence, but the protasis ["if"-clause] of a conditional sentence; the next verse contains the the apodosis ["then"-clause] 19. אֱדֹנֶי יְהוָה אַתָּה הַחִלּוֹתְ לְהַרְאוֹת אֶת־עַבְּדְּדְּ אֶת־נָּדְלְדְּ וְאֶת־יָדְדְּ הַחֲזָכְה אֲשֶׁר מִי־אֵל בַּשָּמֵים וּבָאָרֶץ אֵשֶׁר־יַעֲשֵׂה כִּמַעֲשִׂידְּ וְכִנְבוּרֹתַדְּ:

20. נְתוֹן תִּתֵּן לוֹ וְלֹא־יֵרֵע לְבָבְךְ בְּתִּחְּדְּ לוֹ כִּי בִּנְלֵל הַדָּבָר הַאָּה יְבָרֶכְךְ יְהוָה אֱלֹהֶיף בְּכֶל-מַשְּשֶׁךְ וּבְכֹל מִשְׁלַח יָדֶף:

21. בְּהַעָצֵר שָׁמַיִם וְלֹא־יִהְנֶה מָטָר כִּי יֶחֶטְאוּ־לְךְּ וְהִתְפַּלְלוּ אֶל־הַמָּקוֹם הַזֶּה וְהוֹדוּ אֶת־שְׁמֶךְ וּמֵחַטַּאתָם יָשׁוּבוּן כִּי תַעָנָם:

#### 31.12 Some Encouragement

Congratulations! Having invested a great deal of time, effort, and energy (not to mention money) on Biblical Hebrew, how can you continue to grow in your ability to use what you have learned?

- 1. Continue to *read* the Hebrew text *aloud*, in order to strengthen your ability to see and hear "in Hebrew".
- 2. Continue to *gloss* the Hebrew text into another language, preferably *in writing*, but orally is better than nothing. Don't worry at this point about getting every word, or even getting every word "right" (when I first did this, I just skipped words that I didn't yet know or couldn't recognize and often ran into the same root in another context and recognized it there, so that I could go back and "insert" it in its earlier occurrence). It is more important that you see as much text as possible.
- 3. Continue to develop a *vocabulary* base by learning the words in the passage that you are reading. As you come across unknown words, check a tool such as Armstrong, Busby, & Carr (1988) or a concordance to see how frequently they occur in Biblical Hebrew. If they are relatively infrequent (fewer than ten times), you may not want to invest the time to learn them, but if they have the same root of a word that you already know, you can add them to your stock of vocabulary without much effort.
- 4. Use the *reading notes* (online at www.fredputnam.org) to review what you have already read, and to explore new passages.
- 5. The most important contribution to growing in your understanding of Biblical Hebrew is continued exposure to *passages* of text, not merely to a verse here or there. This is because the minimal unit of communication is not the word, but the sentence, and in order to think about *how* the biblical writers communicated, it is necessary to read their communications as they intended them to be read—as stories, poems, songs, oracles, &c., not as isolated phrases, clauses, or even verses.

The main benefit of seeing a lot of Hebrew is that you will gradually begin to say, "I've never seen that before", or "That's the fourth time in this chapter that the author repeated that word [syntagm, etc.]"—that is, you will begin to sense what is and is not significant, and to gain appreciation for the craft of the biblical authors. Since much of intepretation is asking questions about the text, the greater your familiarity with that text, the more appropriate—and therefore helpful—the questions will be.

You will also gain the ability to understand commentators' remarks, since you will have a fund of information on which to draw in interpreting both the accuracy and significance of what they say.

# **Appendices**

- A. **Supplementary Vocabulary**. Ten lists that, together with the vocabulary lists in the lessons, entail all words that occur *fifty times or more* in Biblical Hebrew.
- B. **Hebrew English Glossary**. An alphabetic list of all words in the lessons and Appendix A of this grammar.
- C. Glossary. Grammatical and linguistic terms used in this grammar.
- D. **Paradigms**. Pronominal and verbal forms, including a brief comparison of the forms of several weak verbs that may be confused due to their similarity.
- E. **Bibliography**. An annotated list of [primarily] reference works on Biblical Hebrew and the Hebrew Bible.

# Appendix A

## SUPPLEMENTARY VOCABULARY

# $Supplementary\ Vocabulary\ 1$

declaration, utterance; often in the prophets as נָאָם יהוה	נאָם	.483	wickedness, guilt, iniquity	אָרֶן	.475
there, in that place	ښَت	.484	not	בְּלִיּ	.476
area inside something else	بأثر		also, even, indeed (adv., cj.)	Ē	.477
in, within, inside [always construct to the following word]; trad. in the midst of	בְּתוֹךְ	.485	prefixed interrogative particle (not directly translated)	- <u>ਹ</u> ੋ	.478
seize, take hold of	שָׁפַּשׂ	.486	daily, by day, daytime (cf. יוֹם)	יוֹמָם	.479
ornament, decoration	תִּפְאֶׁרֶת	.487	bear, give birth [to] (of women); father; become the father of (of men)	יָלַד	.480
tribute; [heave-] offering	תרומה	.488	wing; edge/end of, e.g., garment (hem) or the earth/land	ځژل	.481
7	<b>⊤</b> ' '*:'		why? (קְּׁ + נְיָה)	לָמָה לָמָה	.482

## Supplementary Vocabulary 2

[the] dark, darkness	باشك	.496	treasury, storehouse	אוֹצֶר	.489
testimony, command, precept (of divine law)	עֶרָה עֵרוּת	.497	[miraclous] sign	אוֹת	.490
help, assist	עָזַר	.498	bind, tie, imprison	אָסַר	.491
cliff, crag, outcropping; rock	צוּר	.499	lion	אַרְיֵה אֲרִי	.492
end, edge; border	קֶצֶה	.500	iron	ڐؚٙڶٳٞڔ	.493
offering, gift (cf. Mk 7.11)	קרבּן	.501	large building; palace, temple (cf. בַּיִת)	הֵיכָל	.494
slaughter, kill	ದಿ ದಿಗೆ	.502	man (male); male being (animal)	זָכָר	.495

## $Supplementary\ Vocabulary\ 3$

bury	קבַר	.511	cedar	אָׁכֶּז	.503
horn (oft. as symbol of strength)	קָרו	.512	belly, abdomen; womb	ڎؚڥٳ	.504
bow (weapon); rainbow	ڮٛۿٮ	.513	lot; allotment (what the lot reveals/awards)	נּוֹרֶל	.505
ride	רָכַב	.514	property, possession(s)	מִקנֶה	.506
succeed, prosper; understand (H)	שָׁכַל	.515	guard; obligation, duty	בִּזשְׁבָּׁיֶרֶת	.507
remainder, what is left (cf. משאר)	שְׁאֵרִית	.516	afflicted, poor, humble	עָנִי	.508
table	הַלְחָן	.517	arrange, set in order	עָרַךְּ	.509
plunder, booty, spoil	הָלָל	.518	valley, lowland	נֵנֶקק	.510

## $Supplementary\ Vocabulary\ 4$

shoulder[blade]	ځتال	.527	cistern, well (i.e., a hole dug for water; cf. Gn 37.22; Jr 2.13)	בור	.519
anoint	בָּשַׁח	.528	man (male)	<u>וְ</u> ֶּבֶר	.520
here, in this place	פוֹ פֿא פֿה	.529	dream	חֲלוֹם	.521
spread out	פָּרַשׂ	.530	favor, grace	וון	.522
tomb, grave (usually hollowed out of rock, not dug in soil)	ָּבֶר <u>ֶ</u>	.531	remainder, left-over (n.)	יֶתֶר	.523
assembly, congregation; refers to assembly of Israelite adult males	קָהָל	.532	loaf, talent, region (all were, or could be, roughly "circular")	פָּכָּר	.524
heal, cure (vb.)	۲ę۶۶	.533	foolish, insolent (often substantive)	בְּסִיל	.525
female slave/servant	שִׁפְחָה	.534	according to (בְּר + בֶּה, בְּר + בֶּה); always followed by a noun	לְפִי כְּפִי	.526

# $Supplementary\ Vocabulary\ 5$

stumble, fall, sway, rock, waver	בֿמַל	.543	grasp, sieze, hold	אָתַז	.535
shield	בָוגֵן	.544	burnt offering, offering by fire (contrast កម្ពុង , woman, wife)	אָשֶׁה	.536
[young] girl, maid	נַעֲרָה	.545	hill; [cultic] high place; Gibeah	וְּבְעָה	.537
end; limit, boundary	קץ	.546	be defiled, polluted (N); defile, pollute (D); begin (H)	חַלַל	.538
succeed, be effective/strong	גָלַח	.547	share, portion, part (cf. קלַק)	بترفر	.539
Sheol	שְׁאוֹל	.548	be gracious to, compassionate toward, favour; request favor/compassion (Dt)	يأدّل	.540
be complete, have integrity (st. vb.)	הַמַם	5.40	be shattered, dismayed (st. vb.)	חַתַת	.541
whole, blameless, entire	תָּמִים	549	large river (esp. the Nile)	יָאֹר	.542

## Supplementary Vocabulary 6

feast, festival; procession	חַג	برد	.557	poor, needy, destitute, oppressed	אֶבְיוֹן	.550
violence, wrong, injury	٥	חָבָוּ	.558	end, outcome	אַחֲרִית	.551
vow, oath	ָ בֵּבֶר	נֶֶּדֶר	.559	How? How! (either interrogative or exclamatory); אֵיכָה is the first word in Lam 1, 2, 4, and the Hebrew title of Lam	אֵיך אֵיכָה	.552
$[to] {\it vow; swear an oath/vow}$		נָדַר				
inherit, obtain	L	נָתַכ	.560	side (n.); beside, near (prp.)	אָצֶל	.553
drink offering, libation	•	נִּמֶךְ	561	flee, run away	בָרַח	.554
pour [out] (as a drink offering)	•	נָסַרְּ		strength, power (cf. נֶבֶר, נְבַּרֹר,)	וְבוּרָה	.555
plain, desert (often Jordan plain or valley & wilderness of Judah)	בָּה	אֲרָנ	.562	love, loved one, beloved	דוֹד	.556

# $Supplementary\ Vocabulary\ 7$

before, not yet (a following imperfect functions as past: וְשֶׁרֶם יִּבְּלֶּיוֹ דְּבַר־יהוֹה Yahwh's word had not yet been revealed to him (Sam 3:7)	מֹזכת	.572	drive, thrust (a weapon); blow (a horn/trumpet)	טָּכַע	.563
	בְּטָּרֶם בָּטָּרֶם		widow	אַלְנִינָה	.564
			female slave/servant	אָמָה	.565
undergrowth, thicket, woods	ַֿעַר	.573	path, way	אֹרַת	.566
thought, intention, plan	מַחְשָׁבָה	.574	grapevine	ֶּנֶפֶּן	.567
rock, crag, cliff	<b>ט</b> ֶׁלַע	.575	sow, plant (cf. אָרָע , seed)	זָרַע	.568
highest (trad. Most High); upper	עֶלְיוֹן	.576	strong; hard	חָזָק	.569
distress, trouble; labour	עַמָּל	.577	divide, apportion, assign (cf. תֶּלְלְקָה)	يثرط	.570
incense; smoke (from incense)	קְמַׁרֶת	.578	arrow; arrows חַצִּים	הוא	.571

# $Supplementary\ Vocabulary\ 8$

cease, stop (with inf. const.)	חַבל	.587	prp. after, behind; last (adj.)	אַחֲרוֹן	.579
new, renewed; fresh	חָדָש	.588	Where [is/are]?	אַיִּה	.580
shadow, shade	צל	.589	trustworthiness, faithfulness	אַמוּנָה	.581
be angry, furious	בָעַס	.590	split, cleave	בָּקַע	.582
horseman (coll.); horse	פָּרָש	.591	virgin, [marriageable] young woman	בְּתוּלָה	.583
reed (for measuring)	קנָה	.592	camel	נָּמָל	.584
tear (esp. clothing)	קרַע	.593	cling/stick to	דָבַק	.585
fellowship [trad., peace] offering	שָּׁלֶם	.594	honey	דְבַשׁ	.586

# Supplementary Vocabulary 9

break through, burst out (cf. Perez; Gn 38.29))	פָּרַץ	.602	destroy utterly [as belonging to Yнwн] (trad. devote to the ban)	חָרַם	.595
smell, odor, scent	תַיחַ	.603	wash, clean	בָֿבַס	.596
$left\ [side/hand]$	שְמאל	.604	measure (n.) (cf. מרד	מִרָּה	.597
worthlessness, in vain	שָׁרָא	.605	correction, discipline, instruction	מוּסָר	.598
desolation, devastation; horror (cf. משניט)	שְׁמָמָה	.606	tomorrow	בָּזחָר	.599
tooth; crag, outcropping	نقا	.607	unleavened bread	מַצָּה	.600
do, make	פַּעַל	.608	height (cf. 🗀 🗀 )	מָרוֹם	.601

# Supplementary Vocabulary 10<sup>193</sup>

The function of this word is unknown. [Pss]	סֶלָה	.616	pedestal, socket [Ex] (N.B.: not "Eden", which is טָׁׁׁׁבָּוֹ	אָּכֶן	.609
finely ground wheat flour [43/53 in Lv, Nu]	<b>ס</b> ק'ת	.617	porch, vestibule (of the Temple [1 Kg, 2 Chr, Ezk])	אוּלָם	.610
nakedness [Lv (32/54)]	עֶרְנָה	.618	porch, vestibule [Ezk]	אֵילָם	.611
corner, rim, side [Ex & Ezk (63/86)]	פַּאָה	.619	[tent] fabric/curtain [44/54 in Ex]	יְרִיעָה	.612
east [Ezk (53/67)]	קָדים	.620	pasture, uncultivated land [Josh & 1 Chr (98/110)]	בִּוְגְרָשׁ	.613
plank, board, beam [Ex (48/51)]	בָּרֵשׁ	.621	psalm (this transliterates LX: yavlmo") [Ps]	בִּזְבוּר	.614
	vilv		choir leader, conductor(?) [Ps]	מְנַצֵּחַ	.615

<sup>193.</sup> The words in this list occur fifty times or more, but they occur entirely or primarily in one or two biblical "books" (identified in brackets [Ps]); the number of occurrences is given as a fraction following the abbreviation of the title of the "book" (e.g., "Lv 35/54" (תֶּבֶּרָנָה) means that תֶּבֶּרָנָה occurrs 35 times in Leviticus out of a total of 54 occurrences in Biblical Hebrew).

## Hebrew - English Glossary

- 1. An alphabetical list of all Hebrew words in the lessons and Appendix A of this grammar (i.e., all words that occur fifty times or more in Biblical Hebrew), together with one or more glosses. [This is not intended to replace the need to learn to use the lexicon.]
- 2. Each gloss is preceded by an abbreviation ("n.", "v.", etc.) identifying its main function as, e.g., "noun", "verb", etc.
- 3. followed by the number of the vocabulary list in which which the word is introduced (e.g., (3) = Lesson 3). An "S" before the numeral means that it appears in a supplementary list (Appendix A).
- 4. Multiple forms are either alternate forms or singular and plural of the same word.
- 5. Unpredictable plurals (e.g., בְּשִׁים / אַשֶּׁה are listed twice—with their singular and alphabetically.
- 7. Gender is indicated only when the grammatical and morphological gender do not match. Feminine nouns that do not end in הַ or הַ / , etc. are marked as "(f.)" (e.g., עִיר); masculine nouns with those endings are marked "(m.)" (e.g., בַּוֹלֶה).
- 8. If no stem is marked for the verb, the gloss reflects its function in the *qal*.
- 9. If a verb does not occur in qal, it is listed without vowels (e.g., שכם).
- 10. Words listed with a numeral followed by "x" occur that many times in Biblical Hebrew (e.g., (2x) = two occurrences).

#### **Abbreviations**

adj.	adjective	N	N-stem $(nifal)$
adv.	adverb	pl.	plural
D	$ ext{D-active} (piel)$	prn.	pronoun
Dp	$\hbox{D-passive}\ (pual)$	prp.	preposition
$\operatorname{Dt}$	$\hbox{D-t-infix}\ (hitpael)$	Q	qal
f.	feminine	Qp	qal-passive
H	$ ext{H-active }(hifil)$	st. vb.	stative verb
Hp	H-passive  (hof al)	trad.	"traditionally translated by/as"
m.	masculine	us.	usually
n.	noun	v.	verb

N.B.: Other abbreviations may be added as needed.

270 Biblical Hebrew

n. father, male ancestor (2) (pl. אָבוֹת)	אַב	Where is / are?	אֵיפֹּה
v. <i>perish</i> ( <b>10</b> )	אבד	n. man (not Man), husband each	
v. be willing, agree (often with $NC$ ) (25)	אבה	(as subject of a plural verb) (pl. אָנָשִׁים) (2)	אָיש
n. fathers (pl. of ጋኝ) (2)	אָבוֹת	n. $pupil$ [of eye] (3x); $darkness$ (2x)	אָישוֹן
n. poor, needy, destitute, oppressed $(\mathbf{S6})$	אֶבְיוֹן	adv. only, surely (adv.) (18)	אַר
n. stone (cf. אֶבֶן הָעֶזֶר, Ebenezer, "the stone of help") (8)	אָבֶן	v. eat, devour, consume (3) there is/are not/no; without (אָייִן) (16)	אָכַל אין אין
$n.\ lord,\ master;\ (my)\ Lord,\ Master\ (4)$	אַרוֹנָי אָרוֹן	adv. no, not ( <b>5</b> )	אל
n. humanity, humankind, man; Adam (3)	אָדָם	prp. to, toward (7)	ڠٚڔ
n. ground (cf. םְּדָאָ, Gn 3.19) (8)	אַדָמָה	n. God; god, gods (used of Yhwh, the God of Israel, and of pagan gods) (2)	אֱלהִים אֵל
n. pedestal, socket [Ex] (S10)	אָדֶן	dem. these (cp) (13)	אלה
v. love, like; desire (cf. Amnon & Tamar) (9)	אהב	n. friend; adj. familiar; n. chief (29)	אַלוּף
n. tent; occasionally home, house (4)	אֹהֵל	n. widow ( <b>S7</b> )	אַלְמָנָה :.ב.
cj. <i>or</i> ( <b>18</b> )	אר	thousand (17)	אָכֶרְ
n. enemy (ms Q Ptc < איב (6)	אוֹיֵב	two thousand (17)	אַלְפַּיִם
n. porch, vestibule [Ezk];	אוּלַם	cj. if, then (15) n. mother; ancestress (9)	D% □ÿ
also אֵילָם (\$10)	•	n. female slave/servant (S7)	אמב אם
n. wickedness, guilt, iniquity (S1)	אָרֶן	n. cubit; forearm (7)	אָמָה אַמַה
n. treasury, storehouse (S2)	אוֹצֶר אוֹר	n. trustworthiness, faithfulness (S8)	מַבְּייי אַמוּנָה
n. light (18) n. [miraclous] sign (pl. אֹתוֹת (S2)	אות	v. be trustworthy, faithful; steady, firm	' '
adv./cj. then, at that time; formerly,		(N); believe, trust (H)f (20)	אָכוּן
since; cf. אָלָין (20)	ź,	st. v. be[come] strong, bold	אָמַץ
n. ear, hearing (10)	אוֶן	v. say, speak; think (3)	אָבַזר
${\it n.\ brother, male\ relative\ (3)}$	ж́п	n. truth; trustworthiness (20)	אֱכֶּיֶת
n. one (17)	אֶחָר	prn. we (1cp) (13)	אֲנַׁחְנוּ
n. inherited/owned property (real	אחוזה	prn. I (1cs); also אָנֹכִי (13)	אַני
estate) (29) n. sister, female relative (21)	יי י אחות	prn. I (1cs); also אָני (13)	אָנכי
v. grasp, sieze, hold (S5)	₹	n. men, husbands (2)	אָנָשִׁים
n./adj. other, another (11)	אַחַר אָחַז	v. gather, take in (9)	קסַאָּ
prp. behind, after (7)	אַחֵרֵי אַחַר אַחֵרֵי אַחַר	v. bind, tie, imprison (S2)	אָסַר
prp. after, behind; adj. last (S8)	יביביי אחרון	(I) even, also; all the more (cj.) (6)	7 <u>%</u>
n. end, outcome ( <b>S6</b> )	אַחֵרִית אַחָרִית	n. (II) nose, nostril; anger (6)	אַך אַרגי
Where [is/are]? ( <b>S8</b> )	איה אי	n. end, edge, limit; אָפֶּט כִּי but) n. side; pr. beside, near (S6)	אָפֶּס אָפֶּס
n. enemy (m.s. Q Ptc < איב (6)	איב	n. treasure; treasury, storehouse	אָצֶל
How? How! (interrogative &		(pl. אוֹצְרוֹת)	אוֹצֶר
exclamatory); אֵיכָה is the Hebrew title of Lamentations ( <b>S6</b> )	אֵיכָה אֵיךְּ	four (17) n. chest, box; ark (of the covenant) (9)	אַרְבַּע אַרוֹן
n. ram (12)	אַיִל	n. cedar (S3)	ندر ندره
n. porch, vestibule [Ezk]; also אוֹלָם (S10)	אֵילָם	n. path, way (S7)	אָרַת
adv. no, not; There is/was not		n. <i>lion</i> ( <b>S2</b> )	אָרִי
(opp. of weight); can occur with pronomial suffixes) (16)	אֵין אַיִן	11. 11011 (52)	אַרִיִה
pronounal surfixes) (10)		n. length ( <b>22</b> )	אָרֶךְ

n. land (geo-political region), earth (as in "heaven and earth") (f.) (2)	אָּכֶץ	n. son, male descendant (cf. בְּנְיָמִין, Benjamin, "son of [my] right hand") (2)	ڐؚٳ
v. curse (31)	ארר	v. build ( <b>24</b> )	בָנָה
n. fire ( <b>4</b> )	אַש	n. daughters (pl. of 지크) (3)	בָנוֹת
n. woman, wife (pl. בָּשִׁים) (2)	אִשָּה	prp. on behalf of, about; away from;	בַּעֵר
n. burnt offering, offering by fire (not កាយ៉ា) (S5)	אשה	behind (7) n. master, owner, husband, Baal (10)	בב בַּעַל
rel. who, which, what; that, because,	- miss	v. burn, consume (Q, D) ( <b>21</b> )	בָעַר בָעַר
(11)	אָשֶׁר	v. fortify, reinforced (4x)	בָּגַּר בַּיַ
prp. <i>with</i> ; sign of the direct object (not translated); with suffixes -¬ <b>N</b>	בֿערַ	n. morning ( <b>9</b> )	בַּקֶּר בַּקֶּר
or $\neg \exists \aleph (5)$	אַת	n. herd (large cattle) (10)	څۈر چۈر
prn. <i>you</i> (2ms) ( <b>13</b> )	אַתָּה	prp.+n. inside, within	בְּקֶׁרֶב י "
prn. <i>you</i> (2fs) ( <b>13</b> )	אַת	$(\mathbf{q}.v.] + \mathbf{p}$ (9) چرپتا	
prn. <i>you</i> (2mp) ( <b>13</b> )	אַתֶּם	v. search, seek (D) (19)	בָּקַשׁ
prn. you (2fp) [4/5x are in	אַהֵּנָה	v. flee, run away ( <b>S6</b> )	 בַּרַח
Ezekiel] ( <b>13</b> )	אַתוֹן	n. knee	בַּכֶּךְ
		v. kneel (I: Q); bless (II: D) (19)	 בָּרַךְּ
prp. in, by, on, against, (7)	<del>د</del> ّ	n. blessing (27)	בְּרָכָה
n. garment, clothing (9)	בָּׁנֶד	n. covenant, treaty, agreement (6)	בְּרִית
prp.+n. on account of, because of	בגלל	v. split, cleave (S8)	בבויי
v. divide, separate (H)	בַּדַל	v. look for, seek, search (D) (19)	ב <b>יר</b> בַּלַּת
n. cistern, well (hole dug for	בור בור	n. iron ( <b>S2</b> ) n. flesh, meat ( <b>6</b> )	בַרְזֶל
water) ( $S4$ )			בְּשָׂר ביייִר
st. v. be/become ashamed (28)	בוש	v. proclaim, report, announce (D)	בָּשַׂר
v. <i>choose</i> (often introduces object with $(12)$ )	בחר	n. daughter, female descendant (pl. בְּנוֹת) (3)	בַּת
v. $trust$ , $be\ confident\ in\ /of\ ({\bf 21})$	במח	prp.+n. within, inside (קָּהֶ + בְּ) ( <b>S1</b> )	בְּתוֹךְ
n. security; also as adv., securely	ಗ್ಧಾತ್ತೆ	n. virgin, young woman (S8)	בְתוּלָה
$n.\ cattle; animals\ ({f 10})$	בְהֵמָה	n. houses (pl. of בַּיָת) (2)	בָּתִּים
$v.\ come, go\ [in], enter\ (28)$	בוֹא		1
n. $belly$ , $abdomen$ ; $womb$ (S3)	ڎؘؚۑٳ	v. redeem, purchase as a kinsman- redeemer; redeemer (Q Ptc.) (23)	ָנָאַל נַאַל
before, not yet ( $  +          $	בְּטָּׁרֶם		וֹאֵל
prp. between (7)	בֵּין	st. v. be/become high, exalted (23)	נָבַה
v. understand, discern (cf. קברנָה) (28)	בִּין	n. boundary, territory (8)	וְבוּל :-
n. house, home, household	בַּיִת	n. mighty man, warrior (12)	נְבוֹר
(pl. בְּתִּים) (2)		n. strength, power (cf. 147) (S6)	וְבוּרָה
v. weep, mourn, wail (25)	בָּכָה	n. hill; [cultic] high place (S5)	ּוּבְעָה
n. [the] firstborn (20)	בְּכֹר בל	st. v. be strong, mighty; prevail over (-בְּ, (24x)	גבר
adv. no, not (poetic) (16) adv. not (S1)	בּלי בַּלי	n. man (male) ( <b>S4</b> )	<u>וְּבֵר</u>
prp. apart from, except for,	' <del>/ -</del> ,	n. band, troop(s)	ייי גָרוּד
without (16x)	בִּלְעֲבי	st. v. be[come] large, great; adj. large,	י נֵדוֹל
adv. not; cj. except, unless; us. לבלתי or (with inf. const.) (16)	בִּלְתִּי	big, great (adj.) (11) n. greatness	ורלה ברלה
n. cult center (trad., "high place") (23)	בַּמַה	v. chop/cut off	ורע: גרע
	· .'+ +	1	

n naonla [groun] nation falh (2)	נּרֹי	v come so walk travel (2)	-,4-
n. people [group], nation, folk (3) v. reside as an alien; immigrate	141	v. come, go, walk, travel (3) v. praise, exult in (D); boast (Dt) (31)	ברר בבב
(trad., sojourn) (28)	ברר	[to] here	יוָבַר הַלֹם
n. lot; allotment (what the lot	נוֹרֶל		-:
reveals) (S3)	7 1 1 1 1	they (3mp pers. pron.); those (dem. pron.) (13)	הֵם הנה
n. heap (wave)	נָּל	n. tumult, uproar; crowd,	הַנָּה
v. $uncover$ , $reveal$ [I] (24)	נָּלָה	multitude (14)	הָמוֹן
v. go into captivity/exile [II] (24)	נָּלָה	they (3fp pers. pron.); those	הָן
adv./cj. also, even, indeed (S1)	, <u>i</u>	(dem. pron.) ( <b>13</b> )	הַנָּה
n. camel (S8)	נָּבָיל	there is/was, here is/was (trad.,	ָ הָנָּה
${ m v.}\ steal$	נֿנֿכ	Behold!) (20)	
n. thief	ڐ۬ڎ۫ٙڎ	turn, overturn, destroy; change (22)	בֿפֿב
n. stolen thing	וְגַבָּה	n. mountain, mountain range, hill country, highlands (i.e., not level land,	הר
n. grapevine ( <b>S7</b> )	يُقرَّا	valleys) (13)	"_1
n. alien; stranger; immigrant [a non- native] (trad., sojourner) (28)	וֶּר	v. kill (12)	הרג
v. $drive \ away/out \ (mainly \ D)$	נָרַש		
		and, but, or, also, even $(4)$	וַ רָּ וַ
v. cling/stick to (S8)	הָבַק	this (fs dem.) (13)	זאת
v. $speak$ (D; in Q only as ptc.) (19)	דבר	n. dwelling (5x)	,
$n.\ word, thing; event, affair, matter\ (2)$	דָבָר	n. sacrifice (12)	זָבֶל
n. <i>honey</i> ( <b>S8</b> )	רְבַשׁ		וְבַח יֶבַח
${\rm n.} grain  {\rm (i.e.,  wheat,  spelt,  rye,  barley)}$	نـُدُل	v. slaughter; sacrifice (14)	זבח זבר
n. love, loved one, beloved $(\mathbf{S6})$	דוֹד	n. gold (8)	זָהָב זָהָב
n. generation, life-span (12)	דוֹר	this (ms dem.) (13)	וֶה בר
n. $door[way]$ (14)	<del>הָ</del> לֶת	v. remember (8) n. man (male); male being	זכר
n. <i>blood</i> ( <b>8</b> )	דָם	(animal) ( <b>S2</b> )	ئڭد
v. destroy, cut off	דָּמָה	v. fornicate, engage in illicit sex (25)	זנה
${\tt n.}\ knowledge, understanding\ ({\bf 14})$	ַב <u>ּ</u> עַת	v. cry out [for help], shout (cf. בְּעַב) (27)	זעק
v. walk, step on, tramp; cause to march,		st. v. be/become old; adj. old; elder (11)	ין זמן
tread down, tread [string] a bow (H) (21)	ثرتك	strange, foreign; illicit (27)	ا
n. road, way, path, journey; custom (f.)	•	n. arm, forearm; strength (14)	זרוע
(3)	ؿڗڐ	v. dawn, shine, rise (cf. תְּוֹרֶת)	: - זרח
v. seek, inquire (cf. מָדְרָשׁ) ( <b>12</b> )	דָרַש	v. sow, plant (cf. נוֹרַע ) (S7)	זרע
		n. seed (sg. & coll.) (8)	וֶֿרַע
art. $the$ (also -,, -,,) (4)	- <u>ग</u>		- :
pref. interrogative particle (untranslated) ( <b>S1</b> )	- <u>ग</u>	n. cord; property (area measured by cord)	<del>ו</del> ֶבֶל
n. breath, idol; vanity (27)	הֶבֶל	n. feast, festival; pilgrimage (cf. hajj—	חַג
prn. he (3ms); dem. That (13)	הוא	the Muslim's journey to Mecca) (S6)	<u>ה</u> ג
<pre>she (3fs pers. pron.); that (dem.) [the first form occurs primarily in the</pre>	הָוא	v. cease, stop (with inf. const.); hold back, withhold (S8)	י חרל
Torah] (13)	הִיא	new, renewed; fresh (S8)	חרש
be, become (often with $\gt$ ), happen (10)	הָיָה	n. month, new moon ( <b>6</b> )	הייי. הורש
n. large building; palace, temple	היכל	n. [city] wall ( <b>20</b> )	חוֹמָה
(usually called בַּיִת (S2)  Is not? (אַל + interrogative - הוווי) (13)	הַל <b>א</b>	outside (noun & prp.); street (12)	חויץ חויץ
18 not? ( <b>N</b> × + Interrogative -11]) (13)	الم الم	F-F-77	1 "

v. see, observe, gaze [at] ( <b>25</b> )	חזה	v. dry up	חרב
v. $be[come]$ $strong$ (st. vb.) (6)	חזק	st. v. be[come] angry, hot (always 3ms	חרה
adj. strong; hard (S7)	لأزط	with "subject" indicated by –?) (25)	חָרָה
v. sin, miss [a mark] ( <b>27</b> )	חמא	v. destroy utterly [as belonging to Yhwh] (trad. devote to the ban) (S9)	חרם
n. sin, error, fault; sin-offering (27)	הַטָּאת	n. disgrace, reproach, embarrasment (27)	חֶרְפָּה
adj. living, alive (19)	חַר	v. account, regard, value, reckon (19)	היי ד חשב
v. live, be/stay alive (24)	חיה	n. [the] $dark$ ; $darkness$ ( <b>S2</b> )	הושֶּרְ
n. $animal(s)$ [coll.] (22)	חַיָּה	st. v. be shattered, dismayed (S5)	חתת
n. $life, lifetime$ (always plural) (19)	חַיִּים		
n. strength; army; wealth (8)	חַיִּל	[ceremonially] clean, pure (15)	מַהֹר
v. $writhe, tremble$ ; [be in] $labour$ (28)	חִיל	st. v. be/become [ceremonially] clean,	א ה
v. wait [for] (D)	חכה	pure ( <b>15</b> )	טְהֵר
adj. wise, skilled (18)	חַכָּם	adj. good (11)	מוֹב
n. $wisdom$ , $skill$ (cf. 243) (12)	קַבְּמָה	st. v. be[come] good, pleasant (28)	טוב טוב
n. fat (14)	<u>.</u> הֵלֶב	st. v. be/become [ceremonially] unclean, impure; adj. unclean,	201010
v. be/become weak, sick, ill (25)	חָלָה	impure (15)	מָמָא
n. <i>dream</i> (cf. מְלַבֶּׁם) ( <b>S4</b> )	חֲלום	n. uncleanness, impurity	מָמָאָה
${\it adj.}\ wounded, slain, dead\ (\bf 22)$	ٺۯؚڔ	before, not yet (often as בְּטֵבֶּם) (\$7)	ם מַבֵּם
v. be defiled, polluted (N); defile,	חַלַל		• •
pollute, stain (D); begin (H) (S5) v. dream (cf. מַלֹוֹם (25x)	י - חלם	v. [II] be determined/pleased;	יאל
n. share, portion, part (cf. אָבָרָ) (S5)	بترح	undertake (H; with inf. const.)	
v. divide, apportion, assign	, .	n. [large?] river (esp. the Nile) (S5)	יָאר
(cf. מֶלֶכֶּל) ( <b>S7</b> )	חלק	st. v. be[come] dry, dry up (30)	יָבֵשׁ
n. wrath, anger; heat (19)	חֵמָה	n. dry land (i.e., not the sea; cf. מַבֶּיׁיִ	יַבָּשָׁה
n. male donkey/ass (22)	קֲמוֹר	n. ram's horn; jubilee [marked by blowing the ram's horn]	יוֹבֵל
n. violence, wrong, injury ( <b>S6</b> )	טָבָיס	n. hand, power, authority (2)	יד
five (17)	חָבֵושׁ	v. thank, praise, acclaim (H);	י ירה
n. favor, grace (cf. אָנָן (S4) (S4)	וון	cf. יהוּדָה ( <b>25</b> )	11.1.
v. camp, encamp (cf. בַּוֹחֲנֶה (25)	חנה	v. know, understand; recognize (30)	ידע
n. javelin, spear (40x)	חֲנִית	n. Yhwh (proper name of Israel's god);	
v. be gracious to, compassionate		also Yah יָה, יָה (4)	יהוה
toward, favour; ask for favor, compassion (Dt) (cf. $\square$ ) (S5)	يَرْدُلُ	n. day; when (e.g., בּיוֹם + inf. const. constructions); pl. יְמִים (2)	יוֹם
n. $love, loyalty, kindness$ (trad. "loving-kindness") (8)	ָּהֶמֶר	daily, by day, daytime (בּוֹר + "adverbial" ending) (S1)	יוֹכָּזִם
pious, godly (32x)	קסיד		יַֿחַד
st. v. be pleased [with], delight [in] $(14)$	הַפֵּץ	together; simultaneously (adv.) (20)	בַּהְנִי 
n. <i>arrow(s)</i> ; pl. חָצִים ( <b>S7</b> )	הול	st. v. be[come] good; cf. ว่าย (30)	בֿהַבָּ
n. <i>half</i> ( <b>17</b> )	חֲצִיּ	n. wine ( <b>16</b> )	֓֓֓֓֓֓֓֓֓֓֓֓֓֓֓֓֓֓֓֓֓֓֓֓֓֓֓֓֓֓֓֓֓֓֓֓֓
$n.\ court,\ enclosure,\ settlement\ ({\bf 18})$	קצֵר	v. dispute (N); correct, rebuke (H) ( <b>30</b> )	יכח יכח
n. ordinance, rule, prescription [sthg. prescribed, required, commanded] (20)	חֹק הַקּה	st. v. <i>be able</i> [to] (with infinitive construct; Lesson 14) (15)	יָכֹל
n. searching; understanding, compre-		v. bear, give birth [to], become the	
hending	י מלר	mother/ancestress of (of women); become the father/ancestor of	ילד
$n.f.\ sword,\ dagger,\ knife\ ({f 4})$	ؿڗڎ	(of men) (S1)	
		1	

n. (male or female) child (14)	ילד ילדה	n. strength, power (14)	פֿת
n. sea (Mediterranean, Gulf of Aqaba,	ים	cj. for, because; that; but; since; when,	3 <del>2</del>
Red Sea); west (pl. יַמִּים (4)	т	if (15)	ب
n. right (hand, side); south (16)	רָבִיין	n. loaf, talent, region (all ≈ "circular") (S4)	בִּבֶּר
v. repeat, do again (with inf. const.) (H); add ( <b>30</b> )	יסף	n. all, each, every (n., not an adj.); -לָלָ	בָּל
prp. on account of, for the sake of; because $[of](cj.)(22)$	<u>יַֿעַן</u>	with suffixes (2) v. cease, finish, end, complete (often	כל כלה
v. counsel, advise; cf. עַבָּד (30)	יעץ	with inf. const.) ( <b>24</b> )	779
$n.\ undergrowth,\ thicket,\ woods\ ({\bf S7})$	יַֿעַר	n. utensil, tool; container (5)	בְּלִי
adj. attractive, beautiful (fem. sg. יָּפָּד	יָפֶּה	v. humiliate, trouble	כלם
v. leave, go out, exit (30)	בָּבָּא	like, just like; as; when (adv. & cj.) (21)	בְנזר
v. $serve/dish\ out\ (food); pour\ (liquid)\ (30)$	יצק	honest, upright, right (adj.); thus, so, in this/that way (adv.) (11)	قرا
v. $shape, form, mold (30)$	יצר	n. wing; hem (of garment) (S1)	בָנָף
st. v. fear, be afraid of (thing or person	יָרֵא	n. seat, throne (16)	¥Ö⊅
introduced by מָּת, מִּפְנֵי , מָן (15)		v. <i>cover</i> , conceal (D) ( <b>24</b> )	כסה
v. go down, descend (5)	ירד	foolish, insolent (often	כסיל
n. moon, month	וָתֵחַ	substantive) (S4)	• :
n. [tent] fabric/curtain [Ex] (S10)	יְרִיעָה	n. silver (8)	りゅう
v. $possess$ , $subdue$ ; $dispossess$ [someone] (H) (8)	ירש	v. be angry, furious (S8)	כעס
there is/are (opposite of ) (12)	יש	n. palm of hand, sole of foot (10)	تَاك
v. sit, live [dwell], settle, stay,		according to; as, just as (בּן + בָּן); cf. לפּי (S4)	בְפִי
remain (3)	ישב	v. cover (Q); atone [for] (D) (19)	כפר
n. inhabitant, citizen, dweller (Q Ptc) ( <b>30</b> )	ישֶׁב	n. cherub (probably a winged bull with	בבי כַרוּב
n. deliverance, salvation; victory;	ישועה	human head; not winged baby!) (14) n. vineyard (22)	بر د
cf. บุบัฺา	7.7	v. stumble, fall, sway, rock, waver (S5)	כֶּרֶם כשל
v. save, deliver (implied: by winning a victory); cf. שועה (30)	ישע	v. cut, cut off; make a treaty (6)	פרת
straight, upright; honest (adj.) (23)	بَتِ	v. write (8)	כרו. כתב
v. remain, be left [behind/over] (N) (30)	יתר	n. shoulder [blade] (S4)	בייב בייב
n. $remainder$ , $left$ -over (S4)	ڐؙؚڽڔ		
, ,	v v	prp. to, for ( <b>7</b> )	<b>-</b> ڄ
like, as, according to; approximately		adv. no, not ( <b>5</b> )	לא
(with numbers); $when$ (with infinitive construct) (7)	- <del>"</del>	n. heart (the center of the person, often used where English uses "mind") (2)	לֵבָּב לֵב
as, just as, like; when (স্ট্রাই + ই) (11)	בַאֲשֶׁר	v. put on, clothe (oneself); wear (23)	
st. v. be/become heavy, severe; wealthy,	פָבֵד	v. fight (N) (20)	לבש לבש
honored; adj. heavy, severe, etc. (15)	•	n. bread, food (6)	
n. glory, honor, wealth (9)	כָּבוֹד	n. night (8)	לַיְלָה לַיְלָה
v. wash, [make physically] clean (S9)	כבס	v. lodge, spend the night (28)	''+':- 
n. young sheep: young ram (m.; also written コロラ); ewe-lamb (f.) (19)	בָּבֶשׂ ברייזד	v. toage, spena the hight (26) v. capture, seize (19)	ب ا ز
* *	כִּבְשָׂה פֹה	therefore (בְּן; cj); not usually voli-	12 /
in this way/manner, thus, so (19)		tional); for the sake of, on account of	לָכֵן
n. priest (2) v. be established, fixed (in place) (Q);	כֿהֵן	(prp.); in order that $/$ to (cj.) (18)	
prepare (H) (28)	כון	$v.\ learn\ (Q); teach\ (D)\ (\textbf{19})$	למד

why? (also קֿבָּה) ( <b>S1</b> )	לַמַה	n. tomorrow (S9)	מַחַר
in order that, so that (18)	לְב <u>ַּ</u> וֹעֵן	n. thought, intention, plan;	בַּחִשְׁבָה
according to; as, just as (קְּׁ + פֶּה); cf. קְבִּי (S4)	לְפִי	cf. ฉันทุ (S7) m.n. rod, staff (sign of office); tribe (10)	ביייז די. מַמֵּה
before (temporal & locative), in the presence of, in front of (בְּלִּבָּ בְּּנִים) (11)	לִפְנֵי	n. rain	בָי טָּר
v. take, get, acquire; buy; marry (4)	לָקַח	Who? (13)	בִוּר
[ prp.] toward, against, opposite (Q inf. const. + ) (21)	י - לְקְרַ <b>את</b>	n. waters of (const. of מַנִים) (4) n. water (4)	בור
n. tongue, language (23)	לַשׁוֹן	v. sell (22)	מַיִם מכר
	, ,	st. v. be/become full; adj. full (15)	מלא
very, exceedingly (adv.); power, might $(n.)$ (18)	כְזאֹד	n. messenger (cf. מַלְאָּכִי, Malachi, "my messenger") (9)	בַּילְאָךְ מַלְאָךְ
num. hundred (17)	מֵאָה	n. work, occupation (12)	מלאכה
then, at that time; formerly; since (לְּאָׂ + ) (20)	כוּאָז	n. war, battle (5)	בְּילָאבָר מִלְחַמָה
v. refuse (D)	כזאן	v. escape (N); rescue, deliver (D) (20)	מלט
v. reject, refuse (23)	מאס	v. reign, rule (as monarch, king), be king (5)	מלך
n. anything	מְאוּמָה	n. king, monarch (2)	בֵּולֵך
n. light [-source] (pl. מארי & מארים)	כָזאוֹר	n. kingdom, realm; kingship, dominion,	,
prp. from (אָּת [with] + ֹבְּיֹלָ	מֵאֵת	royal power/authority; cf. בָּוֹלֵך (23)	מַלְכּוּת
num. two hundred; cf. מַאָּה (17)	מָאתִים	n. kingdom, realm; kingship, dominion, royal power/authority; cf. קוֹבָן (23)	מַנְלְכָה
n. entrance; west (of the sun)	מְבוֹא י	prp. $from$ ; $than (1) + prn. suffix (7)$	בובונ-
n. flood (only in Gn 6–11 and Ps 29.10)	מַבּוּל	prp. from, out of; some of; than (7)	בָּוּך בִּוּרָ
n. shield (S5)	בָוּבֵּן	n. flight (cf. 511)	ביו בונוס
n. pasture, uncultivated land; produce ( <b>S10</b> )	בזְּגְרָש	n. gift, offering, tribute (7)	בְּנְחָה
n. wilderness (uncultivated or	מדרר	n. choir leader, conductor(?) [Ps] ( <b>S10</b> )	מָנֵצֵיח
"unclaimed" land) (6)	נִּזְרָבָּר	n. number, total; cf. פֿבָּ (16)	מִסְפַּר
v. measure; cf. מוּרָה (31)	מדד	n. path, track	בוענול
n. measure; cf. קֿרָד ( <b>S9</b> )	מָרָה	adj. [a] few, little (15)	בְועֵם
Why? (27)	בַזרוּעַ	prp. above (usually מְבֹּוֹעֵל); higher	בּׁזעֵל
What? How? (also מָה־, מָהֹה, ) (13)	מָה	(adv., usually מַעְלָה (19)	
v. hasten, act quickly (D) [often in adverbial hendiadys] (19)	מהר	m.n. work, deed, thing done; cf. עָשָׂדָ (8)	מַּעֲשֶׂה
v. move, totter, slip [metonymy for	****	n. key(?); sthg. used to open (3x)	מַפְתֵּחַ
death or destruction]	בזרמ	v. find (18)	מצא
n. correction, discipline, instruction ( <b>S9</b> )	בזוּסָר	n. standing stone, monolith n. unleavened bread ( <b>S9</b> )	מַצֵּבָה מַצָּה
n. something appointed (place, time);	מוֹעֵד	n. command[ment], order; cf. בָּוָה (10)	בָּיְרָה מִּצְרָה
season (8) v. die, be[come] dead; cf. מָת (28)	מות	n. sanctuary, holy place; cf. ガラス (27)	מקקנש
n. death; מוֹת $\approx death \ of \ (12)$		n. place ( <b>5</b> )	נָיקוֹם
n. $altar(4)$	מָזָבֶּח בָּינֶת	n. property, possession(s); cf. קָּרָה (S3)	מִקְנֶה
n. psalm (this transliterates LX) [Ps	•	adj. bitter (cf. Marah)	בָזר
only] (S10)	בִּוְבוּר	sight, appearance; cf. רְּאָה (22)	מַרְאֶהְ
n. sunrise; east (27)	בִּוֹזְרָח	n. spy (D Ptc; see רגל)	מְרַנָּל
n. $camp, army (9)$	מַחֲנֶה	n. height; cf. בוֹם (S9)	נָזרוֹם
		I	

276 Biblical Hebrew

n. open place (cf. בחד)	מרחב	v. stretch out; turn (24)	נטה
n. pasture, shepherding; pasturage	⇒ייִ י <u>י</u> י∸ מרעית	v. plant (26)	נטע
n. oracle; burden (us. prophetic speech)	בַייְ בִּיז <b>י</b>	v. hit, wound, defeat (H) (24)	נכה
n. breaker (i.e., wave)	בִּישָׁת בִּישָׁתַּר	v. pretend (N); recognize (H) (26)	נכר
v. anoint (S4)	ביץ <del>-</del> , משח	n. foreigner	נכרי
v. draw, pull [out]	משך	v. depart, break camp, travel (26)	נסע
n. dwelling; Tabernacle (6)	,	n. young man (upper class) (9)	1:
v. rule, reign (does not imply kingship;	زې <u>ښ</u> دًا	n. young, girl, maid (\$5)	נער
cf. קליבן (ניבל (מיבל (מיב) (מיב) (מיב) (מיב) (מיב) (מיב) (מיבל (מיב) (מיב) (מיב) (מיב) (	משל	v. pour [out] (as a drink offering) ( <b>S6</b> )	נְעֲרָה
n. rule, reign, dominion	בושל	n. drink offering, libation (wine	נסך
n. guard; obligation, duty; cf. שַׁבָּוֹר (S3)	בִּישִׁבֵּירֵת	poured/offered to a god) ( <b>S6</b> )	נָפֶּךְ
n. clan, extended family (smaller than		v. fall ( <b>26</b> )	נפל
a tribe) ( <b>6</b> )	מִשְפָּחָה	n. life, self (f.); trad., soul (2)	ِّدُون ئون
n. judgment, justice; justly; custom; cf. ບ້ອນບູ້ (4)	משפט	v. take one's stand/place; be assigned (N) (26)	נצב
adj. dead; cf. מורת (27)	מֶת	v. lead (D) ( <b>26</b> )	נצח
		v. rescue, deliver; snatch (H) ( <b>26</b> )	נצל
untranslatable particle indicating		v. watch, guard, keep, protect (26)	נצר
volition (trad. "please") (8)	ڗ۫؉	v. lift, carry; forgive (26)	נשא
n. $declaration$ , $utterance$ (S1)	נאָם	v. reach, overtake (H) (27)	נשג
v. prophesy (N); cf. צָבִיא (26)	נבא	n. leader, member of ruling class (21)	נשיא
v. look at, pay attention to (H) ( <b>26</b> )	נבט	n. piece [of a cut-up carcass]	
n. <i>prophet</i> ; cf. እርጋ (9)	נָבִיא	(11/12x = pl.)	נִתַח
n. south, Negev (22)	ڸؙ۫ۑ۪۫ۮ	n. women, wives (pl. of אָשָׁה) (2)	נָשִׁים
v. report, declare, announce (26)	נגד	n. path, way	נָתִיב
prp. in front of, before, opposite (16)	נֶגֶר	v. give; put, set; make (sthg. into) (26)	נתן
v. shine (not a III-77 verb)	ייי נגה		
n. leader	נָגִיד	v. surround, go around; encircle; turn	סבב
v. touch; reach, come to (26)	נגע	around ( <b>31</b> )	
n. blow, assault; plague (26)	נֿגע	adv. surrounding, [all] around (21)	סָבִיב מסביב
v. come near, approach ( <b>26</b> )	י- נגש	v. close, shut (Q); give into someone's	
v. be scattered ( <b>26</b> )	נדח	power (H) (21)	סגר
v. [to] vow; swear an oath/a vow ( <b>S6</b> )	נדר	n. horse, stallion (m.), mare (f.) (11)	סוּסָה
n. vow, oath (also נֵרֶר ( <b>S6</b> )	<u>בֶּרֶ</u> ר	11. 1101 30, 314111011 (11.), 1141 (1.) (11)	סוס
n. [permanent] river; הַנָּהַר refers to		v. <i>turn</i> (aside); <i>remove</i> (H) ( <b>28</b> )	סוּר
Euphrates (rarely נְהַרֹּ בְּרַת (23)	נָהָר	mng. unknown [Pss]; trad., Selah ( <b>S10</b> )	סֶלָה
$v.\ rest\ (Q); deposit\ (H)\ (\textbf{23})$	נוּדֵו	n. rock, crag, cliff (S7)	<b>ט</b> ֶׁלַע
v. flee (28)	נוּס	n. fine wheat flour [Lv, Nu] (S10)	סׁלֶת
n. $wadi$ (temporary stream $or$ its valley) (11)	נַֿחַל	v. lean on; support v. count, number; tell [recount];	סמך
v. $inherit$ , $obtain$ (S6)	נחל	record (12)	ספר
n. $inheritance, property$ (9)	נַחֲלָה	n. scribe, writer, secretary; recorder (ms	ספר
v. relent, be sorry, rue (N); comfort, console (D) (20)	נחם	Q Ptc of ¬ÞÞ) (12)  n. scroll, document (trad., "book") (10)	ַם סַפֵּר
n. snake	נַחַש	v. hide, conceal [oneself] (N, Dt); be	· ·
n. copper, bronze (11)	ָּנְ <b>ְ</b> הִשֶּׁת	$\begin{array}{c} \textit{hidden/concealed (N); hide [someone]} \\ \text{(H) (20)} \end{array}$	סתר

v. serve (cf. עבוֹדָה; עֵבֶר (6)	עבד	n. afflicted, poor, humble; cf. ענה	
n. servant, slave; cf. עבר (2)	יבר עבר	(II) (S3)	עָנִי
n. service, servitude, labour, work (11)	ישק. עבורה	n. cloud(s) ( <b>22</b> )	עָנָן
v. cross over, pass through/by (4)	עבר עבר	n. dust, dirt, soil (23)	עָפָּר
n. other side; region beyond [sthg.] (14)	יבר עבר	n. tree (sg. & coll.), wood ( <b>5</b> )	עץ
n. Hebrew (gentilic); Eber (proper	· ··	n. idol (only pl.)	עֲצֵבִים
name)	עָבְרִי	n. advice, counsel; cf. יָעֵץ (30)	עצָה
n. calf	نڍڍڂ	n. bone; essence (i.e., the inmost	נִצֵם
n. cart, wagon, chariot	עֲנֶלָה	part) (23)	
n. age (duration of time)	ער	v. be closed, shut; restrain (N) (2)	עצר
prp./adv. to, as far as; until, while (7)	עַר	n. evening (6)	עֶרֶב
n. witness (27)	עָרָה עֵר	n. plain, desert (often of Jordan plain/valley & wilderness of Judah) (S6)	עֲרָבָה
n. testimony, command, precept (of divine law) (S2)	עֶרָה	n. nakedness, weakness [Lv, Nu] (S10)	עֶרְנָה
	ערות	n. cities; pl. of עיר (2)	עָרִים
n. assembly (trad. "congregation") (16)	עָרָה	v. arrange, set in order (S3)	ערך
adv. still, yet, again (18)	עוד	n. [back of] neck	<b>י</b> עֶׁרֶף
n. long/remote time; ages past (trad. "forever") (4)	עוֹלָם	v. do, make; act ( <b>24</b> )	עשה
n. guilt, trespass, sin (4)	עָרֹן	ten (17)	עְשָׂר עָׁשֶׂר
n. bird, insect [any flying thing];		twenty (17)	עֶשְׂרִים
collective (27)	עוֹף	n. time (i.e., a particular moment) (6)	עת
v. awake, arouse (28)	עור	now; וְעַהָּה ≈ therefore (us.), followed by	עַתָּה
n. skin, leather (22)	עוֹר	a volitional form (18)	· · · · · · ·
n. goat; goat hair (29)	עז	(0.0)	
n. power, strength (14)	עז עז	n. corner, rim, side (S10)	פַּאָה
v. leave, forsake, abandon (7)	עזב	v. ransom, buy (back) (25)	פרה
v. $help$ , $assist$ (S2)	עזר	here, in this place (S4)	פו פה
n. eye; water-source, well (cf. עין־גרי, En-gedi, "the well	***	n. mouth (const. '\(\bar{\D}\)) (11)	פָּה
of the kid") (3)	עַיִן	v. scatter, disperse (instrans.) (28)	פוץ
n. city (f.); pl. עַרִים (2)	עיר	n. mouth of (cf. ¬¬¬) (11)	قر
prp. on, upon, over; against;	על	st. v. be wonderful, amazing, miraculous (29)	פלא
concerning (7)		v. pray (Dt); cf. מְּבְּלָה (31)	פלל
v. go up, ascend (24)	עלה	so that not (i.e., ) is a negative telic	
n. [whole] burnt offering (18)	עלה יילי.	particle, trad., "lest") (19)	ڠٳۦ
v. exult, rejoice (cf. עָלַץ)	עלז	v. turn (25)	פנה
adj.? $highest$ (trad. $Most$ $High$ ); $upper$ (S7)	עֶלְיוֹן	n. face, presence (alw. pl.) (3)	פָנים
prp. with (7)	עם	v. do, make ( <b>S9</b> )	פעל
n. people [group], nation (10)	עם	n. foot, step; time (i.e., once, three	בַּעַם בַּעַם
v. stand; stop (4)	- עמר	times); twice (dual) (22)	פַעמים
n. pillar, column; cf. עַמַר (21)	עמוד	v. do something [good or bad] for/to [someone]; trad. "visit" (6)	פקד
n. distress, trouble; labour (S7)	ַ עָמָל	n. bull; פֿרָה cow (fem.; 22x) ( <b>20</b> )	פַר
n. valley, lowland (S3)	<u>י</u> ָּבֶּק עֵבֶּיק	v. be fruitful, produce fruit; cf. '	בּי פרה
v. <i>answer</i> (I) ( <b>24</b> )	ענה	n. fruit; descendants (23)	פַּרִי
st. v. be humbled, afflicted; humble,	ענה	v. break through, burst out	
afflict (D) (II) (24)	תניו ו	(cf. Perez) ( <b>S9</b> )	פרץ

v. break/tear off (D)	פרק	n. voice, sound (5)	קוֹל
v. break out, burst forth (H) (31)	י פרר	v. rise, stand ( <b>29</b> )	קום
v. spread out (S4)	פרש	st. v. be[come] small, insignificant; adj.	
n. horseman (coll.); horse ( <b>S8</b> )	פָּרָשׁ	small, insignificant (30)	קון
n. rebellion, revolt; transgression (14)	פַֿשַע	v. cause a sacrifice or incense to smoke (D, H) (21)	קטר
v. open ( <b>16</b> )	פתח	n. incense; smoke (from incense) (S7)	קטׁרֵת
n. opening, entrance (12)	ۊؚٛڟؚ۩	v. vomit, spit up/out	וְבּייֶינּ קיא
		n. wall, city (cf. Carthage < קיר חָרָשׁ,	,
n. $flock$ (sheep, goats) (6)	צאן	"new city") (129)	ל <b>יר</b>
n. army, host; military duty (4)	אָבָא	adj. swift, light	בָלל
adj. innocent, just; righteous (7)	צַּדִּיק	st. v. be[come] light, swift; slight,	בֿלַל
st. v. be[come] innocent, righteous, just; justify, declare innocent, etc. (H)	צדק	trifling, accursed (31) n. reed (for measuring); cf. canon (S8)	
n. that which is right, just, innocent;	:	v. acquire, get, buy; cf. מָקנָה (25)	קנֶה קנה
righteousness (7)	צֶדֶק	n. end; limit, boundary (S5)	ר. קין
n. innocence, righteousness (16)	צְרָקָה	n. end, edge; border ( <b>S2</b> )	או קצֶה
n. noon, mid-day	צָדְרַיִם	v. break, shatter (D)	ה. קצץ
v. command, order (D); cf. מְצְוָה (24)	צוה	v. call, invite, summon; name; read;	
n. cliff, crag, outcropping; rock ( <b>S2</b> )	צור	proclaim (15)	קרא
n. shadow, shade (S8)	צַל	v. meet, encounter (cf. לקרָאת as qal	קרא
v. succeed, prosper; be effective / strong (S5)	צלח	NC: to meet); happen, occur (21)	קרה
n. piece (trad. "rib")	צֵלָע	v. approach, come near; offer (H);	קרב
v. cry out [for help], shout ( $\approx$ צעק) (27)	צעק	n. inward part (9)	<b>בֶּרֶב</b>
n. north (16)	צָפוֹן	n. offering, gift; cf. Mk 7.11; קרַב	קרבּן
n. enemy, foe (31)	צַר	(H)(S2)	
n. distress, confinement (31)	צָרָה	adj. near, close; cf. קרב (15)	קרוב
v. confine, constrain, wrap up; be	צרר	n. horn (oft. as symbol of strength) (S3)	פֶּלוֹ
hostile (31)		v. tear (esp. clothing) (S8)	קרע
v. gather, assemble (21)	הרא	n. plank, board, beam [Ex] (S10)	קָרֶשׁ
v. bury; lay in tomb/grave	קבץ	n. bow (weapon); rainbow (S3)	ڴۺڗ
(see קֶבֶּר) ( <b>S3</b> )	קבר	v. see (24)	ראה
n. tomb, grave (rock-hewn, rarely	<b>ָ</b> קֶבֶּר	n. head; peak, top (of a hill or	
dug) ( <b>S4</b> )  holy ( <b>11</b> )	ייי קרוש	mountain) (4)	ראש
n. east ( <b>S10</b> )	"	first (ord.) (17)	ראשון
v. precede, go in front of (D)	קָדִים קדם	n. first; beginning (17)	רֵאשִׁית
in front, east; eastward; also בְּרַמָּה (14)	פֶּרֶם קורם	v. increase, multiply (24)	רבה
st. v. be/become holy; restricted		n. abundance, multitude, great quantity ( <b>16</b> )	רֹב
in use (15)	קרש	much, many (adj.) (11)	רַב
adj./n. <i>holy</i> (11)	קהש	n. foot, leg; [male] genitals (9)	י <u>י</u> ב רנל
n. [national] assembly (prob.	,	v. spy (D; cf. מרבל)	'עָּהָּ' רגל
males over 20 years old); trad. "congregation" (S4)	קָהָל	v. chase, persecute, pursue (16)	רדף
v. I wait for (D)	קוה	n. breath, wind, spirit (5)	רוּדַוּ ייו
v. II be gathered, collect (N) (3x)	י קוה	st. v. be[come] high, exalted (29)	רוּם
	,	-	

v. run ( <b>29</b> )	רוץ	n. Sheol ( <b>S5</b> )	שׁאוֹל
n. womb, belly, abdomen	הַחֶם	v. ask [for], request (12)	שאל
v. wash (oneself) (29)	רחץ	v. remain, be left over (N); spare, leave	שאר
st. v. be/become far, remote,	רחק	(H) (19)	
distant (15)	,	n. remainder, what is left (S3)	שְׁאֵרִית **-
far, remote, distant (adj.) (15)	רָחֹק	n. rod, staff; tribe (10)	שָׁבֶּט
v. sue, strive, contend (28)	ריב	v. $swear[an\ oath](N)(10)$	שבע
n. [law]suit, strife, contention (28)	ריב	seven (17)	שָׁבַע
n. $smell$ , $odor$ , $scent$ (S9)	רֵיחַ	v. break, smash (Q, D) ( <b>16</b> )	שבר
v. <i>ride</i> ( <b>S3</b> )	רכב	v. cease, stop [doing sthg.]; rest (29)	שבת
n. chariot(s); chariot force; cf. מֶרְכָּבָה; קָכַב (S3)	רֶׁכֶּב	n. rest, sabbath (22) v. devastate, lay waste (31)	שַׁבָּת שרר
${\rm n.}\ creeping\ animal/reptile$	ڎ۪ڽڟ	n. worthlessness, in vain, to no	
v. shout (in joy, triumph,	רנן	purpose (S9)	שָׁרָא
celebration) (31)	1	v. turn (back), return, repent (29)	שוב
adj. bad, disastrous; evil, wicked; cf. רָעַע (11)	רַע	n. <i>ram's horn</i> ("trumpet") ( <b>29</b> )	שוֹפָר
n. friend, companion (10)	רֵע	n. bull, young bull; steer (14)	שוֹר
n. hunger, famine (21)	ר <u>ֶע</u> ב	v. do obeisance [only Dt, with	
v. feed, graze, tend; herd (24)	 רעה	metathesis and final ו-: השתחור (27)	שחה
n. shepherd (Q Ptc) (18)	רֹעֵה	v. slaughter, kill (S2)	שחט
st. v. be/become bad, evil, wicked (31)	רעע	v. be ruined, corrupt (N); ruin, spoil	
v. heal ( <b>S4</b> )	רפא	(D); destroy (H) ( <b>20</b> )	שחת
v. be pleased with, like; cf. רצוֹן (25)	רצה	v. sing, chant ( <b>29</b> )	שִׁיר
n. pleasure, favour; cf. רָצָה (25)	רָצוֹן	n. song, chant ( <b>29</b> )	שִׁיר
only, surely (often begins clause) (27)	ָרַק <u>,</u>	v. put, place, set (≈ □") ( <b>29</b> )	שִׁית
$bad, disastrous, evil, wicked ({\tt adj.}) ({\tt 11})$	רָשָּׁע	v. lie down, sleep (with), have sexual relations with (7)	שכב
		v. forget ( <b>22</b> )	שכח
v. be satisfied, satiated (14)	שבע	v. rise early (H; often in hendiadys: "do X early") (21)	שכם
n. cultivated ground (trad. "field"); contrast מְּרָבָּר (5)	שָּׂבֶה	n. shoulder; Shechem	שָׁבֶם
v. put, place, set (≈ מֻיֹר ( <b>29</b> )	שִׂים	n. peace, health, welfare (29)	שָׁלוֹם
v. succeed, prosper; understand (H) (cf. שֵׁבֶּל) (S3)	שכל	v. stretch out, reach; let go, send (away) (3)	שלח
n. success, prosperity, well-being; prudence (cf. שבל)	שַּׁבֵּל	n. table ( <b>S3</b> )	הַלְּחָן
v. rejoice, be glad ( <b>16</b> )	שמח	v. throw, cast, hurl (H) (21)	שלך
n. joy, rejoicing, gladness (18)	שבוויו שִׂנִיחָה	n. plunder, booty, spoil (S3)	שָׁלָל
n. left [side/hand] ( <b>S9</b> )	שׁבְּוּירָוּי	n. fellowship offering (trad., peace offering) (S8)	שָּׁלֶם
v. hate (16)	:	st/ v. be/become whole, complete;	. 1
v. hate (16) v. bristle [with horror] (4x)	שָׂנֵא שער	[re]pay (D) ( <b>15</b> )	שָׁלֵם
n. lip, language; edge, shore (10)	שַּׁבּוּ שָׂפָּה	three (17)	شرھ
n. official, leader, ruler (5)	שר שר	n. name; fame, reputation (3)	שֵׁם
v. burn (oft. specified with שַּׁאַב) (21)	ישַ. שרף	there, in that place (S1)	ьñ
who, which, what (with dages forte in the following consonant); = אַשֶּׁר (23)	- پن	v. be destroyed, exterminated (N); destroy, exterminate (H) (20)	שמד
<u> </u>		I	

<i>eight</i> ( <b>17</b> )	שמונה	n. insight, understanding, realization	
n. report; rumor (sthg. heard)	שמועה	(cf. בִּין)	תְבוּנָה
n. heaven(s), sky (5)	שָׁבַּיִּי בְּיִּ שַׁבַּיִּים	n. praise, glory; cf. הָלֵל (31)	תְּהִלָּה
st. v. be[come] astounded, astonished,	پ دِا. ت	n. thanks[giving]	תודה
dumfounded; desolate (31)	שמם	n. area inside something else	
n. desolation, devastation; horror ( <b>S9</b> )	שְׁמָמָה	(cf. בְּתוֹךְ) ( <b>S1</b> )	بثثك
n. [olive] $oil$ (12)	שָׁבֶּוּךְ שֶּׁבֶּוּךְ	n. abomination; something horrific (23)	תועבה
v. hear, listen, obey (3)	שמע	n. teaching, instruction; law (trad., "law") (9)	תוֹרָה
$v.\ watch, guard, protect\ ({\bf 5})$	שמר	under, beneath; instead of, in [the]	
n. sun (18)	שָּׁבֶושׁ	place of (7)	עַתַת
n. $tooth; crag, outcropping$ (S9)	שׁל	n. [new] wine	תִירוֹש
n. year (cf. השנה (3)	שַׁנַה	[adv.] regularly, continually, always;	
second (ord.) ( <b>18</b> )	שָׁנִי	a noun ending a construct chain, referring to sthg. that is repeated,	ממנד
two; שָׁבֵי both (const.) (17)	שְׁנַיִם שְׁנַיִם	continual, or regular (e.g., עלָה הָמִיר	תָּנִיד
n. gate (of a city) (11)	רַשַּׁעַר	perpetual offering) (22)	
n. female slave/servant ( <b>2S4</b> )	שִׁפִּחָה	whole, blameless, entire $(S5)$	תָנִים
v. <i>judge</i> ( <b>10</b> )	שפט	st. v. be complete, have integrity (st. vb.) ( <b>S5</b> )	תמם
n. $judge$ (Q Ptc) (18)	מפֿמ	v. wander, be lost (25)	תעה
${\it v.pour[out];shed[blood](\textbf{23})}$	שפך	n. ornament, decoration (S1)	תפארת
v. $water$ , $give\ a\ drink\ [to]\ (H)\ ({\bf 25})$	שקה	n. <i>prayer</i> ; cf. בָּלֵל (31)	תפלה
n. $shekel$ (approx. 11.4g, 0.5 oz.) (17)	שָׁקֶּל	v. seize, take hold of (in order	τ :
n. lie, falsehood; deception (23)	ָּשֶׁקֶר שֶׁקֶר	to use) (31)	תפש
v. serve, minister to $(D)$ $(19)$	שרת	v. drive, thrust (a weapon); blow (a	תקע
six ( <b>17</b> )	ಶ್ರಭ	horn) ( <b>S7</b> )	,
v. <i>drink</i> ( <b>24</b> )	 שתה	n. tribute; [heave-] offering (S1)	תרומָה
num. <i>two</i> (f.) ( <b>17</b> )	שְׁתַּיִם	num. <i>nine</i> (17)	מִשֵּׁע
		•	

# The Most Common "Proper" Nouns

This lists all personal, national, gentilic, and locational names that occur fifty times or more in Biblical Hebrew, in alphabetical order. The numeral with "x" in parentheses after the name is the number of occurrences.

Abimelech (67x)	אַבִימֵׁלֵדְ	Elisha (58x)	אֵלִישָׁע
Abner (63x)	אַבְנֵר	Eleazar (72x)	אֶלְעָזָר
Abram, Abraham (235x)	אַבְרָם	Amorite(sx) (86x)	אַכוֹרִי
Abrain, Abraham (255x)	אַבְרָהָם	Asa (58x)	жóж
Absalom (107x)	אַבְשָׁלוֹם	Esther (55x)	אֶסְתֵּר
Edom (112x)	אֱדוֹם	Ephraim (182x)	אֶפְרַיִם
Aaron (347x)	אַהַרוֹן	Aram ("Syria"; 155x)	אֵרֶם
Ahab (93x)	אַדְאָב	Assyria (152x)	אַשור
Job (58x)	איוב	Babylon (288x)	בָּבֶל
Elijah (71x)	אֵלְיָה	Benjamin (180x)	בִּנְיָכִזן
Enjan (11x)	אַלְיָהוּ	Balaam (64x)	בִּלְעָם

Bashan (60x)	ج نیا	Chaldea [Mesopotamia] (89x)	כַּשִׂרִים
Gad (85x)	נָּד	Laban (54x)	לָבָן
Gilead (108x)	גָּלְעֵר	Lebanon (71x)	לְבָנוֹן לְבָנוֹן
David (1031x)	דָוָד	Levi (353x)	בֶּוֹנִי
Dan (78x)	٦	Midian (67x)	בּוְדְרָן
Haman (54x)	<u> ت</u> چر	Moab (199x)	מוֹאָב
Hezekiah (131x)	חוקיה	Micah (3 spellings; 63x)	מִיכָה
Heth; Hittite (62x)	חֶת חָתִּי	Manasseh (150x)	בְּנַשֵּׁה
Hebron (77x)	חַבָּרוֹן	Egypt (708x)	נִוּצִרֵים
Josiah (51x)	יאשיַה	Mordecai (60x)	מָרְדֶּכֵי
Jehu (58x)	יהוא	Moses (763x)	משה
Judah (889x)	יהוּרָה	Nebuchadnezzar (5 spellings; 91x)	נבוכַדוָאצֵר
Jehoiada (56x)	יְהוֹיָרֶע	Naphtali (50x)	נַבְּתָּלִי
Jonathan (124x)	יהונֶתֶן	Ammon (122x)	עַמּוֹן
Joshua (247x)	יהושות	Amalek (51x)	עַנָּלַק
Jehoshaphat (86x)	יְהוֹשֶׁפָּט	Esau (96x)	ָּעִשָּׂר ·
Joab (146x)	יוֹאָב	Philistine (294x)	פַּלִשְׁתִי
Joash (64x)	יוֹאָשׁ	Pharaoh (273x)	פַרעה
Joseph (214x)	יוֹמֶך	Zadok (53x)	צָדוֹק
Jacob (348x)	יַעֲקֹב	Zedekiah (2 spellings; 63x)	צרקיה
Isaac (112x)	יִצְחָק	Zion (154x)	ציון
Jeroboam (104x)	יָרֶבְעָם	Reuben (87x)	ראובן
Jordan (181x)	יַרְבֵּן	Rehoboam (50x)	רְתַבְעָם
Jerusalem (667x)	ירושֶׁלַם	Sarai; Sarah (53x)	שָׁרָה שָׂרֵי
Jericho (57x)	יְרָחוּ	Saul (406x)	שָׁאוּל
Jeremiah (147x)	יְרְמְיָה	Shechem (64x)	שֶׁכֶם
Israel (person, nation; 2513x)	יִשְׂרָאֵל	Solomon (293x)	שׁלמה
Ishmael (56x)	יִשְׁכָּוֹעֵאל	Samuel (139x)	שמראל
Cush [Ethiopia] (54x)	כוש	Samaria (112x)	שׁבְּזְרוֹן
Canaan (163x)	כְּנַעַן		

# APPENDIX C

#### GLOSSARY OF MORPHOSYNTACTICAL TERMS

The numeral in parentheses (6) indicates the lesson in which the term is introduced.

absolute a word or phrase that is not "connected" to the rest of a sentence; i.e., not dependent

on anything else (9)

accent(s) mark(s) in the text that indicate the accented [tone] syllable of a word, as well as its

logical relationship to the following word (27)

accusative the supposed original function of the LOCATIVE  $\pi$ - (7)

acrostic a poem or text in which each line or group of lines begins with the next letter of the

Hebrew alphabet; e.g., Pss 111, 112, 119; La 1-4 (1)

active another term for FIENTIVE (12)

adjectival/adjective any word used to modify another (9, 11)

Adonai "lord/master/Lord"; the vowels of this word were combined with the

Tetragrammaton, producing the form הָּלָה, misinterpreted as "Jehovah" (3)

affix any morphological unit attached directly to another (e.g., the ARTICLE), so that

a word can be made up of as many as five elements—a base or root, plus four

affixes (4)

alphabet the collection of symbols, usually in a static [traditional] order, that are used to

represent a language visually (1)

anaptyctic a phonetic element (vowel or syllable) added to a word, either to aid in pronouncing

it, or to make it more like other forms (31)

anarthrous lacking the article (4)

antecedent the word (usually a noun or other SUBSTANTIVE) to which a PRONOUN refers (10) apposition/apposed a noun or noun phrase placed next to another noun or noun phrase in order to

modify or define it; e.g., David the king (11)

article a prefixed -¬¬ with DAGEŠ FORTE in the first letter of the word (4)

articular having the article (4)

only letter with an ascender in Biblical Hebrew (1)

assimilation the process of one thing—in phonetics, one sound—becoming like another; assimila-

tion may be partial or complete (7)

attribution to assign a quality or characteristic to something, to describe it (9)

bilabial a sound made with both lips:  $\frac{b}{m}$ (4)

cardinal numeral the numerals used in all numerical descriptions exception descriptions of order or

sequence; see ordinal (17)

causative an activity in which the subject causes an object to do something (which may be a

second object; see DOUBLY TRANSITIVE) (20)

circumstantial clause a clause that identifies the temporal (usually) or locative (rarely) circumstances in

which an event occurs (16)

clause a syntagm with at least two main components: a topic (subject) and comment

(predicate) (11)

closed syllable a syllable that ends in a consonant; if unaccented, with a short vowel (3)

coalesce to merge, or join (31)

cohortative a first-person volitional verbal form; in Biblical Hebrew usually indicating

determination or desire; sometimes indicated by suffixed 7 - (8)

command see IMPERATIVE (8)

conjunction

diagnostic(s)

comment a clause's predicate; what the clause says about its topic (11)

a function of the infinitive construct, in which it "completes" a vague verb (e.g., בל כל complementary

(חדל,כלה

compound form(s) a "word" with more than one Element, such as preposition+lexeme+suffix (4)

conjugation a pattern of verbal formation that designates or identifies the verb's function; the

major conjugations in Biblical Hebrew are the imperfect, preterite, and perfect (5) a word or element that links or joins two or more words, phrases, or clauses (4)

conjunctive accent a masoretic accent that joins a word to the following; the main conjunctive accent is

munahi (27)

consonant letters that represent the non-vocalic "sounds" of the language (1)

construct (chain) an uninterrupted series of substantives in which each defines or modifies the

preceding word by the "of" relationship (9)

content the function and semantics of any distinguishable segment of text (word, phrase,

etc.) (10)

context the entire setting of an utterance, including, e.g., its historical circumstance,

culture, language (10)

cotext the *linguistic* material surrounding a [portion of an] UTTERANCE (10)

dageš forte a dot in the "bosom" of a letter, showing that the letter is doubled [i.e., to be read

twice]; does not occur in the GUTTURALS or reš (3)

dageš lene a dot in the "bosom" of  $\exists$ ,  $\exists$ ,  $\lnot$ ,  $\supset$ ,  $\ni$ ,  $\sqcap$  to indicate a different pronounciation (3)

defective spelling see HASER SPELLING (2)

definiteness the quality of specificity, with or without the article (14)

demonstrative a delication of expression that, specifying something by "pointing to" it, depends

heavily on the context for its function (13)

denominative a verb that supposedly derived from a noun; i.e., the root first occurred as a noun,

descender a portion of a letter that is lower than the basic shape of other letters; in Biblical

Hebrew only  $\nearrow$  and four of five final forms  $(\urcorner, \urcorner, \urcorner, \urcorner, \urcorner)$  have descenders (1) those vowel points (including doubling) and prefixes that distinguish verbal

STEMS (6)

directional LOCATIVE; ACCUSATIVE (7)

disjunctive accent a masoretic accent that separates ("disjoins") a word from the following; major

disjunctive accents call for such a significant separation that they are called

"pausal" (27)

disjunctive clause any clause that begins with waw prefixed to a non-verbal form (ואברהם זקנ);

used in narrative for ancillary (background or proleptic), contrasive, or summary

information (6)

double-status an action described by a verb, in which the subject both does the action verb

and is affected by that activity; also called "reflexive", "middle", "reciprocal"

"tolerative" (18)

double verbs pairs of verbal roots that seem to be semantic synonyms; מוֹר/פּרר, break (31)

doubly transitive a verb with two objects one of which causes the other to do something (20)

dual the 🚉 - ending used on some nouns to show that there are two of the referent,

especially parts of the body and certain numerals (4, 17)

dynamic a verb that describes or identifies an event (i.e., not STATIVE or STATIVE); also FIENTIVE

dynamic equivalence a theory of translation that defines the translator's responsibility as making the

translation as accessible as possible to the reader, emphasizing ease of understanding; assumes that we ought to translate "thought for thought" rather than

"word by word" (5)

Appendix C 285

element any morphological unit that can be combined with (AFFIXed to) another to form a

larger word; the maximum number of elements in Biblical Hebrew is five (root,

plural, pronominal suffix, preposition, conjunction)

factitive a verbal function associated with D & H that describes an activity that brings about

a change of state or condition (19)

feminine see GENDER (4)

fientive any verb that describes an ACTION, rather than a STATE (15)

final form a form of a letter that occurs only when that letter is the final letter in the word;

this applies only to five forms in Biblical Hebrew:  $\square$ ,  $\rceil$ ,  $\rceil$ ,  $\rceil$ ,  $\rceil$ ,  $\rceil$  (1)

flashback information about a former event; i.e., past non-sequential narrative material (6)

full vowel any vowel except the HATEF-VOWELS (2) functional equivalence a newer term for DYNAMIC EQUIVALENCE (5)

furtive patahi a patahi placed by the Masoretes between a final long [non-a] vowel and a final

guttural, e.g., the patahi in [:Abl.GI, Gilboa (3)

gemination the doubling of a sound, either a consonant or syllable (22)

gender part of a language's concord system, used to indicate which words in a syntagm

refer to or modify each other; the term "gender" reflects the tendency for one set of

endings to be used for nouns that refer to male and female beings (4)

genre "type" (Fr.); often distinguished because each kind of discourse in Biblical Hebrew

(e.g., NARRATIVE, INSTRUCTION) makes its own use of the verbal system (6)

gerundive a verbal function of the INFINITIVE CONSTRUCT, by which it specifies the manner or

means of accomplishing an activity named by a preceding verb (16)

gloss an English word that "represents" or "stands for" a Hebrew word; N.B.: A gloss is

not a definition, nor does it represent the word's reference or function. (2)

guttural "throat" (Lat.); the radicals  $\aleph$ ,  $\sqcap$ ,  $\sqcap$ , or  $\mathfrak{V}$ ;  $\urcorner$  is sometimes called a guttural, but is

not, sharing only the characteristic of not doubling (1, 22)

guttural verbs verbal roots with one or more of the above radicals

half vowel a non-descript vowel (e.g., the sound represented by final 'a' in "umbrella"); repre-

sented in Biblical Hebrew by vocal šewa and the HATEF VOWELS (2)

haser spelling "lacking" (Hb.); an occurrence of a word (usually written PLENE) that lacks the vowel

 $letter\left( 2\right)$ 

hatef-vowel any one of four vowel signs representing a HALF VOWEL; vocal šewa and three signs

that combine šewa with a sign for a full vowel (hatef-qames, hatef-patah, hatef-

segol)(2)

I-guttural verbal roots with  $\aleph$ ,  $\Pi$ , or  ${\tt V}$  as their initial consonant; guttural verbs (22)

II-guttural verbal roots with ℵ, ⊓, ⊓, or ℧ as their middle consonant; verbs with middle ¬ occasionally resemble verbs with a middle guttural; guttural verbs (22)

III-guttural verbal roots with  $\Pi$ ,  $\Pi$ , or  $\mathbb J$  as their final consonant; Guttural verbs (22)

imperative second-person VOLITIONAL verbal forms directing the hearer to do the will of the

speaker; formed like the IMPERFECT without the PGN prefix (8)

imperfect one of two prefix verbal conjugations in Biblical Hebrew, generally representing

the present, future, or some Modal function (5)

independent pronoun pronouns that function as separate words (i.e., not suffixed); independent pronouns

in Biblical Hebrew are primarily clausal subjects (13)

infinitive absolute a verbal conjugation that primarily modifies a verbal clausal predicate, apparently

by "strenthening" it; it has no single functional GLOSS (16)

infinitive construct a verbal conjugation that occurs often with prepositions in temporal clauses, or

with the preposition -> with Telic or Complementary force (16)

inseparable ELEMENTS that do not function as independent words, but only as affixes (4)

inseparable preposition three prepositions (2, 2, 5) that only occur as prefixes (7)

instructional material a genre of biblical prose that explains how a task is to be done; e.g., the laws of

sacrifice in Lv 1-7 (10)

286 Biblical Hebrew

interlinear a word-by-word gloss and [usually] analysis of a text from one language into

another, purportedly to enable people who do not know the language of the original

to understand it more fully (5)

interrogative a question, whether indicated in Biblical Hebrew by the prefixed -7, an interroga-

tive verb (e.g., אש"אל, סידע or the context (13)

intransitive any verb that describes a state (STATIVE) or an activity that does not immediately or

directly affect an object; e.g., verbs of motion (15)

jussive a modal function of the imperfect by which the speaker directs a third party to do

something (8)

lemma the word(s) in the text that are under discussion; a common term in textual criti-

cism (29)

lexeme a member of the LEXICON of a language; a "word" as listed in the lexicon [book] (2)

lexicon all the words [lexemes] of a language; a bilingual reference book (2)

locative an ending on selected nouns indicating that motion or direction is toward that

object [a.k.a. ACCUSATIVE] (7)

long vowel any vowel that can stand in an open or closed & accented syllable; vowel signs with

MATRES LECTIONIS are always long (hireq-yod, sere-yod, holem-waw, qibbus); others mark both long and short vowels (qames, sere, hireq, qibbus); sere and holem are

always long, with or without the MATER (3)

 $mal\bar{e}'$  spelling "full" (Hb.); = PLENE (2)

mappiq a dot in a final  $\overline{a}$ - showing that the  $\overline{a}$ - is a consonant rather than a MATER (3)

maggef a horizontal line, at the level of the top "surface" of the "letter square", linking two

or more words into one accentual unit (5)

masculine see GENDER (4)

masora marginalis notes written in the margin by the Masoretes to note unexpected forms, or to offer

alternate readings of the text (29)

Masoretes the scribes who copied the biblical text (c. AD 500-1000), adding vowel points,

accent marks, and other notes to the pages; the Hebrew Bible in use today is an

example of the Masoretic Text (29)

mater lectionis a consonantal sign used more or less sporadically to indicate the presence of a

preceding long vowel (pl., MATRES LECTIONIS) (2)

medial form the forms of consonants used at the beginning of or within a word; contrast final

FORM (1)

middle voice an event in which the activity directly affects or necessarily involves the actor;

primarily signalled in Biblical Hebrew by nifal and hitpael (18)

modal any non-indicative verbal function, such as IMPERATIVE, COHORTATIVE, JUSSIVE

modify/modification to define something by describing it more closely (4)

narrative the Genre used to tell stories (10)

narrative backbone the primary sequence of events as outlined by the narrator; indicated in Biblical

Hebrew by the PRETERITE (6)

negation a statement that an event did *not* happen; *irrealis* (17) non-verbal clause a clause without a finite verbal form as its predicate (17)

number morphological information indicating how many of the referent are being identi-

fied; Biblical Hebrew has three numbers—singular, dual, plural (4)

objective construct a construct chain in which the second [later] element of the chain might be

described as the object, result, or goal of the preceding element; e.g., in the phrase

Saul's death, Saul is the one who died (9)

open syllable a syllable that ends in a vowel; its vowel is [usually] long (3)

ordinal numeral the numerals used in describing something's position in an order; first, second, etc.;

in Biblical Hebrew, the ordinals end in ' - , e.g., ששׁי, sixth (17)

parenthetic information material that stands apart from the flow of the narrative, generally supplying

information needed to understand what has just been, or is about to be,

described (6)

287 Appendix C

parse to analyze a word's morphology by identifying, e.g., a verb's subject [PGN], stem,

conjugation, etc. (5)

verbal conjugation with primarily adjectival function (12) participle

passive an event in which the subject is the object or recipient of the activity described by

the verb; signalled in Biblical Hebrew by *nifal*, *pual*, and *hofal* (18)

the next-to-last syllable of a word (2) penult

perfect the suffixed verbal conjugations in Biblical Hebrew, generally representing the

past, unless waw is prefixed (10)

a MODAL function in which the SUBJECT allows ("permits") the activity (20) permissive

the relationship of the subject to the activity described by the verb; there are three person

persons in both English and Biblical Hebrew (5)

**PGN** a verb's inflection to show the person, gender, and number of its subject (5)

plene spelling "full" (Lat.); a word spelled with a vowel letter; = MALĒ' (2)

plural reference to more than one of an entity; the grammatical forms that indicate such

reference (4)

pointing marks added to the consonantal text that indicate vowels ("vowel points") and

accentuation ("accents")

a question that expects an answer of either "yes" or "no" (17) polar question

possessive showing that one entity belongs to another (9)

predicate the COMMENT portion of a clause; what the clause says *about* its TOPIC (11)

prefix define as both noun & verb (4)

preposition a "pre-posed" form that indicates a word's function in the CLAUSE or SENTENCE (4)

prepositional phrase a non-clausal string of word(s) governed by the PREPOSITION (7)

prohibition a negative command (8)

"clues"; information anticipating a future development, especially in proleptic

narrative (10)

pronominal subject a non-nominal subject of a clause; indicated by either an independent pronoun,

PRONOMINAL SUFFIX (on INFINITIVE CONSTRUCT), or the PGN affixes of the prefix and

suffix conjugations (13)

a shortened form of an independent pronoun, used to show pronominal possession, pronominal suffix

objects of verbs or prepositions, and subjects of infinitive constructs (14)

radical another name for the consonants that make up the ROOT of a word; e.g., "second

radical" is shorthand for "the second consonant of the root"

range of reference

a word's relative specificity; e.g., "animal" has a much wider range than "dog" (2)

reciprocal an activity in which two or more parties simultaneously participate

(e.g., fighting) (18)

reflexive an activity in which the actor more or less directs the action toward him or

herself (18)

relative that which relates information to or about something else (11)

resultative a verbal function associated with D & H that describes an activity that brings about

a change of state or condition; see CAUSATIVE, FACTITIVE (19)

rhetorical question a question asked, not seeking information, but in order to make an assertion (17)

root the theoretical reconstructed base—usually of three RADICALS-that is common to a

group of forms (5)

separable preposition the preposition לון, from, which is often—but not necessarily—prefixed to the word

that it governs (7)

šewa see vocal šewa (2)

short vowel any vowel that can stand in a closed, unaccented syllable (i.e., patah, segol, games

hatuf); some vowel signs (hireq, qibbus) mark both long and short vowels; their

function must be determined from their phonetic environment (3)

silent šewa a sign ( ) used to mark the absence of a vowel between consonants, and unvocalized

final kaf(7-)(3)

288 Biblical Hebrew

singular something referred to that consists of one, or a group considered collectively, or the

form that identifies the referent as singular (4)

stative a verb that describes the state or condition of its subject, rather than an ACTION;

contrasted with DYNAMIC (10); also called "static"

status, change of a change in the condition or situation of a clausal subject (15)

stem a combination of prefixes, infixes (doubling), and vowels that indicate a verb's

function (5)

strong verb any verbal root in which all three radicals are present in all forms of the verb (24)

subject the TOPIC of a clause—what the clause describes (5)

subjective construct a construct chain in which the second [later] element of the chain might be

described as the SUBJECT or source of the preceding element; e.g., in the phrase

Saul's death, Saul is the one who died (9)

substantive any form that can serve as a clausal subject, or predicate nominative, or

function within a CONSTRUCT chain (11)

syllable a cluster of sounds, both consonant and vowel; all syllables in Biblical Hebrew

begin with a consonant (except the prefixed conjunction -1); syllables are OPEN or

CLOSED

syntagm one of the syntactical patterns of a language; any identifiable syntactical combina-

tion of specific grammatical forms which may be specific (e.g., w+perfect; -+ + ל-+ or general (e.g., "construct chain", "sequential preterites"; disjunctive clause")

telic a clause that identifies the intended or desired outcome—purpose or result—of an

event or state

temporal clause/phrase a clause or phrase that describes the time at which something happened (16)

Tetragrammaton "four letters" (Greek): the divine name יהוה see Yhwh (3)

tittle the small horizontal stroke that distinguishes, e.g.,  $\supset$  from  $\supset$ , and  $\supset$  from  $\supset$  (1) tolerative a function of the *nifal* in which someone *allows* or *permits* something to be done (18)

topic the SUBJECT of a clause—what the clause is *about* (11)

toponym place name

transitive any Fientive verb that can direct its action toward an object (15)

translate the process of attempting to present in one language a message originally expressed

in another (5)

transliterate to represent the sounds of one language in the alphabet of another; transliteration

can be phonetically technical or exact, or relatively casual (1)

ultima the final syllable of a word; in Biblical Hebrew, the ultima is usually the accented

syllable(2)

utterance any product of a linguistic act, whether written or oral

vague verb a verb that is functionally/semantically incomplete, and thus requires another form

(usually an infinitive construct in Biblical Hebrew); e.g., "be able", "finish" (16)

virtual doubling when a letter that is normally doubled in a given form lacks dages forte, but the

preceding vowel is short, as though the letter had been doubled (22)

vocal šewa the main HALF-VOWEL (3)

volitional verbal forms that indicate the imposition of someone's will on another person; a

collective term for the Jussive, cohortative, and imperative (8)

vowel letter letters of the alphabet used to indicate the presence of a long vowel (2)

VSO verb-subject-object as the usual word order of main narrative [PRETERITE] clauses (6) weak verb verbal roots with consonants or vowel letters that are in the lexical form, but do not

appear in all verbal forms (24)

word any form in Biblical Hebrew separated by a blank space or joined to another by

MAQQEF

YHWH the Tetragrammaton ("four letters") the traditionally unpronounced proper name of

the God of the Bible, pointed יהוָה in BHS (3)

# Appendix D

## PARADIGMS

#### **Pronouns**

Person				Suffixe	es	
Gender Number	Independent (subject)	Basic Form	w/MS Noun	w/MP Noun	w/FS Noun	w/FP Noun
1cs	אֵנִי אַנֹכִי	٠	סוּסִי	סוּכֵי	סוסַתי	סוסותי
2ms	אַתְה	7 -	סוסף	סוסיף	סוּסָתֵיךּ	סוסותיך
2fs	\\\\\\\\\\\\\\\\\\\\\\\\\\\\\\\\\\\\\	7 -	סוסך	סוסיך	סוסתיך	סוסותיך
3ms	הוא	ý -	סוסו	,	סוּסָתוֹ	·
		i −	סוסה			
		- הוּ	סומהו			
		רַר -		סוּסָיו		סוסותיו
3fs	הָיא	n	סוּסָה		סוּסָתָה	
	הָוא	<u>ٿ</u> -		סוּסֶיהָ		סוסותיה
1cp	אָנַחְנרּ נַחְנרּ	בר -	סוּמֵנוּ	סוּסֵינוּ	סוּסָתֵנוּ	סוסותינו
2mp	אַתֶּם	- כֶּם	סוּסְכֵם	סוּמֵיבֵם	סוּסַתכֵם	סוסותיכם
2fp	אַמוּן	ב. - בֶּן	סוּסְכֵּן	סוסיכן	סוּסַתְּכֶּן	סוסותיכן
	אַתֵּנָה	,.	,	, .		, .
3mp	הם	- הֶם		סוּמֵיהֶם	סוּסַתְהֵם	סוסותיהם
	הַמָּה	- בְּב במר	סוּסָם	•		סוסותם
3fp	הַנָּה	ָהֶן קר -	סוּסָן	סוּמֵיהֶן	סוּסַתְהֶן	סוסותיהֶן

- 1. Throughout the *Pentateuch*, הוא (3fs) is written הוא, with only eleven exceptions (e.g., Gn 14.2).
- 2. These suffixes are used with nouns, prepositions, infinitives construct, and participles. Suffixes on finite verbs and the imperative are similar, but show greater variety in form.
  - a. if the verb ends in a vowel, the suffix either begins with or consists of a consonant (the 1cs verbal suffix is ': ::

שָּׁאוּנִי וַהַטִּילְנִי אֶּל־הַיָּם Pick me up and throw me into the sea (Jon 1.12)

b. if the verb ends in a consonant, either silent *šewa* or a vowel links the consonantal suffix to the verb; vocalic suffixes are affixed directly to the verb:

וַיַּהַרְנֶהוּ He killed  $him~({
m Gn}~4.8).$  אווי הושע אָת־הָעִי וַיַּחֲרִימָה Joshua had captured Ai and destroyed  $it~({
m Jos}~10.1)$ 

Strong Verb, I

	Forms	Qal	Nifal	Hifil	Hofal	Piel	Pual	Hitpael
P	1cs	מַשַׁלִּתִי	נִנִזשֵׁלִתִּי	הִמְשֵׁלְתִי	הָמִשֵּׁלִתִּי	מִשַּׁלִתִי	מִשֵּׁלְתִי	הִתְמַשֵּׁלְתִי
	2ms	בָּישֵׁלְתָּ	נִמְשֵׁלְתָ	המשלת	הָמְשֵּלְתָ	מִשֵּלְתָּ	בָּישֵׁלְתָּ	התמשלת
	2fs	מַשַלת	נמשלת	הִמִשֵּׁלִתְּ	הָמִשֵּלִת	משלת	מִשֵּׁלִת	התמשלת
	3ms	בָּוֹשֵׁל	נִנִישֵׁל	המשיל	ָהָנִישֵׁל ·	מִשֵּׁל	בָּושֵל	התמשל
	3fs	בָּשִׁלָה	נִמִשׁלָה	הִמִשִׁילָה	הַמִשׁלָה	מִשְׁלֶה	בַּיִשִּׁלָה	התמשלה
	1cp	בָּושֵׁלִנוּ	נִנִישֵׁלְנִר	המשלנו	הָנִישֵׁלִנוּ	משלנו	בושלנו	התמשלנו
	2mp	מִשַלתִם	נמשלתם	הִמִשֵּׁלִתֵּם	הָמִשֵּלתֵם	מִשֵּלְתֵּם	משלתם	התמשלתם
	2fp	מִשַלִתְן	נמשלתן	הִמִשַׁלִּתֵּן	הָמִשַּלִתֵּן	משלתן	בָּושֵׁלִתֵּן	התמשלתן
	Зср	בַּושלו	נבושלו	המשילו	הַמִשְלוּ	בושלו	בושלו	התמשלו
$\mathbf{F}$	1cs	אַמשל	אָנְישֵל	אַמִשִיל	אָמִשֵּׁל	אַמַשֵּל	אַמשל	אָתמַשֵּל
	2ms/3fs	תִּמְשׁל	תמשל	תַמִשִׁיל	תַמִשֵּל	 תִּמַשֵּׁל	תִּמִשֵּׁל	תִתְמַשֵּל
	2 fs	תִּמִשְׁלִי	תפשלי	תַנִּישִילִי	תַבִּישִׁלִי	תמשלי	תמשלי	תתמשלי
	3ms	יִמְשׁל	יפושל	יַמִשִּיל	יַמִשֵּל	יבושל	ימשל	יִתְמַשֵּׁל
	1cp	נִּמְשׁל	נָפַּישֵׁל	נַבִּושִיל	נַבִּישֵל	נמשל	נמשל	נתמשל
	2mp	תִמִשְׁלוּ	תמשלו	תַמִשִׁילוּ	תַמִשלוּ	תְמַשֶּׁלוּ	תמשלו	תִתְמַשֵּלוּ
	2/3fp	תמשלנה	תמשלנה	תַמִשֶּׁלנֵה	תַמשלנה	תמשלנה	תמשלנה	תתמשלנה
	3mp	ימשלו	יבושלו	יַבִּושִילוּ	יַבִּושְׁלוּ	יבושלו	יבושלו	יתמשלו
$\mathbf{V}$	ms	בִּושׁל	הֹבָּוֹשֵׁל	הַמִּשֵׁל		משל		התבשל
	fs	בושלי	הַנְּישְׁלִי	הַבִּישִׁילִי		בזשלי		הָתִמַשִּׁלִי
	mp	בושלו	המשלו	הַבְּשִׁילוּ		בַושלו		התמשלו
	fp	משלנה	המשלנה	הַמִּשֵּׁלְנַה		משלנה		הִתְמַשֵּׁלְנָה
NC		בִּושׁל	הַנְּישֵׁל	הַמִּשִׁיל	הָמְשֵׁל	בזשל		הִתְּמַשֵּׁל
NA	•	בַּזשׁוּל	הַנְּשׁל	הַמִּשֵׁל	הַמִּשֵׁל	בושל	משל	הִתִמַשׁל
	ms	בּוֹשֵל	נִבִּישֵׁל	בַּוֹבִושִׁיל	בָּוֹמִשֶּׁל	בִּימַשֵּׁל	מִמִשֵּׁל	מִתְנַוֹשֵׁל
ole	fs	 משלה	ָנִמִשׁלַה נִמִשׁלַה	בַּיִּיִילָה	בָּיבְיִי דְּ	. ב מִמַשִּׁלָה	מִמִשְׁלַה	מִתְמַשְׁלָה
ici		משלת	T T : '	T .: -	т::т	T: -:	T: N:	T: -: ·
Participle	mp	מ בושלים	נמשלים	מַמִשִּׁילִים	מַמִשְׁלִים	ממשלים	מִמְשֵׁלִים	מתמשלים
H	fp	משלות	נִנִזשֵׁלוֹת	ב י י י · מַמְשִׁילוֹת	בַּמִמְשְׁלוֹת	בִּיבֵישׁלוֹת	מִמִשְׁלות	מתמשלות

- 1. If the verbal root begins with a sibilant (ז, ס, צ, שׁ, שׁ), the ה of the *hitpael* prefix and the sibilant exchange positions (metathesize): הְשַׁחַבּק, "I kept myself"; if the root begins with ב, the ה both metathesizes and becomes שׁ (partial assimilation): הְצַּטַהַּק, "he sanctified himself".
- 2. If the verbal root ends with ה, this assimilates to the ה of the perfect endings (e.g., 1cs, 2ms), which is then written with dageš forte: בָּרֵהָ, "you (ms) cut". In some III-ז verbs, final ז occasionally assimilates to the consonant of the ending: הָהָיָ (< הָרָן), for which this is especially true); שַׁכַּנוּ (< שְׁכַנוּ ().

Appendix D 291

 $Strong\ Verb,\ II$  (with medial  $b^egad\text{-}k^efat$  letter [occasional  $dage\ iene$ ])

Co	nj/Sbj	Qal	Nifal	Hifil	Hofal	Piel	Pual	Hitpael
P	1cs	כָּתַבְתִּי	נכְתַבְתִּי	הָכְתַּבְתִּי	הָכְתַּבְתִּי	כִּתַבְתִּי	כַּתַבְתִּי	הָתְכַּתַּבְתִּי
	2ms	בָתַבִתָּ	נכתבת	הכתבת	הָכִתַבִתָּ	בֹתַבָת	כַתַבת	התכתבת
	2fs	כָתַבְתְ	נכתבת	הכתבת	הָכְתַּבְתְּ	כִּתַבְתְּ	כַתַבָּת	הָתְכַּתַבְתְּ
	3ms	בָּתַב	נלְתַב	הְכְתִּיב	הָכְתַּב	כַתַב	בֿעַב	הָתְכַּתֵב
	3fs	כַּתְבָה	נְלְתְּבָה	הַכְּתִיבָה	הָכְתְּבָה	כִּתְבָה	כַּתְּבָה	הִתְּכַּתְּבָה
	1cp	בָתַבְנוּ	נכְתַבְנוּ	הכְתַבְנוּ	הָכְתַבְנוּ	כתבנו	כַּתַבְנוּ	התְכַּתַּבְנוּ
	2mp	בְתַבְתֶם	נלְתַּבְתֶּם	הְכְתַּבְתֶם	הָלְתַּבְתֶּם	כִּתַבְתֶּם	چَوَجُوت	הַתְּכַּתַּבְתֶּם
	2fp	בְתַבְתֶן	נלְתַּבְתֶּן	הכְתַבְתֶן	הָכְתַּבְתֶּן	כִּתַבְתֶּן	בַּתַבְתֶּן	הַתְּכַּתַּבְתֶּן
	Зср	כָּתְבוּ	נכְתְבוּ	הכתיבו	הָכְתְבוּ	כִּתְבוּ	כָּתְבוּ	הִתְכַּתְבוּ
$\mathbf{F}$	1cs	אֶכִתב	אֶכָתב	אַכְתִּיב	אָכְתַב	אַכַתב	אָכֻתַב	אֶתְכַּתֵב
	2m/3fs	תְּכְתִב	תַּכָּתֵב	תַּכְתִיב	הַלְתַב	הְכַתֵּב	הְכַתַב	תִּקבַתֵב
	2fs	תכְתְבִי	תכָּתִבִי	תַּכְתִּיבִי	תָּכְתְבִי	תכַתִבי	תְּכֶתְבִי	תִּתְכַּתְּבִי
	3 ms	יכתב	יָכָתֵב	יַכְתִּיב	יָכְתַּב	יְכַתֵּב	יָכֻתַב	יִתְכַּתֵב
	1cp	נכתב	נכָתב	נַכְתִיב	נָכְתַּב	נכתב	נֻכֻתַב	נתכתב
	2mp	תכתבו	תכָתבו	תַּכְתִיבוּ	תָּכְתְבוּ	קבַתְבוּ	קֻכַּתְבוּ	תִּתְכַּתְבוּ
	2/3fp	תכתבנה	תכתבנה	תַּכְתֵּבְנָה	תָּכְתַּבְנָה	הְכַתֵּבְנָה	הְכֻתַבְנָה	תִּתְכַּתֵּבְנָה
	3mp	יכתבו	יכָתבוּ	יַכְתִיבוּ	יָכִתְבוּ	יְכַתְּבוּ	יְכַתְבוּ	יִתְכַּתְבוּ
$\mathbf{V}$	ms	כְּתֹב	הַכָּתֵב	הַכְתֵב		בַּתֵב		הָתְכַּתֵב
	fs	כִּתְבִי	הַכְּתְבִי	הַכְתִּיבִי		כַּתְּבִי		הָתְכַּתְּבִי
	mp	כתבו	הכָתבוּ	הַכְתִיבוּ		בַּתְבוּ		הְתְכַּתְבוּ
	fp	כְּתֹבְנָה	הָכָּתֵבְנָה	הַכְתֵּבְנָה		כַּתַּבְנָה		הִתְכַּתֵּבְנָה
NC		בְתֹב	הַכְּתֵב	הַכְתִּיב	הָכְתַב	בַּתֵב		הָתְכַּתֵב
NA		כָתוֹב	הכָתב	הַכְתֵב	הָכְתֵב	בַּתֹב	כָּתֹב	הָתְכַּתֹב
•	ms	כתב	נלֶתֶב	מַכְתִיב	מָכְתַב	מְכַתֵּב	מכתב	מִתְכַּתֵב
iple	fs	כֹתְבָה	נְכְתָּבָה	מַכְתִּיבָה	מָכְתְּבָה	מְכַתְּבָה	מְכֻתְּבָה	מָתְכַּתְּבָה
Participle		פֹהֶבֶת		•				
Par	mp	כֹּתְבִים	נְלְתֶּבִים	מַכְתִּיבִים	מָכְתְבִים	מְכַתְּבִים	מְכָתְבִים	מָתְכַּתְּבִים
	fp	כֹתְבוֹת	נכתבות	מַכְתִיבות	מָכְתְבות	מְכַתְבות	מכתבות	מִתְכַּתְבוֹת

- 1. When a verbal root begins with a sibilant (ז, ס, צ, שׁ, שׁ), the ה of the *hitpael* prefix and the sibilant exchange positions (metathesize): הַשְּׁמַרְהִי, "I kept myself"; if the root begins with צ, the ה both metathesizes and becomes שׁ (partial assimilation): הַצְּשַׂהֵּק, "Sanctify yourself".
- 2. When a verbal root ends with ה, this assimilates to the ה of the perfect endings (e.g., 1cs, 2ms), which is then written with dageš forte: בְּחַבֶּ, "you (ms) cut". The final ן- of some III-ז verbs occasionally assimilates to the consonant of the ending: בְּחַבָּן (< בְּחַבּ, for which this is especially true).

292 Biblical Hebrew

#### Guttural Verbs

Verbs with gutturals  $(\aleph, \sqcap, \sqcap, \sqcap)$  are strong (i.e., all three radicals of the root are present), except for occasional forms of III- $\aleph$  roots (below). They differ from the strong verb for four reasons:

- (1) The gutturals (and ¬) do not double
- (2) The gutturals are followed by hatef-vowels rather than vocal šewa
- (3) The gutturals tend to occur with a-vowels.
- (4) When x comes at the end of a syllable, it becomes silent and the preceding vowel is long.

These characteristics mean that they differ from the strong verb in six ways (non-guttural forms in [] for comparison):

1. *long* vowels instead of short; gutturals don't double, so syllables that are closed in non-guttural forms are *open* and short vowels *lengthen*:

2. *a*-vowels (especially *patach* and *patach furtivum*):

3. *hatef*-vowels instead of vocal *shewa* under gutturals:

4. segol instead of hireq before non-final gutturals, especially in prefix:

5. short prefix vowel followed by *hatef*-vowel instead of silent *shewa*:

6. III-N forms generally have the vowel of the basic verb after the second radical of the verbal root, if that vowel is long. The ¬ of PGN endings lacks dages lene since it is preceded by a vowel (silent N is not counted as a consonant).

נְישָׁמֵר] 
$$1 \cos Q P$$
 יָמָצָא [שָׁמֵרְתִּי]  $3 \cos Dp F$  נְישָׁמֵר

Some III-א forms lack the א completely (this is usually noted in the *masora marginalis*, as, e.g., in Ru 2.9, where וּצָמֵח is noted as a unique occurrence [i.e., lacking final א]):

ן פֿאָמִיר 
$$2 \operatorname{fs} \operatorname{Q} \operatorname{P}$$
 [שְּמֵּרְהִּי] נְצָּמִית  $1 \operatorname{cs} \operatorname{Q} \operatorname{P}$  נְצָמִית  $3 \operatorname{ms} \operatorname{Q} \operatorname{Pr}$  [עַבּרֹא נַיָּבוֹ

III-ה (ל"ה) Verbs

Con	j/Sbj	Qal	Nifal	Hifil	Hofal	Piel	Pual	Hitpael
P	1cs	בָנִיתִי	נְבְנֵיתִי	הָבְנִיתִי	הָבְנֵיתִי	בִּנִּיתִי	בַּנֵיתִי	הִתְבַנִיתִי
	2ms	בָנִיתָ	נִבְנֵיתָ	הִבְנִיתָ	הָבְנֵיתָ	בִּנִּיתָ	בַנֵּיתָ	הִתְבַנִּיתָ
	2fs	בָנִית	נְבְנֵית	הָבְנִית	הָבְנֵית	בִּנִית	בַנֵּית	הִתְבַנִּית
	3 ms	בָנָה	נִבְנָה	הִבְנָה	הָבְנָה	בִּנָּה	چږت	הִתְבַנָּה
	3fs	בָּנְתָה	נִבְנְתָה	הִבְנְתָה	הָבְנְתָה	בִּנְתָה	בַּנְתָה	הִתְבַּנְּתָה
	1cp	בָנינוּ	נבנינו	הבנינו	הָבְנֵינוּ	בּנִינוּ	בַנִינוּ	הִתְבַנִינוּ
	2mp	בְנִיתֶם	נְבְנֵיתֶם	הָבְנִיתֶם	הָבְנֵיתֶם	בִּנִיתֶם	בָנֵיתֶם	הִתְבַּנִיתֶם
	2fp	בְּנִיתֶן	נִבְנֵיתֶן	הָבְנִיתֶן	הָבְנֵיתֶן	בִּנִיתֶן	בַנֵיתֶן	הִתְבַּנִּיתֶן
	Зср	בָנוּ	נבְנוּ	הבנו	הָבְנוּ	خود	בַנוּ	הָתְבַנוּ
$\mathbf{F}$	1cs	אֶבְנֶה	אֶבְנֶה	אַבְנֶה	אָבְנֶה	אַבנֶּה	אַבנֶּה	אֶתְבַנֶּה
	2m/3f	תִבְנֶה	תַבָּנֶה	תַבְנֶה	תְּבְנֶה	תְבַנֶּה	תְּבֻנֶּה	תִּתְבַנֶּה
	2 fs	תִבְנִי	תִבָּנִי	תַבְנִי	תְּבְנִי	קבני	תְּבָנִי	תתבני
	3 ms	יִבְנֶה	יִבְּנֶה	יַבְנֶה	יַבְנֶה	יְבַנֶּה	יְבֻנֶּה	יִתְבַנֶּה
	1cp	נבְנֶה	נְבָּנֶה	נַבְנֶה	נָבְנֶה	נְבַנֶּה	נְבֻנֶּה	נִתְבַּנֶּה
	2mp	תִבְנוּ	תבנו	תַבְנוּ	תְּבְנוּ	קבַנוּ	תְבָנוּ	תֹתְבַנוּ
	2/3fp	תִּבְנֵינָה	תּבָנֶינָה	תַבְנֵינָה	הָבְנֶינָה	קבנינה	הְבָנֶינָה	תִּתְבַנֶּינָה
	3mp	יבנו	יִבְּנוּ	יַבְנוּ	יָבְנוּ	יְבַנִּר	יְבַנֵּר	יִתְבַנוּ
V	ms	בְנֵה	הָבָנֵה	הַבְנֵה		בַנָּה		הָתְבַנֶּה
	fs	בְנִי	הָבָנִי	הַבְנִי		בַנִּי		הִתְבַנִּי
	mp	בְנוּ	הבָנוּ	הַבְנוּ		בַנוּ		התבנו
	fp	בְּנֶינָה	הָבָּנֶינָה	הַבְנֶינָה		בַּנֶינָה		הִתְבַנֶּינָה
NC		בְנוֹת	הָבָּנות	הַבְנוֹת	הָבְנוֹת	בַּנוֹת	בַּנּוֹת	הָתְבַנּוֹת
NA		בָּנֹה	הבָנה	הַבְנֵה	הָבְנֵה	בַּנוֹה	בַּנוֹה	התְבַנוֹה
Je	ms	בֹנֶה	נִבְנֶה	מַבְנֶה	מָבְנֶה	מְבַנֶּה	מְבֻנֶּה	מִתְבַנֶּה
icip	fs	בֹנֶה	נִבְנָה	מַבְנָה	מָבְנָה	מְבַנָּה	מְבֻנָּה	מִתְבַנָּה
Participle	mp	בֹנִים	נְבְנִים	מַבְנִים	כָּזְבְנִים	בְּנִים	מְבֻנִים	מתבנים
Ъ	fp	בנות	נבנות	מַבְנוֹת	מָבְנוֹת	מְבַנּוֹת	מְבֶנוֹת	מתבנות

### III-⊓ Verbal Roots

- 1. The final ¬¬- (originally¬-) "appears" as between the second radical and consonantal endings, and is replaced by vocalic endings and the ¬¬- of NC. Because the weakness lies at the end of the verbal root, it affects all stems equally, but only the pointing after the second radical of the verbal root.
- 2. If there is no PGN ending, the ending is  $\overline{a}$  -, preceded by the following vowels (all stems):

7 - perfect

imperative

יה - imperative, participle (ms)

infinitive absolute

- 3. NC of all stems replaces final אות with יוֹת.
- 4. Some forms of qal and hifil imperfect and preterite look exactly alike in roots which are both III-ה and I-guttural (especially I-ש); the stem can be determined only from the context (e.g., if יַנֶּעל) has a direct object, it is H, if not, it is Q).

I-ו (ב"ב) Verbs (see next page for נתן)

Co	nj/Sbj	Qa	ıl	Nifal	Hifil	Hofal	<b>D-Stems</b>
P	1cs			נפלתי	הפלתי	הפַלִתִּי	
	2ms			נפלת	הפלת	הפלת	
	2fs			נפלת	הפלת	הפלת	
	3ms	These fo		נפל	הפיל	הפל	
	3fs	the same strong v		נפלה	הפילה	הפלה	
	1cp	qal  perfe		נפלנו	הפלנו	הפלנו	
	2mp			נפלתם	הפלתם	הפלתם	
	2fp			נפלתו	הפלתן	הפַלתן	
	Зср			ָנְפַּלוּ נָפַּלוּ	הפילו	ָּהַבְּלֵנְ הָפָּלוּ	
ŗ	1cs	ופל	s win	: •	אַפִּיל	אָפַל	
	2m/3f	ופל	ָה הַנָּשׁ הָ		תַּפִּיל	תָפַל	
	2fs	ופּלִי	תָּנְשִׁי רִ	important	תַּפִּילִי	תַּפַלִי	Verbs
	3 ms	Ę	יבַּש יי		וַפִּיל	יפַל	based on I-1
	1cp	פַל	נָבָשׁ נָ		נַפִּיל	נָפַל	roots are strong in all
	2mp	ופַלוּ	תְּנְשׁר רִ		תַפִּילוּ	תפלו	forms of the
	2/3fp	ופֿלְנָה	תנשנה ר	and infini-	תַּפֵּלְנָה	תַּפַּלְנָה	D-stems.
	3mp	פְּלוֹי	יָּבְשׁר יִּ	tives are the	יַפֿילוּ	יִפְּלוּ	
V	ms	·	בַּשׁ	same as the strong verb	הַפֵּל		
	fs		ּבְשִׁי	in N.	הַפִּילִי		
	mp	In $qal$ , the	בשר		הַפִּילוּ		
	fp	imperative, infinitives, and	בַּשְׁנָה		הַפֵּלְנָה		
NC	!	participles	ڐؚڛؗڗ		הַפִּיל	הָפַּל	
ΙA		of o-imperfect	נָגרֹשׁ		הַפֵּל	הָפֵּל	
e le	ms	I-I verbs are the same as the		נפָּל	מַפִּיל	מָפָּל	
icip	fs	strong verb in Q.	The participles are the same as		מַפִּילָה	מָפְּלָה	
Participle	mp		the strong verb		מַפִּילִים	מֶפְּלִים	
Ь	fp			נפָּלוֹת	מַפִּילוֹת	מָפְּלוֹת	

- 1. These roots are weak whenever the first radical of the verbal root is followed by silent *shewa* (*qal* F,V; N P, Ptc; all forms of *hifil* and *hofal*); they are strong throughout the D-stems.
- 2. When followed by silent \*sewa\*, initial -J assimilates to the second radical, doubling it. In qal V and NC of holem-imperfect roots, -J drops off; ¬, or ¬, is added to NC (just as in some I-verbs).
- 3. אלקח is formed just like נגש throughout the verbal system; any verbal form with -הף- is from הלקח.

נתן (all attested forms)

Con	j/Sbj	Qal	Qal Passive	Nifal
P	1cs	נָתַת <u>ּ</u> תּ		
	2ms	رُتَرَة		
	2 fs	<u>ڊُ</u> ٽرن		
	3ms	ַבָּעַן הַעַּל		נִתַּן
	3 fs	ָּנָתְנָה בָּתְנָה		נתְנָה
	1cp	בֿעֿנּנּ היי		נתנו
	2mp	, נְתַתֶּמֶם		
	Зср	נַתְנוּ		
$\mathbf{F}$	1cs	אתן		
	2m/3f	<u> </u>		עניען
	2fs	תִּתְנִי		
	3ms	ָ יִתֵּן	יָתָן	וַנְּתֵן
	1cp	נִתֵּן		, .
	2mp	הָרָנ <b>ּ</b>		
	3mp	יִתְנוּ		ינָתנו
V	ms	ת <b>ו</b> תְּנָה		
	fs	תְנָי הַיִּבְּיִי		
	mp	ר <b>ענ</b> ר יייי		
NC	-	הַת		הנָתן
		–הה (with suffixes)		
NA		נָתוֹן		הָנָתוֹן
	ms	ַנִתָּן בָּיִייוּ	נַתוּן	ָנִתָּל ייפֿיייו
icip	mp	ייין נתְנִים	יָתוּנִים נָתוּנִים	17.7
Participle	fp	_ is is	יָתוּנוֹת יָתוּנוֹת	

<sup>1.</sup> Forms listed do not occur; several forms occur only once or twice (e.g., 2 fs qal P of occurs only twice, in Ezk 16.33, 36).

<sup>2.</sup> The final \(\gamma\) assimilates into all consonantal endings, doubling the consonant.

<sup>3.</sup> The initial  $\rightarrow$  assimilates into the medial  $\rightarrow$  whenever silent *šewa* follows the first radical.

<sup>4.</sup> The stem-vowel in *qal* F, V, NC is *sere*.

I-י (פ"ר) Verbs

Cor	nj/Sbj	Qa	1	Nifal	Hifil	Hifil (I-۲)	Hofal	D-Stems
P	1cs			נוֹרַשָּׁתִּי	הוֹרַשְּׁתִי	הַיטַבִתִּי	הורַשָּׁתִי	
	2ms			נורַשֶּׁתָ	הורשת	היטַבִתְּ	הורשת	
	2 fs	These fo	7970 G	נורשת	הורַשִּׁת	היטַבִת	הורשת	
	3ms	are the s		נוֹרַשׁ	הוריש	היטיב	הורש	
	3fs	as the st		נוֹרִשָּׁה	הוֹרִישָׁה	הַיטִיבָה	הוִרשָה	
	1cp	verb in <i>q</i> perfect.	al	נורשנו	הורשנו	היטַבִנוּ	הורשנו	
	2mp	perrecu.		נורַשִּתֵם	הורַשָּתֵם	היטַבִתֵּם	הורשתם	
	2fp			נוֹרַשִּׁתֵּן	הוֹרַשְּׁתֵּן	היטַבְתֶּן	הורשתן	
	Зср			נורשו	הורישו	היטיבו	הורשו	
$\mathbf{F}$	1cs	אָירַש	אַשֶׁב	אַנֵרֵש	אוריש	אֵיטִיב	אורש	
	2m/3f	תִּירַש	תַשֶׁב	תַּנַרִש	תוריש	הֵימִיב	תורש	
	2 fs	הִירִשׁי	תִשִׁבִי	תוָרְשׁי	תורישי	הֵימִיבִי	תורשי	
	3ms	ייר <u>ַ</u> ש	רַשֵּׁב	יוָרֵש	יוריש	יִימִיב	יורש	Verbs based on
	1cp	נירַש	נִשֶׁב	נוָרִשׁ	נוריש	נֵימִיב	נורש	I-' roots are strong in all
	2mp	תִירִשׁוּ	תשבו	תנרשו	תורישו	תֵימִיבוּ	תורשו	forms of the
	2/3fp	תִּירַשְׁנָה	תַשַּׁבְנָה	תוַרַשְנָה	תורישנה	תֵיטַבְנָה	תורשנה	D-stems.
	3mp	יירשו	ישבר	ינָרשׁוּ	יוֹרִישׁוּ	ייטיבו	יורשו	
$\mathbf{V}$	ms	רַשׁ	שֵׁב	הוָרֵש	הוֹרֵשׁ	היטֵב		
	fs	רִשִׁי	שָׁבִי	הוָרְשִׁי	הוֹרִישִׁי	היטִיבִי		
	mp	רשו	שבו	הַנְרשׁוּ	הורישו	הַימִיבוּ		
	fp	רַשְׁנָה בַּשְׁנָה	שַׁבנָה	הוָרַשְנָה	הוֹרֵשְׁנָה	היטֵבְנָה		
NC		ڎڛؙ	ۺۣڿؚۘڔ	הוָרֵש	הוריש	היטיב	הוּרַש	
NA		יַרוֹש	יָשׁוֹב	הוַרש	הוֹרֵשׁ	היטֵב	הורש	
	ms	יֹרֵשׁ ב	רשב	נוֹרָשׁ	מוריש	מֵימִיב	מורש	
ple	fs	بْرَقِير	יּשֶּׁבֶת	נוֹרְשָׁה	מוֹרִישָׁה	מֵימִיבָה	מורְשָׁה	
tici		יֹרְשָׁה יֹרְשָׁה	ישְׁבָ <i>ה</i>		·	•		
Participle	mp	ירשים	ישָׁבִים	נוֹרִשִׁים	מוֹרִישִׁים	מֵימִיבִים	מורשים	
	fp	יֹרְשׁוֹת	יִשְׁבוֹת	נוֹרְשׁוֹת	מורישות	מֵימִיבוֹת	מורשות	

- 1. These roots are weak whenever the first radical of the verbal root is followed by silent  $\check{s}ewa$  (Q F, V; N P, Ptc; all forms of H, Hp); strong throughout D, Dp, Dt.
- 2. When followed by silent *šewa*, initial assimilates to the preceding vowel, which becomes long; the initial may become a vowel letter or disappear.
- 3. In Q V and NC of many verbs the initial drops off and ¬ or ¬ is added to qal NC, so that some forms look exactly like the corresponding forms of I-2 roots.
- 4. הלך is formed like ישב (all forms).

 $Hollow\ Verbs\ (II-'ר-ע or ר'-'ן; "monosyllabic\ roots")$ 

Cor	nj/Sbj	Qal	Nifal	Hifil	Hofal	Polel	Polal	Hitpolel
P	1cs	קַנִוּתִי	נקומתי	הַקמוֹתִי	הוּקַמָּתִי	קֹמַנְיְתִּי	קֹמַנְיְתִּי	הַקְלְמַנְיִתִּי
	2ms	ב <b>ֿל</b> מָתָּ	נקומת	הַקִּמוֹתָ	הוקמה	קמַמִתָּ	קמַמְתָּ	התקממת
	2 fs	בֿלָתְ	נקומת	הַקמות	הוּקַמְהְ	קמַמְת	קֹמֵמְהָ	התקממה
	3 ms	ځ۵	נָקוֹם	הַקִּים	הוּקַם	קמם	קֹמֵם	הַתְּלְמֵם
	3 fs	קָמָה	נָקוֹמָה	הַקִּימָה	הוקמָה	קֹמָמָה	קֹמָמָה	הַתְּקֹמֲמָה
	1cp	קַנְוּנוּ	נקומנו	הַקמונו	הוקמנו	קבומנו	קמַמְנוּ	התקממנו
	2mp	בֿלְוֹתֶם	נְקוּמוֹתֶם	הֲקִמוֹתֶם	הוּקַמְתֶּם	קֹמֵמְהֶם	קֹמֵלְתֶּם	הַתְּלְמַנְיְתֶּם
	2fp	בֿלָימֶן	נקומותן	הֲקִמוֹתֶן	הוּקַמְהֶן	קֹמַמְהֶּוֹן	לִמַמְהֶתֶן	התקממתן
	3cp	קנוו	נַקוֹמוּ	הַקִּימוּ	הוקמו	קֹמָמוּ	קֹנְימוּ	התקממו
$\mathbf{F}$	1cs	אָקוּם	אָקוֹם	אָקים	אוּקם	אָלִמֵם	אָקֹמַם	אֶתְקֹמֵם
	2m/3f	הָקוּם	תקום	הָקים	תוּקם	הַלִּמֵם	הַלִמַם	תִקלמֵם
	2 fs	הָקוּמִי	תקוני	הָקימִי	תוקנזי	הְלְמֵמִי	קקמי	תתקממי
	3 ms	יָקוּם	יקום	יָקִים	יוּקַם	יָקֹמֵם	יְלְמַם	יתקמם
	1cp	נָקוּם	נקום	נָקִים	נוּקַם	נִלְמֵם	נְלְמַם	נתְקֹמֵם
	2mp	הָקוּמוּ	תקומו	תָּקִינוּוּ	תוקמו	הְלֹמְיֵמוּ	קקמור	תתקממו
	2/3fp	תָקמְנָה	תקומנה	הָקמְנָה	תוּקַמְנָה	הְקֹמַמְנָה	קקמַמְנָה	תִקקמַמְנָה
		הְקוּמֶינָה		הְקינֶינָה				
	3mp	יַקוּמוּ	יקומו	יַקימוּ	יוּקמוּ	יִקבונור	יְלְמֵמוּ	יתְקמְנמוּ
$\mathbf{V}$	ms	קום	הקום	הָקַם		קמם		הָתְּלְמֵם
	fs	קוּבִיי	הקומי	הָקִימִי		קֹמֲמִי		הַתְקֹמֲמִי
	mp	קומו	הקומו	הָקִימוּ		קֹמֵמוּ		התקממו
	fp	קֹנְנָה	הקומנה	הָקַמְנָה		קֹמַמְנָה		הִתְּקֹמֵמְנָה
NC		קום	הקום	הָקִים	הוּקַם	קמם	קֹמַם	הָתְלְמֵם
NA		קוֹם	הקום	הָקֵם				
			נָקוֹם					
<u>e</u>	ms	ځ۵	נָקוֹם	מֵקים	מוּקם	מְלְמֵם	מְלִמֵם	מִתְקֹמֵם
cip]	fs	קָנָה		מֵקימָה	מוּקְנָזה			
Participle	mp	קמים			מוקמים			
$P_{\epsilon}$	fp	קמות			מוקמות			

- 1. II-י verbs (e.g., שׁיר, sing) look just like the II-י verbs (קום), except that they have hireq-yod in the qal where קום has sureq (qal F, V, NC).
- 2. Polel, polal, & hitpolel substitute for D, Dp, and Dt (and thus look like geminates). Most forms of polel and polal look alike; hitpolel = polel with prefixed ַּמָחָר / ַחָּה / ַחָה / ַחָה.
- 3. The jussive and preterite of the hollow verbs have shorter vowels than the imperfect:

	Qal	Hifil
3ms Jussive	יָקֹם	וָקִם
3ms Preterite	וַנְּקם	וַנְּכֶּם

Geminate (ע"ע) Verbs

Coı	nj/Sbj	Qa	ıl	Nifal	Hifil	Hofal	D-stems
P	1cs	סַבּוֹתִי		נְסַבּוֹתִי	הַסְבּוֹתִי	הוסבותי	
	2ms	סַבּוֹתָ		נסבות	הַסִבּוֹתָ	הוּסַבּוֹתָ	
	2fs	סַבּוֹת		נסבות	הַסְבַּוֹת	הוּסַבּוֹת	
	3ms	סַבַב		נֿסַב	הֵמֶב	הוּסַב	
	3fs	סַבָּה		נַסַבָּה	הַמַבָּה	הוּסַבָּה	
	1cp	סַבּוֹנוּ		נַסַבּוֹנוּ	הַסבונו	הוּסַבּוֹנוּ	
	2mp	סַבּוֹתֶם		נַסַבּוֹתֶם	הַסִבּוֹתֶם	הוּסַבּוֹתֶם	
	2fp	סַבּוֹתֶן		נַסַבּוֹתֶן	הַסִבּוֹתֶן	הוּסַבּוֹתֶן	
	Зср	סַבּוּ		נָסַבּוּ	המבו	הוּסַבּוּ	
$\mathbf{F}$	1cs	אָסב	אסב	אָפַב	אָמֵב	אוּסַב	Geminate verbs
	2m/3f	תָּסב	תסב	ַת הַסַב	הָסֶב	תוּסַב	have either the same
	2fs	תסבי	תִּסָבִי	שַׁפַבִּי	תָּכֵבִי	תוסבי	forms in the D-stems as the <i>strong</i> verb
	3 ms	יַסב	יסב	יִּסַב	יָמֵב	יוּסַב	or occur in po'el, po'al,
	1cp	נַסב	נפב	נַפַב	נָמַב	נוּסַב	and hitpoʻel (these
	2mp	תְסבוּ	תַּסְבוּ	תִּסַבּוּ	תֶּמֶבוּ	תוסבו	forms cannot be distinguished from
	2/3fp	הְסָבֵינָה	תסבנה	תִּסַבֶּינָה	הְסִבֶּינָה	תוּסַבֵּינָה	the <i>polel</i> , <i>polal</i> , and
	3mp	יָסבוּ	יסבו	יַסַבּוּ	יָמֵבוּ	יוּסַבוּ	hitpolel of the hollow
$\mathbf{V}$	ms	סב		הָסַב	הָמֵב		verbal roots).
	fs	סבי		הִסַבִּי	הָמֵבִי		
	mp	סבו		הַסַבוּ	הָמֵבוּ		
	fp	סָבֶּינָה		הִסַבֶּינָה	הֲסבֵינָה		
NC		סב		הַמֶב	הָמֵב		
NA		סָבוֹב		הָמֶב	הָמֵב		
<u>e</u>	ms	סבב		נֿמָב	מַמַב	מוּסָב	
Participle	fs	סֹבְבָה		נָסְבָּה	מְמַבָּה	מוּסַבָּה	
arti	mp	סבְבים		נָסְבִּים	מְמַבִּים	מוּסַבִּים	
$\mathbf{P}_{\mathbf{\hat{\epsilon}}}$	fp	סבבות		נָסְבוֹת	מְמַבּוֹת	מוסבות	

- 1. There are three base forms of the geminates (ad [forms without PGN endings], -ad [forms with PGN endings (except imperative)]; and [a few forms]).
- 2. Geminates are weak throughout Q, N, H, Hp. The D-stems either substitute *polel*, etc. (and thus look like *hollow* verbs), or look like the strong verb.
- 3. -1- joins the verbal stem to consonantal endings.
- 4. An alternate form of *qal* imperfect looks just like verbs I-1.
- 5. Hofal may have either *šureq* or *qibbus* as its prefix vowel.
- 6. The *preterite* of geminates has shorter vowels than the imperfect (accent is on the PGN prefix).

יַּיָּסֶב  $3 \operatorname{ms} \operatorname{Q} \operatorname{Pr}$  יַּיָּסֶב  $3 \operatorname{ms} \operatorname{H} \operatorname{Pr}$ 

Appendix D 299

Some Easily Confused Forms. 194 Certain pairs of weak verbs which have two radicals in common can be difficult to distinguish. These charts compare יָשֵׁר/שֵׁוּב (return/sit, dwell) and יָרֵאּלְרָאָּה (see/ fear). Only forms that actually occur are listed (but not all forms of each verb are listed).

Although these charts may be memorized (with difficulty!), it is more helpful to remember that these verbs will not occur in the same contexts, since "return" and "sit" describe very different actions, as do "seeing" and "fearing".

ישב√ / שוב√		Q		Н		Нр	
		שוב	ישב	שוב	ישב	שוב	ישב
P	3 ms	تپت	רָשַׁב	הַשִּׁיב	הוֹשִׁיב	הושב	הושב
$\mathbf{F}$	3 ms	יָשוב	רַשֵּׁב	יָשִׁיב	יוֹשִׁיב	יושַב	
$\mathbf{Pr}$	3 ms	וַיָּשָׁב	רַיִּשֶׁב	וַיָּשֶׁב	רַיּוֹשֵׁב	וַיּוּשֵׁב	
$\mathbf{V}$	2 ms	שוב	שַׁב	הָשֵׁב	הוֹשֵׁב		
NC		שוב	שָּׁבֶת	הָשִׁיב	הוֹשִׁיב		
NA		שוֹב	יָשׁוֹב	הָשֵׁב			
Ptc	ms	تپت	ישב	מֵשִׁיב	מוֹשִׁיב	מוּשָׁב	

√יראי / ראה		(	9	N	N	
		ראה	ירא	ראה	ירא	ראה
P	3 ms	רָאָה	יָרֵא	נְרְאָה		הֶרְאָה
$\mathbf{F}$	3 ms	יִרְאֶה	יִירָא	יֵרָאֶה		יַרְאֶה
$\mathbf{Pr}$	3 ms	וַיּרָא	וַיִּירָא	וַיִּרָא	וַיּנְרֵא	וַיַּרָא
V	2 ms	רְאֵה	יִרָא	הַרָאֵה		
NC		ראות	יִרֹא	הַרָאוֹת		הַרְאוֹת
NA		רָאֹה				
Ptc	ms	רֹאֶה	יֹרֵא	נְרְאֶה	נוֹרָא	מַרְאֶה

# Appendix E

# **BIBLIOGRAPHY**

# Grammar & Syntax \*works indexed in Putnam (1996a)

- Ben Zvi, Ehud, Maxine Hancock, & Richard Beinert. 1993 Readings in Biblical Hebrew: An Intermediate Textbook. New Haven: Yale University.
  - Annotated biblical texts with notes on morphsyntax. This would be especially helpful for someone trying to regain competency in reading Biblical Hebrew.
- Chisholm, Robert B., Jr. 1998. From Exegesis to Exposition: A Practical Guide to Using Biblical Hebrew. Grand Rapids: Baker.
- Davidson, A.B. 1996. *Hebrew Syntax*. Edinburgh: T. & T. Clark, 1901; 3rd ed. Book International. A traditional approach to syntax, now revised as Gibson (1994).
- Davis, John J. 1995. *Hebrew Language: An Analysis of the Strong Verb*. Quakertown, PA: Stylus Publishing.
  - A laminated card-guide to the strong verb (only), punched for a three-ring binder.
- Driver, S.R. 1998. A Treatise on the Use of the Tenses in Hebrew and Some Other Syntactical Questions. Oxford: Oxford University, 1892; reprinted, Grand Rapids: Eerdmans, 1998.
  - The classic work, presenting a clausal approach to the verbal system, describing the conjugations as primarily aspectual (e.g., perfect  $\approx$  completed action; imperfect  $\approx$  non-complete).
- \*Gibson, J.C.L. 1994. Davidson's Introductory Hebrew Grammar ~ Syntax. 4th ed. Edinburgh: T. & T. Clark.
  - A clarification and update of Davidson (1996), largely traditional in approach.
- Horsnell, Malcolm J.A. 1998. A Review and Reference Grammar for Biblical Hebrew. Hamilton, Ontario: McMaster University Press.
  - A traditional grammar, designed to help second-year students to review first-year grammar, but without exercises or indices. Students who have neglected Hebrew for a year or two may find this helpful.
- \*Joüon, Paul. 1991. A Grammar of Biblical Hebrew. 2 vols. Editrice Pontificio Instituto Biblico; 1927; trans. & rev., T. Muraoka. Subsidia Biblica 14/1-2. Rome.
  - An translation and extensive revision of Joüon's grammar of 1927, which closely parallels GKC (below).
- \*Kautzsch, E. 1910. Ed., *Gesenius' Hebrew Grammar*. 2nd English ed., trans. & rev. A.E. Cowley. Oxford: Clarendon.
  - Despite its age, still the standard in Hebrew morphology, although often out-of-date, especially with regard to cognate information and overall approach to syntax (although many of his basic insights remain valid). Abbreviated as GKC.
- Putnam, Frederic Clarke. 1996a. A Cumulative Index to the Grammar and Syntax of Biblical Hebrew. Winona Lake, IN: Eisenbrauns.
  - A verse-by-verse index to standard reference works in English (Gibson (1994), Joüon-Muraoka (1991), Kautzsch (1901), Walter & O'Connor (1995), Williams (1976)), & German (Bauer-Leander (1962), Beer (1972), Bergsträsser (1962), Brockelmann (1956), Richter (1980), Jenni (1981), Schneider (1974)), including some not otherwise indexed. Works indexed are marked with \* in this bibliography.
- .1996b. Card-Guide to Biblical Hebrew. Quakertown, PA: Stylus.
  - Laminated card with nominal, pronominal, and verbal paradigms of the complete verbal system; punched for threering binders. Far more extensive than Davis (1995), which covers only the strong verb.
- \_\_\_\_. 1996c. Hebrew Bible Insert: A Student's Guide to the Syntax of Biblical Hebrew. Ridley Park, PA: Stylus.
  - Booklet covering nominal, adjectival, pronominal, verbal, and clausal syntax, as well as the "major" masoretic accents and complete verbal paradigms.

- van der Merwe, Christo H.J., Jackie A. Naudé, & Jan H. Kroeze. 2000. A Biblical Hebrew Reference Grammar. Biblical Languages: Hebrew, ed., Stanley E. Porter & Richard S. Hess, 3. Sheffield: Sheffield Academic.
  - An "intermediate" grammar, somewhat based on discourse principles of language; much more useful than Horsnell (1998).
- \*Waltke, Bruce K., & M. O'Connor. 1995. *An Introduction to Biblical Hebrew Syntax*. Winona Lake: Eisenbrauns, 1990; 5th printing with corrections.
  - Massively detailed application of traditional analytical methods to syntax; the chapters that introduce each section are helpful.
- Watts, James Washington. 1964. A Survey of Syntax in the Hebrew Old Testament. Rev. ed. Grand Rapids: Eerdmans.
- \*Williams, R.J. 1976. *Hebrew Syntax: An Outline*. Toronto: University of Toronto, 1967; 2nd ed. Essentially bound class notes, listing traditionally-derived functions for nouns, adjectives, etc., with copious examples, but little or no discussion or explanation.

### Discourse & Text Linguistics

- Bergen, Robert D., ed. 1994. Biblical Hebrew and Discourse Linguistics. Winona Lake: Eisenbrauns
- Bodine, Walter R., ed. 1992. Linguistics & Biblical Hebrew. Winona Lake: Eisenbrauns.
- \_\_\_\_\_, ed. 1995. Discourse Analysis of Biblical Literature. What It Is and What It Offers. Atlanta: Scholars Press.
- Dooley, Robert A., & Stephen H. Levinsohn. 2001. *Analyzing Discourse. A Manual of Basic Concepts*. Dallas: SIL.
- Grimes, Joseph E. 1975. The Thread of Discourse. Janua Linguarum Minor. The Hague: Mouton.
- Longacre, Robert E. 2004. Joseph: A Story of Divine Providence: A Text Theoretical and Textlinguistic Analysis of Genesis 37 and 39-48. 2nd edition. Winona Lake: Eisenbrauns.
- \_\_\_\_. 1996. The Grammar of Discourse. Topics in Language and Linguistics. 2nd ed. New York: Plenum.

#### Lexica

- Brown, Francis, S.R. Driver, & C.A. Briggs. 1907. A Hebrew and English Lexicon of the Old Testament. Oxford: Clarendon.
  - Still the standard Hebrew-English lexicon, despite its age (it predates, e.g., the discovery of Ugaritic), arranged by "root".
- Clines, David J.A., ed. 1993-2002. *The Dictionary of Classical Hebrew*. 5 vols. [incomplete] Sheffield, England: Sheffield Academic Press.
  - A new type of concordance, DCH—ordered alphabetically—offers complete collocations for every word (e.g., under a particular verb, every occurrence of every subject modified by, and every object governed by, that verb, as well as every preposition with which it occurs). Incomplete & discontined.
- Davidson, Benjamin. 1970. *The Analytical Hebrew & Chaldee Lexicon*. London: Bagster & Sons, 1850; reprinted, Grand Rapids: Zondervan.
  - Lists and parses [nearly] every verbal form in Biblical Hebrew.
- Feyerabend, Karl. 1965. Langenscheidt's Pocket Hebrew Dictionary to the Old Testament. 5th ed. New York: Barnes & Noble.
  - Offers one- or two-word gloss for each word, arranged by "root" (cf. BDB); glosses generally reflect KJV or RV/ASV.
- Holladay, William L. 1971. A Concise Hebrew and Aramaic Lexicon of the Old Testament Based upon the Lexical Work of Ludwig Koehler & Walter Baumgartner. Grand Rapids: Eerdmans.
  - The first edition of Koehler-Baumgartner, minus the German and etymological/comparative data, and a minimal listing of lemmas for each word. Ordered alphabetically. Easy to use, and for that reason popular, but quickly outgrown by diligent students.
- Koehler, Ludwig, & Walter Baumgartner. 2001. *The Hebrew and Aramaic Lexicon of the Old Testament*. 3rd ed. Ed., Walter Baumgartner & Johann Jakob Stamm. Study ed. 2 vols. Leiden, The Netherlands: E.J. Brill.
  - The best modern lexicon of Biblical Hebrew, with entries arranged alphabetically (i.e., not by "root"), with an extensive bibliography. One- or two-word glosses (which can be difficult to find in longer articles).

Appendix E 303

#### Vocabulary

- Andersen, Francis I., & A. Dean Forbes. 1989. The Vocabulary of the Old Testament. Rome: Pontifical Biblical Institute.
  - The basis of the statistics used in this grammar, this shows how grammatical forms (e.g., participles) and "frequent" words are distributed among the books and genres of the Hebrew Bible, correlates the three major concordances (Even-Shoshan, Mandelkern, Lisowsky), and lists all verbs according to their distribution among the roots (e.g., all verbs that occur in two stems, by those stems, and how many times in each stem).
- Armstrong, Terry A., Douglas L. Busby, & Cyril E. Carr. 1989. A Reader's Hebrew-English Lexicon of the Old Testament. Four volumes in one. Grand Rapids: Zondervan.
  - Verse-by-verse list of all vocabulary that occurs fifty times or less in the Bible, with statistics on occurrence and page number in BDB. Sections on the latter prophets and Writings include idioms and glosses that are more context-sensitive.
- Beall, Todd S., William A. Banks, & Colin Smith. 1990. Old Testament Parsing Guide. Chicago: Moody.
  - Verse-by-verse morphology [parsing] of every verb in the text of BHS, along with page numbers in BDB and KBL, and a suggested gloss.
- Einspahr, Bruce. 1976. *Index to Brown, Driver & Briggs Lexicon*. Chicago: Moody Press. Verse-by-verse list of all words indexed in BDB, with gloss (BDB's primary listing) and location (page and qua
  - Verse-by-verse list of all words indexed in BDB, with gloss (BDB's primary listing) and location (page and quadrant number).
- Landes, George M. 1961. A Student's Vocabulary of Biblical Hebrew Listed According to Frequency and Cognate. New York: Charles Scribner's Sons.
  - A list of Hebrew words and glosses that occur ten times or more, arranged for self-study in order of descending frequency; the cognate listings are helpful.
- Mitchell Larry A. 1984. A Student's Vocabulary for Biblical Hebrew & Aramaic. Grand Rapids: Zondervan.
  - Essentially an update of Landes (1961) that lists Hebrew words used ten times or more with a gloss in order of descending frequency; includes the vocabulary of Biblical Aramaic. Indexed.
- Owens, John Joseph. 1990. *Analytical Key to the Old Testament*. 4 vols. Grand Rapids: Baker. Verse-by-verse morphology of every word in the text of BHS, along with the corresponding page number in BDB, and a suggested gloss (based on RSV).
- Watts, James Washington. 1967. Lists of Words Occurring Frequently in the Hebrew Bible. Grand Rapids/Leiden: Eerdmans (1960) / E.J. Brill.

### Concordances

Although electronic [computer-based] databases have begun to replace concordances, it is still wise to have one or more of the following as a check on the electronic information, since the various programs can yield different results.

- Even-Shoshan, Abraham, ed. 1989. A New Concordance of the Old Testament. 2nd ed. Grand Rapids: Baker.
  - Modern concordance of the entire vocabulary of Biblical Hebrew, arranged alphabetically and analyzed (you can look up, e.g., every occurrence of the 2ms H P + waw of a particular verb); glosses, book titles, chapter numerals in [Modern] Hebrew.
- Lisowsky, Gerhard. 1981. Konkordanz zum hebräischen Alten Testaments. 2nd ed. Stuttgart: Deutsche Bibelgesellschaft, 1958.
  - A hand-written concordance of the nouns, verbs, adjectives, and aderbs of Biblical Hebrew, arranged alphabetically.
- Mandelkern, Solomon. 1967. Concordance on the Bible. 2 vols. rev., F. Margolin (Berlin, 1925); rev., Moshe Henry Goshen-Gottstein. New York: Shulsinger Brothers.
  - Analytical (cf. Even-Shoshan, above) concordance of the vocabulary of Biblical Hebrew, arranged by "root". Glosses in Latin; multiple "editions" and "publications", some abridged. Beware!
- Wigram, George V., ed. 1843. The Englishman's Hebrew and Chaldee Concordance of the Old Testament. 2 vols. London (often reprinted).

#### Textual Criticism & Masora

Brotzman, Ellis R. 1994. Old Testament Textual Criticism: A Practical Introduction. Grand Rapids: Baker.

A basic and learner-friendly introduction to textual criticism. The most helpful part may be the final chapter, in which he discusses every textual note in BHS for the book of Ruth.

- Ginsburg, Christian D. 1966. *The Massorah*. 4 vols. London, 1880-1905; reprint ed. New York: KTAV.
- \_\_\_\_. 1966. Introduction to the Massoretico-Critical Edition of the Hebrew Bible. London: Trinitarian Bible Society, 1897; reprint ed. New York: KTAV.
  - The classic introduction to the Masoretes and their concerns, with helpful discussions of many aspects of the text merely referred to in later works. Eminently readable, this provides source material and statistics for many later works.
- Goshen-Gottstein, Moshe H. 1983. "The Textual Criticism of the Old Testament: Rise, Decline, Rebirth" *JBL* 102, 365-99.
- The Göttingen Septuagint. 1922-.
  - The standard critical edition LX (not yet complete); individually edited volumes (one biblical book per volume) contain an eclectic text and thorough textual apparatus. Companion volumes on the translation technique of some books are also available (but not listed separately in this bibliography).
- Greenberg, Moshe. 1977. "The Use of the Ancient Versions for Interpreting the Hebrew Text" Congress Volume, pp. 131-48. Vetus Testamentum Supplement 29. Leiden: Brill, 1978.
- Kelley, Page H., Daniel S. Mynatt, & Timothy G. Crawford. 1998. The Masorah of Biblia Hebraica Stuttgartensia. Introduction and Annotated Glossary. Grand Rapids: Eerdmans. The first three chapters comprise the most helpful introduction to the subject available in English; Chapter Four lists the notes of mp alphabetically, and translates and explains examples for each listing. Yeivin (1980) also does this (and in more detail), but Kelley's material is much more clear and easier to use.
- Klein, Michael L. 1974. Textual Criticism of the Old Testament: From the Septuagint to Qumran. Guides to Biblical Scholarship. Old Testament Series. Philadelphia: Fortress.

  Another basic guide, without as much information or detail as Brotzman, focussing far more on the value and use of LX
- McCarter, Kyle P., Jr. 1986. *Textual Criticism: Recovering the Text of the Hebrew Bible*. Guides to Biblical Scholarsip. Old Testament Series. Philadelphia: Fortress.
- Mynatt, Daniel S. 1994. The Sub Loco Notes in the Torah of Biblia Hebraica Stuttgartensia. BIBAL Dissertation Series, 2. Berkeley: BIBAL.
  - Explains a particular type of reference in the Torah of BHS, e.g., the footnote referred to by the superscript "21" on the first note on Gn 37.22. The note reads "Mp sub loco", which means "see Mp at the [appropriate] location", referring to a projected supplement to BHS that was never produced.
- Rahlfs, Alfred, ed. 1935. Septuaginta. 2 vols. Stuttgart: Württembergische Bibelanstalt. The first modern eclectic edition of LX, based on a handful of MSS; underlies most electronic databases.
- Scott, William R. 1990. A Simplified Guide to BHS: Critical Apparatus, Masora, Accents, Unusual Letters & Other Markings. 2nd ed. Berkeley: BIBAL, 1987.

  Briefly explains how to read Mp (pp. 1-17), with notes on other masoretic materials.
- Talmon, Shemaryahu. 1970. "The Old Testament Text". The Cambridge History of the Bible. vol. 1: From Beginnings to Jerome, pp. 159-99. Ed., Peter R. Ackroyd & Christopher F. Evans. Cambridge: Cambridge University.
- Tov, Emanuel. 1992. Textual Criticism of the Hebrew Bible. Minneapolis: Fortress.

  The primary and standard introduction to textual criticism, far more detailed, technical, and theoretical than Brotzman
- Vasholz, R.I. 1983. *Data for the Sigla of BHS*. Winona Lake: Eisenbrauns.

  A pamphlet with a table of information about the sources used in the text-critical footnotes of BHS.
- Waltke, Bruce K. 1989. "Aims of OT Textual Criticism" WTJ 51, 93-108.
- \_\_\_\_. 1979. "The Textual Criticism of the Old Testament" *The Expositor's Bible Commentary*, ed., Franke E. Gaebelein, 1, pp. 211-28. Grand Rapids: Zonderan.
- Weil, Gerhard. 1971. Massorah Gedolah, vol. I. Rome: Pontifical Biblical Institute.

  Conceived as Volume Two of BHS, this contains lists of all of the Masora gedola (including Weil's corrections). The appropriate list can be found via the "Mm" footnotes in BHS, referred to by the raised numerals in the masora marginalis. Some of this data can be retrieved more quickly with a Hebrew concordance or electronic database.
- Williams, Prescott H., Jr. 1965. An English Key to the Symbols and Latin Words and Abbreviations of Biblia Hebraica. Stuttgart: Wurttenbergischen Bibelanstalt Stuttgart. Printed as part of the forematter in the newest permutation of BHS.
- Wonneberger, Reinhard. 1984. *Understanding BHS. A Manual for the Users of Biblia Hebraica Stuttgartensia*, trans. Dwight R. Daniels. *Subsidia Biblica*, 8. Rome: Biblical Institute Press. Explains the logic and syntax of the text-critical footnotes of BHS, with a brief discussion of Mp (61-68).

Appendix E 305

- Würthwein, Ernst. 1995. *The Text of the Old Testament*. Trans. Erroll F. Rhodes. 2nd ed. Grand Rapids: Eerdmans.
  - Explains the symbols used in the text-critical footnotes of BHS, with a brief discussion of Mp and textual criticism. The second half of the book consists of two-page spreads of a photograph and description of various manuscripts (Hebrew, Greek, DSS, Samaritan, etc.).
- Yeivin, Israel. 1980. Introduction to the Tiberian Masorah. Trans. & ed., E.J. Revell. Masoretic Studies, ed., Harry M. Orlinsky, 5. Scholars Press.
  - Covers the same ground as pp. 33-156 of Kelley, et al. (1998), but adds extensive discussions of the Masoretic accents.

#### History of Hebrew: Modern Hebrew

- Bennett, Patrick R. 1998. Comparative Semitic Linguistics: A Manual. Winonah Lake: Eisenbrauns.
  - A serious workbook of exercises designed to illustrate the relationships between the various Semitic languages and dialects. It seems to assume that you know something about comparative linguistics.
- Bergsträsser, Gotthelf. 1995. Introduction to the Semitic Languages: Text Specimens and Grammatical Sketches. Trans. Peter T. Daniels. 2nd ed. Winonah Lake: Eisenbrauns. Perhaps the best place to begin examining the Semitic languages; includes Akkadian, Hebrew, Aramaic, Arabic (South
- Chomsky, William. 1957. Hebrew: The Eternal Language. Philadelphia: JPS.

and North).

- Healey, John F. 1990. *The Early Alphabet*. Reading the Past. Berkeley/London: University of California/British Museum.
- Muraoka, Takamitsu. 1982. Modern Hebrew for Biblical Scholars. An Annotated Chrestomathy with an Outline Grammar and a Glossary. JSOT Manuals, 2. Sheffield: JSOT.
  - Sketches basic differences between Biblical Hebrew and Modern Israeli, followed by three sets of articles (grouped by field—language, Biblical studies, and archaeology), in which the first is fully pointed (with an English translation included in the appendices), the second less so, and the rest unpointed. All reading selections have some morphosyntactical notes.
- Sáenz-Badillos, Angel. 1996. A History of the Hebrew Language. Trans. John Elwode. New York: Cambridge University.
  - The best history of Hebrew in print—beginning with a discussion of Hebrew's emergence among the Semitic languages and extending to the twentieth century.
- Sivan, Reuven, & Edward A. Levenston. 1975. The New Bantam-Megiddo Hebrew & English Dictionary. New York: Bantam.
  - A pocket dictionary of Modern Hebrew, based on *The Megiddo Modern Dictionary* (same authors), one of the standard dictionaries of Modern Hebrew. A brief "preface" sketches verbal and nominal morphology, and lists the numerals. The "dictionary" indicates each word's gender and offers a one- or two-word gloss.

A New Grammar of Biblical Hebrew features a master teacher's skills coming from a lifetime commitment to the Hebrew Bible. Students facing the challenge of learning Biblical Hebrew need to gain an understanding of the way the language works within its discourse structures. Putnam provides those students with a grammar that is both traditional (as in his explanation of Hebrew's two conjugational verb forms) and non-traditional (the grammar's linguistic orientation and careful attention to clausal syntax). This volume represents a pragmatic pedagogy that will produce proficiency in the acquisition of Biblical Hebrew and preparation for an ongoing exegetical examination of the biblical text.

William D. Barrick, Th.D.
Professor of Old Testament
The Master's Seminary
Sun Valley, CA